DEXCOM INC Form 10-K February 21, 2013 Table of Contents

UNITED STATES

SECURITIES AND EXCHANGE COMMISSION

Washington, D.C. 20549

FORM 10-K

x ANNUAL REPORT PURSUANT TO SECTION 13 OR 15(d) OF THE SECURITIES EXCHANGE ACT OF 1934

For the fiscal year ended December 31, 2012

OR

TRANSITION REPORT PURSUANT TO SECTION 13 OR 15(d) OF THE SECURITIES EXCHANGE ACT OF 1934

For the transition period from

to

Commission file number: 000-51222

DEXCOM, INC.

 $(Exact\ name\ of\ Registrant\ as\ specified\ in\ its\ charter)$

Delaware (State or Other Jurisdiction of

33-0857544 (I.R.S. Employer

Incorporation or Organization) 6340 Sequence Drive

Identification No.) 92121

San Diego, California (Address of Principal Executive offices)

(Zip Code)

Registrant s Telephone Number, including area code: (858) 200-0200

Securities registered pursuant to Section 12(b) of the Exchange Act:

Title of Each Class
Common Stock, \$0.001 Par Value Per Share

Name of Each Exchange on Which Registered

The NASDAQ Stock Market LLC

Preferred Stock Purchase Rights

(Nasdaq Global Select Market) The NASDAQ Stock Market LLC

(Nasdaq Global Select Market)

Securities registered pursuant to Section 12(g) of the Exchange Act: None

Indicate by check mark if the Registrant is a well-known seasoned issuer, as defined in Rule 405 of the Securities Act.

Yes x No "

Indicate by check mark if the Registrant is not required to file reports pursuant to Section 13 or 15(d) of the Exchange Act.

Yes " No x

Indicate by check mark whether the Registrant (1) has filed all reports required to be filed by Section 13 or 15(d) of the Securities Exchange Act of 1934 during the preceding 12 months (or for such shorter period that the Registrant was required to file such reports), and (2) has been subject to such filing requirements for the past 90 days.

Yes x No "

Indicate by check mark whether the registrant has submitted electronically and posted on its corporate website, if any, every Interactive Data File required to be submitted and posted pursuant to Rule 405 of Regulation S-T (§232.405 of this chapter) during the preceding 12 months (or for such shorter period that the registrant was required to submit and post such files).

Yes x No "

Indicate by check mark if disclosure of delinquent filers pursuant to Rule 405 of Regulation S-K is not contained herein, and will not be contained, to the best of Registrant s knowledge, in definite proxy or information statements incorporated by reference in Part III of this Form 10-K or any amendment to this Form 10-K. x

Indicate by check mark whether the Registrant is a large accelerated filer, an accelerated filer, a non-accelerated filer or a smaller reporting company. See the definitions of large accelerated filer, accelerated filer and Smaller reporting company in Rule 12b-2 of the Exchange Act. (Check one)

Large accelerated Filer x Accelerated Filer " Non-accelerated Filer " Smaller reporting company "

Indicate by check mark whether the Registrant is a shell company (as defined in Rule 12b-2 of the Exchange Act).

Yes " No x

As of June 30, 2012, the aggregate market value of the registrant s common stock held by non-affiliates of the registrant was approximately \$875,341,560 based on the closing sales price as reported on the NASDAQ Global Select Market.

Indicate the number of shares outstanding of each of the issuer s classes of common stock, as of the latest practicable date.

Class
Common stock, \$0.001 par value per share

Outstanding at February 13, 2013

69,579,884 shares

DOCUMENTS INCORPORATED BY REFERENCE

Portions of the documents listed below have been incorporated by reference into the indicated parts of this report, as specified in the responses to the item numbers involved.

Designated portions of the Proxy Statement relating to the 2013 Annual Meeting of the Stockholders (the Proxy Statement): Part III (Items 9, 10, 11, 12, and 13). Except with respect to information specifically incorporated by reference in the Form 10-K, the Proxy Statement is not deemed to be filed as part hereof.

DexCom, Inc.

Table of Contents

		Page Number
PART I		
ITEM 1.	Business	1
ITEM 1A.	Risk Factors	25
ITEM 1B.	<u>Unresolved Staff Comments</u>	48
ITEM 2.	<u>Properties</u>	48
ITEM 3.	<u>Legal Proceedings</u>	48
PART II		
ITEM 4.	Mine Safety Disclosures	49
ITEM 5.	Market for Registrant s Common Equity, Related Stockholder Matters and Issuer Purchases of Equity Securities	50
ITEM 6.	Selected Financial Data	51
ITEM 7.	Management s Discussion and Analysis of Financial Condition and Results of Operations	52
ITEM 7A.	Quantitative and Qualitative Disclosures about Market Risk	63
ITEM 8.	Consolidated Financial Statements and Supplementary Data	64
ITEM 9.	Changes in and Disagreements with Accountants on Accounting and Financial Disclosure	65
ITEM 9A.	Controls and Procedures	65
ITEM 9B.	Other Information	66
PART III		
ITEM 10.	Directors, Executive Officers and Corporate Governance	67
ITEM 11.	Executive Compensation	67
ITEM 12.	Security Ownership of Certain Beneficial Owners and Management and Related Stockholders Matters	67
ITEM 13.	Certain Relationships and Related Transactions, and Director Independence	67
ITEM 14.	Principal Accounting Fees and Services	67
PART IV		
ITEM 15.	Exhibits, Financial Statement Schedules	68

PART I

Except for historical financial information contained herein, the matters discussed in this Form 10-K may be considered forward-looking statements within the meaning of Section 27A of the Securities Act of 1933, as amended, and Section 21E of the Securities Exchange Act of 1934, as amended, and subject to the safe harbor created by the Securities Litigation Reform Act of 1995. Such statements include declarations regarding our intent, belief, or current expectations and those of our management. Prospective investors are cautioned that any such forward-looking statements are not guarantees of future performance and involve a number of risks, uncertainties and other factors, some of which are beyond our control; actual results could differ materially from those indicated by such forward-looking statements. Important factors that could cause actual results to differ materially from those indicated by such forward-looking statements include, but are not limited to:
(i) that the information is of a preliminary nature and may be subject to further adjustment; (ii) those risks and uncertainties identified under Risk Factors; and (iii) the other risks detailed from time-to-time in our reports and registration statements filed with the Securities and Exchange Commission, or SEC. Except as required by law, we undertake no obligation to revise or update publicly any forward-looking statements, whether as a result of new information, future events or otherwise.

ITEM 1. BUSINESS Overview

DexCom, Inc. is a medical device company focused on the design, development and commercialization of continuous glucose monitoring systems for ambulatory use by people with diabetes and for use by healthcare providers in the hospital for the treatment of patients with and without diabetes. Unless the context requires otherwise, the terms we, us, our, the company, or DexCom refer to DexCom, Inc. and its subsidiaries.

Ambulatory Product Line: SEVEN® PLUS, G4® and DexCom G4 PLATINUM®

We received approval from the Food and Drug Administration (FDA) and commercialized our first product in 2006. In 2007, we received approval and began commercializing our second generation system, the SEVEN. We no longer market or provide support for the SEVEN system. In 2009 we received approval for our third generation system, the SEVEN PLUS, which is designed for up to seven days of continuous use, and we began commercializing this product in the first quarter of 2009. On June 14, 2012, we received Conformité Européene Marking (CE Mark) approval for our fourth generation continuous glucose monitoring system, the DexCom G4 system, enabling commercialization of the DexCom G4 system in the European Union and the countries in Asia and Latin America that recognize the CE Mark. On October 5, 2012, we received approval from the FDA for our fourth generation system, the DexCom G4 PLATINUM, which is designed for up to seven days of continuous use, and we began commercializing this product in the U.S. in the fourth quarter of 2012. DexCom G4 system and DexCom G4 PLATINUM system both refer to our fourth generation continuous glucose monitoring technology, hereafter referenced as G4 PLATINUM, are substantially identical products, but are being marketed and sold under their respective brand names in their respective regulatory jurisdictions. On February 14, 2013, we received CE Mark approval for a pediatric indication for our G4 PLATINUM.

As compared to the SEVEN PLUS, the G4 PLATINUM offers:

an improved sensor wire design that allows more scalable manufacturing;

a smaller, sleeker receiver that is capable of displaying data in color;

a new transmitter design that offers improved communication range with the receiver that allows for improved data capture; and

additional user interface and algorithm enhancements that are intended to make the user experience more customizable and to make its glucose monitoring function more accurate especially in the hypoglycemic range.

1

The approval of the G4 PLATINUM by the FDA allows for the use of the G4 PLATINUM by adults with diabetes to detect trends and track glucose patterns, to aid in the detection of hypoglycemia and hyperglycemia and to facilitate acute and long-term therapy adjustments. With the approval of the DexCom G4 system in Europe and DexCom G4 PLATINUM system in the United States, we plan to reduce marketing and sales efforts related to SEVEN PLUS.

In-Hospital Product Line: GlucoClear®

To address the in-hospital patient population, we entered into an exclusive agreement with Edwards Lifesciences LLC (Edwards) to develop jointly and market a specific product platform for the in-hospital glucose monitoring market, with an initial focus on the development of an intravenous sensor specifically for the critical care market. In October 2009, we received CE Mark approval for our first generation blood-based in-vivo automated glucose monitoring system, which we have branded the GlucoClear, for use by healthcare providers in the hospital, and in January 2013 Edwards received CE Mark approval for the second generation system. In partnership with Edwards, we initiated a very limited launch of the GlucoClear system in Europe in 2009 and Edwards plans to initiate another limited launch in Europe of the second generation GlucoClear during 2013.

SweetSpot

Through our acquisition of SweetSpot Diabetes Care, Inc. (SweetSpot) in 2012, we have a software platform that enables our customers to aggregate and analyze data from certain diabetes devices and to share it with their healthcare providers. In November 2011, SweetSpot received 510(k) clearance from the FDA to market to clinics a data management service, which helps healthcare providers and patients see, understand and use blood glucose meter data to diagnose and manage diabetes. SweetSpot s data transfer service is registered with the FDA as a Medical Device Data System (MDDS) and allows researchers to control the transfer of data from patient diabetes devices to research tools and databases according to their own research workflows. SweetSpot s software provides an advanced cloud-based platform for uploading, processing and delivering health data and transforms raw output from patient medical devices into useful information for healthcare providers, patients and researchers.

Background

From inception to 2006, we devoted substantially all of our resources to start-up activities, raising capital and research and development, including product design, testing, manufacturing and clinical trials. Since 2006, we have devoted considerable resources to the commercialization of our ambulatory continuous glucose monitoring systems, including the SEVEN PLUS and G4 PLATINUM, as well as the continued research and clinical development of our technology platform.

The International Diabetes Federation (IDF) estimates that in 2012, 371 million people around the world had diabetes, and the Centers for Disease Control (CDC) estimates that in 2010, diabetes affected 25.8 million people in the United States, of which 7.0 million were undiagnosed. IDF estimates that by 2030, the worldwide incidence of people suffering from diabetes will reach 552 million. The increased prevalence of diabetes is believed to be the result of an aging population, unhealthy diets and increasingly sedentary lifestyles. According to the CDC, diabetes was the seventh leading cause of death by disease in the United States during 2007, and complications related to diabetes include heart disease, limb amputations, loss of kidney function and blindness. According to the IDF, there were more than 180,000 deaths attributable to diabetes in the United States and 4.8 million deaths attributable to diabetes globally in 2012.

According to a CDC spokesman cited in a *New York Times* article from January of 2006, one in every three children born in the United States in 2001 was expected to develop diabetes in their lifetimes, and every day in the United States, on average, 4,100 people would be diagnosed with diabetes, 230 people would undergo amputations as a result of diabetes, 120 people would enter end-stage kidney disease programs and 55 people would lose their vision.

2

According to the American Diabetes Association (ADA) one in every ten health care dollars was spent on treating diabetes in 2007, and the direct medical costs and indirect expenditures attributable to diabetes in the United States were an estimated \$174 billion, an increase of \$42 billion since 2002. Of the \$174 billion in overall expenses, the ADA estimated that approximately \$89 billion were costs associated with chronic complications and excess general medical costs, \$27 billion were costs associated with diabetes care and \$58 billion were indirect medical costs. The ADA also found that average medical expenditures among people with diagnosed diabetes were 2.3 times higher than for people without diabetes. According to the IDF, expenditures attributable to diabetes were an estimated \$201 billion in the United States and \$465 billion globally in 2011, and \$471 billion globally in 2012. The IDF estimates that expenditures attributable to diabetes will grow to \$595 billion by 2030

We believe continuous glucose monitoring has the potential to enable more people with diabetes to achieve and sustain tight glycemic control. The Diabetes Control and Complications Trial (DCCT) demonstrated that improving blood glucose control lowers the risk of developing diabetes-related complications by up to 50%. The study also demonstrated that people with Type 1 diabetes achieved sustained benefits with intensive management. Yet, according to an article published in the *Journal of the American Medical Association* (JAMA) in 2004, less than 50% of diabetes patients were meeting ADA standards for glucose control (A1c), and only 37% of people with diabetes were achieving their glycemic targets. The CDC estimated that as of 2006, 63.4% of all adults with diabetes were monitoring their blood glucose levels on a daily basis, and that 86.7% of insulin-requiring patients with diabetes monitored daily.

Various clinical studies also demonstrate the benefits of continuous glucose monitoring and that continuous glucose monitoring is equally effective in patients who administer insulin through multiple daily injections or through use of continuous subcutaneous insulin infusion pumps. Results of a Juvenile Diabetes Research Foundation (JDRF) study published in the *New England Journal of Medicine* in 2008, and the extension phase of the study, published in *Diabetes Care* in 2009, demonstrated that continuous glucose monitoring improved A1c levels and reduced incidence of hypoglycemia for patients over the age of 25 and for all patients of all ages who utilized continuous glucose monitoring regularly.

Our initial target market in the United States consists of an estimated 30% of people with Type 1 diabetes who utilize insulin pump therapy and an estimated 50% of people with Type 1 diabetes who utilize multiple daily insulin injections. Our broader target market in the United States consists of our initial target market plus an estimated 20% of people with Type 1 diabetes using conventional insulin therapy and the estimated 27% of people with Type 2 diabetes who require insulin. Although our initial focus is within the United States, our CE Mark approval also enables us to commercialize our system in those European, Asian and Latin American countries that recognize the CE Mark.

We have built a direct sales organization to call on endocrinologists, physicians and diabetes educators who can educate and influence patient adoption of continuous glucose monitoring. We believe that focusing efforts on these participants is important given the instrumental role they each play in the decision-making process for diabetes therapy. To complement our direct sales efforts, we have entered into a limited number of distribution arrangements that allow distributors to sell our products. We believe our direct, highly specialized and focused sales organization is sufficient for us to support our sales efforts.

We are leveraging our technology platform to enhance the capabilities of our current products and to develop additional continuous glucose monitoring products. In 2008 and 2012, we entered into development agreements with Animas Corporation (Animas), a subsidiary of Johnson & Johnson, and with Tandem Diabetes Care, Inc. (Tandem). The purpose of each of these development relationships is to integrate our technology into the insulin pump product offerings of the respective partner, enabling the partner s insulin pump to receive glucose readings from our transmitter and display this information on the pump s screen. The Animas insulin pump product augmented with our sensor technology has been branded the Vibe®, and received CE Mark

3

approval in May 2011, which allows Animas to market the Vibe in the countries that recognize CE Mark approvals. We also have previously entered into similar development agreements with Insulet Corporation (Insulet) and Roche Diagnostics Operations, Inc. (Roche); however, we are not currently engaging in any development efforts with Insulet or Roche.

On October 5, 2012, we received FDA approval for the G4 PLATINUM system. On June 14, 2012, we received CE Mark approval for the G4 system, enabling commercialization of the DexCom G4 system in the European Union and the countries in Asia and Latin America that recognize the CE Mark. Our G4 PLATINUM system features improved sensor reliability, stability and accuracy over the useful life of the sensor, and is suitable for large scale manufacturing. We are seeking approval for a pediatric indication (people with diabetes under 18 years of age) and intend to seek a pregnancy indication (people who develop gestational diabetes during pregnancy) for our product platform in the future.

On February 21, 2012, we entered into an Agreement and Plan of Merger (the Merger Agreement) to acquire SweetSpot. Pursuant to the Merger Agreement, DexCom acquired SweetSpot and SweetSpot became a wholly owned subsidiary of DexCom (the Merger). The Merger was consummated on March 6, 2012. SweetSpot is a healthcare-focused information technology company with a platform for uploading and processing data from diabetes devices to advance the treatment of diabetes. SweetSpot specializes in turning raw output from patient devices into information for healthcare providers, patients and researchers. Through our acquisition of SweetSpot, we have a software platform that enables our customers to aggregate and analyze data from diabetes devices and share it with their healthcare providers.

Our development timelines with each of our partners are highly dependent on our ability to achieve clinical endpoints and regulatory requirements and to overcome technology challenges, and our development timelines may be delayed due to extended regulatory approval timelines, scheduling issues with patients and investigators, requests from institutional review boards, sensor performance and manufacturing supply constraints, among other factors. In addition, support of these clinical trials requires significant resources from employees involved in the production of our products, including research and development, manufacturing, quality assurance, and clinical and regulatory personnel. Even if our development and clinical trial efforts are successful, our products may not be approved by regulatory bodies, and if approved, we may not achieve acceptance in the marketplace by physicians and patients.

As a medical device company, reimbursement from Medicare and private third-party healthcare payors is an important element of our success. Although the Centers for Medicare and Medicaid (CMS) released 2008 Alpha-Numeric Healthcare Common Procedure Coding System (HCPCS) codes applicable to each of the three components of our continuous glucose monitoring systems, to date, our approved products are not reimbursed by virtue of a national coverage decision by Medicare. It is not known when, if ever, Medicare will adopt a national coverage decision with respect to continuous glucose monitoring devices. Until any such coverage decision is adopted by Medicare, reimbursement of our products will generally be limited to those patients covered by third-party payors that have adopted coverage policies for continuous glucose monitoring devices that includes our devices. As of February 2013, the seven largest private third-party payors, in terms of the number of covered lives, have issued coverage policies for the category of continuous glucose monitoring devices. In addition, we have negotiated contracted rates with six of those third-party payors for the purchase of our SEVEN PLUS and G4 PLATINUM systems by their members. Many of these coverage policies are restrictive in nature and require the policy holder to comply with extensive documentation and other requirements to demonstrate medical necessity under the policy. In addition, people with diabetes who are insured by payors that do not offer coverage for our devices will have to bear the financial cost of the products. We currently employ in-house reimbursement expertise to assist people with diabetes in obtaining reimbursement from private third-party payors. We also maintain a field-based reimbursement team charged with calling on third-party private payors to obtain coverage decisions and contracts. We have had formal meetings and have increased our efforts to create and liberalize coverage policies with third-party payors and expect to continue to do so in 2013. However, unless government and other third-party payors provide adequate coverage and reimbursement for our products, people with diabetes may not use them on a widespread basis.

4

We plan to develop future generations of technologies focused on improved performance and convenience and that will enable intelligent insulin administration. Over the longer term, we plan to develop networked platforms with open architecture, connectivity and transmitters capable of communicating with other devices.

Market Opportunity

Diabetes

Diabetes is a chronic, life-threatening disease for which there is no known cure. The disease is caused by the body s inability to produce or effectively utilize the hormone insulin. This inability prevents the body from adequately regulating blood glucose levels. Glucose, the primary source of energy for cells, must be maintained at certain concentrations in the blood in order to permit optimal cell function and health. Normally, the pancreas provides control of blood glucose levels by secreting the hormone insulin to decrease blood glucose levels when concentrations are too high. In people with diabetes, the body does not produce sufficient levels of insulin, or fails to utilize insulin effectively, causing blood glucose levels to rise above normal. This condition is called hyperglycemia and often results in chronic long-term complications such as heart disease, limb amputations, loss of kidney function and blindness. When blood glucose levels are high, people with diabetes often administer insulin in an effort to decrease blood glucose levels. Unfortunately, insulin administration can drive blood glucose levels below the normal range, resulting in hypoglycemia. In cases of severe hypoglycemia, people with diabetes risk acute complications, such as loss of consciousness or death. Due to the drastic nature of acute complications associated with hypoglycemia, many people with diabetes are reluctant to reduce blood glucose levels. Consequently, these individuals often remain in a hyperglycemic state, increasing their odds of developing long-term chronic complications.

Diabetes is typically classified into two major groups: Type 1 and Type 2. We estimate that there are approximately 1.3 million Type 1 diabetes patients in the United States. Type 1 diabetes is an autoimmune disorder that usually develops during childhood and is characterized by an absence of insulin, resulting from destruction of the insulin producing cells of the pancreas. Individuals with Type 1 diabetes must rely on frequent insulin injections in order to regulate and maintain blood glucose levels. We estimate that there are approximately 24.5 million people with Type 2 diabetes in the United States. Type 2 diabetes is a metabolic disorder which results when the body is unable to produce sufficient amounts of insulin or becomes insulin resistant. Depending on the severity of Type 2 diabetes, individuals may require diet and nutrition management, exercise, oral medications or insulin injections to regulate blood glucose levels. We estimate that approximately 3.6 million Type 2 patients must use insulin to manage their diabetes.

There are various subgroups of people with diabetes, including in-hospital patients, who present significant management challenges. According to the ADA, diabetes related hospitalizations totaled 24.3 million days in 2007, an increase of 7.4 million days from 2002. Additionally, studies show that many hospital patients without diabetes suffer episodes of hyperglycemia. According to a *Diabetes Care* article, as of 1998, as many as 1.5 million hospitalized patients had significant hyperglycemia without a history of diabetes. A November 2001 article in the *New England Journal of Medicine* summarized a study of over 1,500 hospitalized patients, of which only 13% had diabetes, which concluded that intensive insulin therapy to maintain blood glucose levels within a target range reduced mortality among critically ill patients in the surgical intensive care unit and improved patient outcomes.

According to the National Diabetes Education Program, about 75% of all newly diagnosed cases of Type 1 diabetes in the United States occur in juveniles younger than 18 years of age. According to JDRF, the incidence of Type 1 diabetes among children under the age of 14 is estimated to increase by approximately 3% annually worldwide. In addition, Type 2 diabetes is occurring with increasing frequency in young people. The increase in prevalence is related to an increase in obesity amongst children. According to the CDC, approximately one third of children and adolescents in the United States were overweight or obese as of 2010, and that childhood obesity has more than doubled in children and tripled in adolescents in the past 30 years.

5

Importance of Glucose Monitoring

Blood glucose levels can be affected by many factors, including the carbohydrate and fat content of meals, exercise, stress, illness or impending illness, hormonal releases, variability in insulin absorption and changes in the effects of insulin in the body. Given the many factors that affect blood glucose levels, maintaining glucose within a normal range is difficult, resulting in frequent and unpredictable excursions above or below normal blood glucose levels. People with diabetes manage their blood glucose levels by administering insulin or ingesting carbohydrates throughout the day in order to maintain blood glucose within normal ranges. People with diabetes frequently overcorrect and fluctuate between hyperglycemic and hypoglycemic states, often multiple times during the same day. As a result, many people with diabetes are routinely outside the normal blood glucose range. People with diabetes are often unaware that their glucose levels are either too high or too low, and their inability to completely control blood glucose levels and the associated serious complications can be frustrating and, at times, overwhelming.

In an attempt to maintain blood glucose levels within the normal range, people with diabetes must first measure their blood glucose levels. Often after measuring their blood glucose levels, people with diabetes make therapeutic adjustments. As adjustments are made, additional blood glucose measurements may be necessary to gauge the individual s response to the adjustments. More frequent testing of blood glucose levels provides people with diabetes with information that can be used to better understand and manage their diabetes. The ADA recommends that most people with type 1 diabetes test their blood glucose levels at least three or more times per day, and that significantly more frequent testing may be required to reach A1c targets safely without hypoglycemia.

Clinical outcomes data support the notion that an important component of effective diabetes management is frequent monitoring of blood glucose levels. The landmark 1993 DCCT consisting of patients with Type 1 diabetes, and the 1998 UK Prospective Diabetes Study, consisting of patients with Type 2 diabetes, demonstrated that people with diabetes who intensely managed blood glucose levels delayed the onset and slowed the progression of diabetes-related complications. In the DCCT, a major component of intensive management was monitoring blood glucose levels at least four times per day using conventional single-point blood glucose meters. The DCCT demonstrated that intensive management reduced the risk of complications by 76% for eye disease, 60% for nerve disease and 50% for kidney disease. However, the DCCT also found that intensive management led to a three-fold increase in the frequency of hypoglycemic events. In the December 2005 edition of the *New England Journal of Medicine*, the authors of a peer-reviewed study concluded that intensive diabetes therapy has long-term beneficial effects on the risk of cardiovascular disease in patients with Type 1 diabetes. The study showed that intensive diabetes therapy reduced the risk of cardiovascular disease by 42% and the risk of non-fatal heart attack, stroke or death from cardiovascular disease by 57%.

Limitations of Existing Glucose Monitoring Products

Single-point finger stick devices are the most prevalent devices for glucose monitoring. These devices require taking a blood sample with a finger stick, placing a drop of blood on a test strip and inserting the strip into a glucose meter that yields a single point in time blood glucose measurement. We believe that these devices suffer from several limitations, including:

Limited Information. Even if people with diabetes test several times each day, each measurement represents a single blood glucose value at a single point in time. Given the many factors that can affect blood glucose levels, excursions above and below the normal range often occur between these discrete measurement points in time. Because people with diabetes only have single-point data, they do not gain sufficient information to indicate the direction or rate of change in their blood glucose levels. Without the ability to determine whether their blood glucose level is rising, falling or holding constant, and the rate at which their blood glucose level is changing, the individual s ability to effectively manage and maintain blood glucose levels within normal ranges is severely limited. Further, people with diabetes

6

cannot test themselves during sleep, when the risk of hypoglycemia is significantly increased. In addition, existing technology generally limits individuals ability to store their glucose data in servers or systems independent of the blood glucose meter. The following graph shows the limited information provided by four single-point measurements during a single day using a traditional single-point finger stick device, compared to the data provided by our continuous sensor. The data presented in the graph is from a clinical trial we completed in 2003 with a continuous glucose monitoring system, where the patient was blinded to the continuous glucose data. The continuous data indicates that, even with four finger sticks in one day, the patient s blood glucose levels were above the target range of 80-140 milligrams per deciliter (mg/dl) for a period of 13.5 hours.

Single Day Continuous Data

Inconvenience. The process of measuring blood glucose levels with single-point finger stick devices can cause significant disruption in the daily activities of people with diabetes and their families. People with diabetes using single-point finger stick devices must stop whatever they are doing several times per day, self-inflict a painful prick and draw blood to measure blood glucose levels. To do so, people with diabetes must always carry a fully supplied kit that may include a spring-loaded needle, or lancet, disposable test strips, cleansing wipes, and the meter, and then safely dispose of the used supplies. This process is inconvenient and may cause uneasiness in social situations.

Difficulty of Use. To obtain a sample with single-point finger stick devices, people with diabetes generally prick one of their fingertips or, occasionally, a forearm with a lancet. They then squeeze the area to produce the blood sample and another prick may be required if a sufficient volume of blood is not obtained the first time. The blood sample is then placed on a disposable test strip that is inserted into a blood glucose meter. This task can be difficult for individuals with decreased tactile sensation and visual acuity, which are common complications of diabetes.

7

Pain. Although the fingertips are rich in blood flow and provide a good site to obtain a blood sample, they are also densely populated with highly sensitive nerve endings. This makes the lancing and subsequent manipulation of the finger to draw blood painful. The pain and discomfort are compounded by the fact that fingers offer limited surface area, so tests are often performed on areas that are sore from prior tests. People with diabetes may also suffer pain when the finger prick site is disturbed during regular activities.

We believe a market opportunity exists for a glucose monitoring system that provides continuous glucose information, including trends, and that is convenient and easy to use. Several companies have attempted to address the limitations of single-point finger stick devices by developing continuous glucose monitoring systems. To date, in addition to DexCom, we are aware of three other companies, Cygnus, Inc. (Cygnus), Medtronic, Inc. (Medtronic) and Abbott Diabetes Care, Inc. (Abbott), that have received approval from the FDA to market continuous glucose monitors. We believe that one of the products, originally developed and marketed by Cygnus, is no longer actively marketed. Abbott has discontinued selling its Freestyle Navigator glucose monitoring system in the United States; however, Abbott recently filed a clinical study for home use of the Navigator II system in the United States and in October 2012 they initiated a limited launch of the Navigator II system in Europe. In addition, we believe others are developing invasive and non-invasive continuous glucose monitoring systems. Except for our SEVEN, SEVEN PLUS, and G4 PLATINUM, we believe that none of the products that have received FDA approval are labeled for more than five days of use. We also believe that none of the products that have received FDA approval are labeled for single-point finger stick devices.

The DexCom Solution

Our G4 PLATINUM system offers the following advantages to people with diabetes:

Improved Outcomes. Data published in a peer-reviewed article based on our approval support trial for our first system demonstrated that patients using the system showed statistically significant improvements in maintaining their glucose levels within the target range when compared to patients relying solely on single-point finger stick measurements. Additional peer-review published data from our trial for the SEVEN demonstrated that patients with access to seven days of continuous glucose data statistically improved glucose control by further increasing their time spent with glucose levels in the target range, thereby reducing time spent in both hyperglycemic and hypoglycemic ranges. Peer-review published data from our repeated use trial demonstrated a statistically significant reduction in hemoglobin A1c levels, a measure of the average amount of glucose in the blood over the prior three months, in patients using our system compared to patients relying solely on single-point finger stick measurements. Finally, results of a major multicenter clinical trial funded by the Juvenile Diabetes Research Foundation demonstrated that patients with Type 1 diabetes who used continuous glucose monitoring devices to help manage their disease experienced significant improvements in glucose control.

Access to Real-Time Values, Trend Information and Alerts. At the push of a button, people with diabetes can view their current glucose value, along with a graphical display of one-, three-, six-, twelve- or twenty-four-hour trend information. Without continuous monitoring, the individual is often unaware if his or her glucose is rising, declining or remaining constant. Access to continuous real-time glucose measurements provides people with diabetes information that may aid in attaining better glucose control. Additionally, our SEVEN PLUS and G4 PLATINUM alert people with diabetes when their glucose levels approach inappropriately high or low levels so that they may intervene.

Intuitive User Interface. We have developed a user interface that we believe is intuitive and easy to use. The G4 PLATINUM receiver s compact design includes user-friendly buttons, an easy-to-read color display, simple navigation tools, audible alerts and graphical display of trend information.

Convenience and Comfort. Our SEVEN PLUS and G4 PLATINUM provide people with diabetes with the benefits of continuous monitoring, without having to perform finger stick tests for every

8

measurement. Additionally, the disposable sensor electrode that is inserted under the skin is a very thin wire, minimizing potential discomfort associated with inserting or wearing the disposable sensor. The external portion of the sensor, including the transmitter, is small, has a low profile and is designed to be easily worn under clothing. The wireless receiver is the size of a small digital music player and can be carried discreetly in a pocket or purse. We believe that convenience is an important factor in achieving widespread adoption of a continuous glucose monitoring system.

While we believe the SEVEN PLUS and G4 PLATINUM offer these advantages, people with diabetes may not perceive the benefits of continuous glucose monitoring and may be unwilling to change their current treatment regimens. Furthermore, we do not expect that our SEVEN PLUS or G4 PLATINUM will appeal to all types of people with diabetes. The SEVEN PLUS and G4 PLATINUM prompt a person with diabetes to insert a disposable sensor electrode under their skin at least every seven days, although we are aware of reports from the field that some individuals have been able to use sensors for periods longer than seven days. People with diabetes could find this process to be uncomfortable or inconvenient, and may be unwilling to insert a disposable sensor in their body, especially if their current diabetes management involves no more than two finger sticks per day. Additionally, the SEVEN PLUS and G4 PLATINUM are not approved as replacement devices for single-point finger stick devices, must be calibrated initially using measurements from two single-point finger stick tests, and thereafter at least every 12 hours using single-point finger stick tests, and may be more costly to use.

Our Strategy

Our objective is to become the leading provider of continuous glucose monitoring systems and related products to enable people with diabetes to more effectively and conveniently manage their disease. We also seek to develop and commercialize products that integrate our continuous glucose monitoring technologies into the insulin pump delivery systems of Animas and Tandem, respectively. In addition, we designed, developed and seek to commercialize, in collaboration with Edwards, the GlucoClear, which is a blood-based in-vivo automated glucose monitoring system for use by healthcare providers in the hospital for the treatment of patients with and without diabetes. To achieve these objectives, we are pursuing the following business strategies:

Establish our technology platform as the leading approach to continuous glucose monitoring and leverage our development expertise to rapidly bring products to market. We have developed proprietary core technology and expertise that provides a broad platform for the development of innovative products for continuous glucose monitoring. We received approval from the FDA and commercialized our first product in 2006. In 2007, we received approval and began commercializing our second generation system, the SEVEN. In 2009 we received approval for our third generation system, the SEVEN PLUS, which is designed for up to seven days of continuous use, and we began commercializing this product in the first quarter of 2009. On October 5, 2012, we received approval from the FDA for our fourth generation system, the DexCom G4 PLATINUM, which is designed for up to seven days of continuous use, and we began commercializing this product in the U.S. in the fourth quarter of 2012. We plan to continue to invest in the development of our technology platform and to obtain additional FDA approvals for our continuous glucose monitoring systems for both the ambulatory and in-hospital markets as well as for our integrated insulin pump delivery systems. We expect to continue to provide performance improvements and introduce new products to establish and maintain a leadership position in the market. In the future, we may develop our technology to support applications beyond glucose sensing.

Drive the adoption of our ambulatory products through a direct sales and marketing effort. We have a small direct field sales force to call on endocrinologists, physicians and diabetes educators who can educate and influence patient adoption of continuous glucose monitoring. We believe that focusing efforts on these participants is important given the instrumental role they each play in the decision-making process for diabetes therapy. To complement our sales efforts, we have entered into distribution arrangements that allow distributors to sell our SEVEN PLUS and G4 PLATINUM.

9

We currently sell the SEVEN PLUS and G4 PLATINUM only in the United States, Israel, Australia, New Zealand and in portions of Europe, but plan to expand our sales elsewhere in the future.

Drive additional adoption through technology integration partnerships. We have development agreements with Animas and Tandem to develop products that will integrate our ambulatory product technology into the Animas conventional insulin pump, and the Tandem t:slim system, as applicable, enabling the partner s insulin pump to receive glucose readings from our transmitter and display this information on the pump s screen. We believe people with diabetes who have adopted continuous subcutaneous insulin infusion (CSII) are individuals who more aggressively manage their diabetes and may be more inclined to utilize our continuous glucose monitoring systems.

Seek broad coverage policies and reimbursement for our products. Our approved products are not reimbursed by virtue of a national coverage decision by Medicare. As of February 2013, the seven largest private third-party payors, in terms of the number of covered lives, have issued coverage policies for the category of continuous glucose monitoring devices. Many of these coverage policies, however, are restrictive in nature and require the policy holder to comply with extensive documentation and other requirements to demonstrate medical necessity under the policy. We have negotiated contracted rates with six of those third-party payors for the purchase of our products by their members. We currently employ in-house reimbursement expertise to assist people with diabetes in obtaining reimbursement from private third-party healthcare payors. We also maintain a field-based reimbursement team charged with calling on third-party private payors to obtain coverage decisions and contracts.

Drive increased utilization and adoption of our products through a cloud-based data repository platform. Through our acquisition of SweetSpot, we have a software platform that enables people with diabetes to aggregate and analyze data from numerous diabetes devices and share the data with their healthcare providers. We believe that by producing reports detailing metrics such as the individual s glycemic variability that may be shared with physicians and caregivers will lead to better health outcomes, and we expect that as more people with diabetes adopt our system, that utilization of our sensors will increase.

Expand the use of our products to other patient care settings and patient demographics. Our ambulatory products are approved for use at home and in health care facilities by adults (18 years and older) with diabetes. We believe our sensor technology may be beneficial to pediatric diabetes patients and people who develop gestational diabetes during their pregnancy. We are seeking approval for a pediatric indication and intend to seek approval for a pregnancy indication in the future. We also believe there is an unmet medical need for continuous glucose monitoring in the hospital setting. According to the ADA, diabetes related hospitalizations totaled 24.3 million days in 2007, an increase of 7.4 million days from 2002. In addition, studies show that many hospital patients without diabetes suffer episodes of hyperglycemia. As of 1998, as many as 1.5 million hospitalized patients in the United States had significant hyperglycemia without a history of diabetes. A study of over 1,500 hospitalized patients, of which only 13% had a history of diabetes, concluded that intensive insulin therapy to maintain blood glucose levels reduced mortality among critically ill patients in the surgical intensive care unit and improved patient outcomes. To address this patient population, we entered into an exclusive agreement with Edwards to develop jointly and market a specific product platform for the in-hospital glucose monitoring market, with an initial focus on the development of an intravenous sensor specifically for the critical care market.

Provide a high level of customer support, service and education. We support our sales and marketing efforts with a customer service program that includes customer training and support. We provide direct technical support by telephone 24 hours a day to customers, endocrinologists, physicians and diabetes educators to promote safe and successful use of our products.

Pursue the highest safety and quality levels for our products. We have established an organization that is highly focused on product quality and customer safety. We have developed in-house

10

engineering, quality assurance, clinical and regulatory expertise, and data analysis capabilities. Additionally, we seek to continue to establish credible and open relationships with regulatory bodies, physician opinion leaders and scientific experts. These capabilities and relationships will assist us in designing products that we believe will meet or exceed expectations for reliable, safe performance.

Our Technology Platform

The development of a continuous glucose monitor requires successful coordination and execution of a wide variety of technology disciplines, including biomaterials, membrane systems, electrochemistry, low power microelectronics, telemetry, software, algorithms, implant tools and sealed protective housings. We have developed in-house expertise in each of these disciplines. We believe we have a broad technology platform that will support the development of multiple products for glucose monitoring.

Sensor Technology

The key enabling technologies for our sensors include biomaterials, membrane systems, electrochemistry and low power microelectronics. Our membrane technology consists of multiple polymer layers configured to selectively allow the appropriate mix of glucose and oxygen to travel through the membrane and react with a glucose specific enzyme to create an extremely low level electrical signal, measured in pico-amperes. This electrical signal is then translated into glucose values. We believe that the capability to measure very low levels of an electrical signal and to accurately translate those measurements into glucose values is also a unique and distinguishing feature of our technology. We have also developed technology to allow sensitive electronics to be packaged in a small, fully contained, lightweight sealed unit that minimizes inconvenience and discomfort for the user.

Receiver and Transmitter Technology

Our ambulatory glucose monitoring systems use radiofrequency telemetry to wirelessly transmit information from the transmitter, which sits in a pod atop the sensor, to our receiver. We have developed the technology for reliable transmission and reception and have consistently demonstrated a high rate of successful transmissions from sensor to receiver in our clinical trials. Our receiver then processes and displays real-time and trended glucose values, and provides alerts. We have used our extensive database of continuous glucose data from our clinical trials to create software and algorithms for the display of data to customers.

In March 2009, the Federal Communications Commission (FCC) established a bifurcated Medical Implant Communications System (MICS) band which requires device manufacturers whose products will operate in the main MICS band to either manufacture their devices using listen-before-transmit technology, or to transmit on a side band outside the main MICS band at lower power. Although the SEVEN PLUS does not comply with existing MICS band listen-before-transmit requirements, the FCC granted a waiver to allow us to continue marketing and operating our SEVEN PLUS through August 2013. Our G4 PLATINUM system does not operate within the MICS band and complies with all applicable requirements as set forth by the current FCC transmission standards.

Other Technology Applications

Additionally, we have gained our technology expertise by learning to design implants that can withstand the rigors of functioning within the human body for extended periods of time. In addition to the foreign body response, we have overcome other problems related to operating within the human body, such as device sealing, miniaturization, durability and sensor geometry. We believe that, over time, the expertise gained in overcoming these problems may support the development of additional products beyond glucose monitoring.

11

Our Products

Ambulatory Product Line: SEVEN PLUS and G4 PLATINUM

We received approval from the FDA and commercialized our first product in 2006. In 2007, we received approval and began commercializing our second generation system, the SEVEN. In 2009 we received approval for our third generation system, the SEVEN PLUS, which is designed for up to seven days of continuous use, and we began commercializing this product in the first quarter of 2009. We no longer market or provide support for the SEVEN system. On October 5, 2012, we received approval from the FDA for our fourth generation system, the DexCom G4 PLATINUM, which is designed for up to seven days of continuous use, and we began commercializing this product in the U.S. in the fourth quarter of 2012. DexCom G4 system and DexCom G4 PLATINUM system both refer to our fourth generation continuous glucose monitoring technology, hereafter referenced as G4 PLATINUM, are substantially identical products, but are being marketed and sold under their respective brand names in their respective regulatory jurisdictions. As compared to the SEVEN PLUS, the G4 PLATINUM offers an improved sensor wire design that allows more scalable manufacturing, a smaller, sleeker receiver that is capable of displaying data in color, a new transmitter design that offers improved communication range with the receiver which allows for improved data capture, and additional user interface and algorithm enhancements that are intended to make the user experience more customizable and to make its glucose monitoring function more accurate especially in the hypoglycemic range. The approval of the G4 PLATINUM by the FDA allows for the use of the G4 PLATINUM by adults with diabetes to detect trends and track glucose patterns, to aid in the detection of hypoglycemia and hyperglycemia and to facilitate acute and long-term therapy adjustments. With the approval of the DexCom G4 system in Europe and DexCom G4 PLATINUM system in the United States, we plan to reduce marketing and sales efforts related to SEVEN PLUS. The SEVEN PLUS and G4 PLATINUM must be prescribed by a physician and includes a disposable sensor, a transmitter and a small handheld receiver. The SEVEN PLUS and G4 PLATINUM are indicated for use as adjunctive devices to complement, not replace, information obtained from standard home blood glucose monitoring devices and must be calibrated periodically using a standard home blood glucose monitor. The sensor is inserted by the user and is intended to be used continuously for up to seven days after which it is removed by the user and may be replaced by a new sensor. Our transmitter and receiver are reusable.

In 2008, we received CE Mark approval for the SEVEN system. In 2009 we received CE Mark approval for the SEVEN PLUS, enabling commercialization of the SEVEN PLUS system in the European Union and the countries in Asia and Latin America that recognize the CE Mark. We initiated a commercial launch in the European Union and Israel in 2008 and 2009 and have focused our international sales efforts on a portion of European countries. On June 14, 2012, we received CE Mark approval for our fourth generation continuous glucose monitoring system, the DexCom G4® system, enabling commercialization of the DexCom G4 system in the European Union and the countries in Asia and Latin America that recognize the CE Mark.

In-Hospital Product Line: GlucoClear

To address the in-hospital patient population, we entered into an exclusive agreement with Edwards to develop jointly and market a specific product platform for the in-hospital glucose monitoring market, with an initial focus on the development of an intravenous sensor specifically for the critical care market. In October 2009, we received CE Mark approval for our first generation GlucoClear, a blood-based in-vivo automated glucose monitoring system for use by healthcare providers in the hospital, and in January 2013, Edwards received CE Mark approval for the second generation system. In partnership with Edwards, we initiated a very limited launch of the GlucoClear in Europe in 2009, and Edwards plans to initiate another limited launch in Europe of the second generation GlucoClear during 2013.

Products in Development

We are leveraging our technology platform to enhance the capabilities of our current products and to develop additional continuous glucose monitoring products. We plan to develop future generations of technologies focused on improved performance and convenience and that will enable intelligent insulin

12

administration. Over the longer term, we plan to develop networked platforms with open architecture, connectivity and transmitters capable of communicating with other devices. We are seeking approval for a pediatric indication (patients under 18 years of age) and intend to seek a pregnancy indication (patients who develop gestational diabetes during pregnancy) in the future.

In 2008 and 2012, we entered into development agreements with Animas and Tandem. The purpose of each of these development relationships is to integrate our technology into the insulin pump product offerings of the respective partner, enabling the partner s insulin pump to receive glucose readings from our transmitter and display this information on the pump s screen.

Continuous Glucose Monitoring Disposable Sensor & Reusable Transmitter

Our sensor includes a tiny wire-like electrode coated with our sensing membrane system. This disposable sensor comes packaged with an integrated insertion device and is contained in a small plastic housing platform, or pod. The base of the pod has adhesive that attaches it to the skin. The sensor is intended to be easily and reliably inserted by the user by exposing the adhesive, placing the pod against the surface of the skin of the abdomen and pushing down on the insertion device. The insertion device first extends a narrow gauge needle containing the sensor into the subcutaneous tissue and then retracts the needle, leaving behind the sensor in the tissue and the pod adhered to the skin. The user then disposes of the insertion device and snaps the reusable transmitter to the pod. After a stabilization period of a few hours, the user is required to calibrate the receiver with two measurements from a single-point finger stick device and the disposable sensor begins wirelessly transmitting the continuous glucose data at specific intervals to the handheld receiver. Users are prompted by the receiver to calibrate the system twice per day with finger stick measurements throughout the seven day usage period to ensure reliable operation, which calibration may be accomplished by using any FDA approved blood glucose meter. Currently, the SEVEN PLUS and G4 PLATINUM are indicated for use as adjunctive devices to complement, not replace, information obtained from standard home blood glucose monitoring devices, although in the future we may seek replacement claim labeling from the FDA for the use of future generation sensors as the sole basis for making therapeutic adjustments.

The disposable sensor contained in the SEVEN PLUS and G4 PLATINUM is intended to function for up to seven days after which it may be replaced. After seven days, the user simply removes the pod and attached sensor from the skin and discards them while retaining the reusable transmitter. A new sensor and pod can then be inserted and used with the same receiver and transmitter for a subsequent seven day period. We are aware of reports from the field, however, that customers have been able to use sensors for periods longer than seven days.

Handheld Receiver

Our small handheld receiver is carried by the user and wirelessly receives continuous glucose values from the sensor. Proprietary algorithms and software, developed from our extensive database of continuous glucose data from clinical trials, are programmed into the receiver to process the glucose data from the sensor and display it on a user-friendly graphical user interface. With a push of a button, the user can access their current glucose value and one-, three-, six-, twelve- and twenty-four-hour trended data. Additionally, when glucose values are inappropriately high or low, the receiver provides an audible alert or vibrates. The receiver is a self-contained, durable unit with a rechargeable battery.

Sales and Marketing

We have built a direct sales organization to call on endocrinologists, physicians and diabetes educators who can educate and influence patient adoption of continuous glucose monitoring. We believe that focusing efforts on these participants is important given the instrumental role they each play in the decision-making process for diabetes therapy. We employ approximately 71 direct sales personnel and continue to improve our sales and marketing organization as necessary to support the commercialization of our products. We believe that

13

referrals by physicians and diabetes educators, together with self-referrals by customers, have driven and will continue to drive adoption of our SEVEN PLUS and G4 PLATINUM. We directly market our products in the United States primarily to endocrinologists, physicians and diabetes educators. Although the number of diabetes patients is significant, the number of physicians and educators influencing these patients is relatively small. As of 2008, there were an estimated 4,000 clinical endocrinologists in the United States. As a result, we believe our direct, highly specialized and focused sales organization is sufficient for us to support our sales efforts for the foreseeable future.

We use a variety of marketing tools to drive adoption, ensure continued usage and establish brand loyalty for our continuous glucose monitoring systems by:

creating awareness of the benefits of continuous glucose monitoring and the advantages of our technology with endocrinologists, physicians, diabetes educators and people with diabetes;

providing strong and simple educational and training programs to healthcare providers and people with diabetes to ensure easy, safe and effective use of our systems; and

maintaining a readily accessible telephone and web-based technical and customer support infrastructure, which includes clinicians, diabetes educators and reimbursement specialists, to help referring physicians, diabetes educators and people with diabetes as necessary.

Our sales organization competes with the experienced and well-funded marketing and sales operations of our competitors. We have relatively limited experience developing and managing a direct sales organization and we may be unsuccessful in our attempt to manage and expand the sales force. Developing a direct sales organization is a difficult, expensive and time consuming process. To be successful we must:

recruit and retain adequate numbers of effective sales personnel;

effectively train our sales personnel in the benefits of our products;

establish and maintain successful sales, marketing, training and education programs that encourage endocrinologists, physicians and diabetes educators to recommend our products to their patients; and

manage geographically disbursed operations.

Competition

The market for blood glucose monitoring devices is intensely competitive, subject to rapid change and significantly affected by new product introductions. Four companies, Roche Disetronic, a division of Roche Diagnostics; LifeScan, Inc., a division of Johnson & Johnson; the MediSense and TheraSense divisions of Abbott Laboratories; and Bayer Corporation, currently account for substantially all of the worldwide sales of self-monitored glucose testing systems. These competitors products use a meter and disposable test strips to test blood obtained by pricking the finger or, in some cases, the forearm. In addition, other companies are developing or marketing minimally invasive or noninvasive glucose testing devices and technologies that could compete with our devices. There are also a number of academic and other institutions involved in various phases of our industry s technology development.

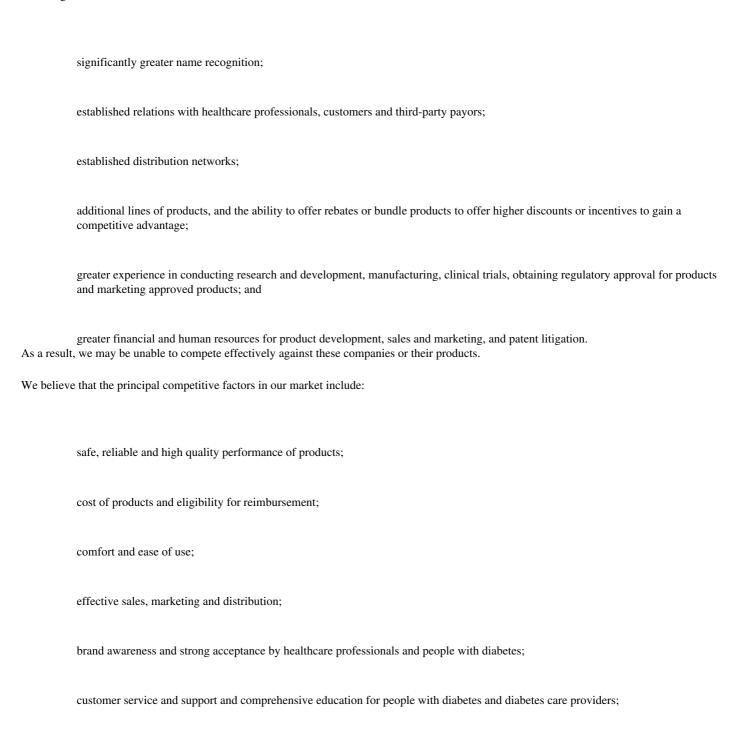
Several companies have attempted to address the limitations of single-point finger stick devices by developing continuous glucose monitoring systems. To date, in addition to DexCom, we are aware that three other companies, Cygnus, Medtronic, and Abbott, have received approval from the FDA for continuous glucose monitors. We believe that one of the products, originally developed and marketed by Cygnus, is no longer actively marketed. Abbott has discontinued selling its Freestyle Navigator glucose monitoring system in the United States; however, Abbott recently filed a clinical study for home use of the Navigator II system in the United States and in October 2012 they initiated a limited launch of

the Navigator II system in Europe. Except for our SEVEN, SEVEN PLUS, and G4 PLATINUM, we believe that none of the products that have received FDA approval are labeled for more than five days of use. We also believe that none of the FDA approved products are labeled for use as a replacement for single-point finger stick devices.

14

A number of companies are developing next generation real-time continuous glucose monitoring or sensing devices and technologies as well as several other companies that are developing non-invasive continuous glucose monitoring products to measure the patient s glucose level. The majority of these non-invasive technologies do not pierce the skin, but instead typically analyze signatures reflected back from energy that has been directed into the patient s skin, tissue or bodily fluids.

Many of our competitors are either publicly traded or are divisions of publicly traded companies, and they enjoy several competitive advantages, including:



speed of product innovation and time to market;

regulatory expertise; and

technological leadership and superiority.

Manufacturing

We currently manufacture our devices at our headquarters in San Diego, California. These facilities have more than 13,000 square feet of laboratory space and approximately 10,000 square feet of controlled environment rooms. In July 2012, the FDA completed an inspection of our facilities, and did not identify any observations or require any other types of corrective action.

There are technical challenges to increasing manufacturing capacity, including equipment design and automation, material procurement, problems with production yields, and quality control and assurance. We have focused significant effort on continual improvement programs in our manufacturing operations intended to improve quality, yields and throughput. We have made progress in manufacturing to enable us to supply adequate amounts of product to support our commercialization efforts, however there can be no assurances that supply will not be constrained going forward. Additionally, the production of our continuous glucose monitoring systems must occur in a highly controlled and clean environment to minimize particles and other yield- and quality-limiting contaminants. Developing commercial-scale manufacturing facilities has and will continue to

15

require the investment of substantial additional funds and the hiring and retaining of additional management, quality assurance, quality control and technical personnel who have the necessary manufacturing experience. Manufacturing is subject to numerous risks and uncertainties described in detail in Risk Factors below.

We manufacture our SEVEN PLUS and G4 PLATINUM with components supplied by outside vendors and with parts manufactured by us internally. Key components that we manufacture internally include our wire-based sensors for our SEVEN PLUS and G4 PLATINUM. The remaining components and assemblies are purchased from outside vendors. We then assemble, test, package and ship the finished SEVEN PLUS and G4 PLATINUM systems, which include a reusable transmitter, a receiver, and disposable sensors.

We purchase certain components and materials from single sources due to quality considerations, costs or constraints resulting from regulatory requirements. Currently, those single sources are OnCore Manufacturing Services, which manufactures and supplies circuit boards for our receiver and transmitter; ON Semiconductor Corp, which produces the application specific integrated circuits used in our transmitters; DSM PTG, Inc., which manufactures certain polymers used to synthesize our polymeric membranes for our sensors; and The Tech Group, which produces injection molded components. In some cases, agreements with these and other suppliers can be terminated by either party upon short notice. We may not be able to quickly establish additional or replacement suppliers for our single-source components, especially after our products are commercialized, in part because of the FDA approval process and because of the custom nature of the parts we designed. Any supply interruption from our vendors or failure to obtain alternate vendors for any of the components would limit our ability to manufacture our systems, and could have a material adverse effect on our business.

Third-Party Reimbursement

As a medical device company, reimbursement from Medicare and private third-party healthcare payors is an important element of our success. Although the CMS in 2008 released Alpha-Numeric HCPCS codes applicable to each of the three components of our continuous glucose monitoring systems, to date, our approved products are not reimbursed due to a national coverage decision by Medicare. It is not known when, if ever, Medicare will adopt a national coverage decision with respect to continuous glucose monitoring devices. Until any such coverage decision is adopted by Medicare, reimbursement of our products will generally be limited to people with diabetes covered by third-party payors that have adopted coverage policies for continuous glucose monitoring devices. As of February 2013, the seven largest private third-party payors, in terms of the number of covered lives, have issued policies for the category of continuous glucose monitoring devices allowing for coverage of these devices if certain conditions are met. In addition, we have negotiated contracted rates with six of those third-party payors for the purchase of our SEVEN PLUS and G4 PLATINUM systems by their members. Many of these coverage policies are restrictive in nature and require the policy holder to comply with extensive documentation and other requirements to demonstrate medical necessity under the policy. In addition, people with diabetes who are insured by payors that do not offer coverage for our devices will have to bear the financial cost of the products. We currently employ in-house reimbursement expertise to assist people with diabetes in obtaining reimbursement from private third-party payors. We also maintain a field-based reimbursement team charged with calling on third-party private payors to obtain coverage decisions and contracts. We have had formal meetings and have increased our efforts to create and liberalize coverage policies with third-party payors and expect to continue to do so throughout 2013. However, unless government and other third-party payors provide adequate coverage and reimbursement for our products, people with diabetes may not use them on a widespread basis.

Medicare, Medicaid, health maintenance organizations and other third-party payors are increasingly attempting to contain healthcare costs by limiting both coverage and the level of reimbursement of new medical devices, and, as a result, their coverage policies may be restrictive, or they may not cover or provide adequate payment for our products. In order to obtain reimbursement arrangements, we may have to agree to a net sales price lower than the net sales price we might charge in other sales channels. Our revenue may be limited by the continuing efforts of government and third-party payors to contain or reduce the costs of healthcare through

16

various increasingly sophisticated means, such as requiring prospective reimbursement and second opinions, purchasing in groups, or redesigning benefits. Our initial dependence on the commercial success of our SEVEN PLUS and G4 PLATINUM makes us particularly susceptible to any cost containment or reduction efforts. Accordingly, unless government and other third-party payors provide adequate coverage and reimbursement for our products, our financial performance may be harmed.

In some foreign markets, pricing and profitability of medical devices are subject to government control. In the United States, we expect that there will continue to be federal and state proposals for similar controls. Also, the trends toward managed healthcare in the United States and proposed legislation intended to reduce the cost of government insurance programs could significantly influence the purchase of healthcare services and products and may result in lower prices for our products or the exclusion of our products from reimbursement programs.

Intellectual Property

Protection of our intellectual property is a strategic priority for our business. We rely on a combination of patent, copyright and other intellectual property laws, trade secrets, nondisclosure agreements and other measures to protect our proprietary rights. As of February 2013, we had obtained 141 issued U.S. patents, and had 239 additional U.S. patent applications pending. We believe it will take up to five years, and possibly longer, for these pending U.S. patent applications to result in issued patents. As of February 2013, we have 7 international applications filed under the Patent Cooperation Treaty, 6 granted European patents, 61 European patent applications pending, 7 granted Japanese patents, 4 Japanese patent applications pending, 14 registered U.S. trademarks, 14 pending U.S. trademark applications, 12 registered European trademarks, 4 pending European trademark applications, 3 registered Japanese trademarks, and one pending trademark application in each of Brazil and India. Our patents begin expiring in 2017.

Together, our patents and patent applications seek to protect aspects of our core membrane and sensor technologies, and our product concepts for continuous glucose monitoring. We believe that our patent position provides us with sufficient rights to develop, sell and protect our current and proposed commercial products. However, our patent applications may not result in issued patents, and any patents that have been issued or might be issued may not protect our intellectual property rights. Furthermore, our patents may not be upheld. Any patents issued to us may be challenged by third parties as being invalid or unenforceable, or third parties may independently develop similar or competing technology that avoids our patents. The steps we have taken may not prevent the misappropriation of our intellectual property, particularly in foreign countries where the laws may not protect our proprietary rights as fully as in the United States.

The medical device industry in general, and the glucose testing sector of this industry in particular, are characterized by the existence of a large number of patents and frequent litigation based on assertions of patent infringement. We are aware of numerous patents issued to third parties that may relate to aspects of our business, including the design and manufacture of continuous glucose monitoring sensors and membranes, as well as methods for continuous glucose monitoring. The owners of each of these patents could assert that the manufacture, use or sale of our continuous glucose monitoring systems infringes one or more claims of their patents. Each of these patents contains multiple claims, any one of which may be independently asserted against us. There may be patents of which we are presently unaware that may relate to aspects of our technology that could materially and adversely affect our business. In addition, because patent applications can take many years to issue, there may be currently pending applications that are unknown to us, which may later result in issued patents that may materially and adversely affect our business.

We are currently engaged in patent litigation with Abbott as further described in Item 3. Legal Proceedings of this Annual Report. In connection with this litigation four of Abbott s seven patents that are the subject of the litigation have one or more associated reexamination requests in various stages at the Patent Office. The Patent Office s decisions in the reexamination for two of these four patents were appealed to the Federal Circuit by Abbott. The Federal Circuit issued a decision recently vacating-in-part the Patent Office s decisions

17

and remanding the case back to the Patent Office for further proceedings. With respect to the remaining three of Abbott s patents that are subject to the litigation, a Certificate of Reexamination issued for one of the patents in June 2012. We filed an inter partes reexamination request for this patent in September 2012, and the Patent Office has issued a final decision denying our request. Another patent has received a Notice of Intent to Issue a Certificate of Reexamination in September 2012. For the third patent, the Patent Office issued an Advisory Action in September 2012, and Abbott filed an Appeal Brief in January 2013. In many of these reexaminations, Abbott has filed responses with the Patent Office seeking claim construction to differentiate certain claims from the prior art we have presented, seeking to amend certain claims to overcome the prior art we have presented, canceling claims and/or seeking to add new claims.

In addition, since 2008, Abbott has copied claims from certain of our applications, and stated that it may seek to provoke an interference with certain of our pending applications in the Patent Office. If interference is declared and Abbott prevails in the interference, we would lose certain patent rights to the subject matter defined in the interference. Also since 2008, Abbott has filed 38 reexamination requests seeking to invalidate 31 of our patents. Seven of the 38 reexamination requests are in various stages at the Patent Office, and 30 have been issued a Certificate of Reexamination; one of the Abbott Reexamination Requests was refused by the Patent Office. We have filed responses with the Patent Office seeking claim construction to differentiate certain claims from the prior art presented in the reexaminations, seeking to amend certain claims to overcome the prior art presented in the reexaminations, canceling claims and/or seeking to add new claims. It is possible that the Patent Office may determine that some or all of the claims of our patents subject to the reexamination are invalid. Additionally, Abbott has filed an Opposition to four of our European patents.

Further, we requested reexamination of three other Abbott patents that are not involved in the current patent infringement lawsuit. In April 2012, one of Abbott s patents received a Certificate of Reexamination. In October 2012, another Abbott patent received a Certificate of Reexamination. An inter partes reexamination request was recently filed on the third Abbott patent, which is awaiting final decision from the Patent Office.

Although it is our position that Abbott s assertions of infringement have no merit, and that the potential interference, reexamination requests and opposition requests have no merit, the outcome of the litigation, and interference, reexamination or opposition requests cannot be assessed currently with certainty. We may not successfully defend ourselves against the claims made by Abbott, and we may not prevail in the litigation. If Abbott were to successfully seek an injunction, it could force us to stop making, using, selling or offering to sell our products. The technology at issue in our litigation with Abbott is currently used in our products, including our SEVEN PLUS and G4 PLATINUM, and the GlucoClear. If we were forced to stop selling these products either as a result of an unfavorable outcome in the litigation or in connection with the grant of an injunction, our business and prospects would suffer. In addition, defending against this action, including any injunction action, could have a number of harmful effects on our business regardless of the final outcome of such litigation. For example, we have incurred, and expect to continue to incur significant costs in defending the action.

Any adverse determination in litigation or interference proceedings to which we are or may become a party relating to patents could subject us to significant liabilities to third parties or require us to seek licenses from other third parties. Furthermore, if we are found to willfully infringe third-party patents, we could, in addition to other penalties, be required to pay treble damages and/or attorney fees for the prevailing party. Although patent and intellectual property disputes in the medical device area have often been settled through licensing or similar arrangements, costs associated with such arrangements may be substantial and would likely require ongoing royalties. We may be unable to obtain necessary licenses on satisfactory terms, if at all. If we do not obtain necessary licenses, we may not be able to redesign our products to avoid infringement and any redesign may not receive FDA approval in a timely manner. Adverse determinations in a judicial or administrative proceeding or failure to obtain necessary licenses could prevent us from manufacturing and selling our products, which would have a significant adverse impact on our business. We also rely on trade secrets, technical know-how and continuing innovation to develop and maintain our competitive position. We seek to protect our proprietary information and other intellectual property by generally requiring our employees, consultants, contractors, outside scientific collaborators and other advisors to execute non-disclosure and assignment of invention

18

agreements on commencement of their employment or engagement. Agreements with our employees also forbid them from bringing the proprietary rights of third parties to us. We also generally require confidentiality or material transfer agreements from third parties that receive our confidential data or materials. We cannot provide any assurance that employees and third parties will abide by the confidentiality or assignment terms of these agreements. Despite measures taken to protect our intellectual property, unauthorized parties might copy aspects of our products or obtain and use information that we regard as proprietary.

Government Regulation

Our products are medical devices subject to extensive and ongoing regulation by the FDA and regulatory bodies in other countries. The Federal Food, Drug and Cosmetic Act (FDCA) and the FDA implementing regulations govern product design and development, pre-clinical and clinical testing, pre-market clearance or approval, establishment registration and product listing, product manufacturing, product labeling, product storage, advertising and promotion, product sales, distribution, recalls and field actions, servicing and post-market clinical surveillance.

FDA Regulation

Unless an exemption applies, each medical device we wish to commercially distribute in the United States will require either prior 510(k) clearance or prior approval from the FDA through the premarket approval (PMA) process. Our SEVEN PLUS and G4 PLATINUM systems are classified by the FDA as PMA medical devices. The FDA classifies medical devices into one of three classes. Devices requiring fewer controls because they are deemed to pose lower risk are placed in Class I or II. Class I devices are subject to general controls such as labeling, pre-market notification, and adherence to the FDA s Quality System Regulation (QSR). Class II devices are subject to special controls such as performance standards, post-market surveillance, FDA guidelines, or particularized labeling, as well as general controls. Some Class I and Class II devices are exempted by regulation from the pre-market notification (i.e., 510(k) clearance) requirement, and/or the requirement of compliance with substantially all of FDA s manufacturing requirements, known as the QSR. Some devices are placed in Class III, which requires approval of a PMA application, if they are deemed by the FDA to pose the greatest risk, such as life-sustaining, life-supporting or certain implantable devices, or to be not substantially equivalent either to a previously 510(k) cleared device or to a preamendment Class III device in commercial distribution before May 28, 1976 for which PMA applications have not been required.

Our SEVEN PLUS and G4 PLATINUM have been classified as devices requiring PMA approval. A PMA application must be supported by valid scientific evidence, which typically requires extensive data, including technical, pre-clinical, clinical, manufacturing and labeling data, to demonstrate to the FDA is satisfaction the safety and efficacy of the device. A PMA application also must include a complete description of the device and its components, a detailed description of the methods, facilities and controls used to manufacture the device, and proposed labeling. After a PMA application is submitted and found to be sufficiently complete, the FDA begins an in-depth review of the submitted information. During this review period, the FDA may request additional information or clarification of information already provided. Also during the review period, an advisory panel of experts from outside the FDA may be convened to review and evaluate the application and provide recommendations to the FDA. In addition, the FDA generally will conduct a pre-approval inspection of the manufacturing facility to evaluate compliance with QSR, which requires manufacturers to implement and follow design, testing, control, documentation and other quality assurance procedures. In July 2012, the FDA completed an inspection of our facilities, and did not identify any observations or require any other types of corrective action.

FDA review of a PMA application generally takes between one and three years, but may take significantly longer. The FDA can delay, limit or deny approval of a PMA application for many reasons, including:

our systems may not be safe or effective to the FDA s satisfaction;

the data from our pre-clinical studies and clinical trials may be insufficient to support approval;

19

the manufacturing process or facilities we use may not meet applicable requirements; and

changes in FDA approval policies or adoption of new regulations may require additional data.

If an FDA evaluation of a PMA application or manufacturing facilities is favorable, the FDA will either issue an approval letter, or approvable letter, which usually contains a number of conditions which must be met in order to secure final approval of the PMA. When and if those conditions have been fulfilled to the satisfaction of the FDA, the agency will issue a PMA approval letter authorizing commercial marketing of a device, subject to the conditions of approval and the limitations established in the approval letter. If the FDA is evaluation of a PMA application or manufacturing facilities is not favorable, the FDA will deny approval of the PMA or issue a not approvable letter. The FDA may also determine that additional trials are necessary, in which case the PMA approval may be delayed for several months or years while the trials are conducted and data is submitted in an amendment to the PMA. The PMA process can be expensive, uncertain and lengthy and a number of devices for which FDA approval has been sought by other companies have never been approved by the FDA for marketing.

New PMA applications or PMA supplements may be required for modifications to the manufacturing process, labeling, device specifications, materials or design of a device that is approved through the PMA process. PMA supplements often require submission of the same type of information as an initial PMA application, except that the supplement is limited to information needed to support any changes from the device covered by the approved PMA application and may or may not require as extensive clinical data or the convening of an advisory panel.

Clinical trials are almost always required to support a PMA application and are sometimes required for a 510(k) clearance. These trials generally require submission of an application for an investigational device exemption (IDE) to the FDA. The IDE application must be supported by appropriate data, such as animal and laboratory testing results, showing that it is safe to test the device in humans and that the testing protocol is scientifically sound. The IDE application must be approved in advance by the FDA for a specified number of patients, unless the product is deemed a non-significant risk device and eligible for abbreviated IDE requirements. Generally, clinical trials for a significant risk device may begin once the IDE application is approved by the FDA and the study protocol and informed consent are approved by appropriate institutional review boards at the clinical trial sites. The FDA is approval of an IDE allows clinical testing to go forward, but does not bind the FDA to accept the results of the trial as sufficient to prove the product is safety and efficacy, even if the trial meets its intended success criteria. All clinical trials must be conducted in accordance with the FDA is IDE regulations, which govern investigational device labeling, prohibit promotion, and specify an array of recordkeeping, reporting and monitoring responsibilities of study sponsors and study investigators. Clinical trials must further comply with the FDA is regulations for institutional review board approval and for informed consent and other human subject protections. Required records and reports are subject to inspection by the FDA. The results of clinical testing may be unfavorable or, even if the intended safety and efficacy success criteria are achieved, may not be considered sufficient for the FDA to grant approval or clearance of a product. The commencement or completion of any of our clinical trials may be delayed or halted, or be inadequate to support approval of a PMA application, for numerous reasons, includi

the FDA or other regulatory authorities do not approve a clinical trial protocol or a clinical trial, or place a clinical trial on hold;
patients do not enroll in clinical trials at the rate we expect;
patients do not comply with trial protocols;
patient follow-up is not at the rate we expect;
patients experience adverse side effects;
patients die during a clinical trial, even though their death may not be related to our products;

institutional review boards and third-party clinical investigators may delay or reject our trial protocol;

20

third-party clinical investigators decline to participate in a trial or do not perform a trial on our anticipated schedule or consistent with the clinical trial protocol, good clinical practices or other FDA requirements;

the company or third-party organizations do not perform data collection, monitoring and analysis in a timely or accurate manner or consistent with the clinical trial protocol or investigational or statistical plans;

third-party clinical investigators have significant financial interests related to the company or study that FDA deems to make the study results unreliable, or the company or investigators fail to disclose such interests;

regulatory inspections of our clinical trials or manufacturing facilities, which may, among other things, require us to undertake corrective action or suspend or terminate our clinical trials;

changes in governmental regulations or administrative actions;

the interim or final results of the clinical trial are inconclusive or unfavorable as to safety or efficacy; and

the FDA concludes that our trial design is inadequate to demonstrate safety and efficacy. After a device is approved and placed in commercial distribution, numerous regulatory requirements apply. These include:

establishment registration and device listing;

QSR, which requires manufacturers to follow design, testing, control, storage, supplier/contractor selection, complaint handling, documentation and other quality assurance procedures;

labeling regulations, which prohibit the promotion of products for unapproved or off-label uses or indications and impose other restrictions on labeling, advertising and promotion;

medical device reporting regulations, which require that manufacturers report to the FDA if a device may have caused or contributed to a death or serious injury or malfunctioned in a way that would likely cause or contribute to a death or serious injury if it were to recur;

voluntary and mandatory device recalls to address problems when a device is defective and/or could be a risk to health; and

corrections and removal reporting regulations, which require that manufacturers report to the FDA field corrections and product recalls or removals if undertaken to reduce a risk to health posed by the device or to remedy a violation of the FDCA that may present a risk to health.

Also, the FDA may require us to conduct post-market surveillance studies or order us to establish and maintain a system for tracking our products through the chain of distribution to the patient level. The FDA and the Food and Drug Branch of the California Department of Health Services enforce regulatory requirements by conducting periodic, unannounced inspections and market surveillance. Inspections may include the manufacturing facilities of our subcontractors.

Failure to comply with applicable regulatory requirements, including those applicable to the conduct of our clinical trials, can result in enforcement action by the FDA, which may lead to any of the following sanctions:

warning letters or untitled letters that require corrective action;
fines and civil penalties;
unanticipated expenditures;
delays in approving or refusal to approve our future continuous glucose monitoring systems or other products;

21

FDA refusal to issue certificates to foreign governments needed to export our products for sale in other countries;
suspension or withdrawal of FDA approval;
product recall or seizure;
interruption of production;
operating restrictions;
injunctions; and
criminal prosecution.

We and our contract manufacturers, specification developers, and some suppliers of components or device accessories, are also required to manufacture our products in compliance with current Good Manufacturing Practice (GMP) requirements set forth in the QSR. The QSR requires a quality system for the design, manufacture, packaging, labeling, storage, installation and servicing of marketed devices, and includes extensive requirements with respect to quality management and organization, device design, buildings, equipment, purchase and handling of components or services, production and process controls, packaging and labeling controls, device evaluation, distribution, installation, complaint handling, servicing, and record keeping. The FDA evaluates compliance with the QSR through periodic unannounced inspections that may include the manufacturing facilities of our subcontractors. If the FDA believes we or any of our contract manufacturers or regulated suppliers are not in compliance with these requirements, it can shut down our manufacturing operations, require recall of our products, refuse to approve new marketing applications, institute legal proceedings to detain or seize products, enjoin future violations, or assess civil and criminal penalties against us or our officers or other employees. Any such action by the FDA would have a material adverse effect on our business. We may be unable to comply with all applicable FDA regulations.

Fraud and Abuse Laws

The healthcare industry is subject to various federal and state laws pertaining to healthcare fraud and abuse. Violations of these laws are punishable by criminal and civil sanctions, including, in some instances, exclusion from participation in federal and state healthcare programs, including Medicare and Medicaid.

Anti-kickback Laws. The federal Anti-Kickback Statute prohibits persons from knowingly and willfully soliciting, receiving, offering or providing remuneration directly or indirectly to induce either the referral of an individual, or the furnishing, recommending, or arranging of a good or service, for which payment may be made under a federal healthcare program such as Medicare and Medicaid. The definition of remuneration has been broadly interpreted to include anything of value, including such items as gifts, discounts, the furnishing of supplies or equipment, credit arrangements, waiver of payments, and providing anything at less than its fair market value. The Department of Health and Human Services (HHS) has issued regulations, commonly known as safe harbors, that set forth certain provisions which, if fully met, will assure healthcare providers and other parties that they will not be prosecuted under the federal Anti-Kickback Statute. The failure of a transaction or arrangement to fit precisely within one or more safe harbors does not necessarily mean that it is illegal or that prosecution will be pursued. However, conduct and business arrangements that do not fully satisfy each applicable safe harbor may result in increased scrutiny by government enforcement authorities such as the HHS Office of Inspector General.

The penalties for violating the federal Anti-Kickback Statute include imprisonment for up to five years, fines of up to \$25,000 per violation and possible exclusion from federal healthcare programs such as Medicare and Medicaid. Many states have adopted prohibitions similar to the federal Anti-Kickback Statute, some of which apply to the referral of patients for healthcare services reimbursed by any source, not only by the Medicare and Medicaid programs.

22

Federal False Claims Act. The federal False Claims Act prohibits the knowing filing of a false claim or the knowing use of false statements to obtain payment from the federal government. When an entity is determined to have violated the False Claims Act, it must pay three times the actual damages sustained by the government, plus mandatory civil penalties of between \$5,500 and \$11,000 for each separate false claim. Suits filed under the False Claims Act, known as qui tam actions, can be brought by any individual on behalf of the government and such individuals (known as relators or, more commonly, as whistleblowers) may share in any amounts paid by the entity to the government in fines or settlement. In addition, certain states have enacted laws modeled after the federal False Claims Act. Qui tam actions have increased significantly in recent years, causing greater numbers of healthcare companies to have to defend a false claim action, pay fines or be excluded from Medicare, Medicaid or other federal or state healthcare programs as a result of an investigation arising out of such action.

HIPAA. The Health Insurance Portability and Accountability Act of 1996 (HIPAA) created two new federal crimes: healthcare fraud and false statements relating to healthcare matters. The healthcare fraud statute prohibits knowingly and willfully executing a scheme to defraud any healthcare benefit program, including private payors. A violation of this statute is a felony and may result in fines, imprisonment or exclusion from government sponsored programs. The false statements statute prohibits knowingly and willfully falsifying, concealing or covering up a material fact or making any materially false, fictitious or fraudulent statement in connection with the delivery of or payment for healthcare benefits, items or services. A violation of this statute is a felony and may result in fines or imprisonment.

Additionally, the U.S. Foreign Corrupt Practices Act (FCPA) prohibits U.S. corporations and their representatives from offering, promising, authorizing or making payments to any foreign government official, government staff member, political party or political candidate in an attempt to obtain or retain business abroad. The scope of the FCPA would include interactions with certain healthcare professionals in many countries. Our present and future business has been and will continue to be subject to various other U.S. and foreign laws, rules and/or regulations.

International Regulation

International sales of medical devices are subject to foreign government regulations, which may vary substantially from country to country. The time required to obtain approval in a foreign country may be longer or shorter than that required for FDA approval, and the requirements may differ. There is a trend towards harmonization of quality system standards among the European Union, United States, Canada and various other industrialized countries.

The primary regulatory body in Europe is that of the European Union, which includes most of the major countries in Europe. Other countries, such as Switzerland, have voluntarily adopted laws and regulations that mirror those of the European Union with respect to medical devices. The European Union has adopted numerous directives and standards regulating the design, manufacture, clinical trials, labeling and adverse event reporting for medical devices. Devices that comply with the requirements of a relevant directive will be entitled to bear the CE conformity marking, indicating that the device conforms to the essential requirements of the applicable directives and, accordingly, can be commercially distributed throughout Europe. The method of assessing conformity varies depending on the class of the product, but normally involves a combination of self-assessment by the manufacturer and a third party assessment by a Notified Body. This third-party assessment may consist of an audit of the manufacturer s quality system and specific testing of the manufacturer s product. An assessment by a Notified Body of one country within the European Union is required in order for a manufacturer to commercially distribute the product throughout the European Union. Outside of the European Union, regulatory approval needs to be sought on a country-by-country basis in order for us to market our products.

Environmental Regulation

Our research and development, clinical and manufacturing processes involve the handling of potentially harmful biological materials as well as hazardous materials. We are subject to federal, state and local laws and

23

regulations governing the use, handling, storage and disposal of hazardous and biological materials and we incur expenses relating to compliance with these laws and regulations. If violations of environmental, health and safety laws occur, we could be held liable for damages, penalties and costs of remedial actions. These expenses or this liability could have a significant negative impact on our financial condition. We may violate environmental, health and safety laws in the future as a result of human error, equipment failure or other causes. Environmental laws could become more stringent over time, imposing greater compliance costs and increasing risks and penalties associated with violations. We are subject to potentially conflicting and changing regulatory agendas of political, business and environmental groups. Changes to or restrictions on permitting requirements or processes, hazardous or biological material storage or handling might require an unplanned capital investment or relocation. Failure to comply with new or existing laws or regulations could harm our business, financial condition and results of operations.

Advisory Boards and Consultants

We have relied upon the advice of experts in the development and commercialization of our products. Since 2005, we have used experts in various disciplines on a consulting basis as needed to solve problems or accelerate development pathways. We will continue to engage advisors from the academic, consultancy, governmental or other areas to assist us as necessary. We meet with our clinical advisory board on an annual basis.

Employees

As of December 31, 2012, we had 565 full-time employees and 133 contract and temporary employees. Approximately 109 full-time employees are engaged in research and development, clinical, regulatory and quality assurance, 219 in manufacturing and 237 in selling, general and administrative functions. None of our employees are represented by a labor union or covered by a collective bargaining agreement. We have never experienced any employment-related work stoppages and consider our employee relations to be good.

Available Information

Our Internet website address is www.dexcom.com. We provide free access to various reports that we file with or furnish to the SEC through our website, as soon as reasonably practicable after they have been filed or furnished. These reports include, but are not limited to, our annual reports on Form 10-K, quarterly reports on Form 10-Q, current reports on Form 8-K, and any amendments to those reports. Our SEC reports can be accessed through the investor relations section of our website, or through www.sec.gov. Also available on our website are printable versions of DexCom s Audit Committee charter, Compensation Committee charter, Nominating and Corporate Governance Committee charter, and Business Code of Conduct and Ethics. Information on our website does not constitute part of this Annual Report on Form 10-K or other report we file or furnish with the SEC. Stockholders may request copies of these documents from:

DexCom, Inc.

6340 Sequence Drive

San Diego, CA 92121

(858) 200-0200

24

ITEM 1A. RISK FACTORS

Factors that May Affect our Financial Condition and Results of Operations

We have a limited operating history and our products may never achieve market acceptance.

We expect that sales of our SEVEN PLUS and G4 PLATINUM systems, each of which consist of a handheld receiver, reusable transmitter and disposable sensor, will account for substantially all of our product revenue for the foreseeable future. From inception through December 31, 2012, product revenues total approximately \$232.0 million. We have relatively limited experience in selling our products and we might be unable to successfully expand the commercialization of our products on a wide scale for a number of reasons, including:

the recent approval to sell our G4 system in the European Union and the countries in Asia and Latin America in June 2012 and approval for our G4 PLATINUM system in the United States in October 2012 means that we have limited experience selling our new G4 systems;

widespread market acceptance of our products by physicians and people with diabetes will largely depend on our ability to demonstrate their relative safety, efficacy, reliability, cost-effectiveness and ease of use;

the limited size of our sales force and our relative inexperience in marketing, selling and distributing our products;

we may not have sufficient financial or other resources to adequately expand the commercialization efforts for our products;

our FDA and other regulatory submissions may be delayed, or approved with limited product labeling;

we may not be able to manufacture our products in commercial quantities or at an acceptable cost;

people with diabetes do not generally receive broad reimbursement from third-party payors for their purchase of our products since many payors require that a policy holder meet specific medical criteria to qualify for reimbursement, which may reduce widespread use of our products;

the uncertainties associated with establishing and qualifying new manufacturing facilities;

our systems are not labeled as a replacement for the information that is obtained from single-point finger stick devices;

people with diabetes will need to incur the costs of our systems in addition to single-point finger stick devices;

the relative immaturity of the continuous glucose monitoring market internationally, and the general absence of international reimbursement of continuous glucose monitoring devices by third-party payors and government healthcare providers outside the United States:

the introduction and market acceptance of competing products and technologies;

our inability to obtain sufficient quantities of supplies at appropriate quality levels from our single-source and other key suppliers;

our inability to manufacture products that perform in accordance with expectations of consumers; and

rapid technological change may make our technology and our products obsolete.

Our SEVEN PLUS and G4 PLATINUM systems are more invasive than current self-monitored glucose testing systems, including single-point finger stick devices, and people with diabetes may be unwilling to insert a sensor in their body, especially if their current diabetes management involves no more than two finger sticks per

25

day. Moreover, people with diabetes may not perceive the benefits of continuous glucose monitoring and may be unwilling to change their current treatment regimens. In addition, physicians tend to be slow to change their medical treatment practices because of perceived liability risks arising from the use of new products. Physicians may not recommend or prescribe our products until (i) there is more long-term clinical evidence to convince them to alter their existing treatment methods, (ii) there are additional recommendations from prominent physicians that our products are effective in monitoring glucose levels and (iii) reimbursement or insurance coverage is more widely available. We cannot predict when, if ever, physicians and people with diabetes may adopt more widespread use of continuous glucose monitoring systems, including the SEVEN PLUS and G4 PLATINUM systems. If the SEVEN PLUS and/or G4 PLATINUM systems do not achieve an adequate level of acceptance by people with diabetes, physicians and healthcare payors, we may not generate significant product revenue and we may not become profitable.

We have incurred losses since inception and anticipate that we will incur continued losses in the future.

We have incurred net losses in each year since our inception in May 1999, including a net loss of \$54.5 million for the twelve months ended December 31, 2012. As of December 31, 2012, we had an accumulated deficit of \$445.6 million. We have financed our operations primarily through private placements of our equity and debt securities and our public offerings, and have devoted a substantial portion of our resources to research and development relating to our continuous glucose monitoring systems, including our in-hospital product development, and more recently, we have incurred significant sales and marketing and manufacturing expenses associated with the commercialization of the SEVEN PLUS and G4 PLATINUM systems. In addition, we expect our research and development expenses to increase in connection with our clinical trials and other development activities related to our products, including our next generation sensor, and sensor augmented insulin pump collaborations. We also expect that our general and administrative expenses will continue to increase due to the additional operational and regulatory burdens applicable to public healthcare and medical device companies. As a result, we expect to continue to incur operating losses in the future. These losses, among other things, have had and will continue to have an adverse effect on our stockholders equity.

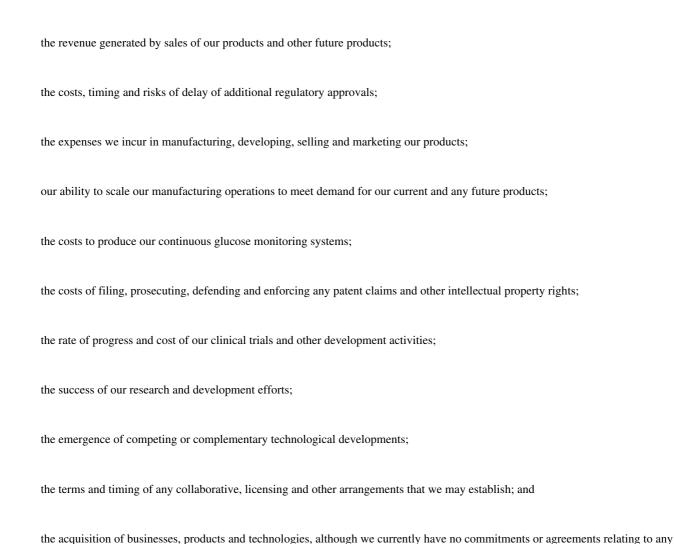
Current uncertainty in global economic conditions makes it particularly difficult to predict product demand and other related matters and makes it more likely that our actual results could differ materially from expectations.

Our operations and performance depend on worldwide economic conditions, which have been adversely impacted by continued global economic uncertainty, concerns over the downgrade of U.S. sovereign debt and continued sovereign debt, monetary and financial uncertainties in Europe and other foreign countries. These conditions have and may continue to make it difficult for our customers and potential customers to afford our products, and could cause our customers to stop using our products or to use them less frequently. If that were to occur, we would experience a decrease in revenue and our performance would be negatively impacted. In addition, the pressure on consumers to absorb more of their own health care costs has resulted in some cases in higher deductibles and limits on durable medical equipment, which may cause seasonality in purchasing patterns. Furthermore, during economic uncertainty, our customers have experienced job losses and may continue to experience issues gaining timely access to sufficient health insurance or credit, which could result in their unwillingness to purchase products or an impairment of their ability to make timely payments to us. We cannot predict the reoccurrence of any economic slowdown or the strength or sustainability of the economic recovery, worldwide, in the United States, or in our industry. These and other economic factors could have a material adverse effect on our financial condition and operating results.

26

We may require additional funding to continue the commercialization of our SEVEN PLUS and G4 systems or the development and commercialization of our future generation and other continuous glucose monitoring systems, including the GlucoClear and our sensor augmented insulin pump systems developed in collaboration with Animas, and Tandem.

Our operations have consumed substantial amounts of cash since inception. We expect to continue to spend substantial amounts on commercializing our products, including growth of our manufacturing capacity, and on research and development, including conducting clinical trials for our next generation ambulatory continuous glucose monitoring sensors and systems. For the twelve months ended December 31, 2012, our net cash used in operating activities was \$33.1 million, compared to \$30.1 million for the same period in 2011, and as of December 31, 2012, we had working capital of \$58.1 million comprised of \$48.7 million in cash, cash equivalents and short-term marketable securities, and \$1.0 million in restricted cash. We expect that our cash used by operations will increase significantly in each of the next several years, and, although we completed a follow-on public offering of 4,700,000 shares of our common stock for net proceeds to the company of approximately \$71.2 million in 2011, and have the ability to borrow up to \$35 million pursuant to the Loan and Security Agreement we entered into with Silicon Valley Bank and Oxford Finance in November 2012, we may need additional funds to continue the commercialization of our products and for the development and commercialization of our next generation sensors and systems. Additional financing may not be available on a timely basis on terms acceptable to us, or at all. Any additional financing may be dilutive to stockholders or may require us to grant a lender a security interest in our assets. The amount of funding we will need will depend on many factors, including:



If adequate funds are not available, we may not be able to commercialize our products at the rate we desire and we may have to delay development or commercialization of our other products or license to third parties the rights to commercialize products or technologies that we

of these types of transactions.

would otherwise seek to commercialize. We also may have to reduce sales, marketing, customer support or other resources devoted to our products. Any of these factors could harm our financial condition.

We may face risks associated with acquisitions of companies, products and technologies and our business could be harmed if we are unable to address these risks.

If we are presented with appropriate opportunities, we intend to acquire or make other investments in complementary companies, products or technologies. On February 21, 2012, we entered into an Agreement and

27

Plan of Merger with SweetSpot, and on March 6, 2012, we closed the acquisition of SweetSpot (the Merger). We may not realize the anticipated benefit of the Merger or any future acquisition, or the realization of the anticipated benefits may require greater expenditures than anticipated by us. We will likely face risks, uncertainties and disruptions associated with the integration process, including difficulties in the integration of the operations and services of SweetSpot or any other acquired company, integration of acquired technology with our products, diversion of our management s attention from other business concerns, the potential loss of key employees or customers of the acquired businesses and impairment charges if future acquisitions are not as successful as we originally anticipate. If we fail to successfully integrate SweetSpot or any other companies, products or technologies that we acquire, our business could be harmed. Furthermore, we may have to incur debt or issue equity securities to pay for any additional future acquisitions or investments, the issuance of which could be dilutive to our existing shareholders. In addition, our operating results may suffer because of acquisition-related costs or amortization expenses or charges relating to acquired intangible assets.

If we are unable to continue the development of an adequate sales and marketing organization, or if our direct sales organization is not successful, we may have difficulty achieving market awareness and selling our products.

To achieve commercial success for the SEVEN PLUS, G4 PLATINUM and our future products, we must continue to develop and grow our sales and marketing organization and enter into partnerships or other arrangements to market and sell our products. We currently employ a small direct sales force to market our products in the United States. In the United States, our sales force calls directly on healthcare providers and people with diabetes throughout the country to initiate sales of our products. Our sales organization competes with the experienced, larger and well-funded marketing and sales operations of our competitors. We may not be able to successfully manage our increasingly dispersed sales force, or increase our product sales in the new territories. We have also entered into distribution arrangements to leverage existing distributors already engaged in the diabetes marketplace. Our U.S. distribution partnerships are focused on accessing underrepresented regions and, in some instances, third-party payors that contract exclusively with distributors. Our European distribution partners call directly on healthcare providers to market and sell our products in Europe. Because of the competition for their services, we may be unable to partner with or retain additional qualified distributors. Further, we may not be able to enter into agreements with distributors on commercially reasonable terms, if at all.

Additionally, to aid our efforts to obtain timely and comprehensive reimbursement of our products for our customers, we must continue to improve our customer service processes and scale our information technology systems.

Developing and managing a direct sales organization is a difficult, expensive and time consuming process. To be successful we must:

recruit and retain adequate numbers of effective and experienced sales personnel;

effectively train our sales personnel in the benefits and risks of our products;

establish and maintain successful sales, marketing and education programs that educate endocrinologists, physicians and diabetes educators so they can appropriately inform their patients about our products; and

manage geographically disbursed sales and marketing operations.

28

If we are unable to establish adequate sales, marketing and distribution capabilities or enter into and maintain arrangements with third parties to sell, market and distribute our products, our business may be harmed.

We have entered into distribution arrangements to leverage existing distributors already engaged in the diabetes marketplace. We have entered into a distribution agreement with RGH Enterprises, Inc. (Edgepark) as amended, pursuant to which we generated approximately 15% of our total revenue during the twelve months ended December 31, 2012. There can be no assurances that this relationship will continue or that we will be able to maintain this volume of sales from this relationship in the future. A substantial decrease or loss of these sales could have a material adverse effect on our operating performance. Additionally, to the extent that we enter into additional arrangements with third parties to perform sales, marketing, distribution and billing services in the United States or Europe, our product margins could be lower than if we directly marketed and sold our products. Furthermore, to the extent that we enter into co-promotion or other marketing and sales arrangements with other companies, any revenue received will depend on the skills and efforts of others, and we cannot predict whether these efforts will be successful. In addition, market acceptance of our products by physicians and patients in Europe will largely depend on our ability to demonstrate their relative safety, efficacy, reliability, cost-effectiveness and ease of use. If we are unable to do so, we may not be able to generate product revenue from our sales efforts in Europe. Finally, if we are unable to establish and maintain adequate sales, marketing and distribution capabilities, independently or with others, we may not be able to generate adequate product revenue and may not become profitable.

Although many third-party payors have adopted some form of coverage policy on continuous glucose monitoring devices, our products do not yet have broad-based contractual coverage with third-party payors and we frequently experience administrative challenges in obtaining reimbursement for our customers. If we are unable to obtain adequately broad reimbursement at acceptable prices for our products or any future products from third-party payors, we will be unable to generate significant revenue.

As a medical device company, reimbursement from Medicare and private third-party healthcare payors is an important element of our success. Although the Centers for Medicare & Medicaid Services (CMS) in 2008 released Alpha-Numeric Healthcare Common Procedure Coding System (HCPCS) codes applicable to each of the three components of our continuous glucose monitoring systems, to date, our approved products are not reimbursed by virtue of a national coverage decision by Medicare. It is not known when, if ever, Medicare will adopt a national coverage decision with respect to continuous glucose monitoring devices. Until any such coverage decision is adopted by Medicare, reimbursement of our products will generally be limited to those people with diabetes covered by third-party payors that have adopted policies for continuous glucose monitoring devices allowing for coverage of these devices if certain conditions are met. As of February 2013, the seven largest private third-party payors, in terms of the number of covered lives, have issued coverage policies for the category of continuous glucose monitoring devices. In addition, we have negotiated contracted rates with six of those third-party payors for the purchase of our products by their members. However, people with diabetes without insurance that covers our products will have to bear the financial cost of them. In the United States, people with diabetes using existing single-point finger stick devices are generally reimbursed all or part of the product cost by Medicare or other third-party payors. The commercial success of our products in both domestic and international markets will be substantially dependent on whether third-party reimbursement is widely available for individuals that use them. While many third-party payors have adopted some form of coverage policy on continuous glucose monitoring devices, those coverage policies frequently require significant medical documentation in order for policy holders to obtain reimbursement, and as a result, we have experienced difficulty in improving the efficiency of our customer service group. In addition, Medicare, Medicaid, health maintenance organizations and other third-party payors are increasingly attempting to contain healthcare costs by limiting both coverage and the level of reimbursement of new medical devices, and, as a result, they may not cover or provide adequate payment for our products. In order to obtain additional reimbursement arrangements, we may have to agree to a net sales price lower than the net sales price we might charge in other sales channels.

29

Our revenue may be limited by the continuing efforts of government and third-party payors to contain or reduce the costs of healthcare through various increasingly sophisticated means, such as requiring prospective reimbursement and second opinions, purchasing in groups, or redesigning benefits. Furthermore, we are unable to predict what effect the current or any future healthcare reform will have on our business, or the effect these matters will have on our customers. Our initial dependence on the commercial success of the SEVEN PLUS and G4 PLATINUM systems makes us particularly susceptible to any cost containment or reduction efforts. Accordingly, unless government and other third-party payors provide adequate coverage and reimbursement for the SEVEN PLUS and G4 PLATINUM systems, people with diabetes may not use our products.

In some foreign markets, pricing and profitability of medical devices are subject to government control. In the United States, we expect that there will continue to be federal and state proposals for similar controls. Also, the trends toward managed healthcare in the United States and proposed legislation intended to reduce the cost of government insurance programs could significantly influence the purchase of healthcare services and products and may result in lower prices for our products or the exclusion of our products from reimbursement programs.

We may never receive approval or clearance from the FDA and other governmental agencies to market our next generation ambulatory system, the SweetSpot software platform or the GlucoClear, our blood-based in-vivo automated glucose monitoring system, or any other continuous glucose monitoring system under development.

Our SEVEN PLUS and G4 PLATINUM systems are classified by the FDA as premarket approval (PMA) medical devices. The PMA process requires us to prove the safety and efficacy of our ambulatory system to the FDA s satisfaction. This process can be expensive, prolonged and uncertain, requires detailed and comprehensive scientific and human clinical data, and may never result in the FDA granting a PMA. On June 14, 2012, we received CE Mark approval for our fourth generation continuous glucose monitoring system, the DexCom G4 system, enabling commercialization of the DexCom G4 system in the European Union and the countries in Asia and Latin America that recognize the CE Mark. On October 5, 2012, we obtained FDA approval for the DexCom G4 PLATINUM system.

We intend to seek approvals for the products that integrate our continuous glucose monitoring technology into the insulin delivery systems of Animas, and Tandem, respectively, but cannot predict when, if ever, those products will be approved. We intend to seek approvals for certain changes and modifications to SweetSpot s existing software platform, but cannot predict when, if ever, those changes and modifications will be approved.

In addition, we have completed the development of the second generation GlucoClear product with Edwards and they continue to develop regulatory pathways for the system. The 510(k) process would require us to establish (including through pre-clinical testing, bench testing, and/or potentially clinical data) that the GlucoClear system is substantially equivalent in terms of indication, technological characteristics, and performance to one or more legally marketed devices eligible to be cited as predicates in the 510(k) process. We cannot predict whether the FDA will classify the GlucoClear as a 510(k) product, nor can we predict when, if ever, the GlucoClear will obtain FDA clearance or approval.

The FDA can refuse to grant the GlucoClear 510(k) clearance or delay, limit or deny approval of a PMA application for many reasons, including:

the systems may not be deemed by the FDA to be substantially equivalent to appropriate predicate devices; the systems may not satisfy the FDA s safety or efficacy requirements; the data from pre-clinical studies and clinical trials may be insufficient to support approval; the manufacturing process or facilities used may not meet applicable requirements; and

changes in FDA approval policies or adoption of new regulations may require additional data.

30

Even if approved or cleared by the FDA, future generations of our ambulatory system, SweetSpot, the GlucoClear, or any other continuous glucose monitoring system under development, may not be approved or cleared for the indications that are necessary or desirable for successful commercialization. We may not obtain the necessary regulatory approvals or clearances to market these continuous glucose monitoring systems in the United States or outside of the United States. Any delay in, or failure to receive or maintain, approval or clearance for the next generation of our ambulatory system or the GlucoClear, could prevent us from generating revenue from these products or achieving profitability.

If we are unable to successfully complete the pre-clinical studies or clinical trials necessary to support additional PMA or 510(k) applications, we may be unable to commercialize our continuous glucose monitoring systems under development, including future generations of our ambulatory system, the GlucoClear system or our systems being developed in collaboration with Animas and Tandem, which could impair our financial position.

We intend to seek approvals for the products that integrate our continuous glucose monitoring technology into the insulin delivery systems of Animas and Tandem, respectively. In addition, together with Edwards we continue to develop regulatory pathways for the GlucoClear system. The GlucoClear may ultimately be classified by the FDA as either a 510(k) or PMA product, and we may consequently be requested to provide additional data in support of any GlucoClear application.

To support these and any future additional PMA or 510(k) applications we must successfully complete pre-clinical studies, bench-testing, and clinical trials that we believe will demonstrate that the product is safe and effective. Product development, including pre-clinical studies and clinical trials, is a long, expensive and uncertain process and is subject to delays and failure at any stage. Furthermore, the data obtained from the studies and trials may be inadequate to support approval of a PMA or 510(k) application and the FDA may request additional clinical data in support of those applications, which may result in significant additional clinical expenses and may delay product approvals. While we have in the past obtained, and may in the future obtain, an Investigational Device Exemption (IDE) prior to commencing clinical trials for our continuous glucose monitoring systems, FDA approval of an IDE application permitting us to conduct testing does not mean that the FDA will consider the data gathered in the trial to be sufficient to support approval of a PMA or 510(k) application, even if the trial s intended safety and efficacy endpoints are achieved. Additionally, since 2009, the FDA has significantly increased the scrutiny applied to its oversight of companies subject to its regulations, including 510(k) submissions, by hiring new investigators and increasing the frequency and scope of its inspections of manufacturing facilities. In January 2011, the FDA announced that it will endeavor to streamline its 510(k) review process and the FDA s Center for Devices and Radiological Health (CDRH) issued an implementation plan containing 25 specific actions to be implemented in 2011 relating to the 510(k) review process and associated administrative matters. The CDRH also deferred action on several other initiatives, including the creation of a new class of devices that would be subject to heightened review processes, until the Institute of Medicine issues a related report on the 510(k) regulatory process, which was released in late July 2011. Many of the actions proposed by the CDRH could result in significant changes to the 510(k) process, which could complicate the product approval process, although we cannot predict the effect of such procedural changes and cannot ascertain if such changes will have a substantive impact on the approval of our products. If we fail to adequately respond to the increased scrutiny and new 510(k) submission process and associated matters, our business may be adversely impacted.

Unexpected changes to the FDA or foreign regulatory approval processes could also delay or prevent the approval of our products submitted for review. The data contained in our submission, including data drawn from our clinical trials, may not be sufficient to support approval of our products or additional or expanded indications. Medical device stock prices have declined significantly in certain circumstances where companies have failed to meet expectations in regards to the timing of regulatory approval. If the FDA is response causes product approval delays, or is not favorable for any of our products, our stock price could decline substantially.

31

The commencement or completion of any of our clinical trials may be delayed or halted, or be inadequate to support approval of a PMA or 510(k) application, for numerous reasons, including, but not limited to, the following:

the FDA or other regulatory authorities do not approve a clinical trial protocol or a clinical trial, or place a clinical trial on hold; patients do not enroll in clinical trials at the rate we expect; patients do not comply with trial protocols; patient follow-up does not occur at the rate we expect; patients experience adverse side effects; patients die during a clinical trial, even though their death may not be related to our products; institutional review boards (IRBs) and third-party clinical investigators may delay or reject our trial protocol; third-party clinical investigators decline to participate in a trial or do not perform a trial on our anticipated schedule or consistent with the investigator agreements, clinical trial protocol, good clinical practices or other FDA or IRB requirements; the company or third-party organizations do not perform data collection, monitoring and analysis in a timely or accurate manner or consistent with the clinical trial protocol or investigational or statistical plans; third-party clinical investigators have significant financial interests related to the company or study that FDA deems to make the study results unreliable, or the company or investigators fail to disclose such interests; regulatory inspections of our clinical trials or manufacturing facilities may, among other things, require us to undertake corrective action or suspend or terminate our clinical trials; changes in governmental regulations, policies or administrative actions; the interim or final results of the clinical trial are inconclusive or unfavorable as to safety or efficacy; and

The results of pre-clinical studies do not necessarily predict future clinical trial results, and prior clinical trial results might not be repeated in subsequent clinical trials. Additionally, the FDA may disagree with our interpretation of the data from our pre-clinical studies and clinical trials, or may find the clinical trial design, conduct or results inadequate to prove safety or efficacy, and may require us to pursue additional

the FDA concludes that our trial design is inadequate to demonstrate safety and efficacy.

pre-clinical studies or clinical trials, which could further delay the approval of our products. If we are unable to demonstrate the safety and efficacy of our products in our clinical trials to the FDA s satisfaction, we will be unable to obtain regulatory approval to market our products in the United States. In addition, the data we collect from our current clinical trials, our pre-clinical studies and other clinical trials may not be sufficient to support FDA approval, even if our endpoints are met.

We depend on clinical investigators and clinical sites to enroll patients in our clinical trials and other third parties to manage the trials and to perform related data collection and analysis, and, as a result, we may face costs and delays that are outside of our control.

We rely on clinical investigators and clinical sites to enroll patients in our clinical trials and other third parties to manage the trial and to perform related data collection and analysis. However, we may not be able to

32

control the amount and timing of resources that clinical sites may devote to our clinical trials. If these clinical investigators and clinical sites fail to enroll a sufficient number of patients in our clinical trials or fail to ensure compliance by patients with clinical protocols or fail to comply with regulatory requirements, we will be unable to complete these trials, which could prevent us from obtaining regulatory approvals for our products. Our agreements with clinical investigators and clinical sites for clinical testing place substantial responsibilities on these parties and, if these parties fail to perform as expected, our trials could be delayed or terminated. If these clinical investigators, clinical sites or other third parties do not carry out their contractual duties or obligations or fail to meet expected deadlines, or if the quality or accuracy of the clinical data they obtain is compromised due to their failure to adhere to our clinical protocols, regulatory requirements or for other reasons, our clinical trials may be extended, delayed or terminated, or the clinical data may be rejected by the FDA, and we may be unable to obtain regulatory approval for, or successfully commercialize, our products.

Healthcare reforms, changes in healthcare policies and changes to third-party reimbursements for our products may affect demand for our products.

Comprehensive healthcare legislation, signed into law in March 2010, imposes stringent compliance, recordkeeping, and reporting requirements on companies in various sectors of the life sciences industry, with which we may need to comply, and enhanced penalties for non-compliance with the new healthcare regulations. The impact of this legislation remains unclear, and costs of compliance with this legislation, or any future amendments thereto, could result in certain risks and expenses that we may have to assume.

Other political and regulatory influences are also subjecting our industry to significant changes, and we cannot predict whether new regulations will emerge at the federal or state level, or abroad. The U.S. government may in the future consider healthcare policies and proposals intended to curb rising healthcare costs, including those that could significantly affect reimbursement for healthcare products such as the SEVEN PLUS and G4 PLATINUM systems. These policies have included, and may in the future include: basing reimbursement policies and rates on clinical outcomes, the comparative effectiveness and costs of different treatment technologies and modalities; imposing price controls and taxes on medical device providers; and other measures. Future significant changes in the healthcare systems in the United States or elsewhere could also have a negative impact on the demand for our current and future products. These include changes that may reduce reimbursement rates for our products and changes that may be proposed or implemented by the current or future U.S. Presidential administration or Congress.

In addition, the comprehensive healthcare reform legislation included an annual excise tax on the sale of medical devices equal to 2.3% of the price of the device starting on January 1, 2013, which does not include, under Internal Revenue Service (IRS) guidance, our existing SEVEN PLUS and G4 PLATINUM systems as they are deemed to be retail medical devices under such legislation. The exact impact of this excise tax, including whether future products would be considered retail medical devices and how such a tax would be assessed, is not currently clear. If this tax is applicable to us, our future operating results could be harmed, which in turn could cause the price of our stock to decline, Additionally, because of the uncertainty surrounding these issues, the impact of this tax has not been reflected in our forward guidance.

We conduct business in a heavily regulated industry and if we fail to comply with these laws and government regulations, we could suffer penalties or be required to make significant changes to our operations.

The healthcare industry is subject to extensive federal, state and local laws and regulations, including those relating to:

billing for services;

financial relationships with physicians and other referral sources;

33

inducements and courtesies given to physicians and other health care providers and patients;
labeling products;
quality of medical equipment and services;
confidentiality, maintenance and security issues associated with medical records and individually identifiable health information;
medical device reporting;
false claims; and

professional licensure.

These laws and regulations are extremely complex and, in some cases, still evolving. In many instances, the industry does not have the benefit of significant regulatory or judicial interpretation of these laws and regulations. If our operations are found to be in violation of any of the federal, state or local laws and regulations which govern our activities, we may be subject to the applicable penalty associated with the violation, including civil and criminal penalties, damages, fines or curtailment of our operations. The risk of being found in violation of these laws and regulations is increased by the fact that many of them have not been fully interpreted by the regulatory authorities or the courts, and their provisions are open to a variety of interpretations. Any action against us for violation of these laws or regulations, even if we successfully defend against it, could cause us to incur significant legal expenses and divert our management s time and attention from the operation of our business.

In addition, healthcare laws and regulations may change significantly in the future. Any new healthcare laws or regulations may adversely affect our business. A review of our business by courts or regulatory authorities may result in a determination that could adversely affect our operations. Also, the healthcare regulatory environment may change in a way that restricts or adversely impacts our operations.

We are not aware of any governmental healthcare investigations involving our executives or us. However, any future healthcare investigations of our executives, our managers or us could result in significant liabilities or penalties to us, as well as adverse publicity.

We have limited manufacturing capabilities and manufacturing personnel, and if our manufacturing capabilities are insufficient to produce an adequate supply of product at appropriate quality levels, our growth could be limited and our business could be harmed.

We currently have limited resources, facilities and experience in commercially manufacturing sufficient quantities of product to meet expected demand. In the past, we have had difficulty scaling our manufacturing operations to provide a sufficient supply of product to support our commercialization efforts. From time to time, we have also experienced brief periods of backorder and, at times, have had to limit the efforts of our sales force to introduce our products to new customers. We have focused significant effort on continual improvement programs in our manufacturing operations intended to improve quality, yields and throughput. We have made progress in manufacturing to enable us to supply adequate amounts of product to support our commercialization efforts, however, there can be no assurances that supply will not be constrained in the future. In order to produce our products in the quantities we anticipate will be necessary to meet market demand, we will need to increase our manufacturing capacity by a significant factor over the current level. In addition, we will have to modify our manufacturing design, reliability and process if and when our next generation sensor technologies are approved and commercialized. There are technical challenges to increasing manufacturing capacity, including equipment design and automation, materials procurement, manufacturing site expansion, problems with production yields and quality control and assurance. Developing commercial-scale manufacturing facilities will require the investment of substantial additional funds and the hiring and retention of additional management, quality assurance, quality control and technical personnel who have the necessary manufacturing experience. Also, the

scaling of manufacturing capacity is subject to numerous risks and uncertainties, and may lead to variability in product quality or reliability, increased construction timelines, as well as resources required to design, install and maintain manufacturing equipment, among others, all of which can lead to unexpected delays in manufacturing output. In addition, any changes to our manufacturing processes may require FDA submission and approval and our facilities may have to undergo additional inspections by the FDA and corresponding state agencies. We may be unable to adequately maintain, develop and expand our manufacturing process and operations or obtain FDA and state agency approval of our facilities in a timely manner or at all. If we are unable to manufacture a sufficient supply of our current products or any future products for which we may receive approval, maintain control over expenses or otherwise adapt to anticipated growth, or if we underestimate growth, we may not have the capability to satisfy market demand and our business will suffer.

Additionally, the production of our products must occur in a highly controlled and clean environment to minimize particles and other yield- and quality-limiting contaminants. Weaknesses in process control or minute impurities in materials may cause a substantial percentage of defective products. If we are not able to maintain stringent quality controls, or if contamination problems arise, our clinical development and commercialization efforts could be delayed, which would harm our business and our results of operations.

In the future, if our products experience a material defect or error, this could result in loss or delay of revenues, delayed market acceptance, damaged reputation, diversion of development resources, legal claims, increased insurance costs or increased service and warranty costs, any of which could harm our business. Such defects or errors could also prompt us to amend certain warning labels or narrow the scope of the use of our products, either of which could hinder our success in the market.

Since our commercial launch in 2006, we have experienced periodic field failures, including reports of broken sensors or sensors that become lodged beneath a patient s skin, as well as reports that a sensor fails to provide glucose values for a full seven days. We do not believe these failures necessitated device explant, other procedures, or non-standard clinical treatment or intervention. To comply with the FDA s medical device reporting requirements, we have filed reports of all such broken or lodged sensors. Although we believe we have taken and are taking appropriate actions aimed at reducing or eliminating field failures, there can be no assurances that we will not experience additional failures going forward.

Our manufacturing operations are dependent upon third-party suppliers, making us vulnerable to supply problems and price fluctuations, which could harm our business.

We rely on OnCore Manufacturing Services to manufacture and supply circuit boards for our receiver and transmitter; we rely on ON Semiconductor Corp. to manufacture and supply the application specific integrated circuit (ASIC) that is incorporated into the transmitter; we rely on DSM PTG, Inc. to manufacture certain polymers used to synthesize our polymeric biointerface membranes for our products; and we rely on The Tech Group to supply our injection molded components. Each of these suppliers is a single-source supplier. In some cases, our agreements with these and our other suppliers can be terminated by either party upon short notice. Our contract manufacturers also rely on single-source suppliers to manufacture some of the components used in our products. Our manufacturers and suppliers may encounter problems during manufacturing for a variety of reasons, including failure to follow specific protocols and procedures, failure to comply with applicable regulations, equipment malfunction and environmental factors, any of which could delay or impede their ability to meet our demand. If our single-source suppliers shift their manufacturing and assembly sites to other locations, these new sites may require additional FDA approval and inspection. Should any such FDA approval be delayed, or such inspection requires corrective action, our supply of critical components may be constrained or unavailable. Our reliance on these outside manufacturers and suppliers also subjects us to other risks that could harm our business, including:

we may not be able to obtain adequate supply in a timely manner or on commercially reasonable terms;

our products are technologically complex and it is difficult to develop alternative supply sources;

35

we are not a major customer of many of our suppliers, and these suppliers may therefore give other customers needs higher priority than ours:

our suppliers may make errors in manufacturing components that could negatively affect the efficacy or safety of our products or cause delays in shipment of our products;

we may have difficulty locating and qualifying alternative suppliers for our single-source supplies;

switching components may require product redesign and submission to the FDA of a PMA supplement or possibly a separate PMA, either of which could significantly delay production;

our suppliers manufacture products for a range of customers, and fluctuations in demand for the products these suppliers manufacture for others may affect their ability to deliver components to us in a timely manner;

our suppliers may make obsolete components that are critical to our products; and

our suppliers may encounter financial hardships unrelated to our demand for components, including those related to changes in global economic conditions, which could inhibit their ability to fulfill our orders and meet our requirements.

We may not be able to quickly establish additional or replacement suppliers, particularly for our single-source components, in part because of the FDA approval process and because of the custom nature of various parts we design. Any interruption or delay in the supply of components or materials, or our inability to obtain components or materials from alternate sources at acceptable prices in a timely manner, could impair our ability to meet the demand of our customers and cause them to cancel orders or switch to competitive products.

Potential long-term complications from our products or other continuous glucose monitoring systems under development may not be revealed by our clinical experience to date.

Based on our experience, complications from use of our SEVEN PLUS system may include broken or lodged sensors or skin irritation under the adhesive dressing of the sensor. Inflammation or redness, swelling, minor infection, and minor bleeding at the sensor insertion site are also possible risks with an individual s use of the device. However, if unanticipated long-term side-effects result from the use of our products or other glucose monitoring systems under development, we could be subject to liability and our systems would not be widely adopted. With respect to our SEVEN PLUS and G4 PLATINUM systems, our clinical trials have been limited to seven days of continuous use. Additionally, we have limited clinical experience with repeated use of our products in the same patient. We cannot assure you that long-term use would not result in unanticipated complications. Furthermore, the interim results from our current pre-clinical studies and clinical trials may not be indicative of the clinical results obtained when we examine the patients at later dates. It is possible that repeated use of our products may result in unanticipated adverse effects, potentially even after the device is removed.

If we or our suppliers fail to comply with ongoing regulatory requirements, or if we experience unanticipated problems with our products, these products could be subject to restrictions or withdrawal from the market.

Any product for which we obtain marketing approval will be subject to continual review and periodic inspections by the FDA and other regulatory bodies, which may include inspection of our manufacturing processes, post-approval clinical data and promotional activities for such product. The FDA s medical device reporting (MDR) regulations require that we report to the FDA any incident in which our product may have caused or contributed to a death or serious injury, or in which our product malfunctioned and, if the malfunction were to recur, it would likely cause or contribute to a death or serious injury. We and our suppliers are also required to comply with the FDA s Quality System Regulation (QSR) and other regulations, which cover the methods and documentation of the design, testing, production, control, selection and oversight of suppliers or contractors, quality assurance, labeling, packaging, storage, complaint handling, shipping and servicing of our

36

products. The FDA enforces the QSR through unannounced inspections. We currently manufacture our devices at our headquarters facilities in San Diego, California. In these facilities we have more than 13,000 square feet of laboratory space and approximately 10,000 square feet of controlled environment rooms. In July 2012, the FDA completed an inspection of our facilities and did not identify any observations or require any other types of corrective action. In February 2010, the FDA inspected our facility and issued a Form 483 identifying several inspectional observations. Subsequent to the inspection, we also received a warning letter from the FDA requiring us to file MDRs in accordance with the MDR regulations for complaints involving sensor wire fractures underneath a patient s skin. In response to the warning letter and the Form 483 inspectional observations, we took corrective action to address the observations to achieve substantial compliance with the FDA regulatory requirements applicable to a commercial medical device manufacturer and received written notification dated November 1, 2010 from the FDA that we adequately addressed all issues cited in the warning letter.

In March 2009, the Federal Communications Commission (FCC) established a bifurcated Medical Implant Communications System (MICS) band which requires device manufacturers whose products will operate in the main MICS band to either manufacture their devices using listen-before-transmit technology, or to transmit on a side band outside the main MICS band at lower power. Although the SEVEN PLUS does not comply with existing MICS band listen-before-transmit requirements, the FCC granted a waiver to allow continued operation of the SEVEN PLUS. Our G4 PLATINUM system does not operate within the MICS band and complies with all applicable requirements as set forth by the current FCC transmission standards.

Compliance with ongoing regulatory requirements can be complex, expensive and time-consuming. Failure by us or one of our suppliers to comply with statutes and regulations administered by the FDA and other regulatory bodies, or failure to take adequate response to any observations, could result in, among other things, any of the following actions:

warning letters or untitled letters that require corrective action;
delays in approving or refusal to approve our continuous glucose monitoring systems;
fines and civil penalties;
unanticipated expenditures;
FDA refusal to issue certificates to foreign governments needed to export our products for sale in other countries;
suspension or withdrawal of approval by the FDA or other regulatory bodies;
product recall or seizure;
interruption of production;
operating restrictions;
injunctions; and

criminal prosecution.

If any of these actions were to occur, it would harm our reputation and cause our product sales and profitability to suffer. In addition, we believe events that could be classified as reportable events pursuant to MDR regulations are generally underreported by physicians and users, and any underlying problems could be of a larger magnitude than suggested by the number or types of MDRs filed by us. Furthermore, our key component suppliers may not currently be or may not continue to be in compliance with applicable regulatory requirements.

Even if regulatory approval or clearance of a product is granted, the approval or clearance may be subject to limitations on the indicated uses for which the product may be marketed or contain requirements for costly post-marketing testing or surveillance to monitor the safety or efficacy of the product. Later discovery of previously

37

unknown problems with our products, including software bugs, unanticipated adverse events or adverse events of unanticipated severity or frequency, manufacturing problems, or failure to comply with regulatory requirements such as the QSR, MDR reporting, or other post-market requirements may result in restrictions on such products or manufacturing processes, withdrawal of the products from the market, voluntary or mandatory recalls, fines, suspension of regulatory approvals, product seizures, injunctions or the imposition of civil or criminal penalties.

Abbott Diabetes Care, Inc. has filed a patent infringement lawsuit against us. If we are not successful in defending against its claims, our business could be materially impaired.

As further described in Part I, Item 3 Legal Proceedings of this Annual Report, Abbott has filed a patent infringement lawsuit against us, claiming that our continuous glucose monitor infringes certain patents held by Abbott. We requested, and the Patent Office granted, reexamination of each of the patents cited in this lawsuit. On September 30, 2007, the court granted our motion to stay the case pending conclusion of the reexamination proceedings in the Patent Office relating to all seven patents asserted against us.

In connection with this litigation four of Abbott s seven patents that are the subject of the litigation have one or more associated reexamination requests in various stages at the Patent Office. The Patent Office s decisions in the reexamination for two of these four patents were appealed to the Federal Circuit by Abbott. The Federal Circuit issued a decision recently vacating-in-part the Patent Office s decisions and remanding the case back to the Patent Office for further proceedings. With respect to the remaining three of Abbott s patents that are subject to the litigation, a Certificate of Reexamination issued for one of the patents in June 2012. We filed an inter partes reexamination request for this patent in September 2012, and the Patent Office has issued a final decision denying our request. Another patent has received a Notice of Intent to Issue a Certificate of Reexamination in September 2012. For the third patent, the Patent Office issued an Advisory Action in September 2012, and Abbott filed an Appeal Brief in January 2013. In many of these reexaminations, Abbott has filed responses with the Patent Office seeking claim construction to differentiate certain claims from the prior art we have presented, seeking to amend certain claims to overcome the prior art we have presented, canceling claims and/or seeking to add new claims. In addition, since 2008, Abbott has copied claims from certain of our applications, and stated that it may seek to provoke an interference with certain of our pending applications in the Patent Office. If interference is declared and Abbott prevails in the interference, we would lose certain patent rights to the subject matter defined in the interference. Also since 2008, Abbott has filed 38 reexamination requests seeking to invalidate 31 of our patents. Seven of the 38 reexamination requests are in various stages at the Patent Office, and 30 have been issued a Certificate of Reexamination; one of the Abbott Reexamination Requests was refused by the Patent Office. We have filed responses with the Patent Office seeking claim construction to differentiate certain claims from the prior art presented in the reexaminations, seeking to amend certain claims to overcome the prior art presented in the reexaminations, canceling claims and/or seeking to add new claims. It is possible that the Patent Office may determine that some or all of the claims of our patents subject to the reexamination are invalid. Additionally, Abbott has filed an Opposition to four of our European patents. Further, we requested reexamination of three other Abbott patents that are not involved in the current patent infringement lawsuit. In April 2012, one of Abbott s patents received a Certificate of Reexamination. In October 2012, another Abbott patent received a Certificate of Reexamination. An inter partes reexamination request was recently filed on the third Abbott patent, which is awaiting final decision from the Patent Office.

Although it is our position that Abbott s assertions of infringement have no merit, and that the potential interference, reexamination and opposition requests have no merit, the outcome of the litigation and interference, reexamination or opposition requests cannot be assessed currently with any certainty. We may not successfully defend ourselves against the claims made by Abbott or prevail in the litigation. Subject to the stay of litigation, if Abbott were to seek and obtain a preliminary or permanent injunction, it could force us to stop making, using, selling or offering to sell our products. The technology at issue in our litigation with Abbott is currently used in our products, including SEVEN PLUS and G4 PLATINUM ambulatory products, and our GlucoClear system for in-hospital use. If we were forced to stop selling these products, our business and prospects would suffer. In addition, defending against this action could have a number of harmful effects on our business, including those discussed in the following risk factor, regardless of the final outcome of such litigation. For example, we have incurred, and expect to continue to incur, significant costs in defending the action.

38

Any adverse determination in litigation or interference proceedings to which we are or may become a party relating to patents could subject us to significant liabilities to third parties or require us to seek licenses from other third parties. Furthermore, if we are found to willfully infringe third-party patents, we could, in addition to other penalties, be required to pay treble damages and/or attorneys fees for the prevailing party. Although patent and intellectual property disputes in the medical device area have often been settled through licensing or similar arrangements, costs associated with such arrangements may be substantial and would likely include ongoing royalties. We may be unable to obtain necessary licenses on satisfactory terms. If we do not obtain necessary licenses, we may not be able to redesign our products to avoid infringement and any redesign may not receive FDA approval in a timely manner if at all. Adverse determinations in a judicial or administrative proceeding or failure to obtain necessary licenses could prevent us from manufacturing and selling our products, which would have a significant adverse impact on our business.

We are subject to claims of infringement or misappropriation of the intellectual property rights of others, which could prohibit us from shipping affected products, require us to obtain licenses from third parties or to develop non-infringing alternatives, and subject us to substantial monetary damages and injunctive relief. We may also be subject to other claims or suits.

Other companies, including Abbott, could, in the future, assert infringement or misappropriation claims against us with respect to our current or future products. Whether a product infringes a patent involves complex legal and factual issues, the determination of which is often uncertain. Therefore, we cannot be certain that we have not infringed the intellectual property rights of such third parties or others. Our competitors may assert that our continuous glucose monitoring systems or the methods we employ in the use of our systems are covered by U.S. or foreign patents held by them. This risk is exacerbated by the fact that there are numerous issued patents and pending patent applications relating to self-monitored glucose testing systems in the medical technology field. Because patent applications may take years to issue, there may be applications now pending of which we are unaware that may later result in issued patents that our products infringe. There could also be existing patents of which we are unaware that one or more components of our system may inadvertently infringe. As the number of competitors in the market for continuous glucose monitoring systems grows, the possibility of inadvertent patent infringement by us or a patent infringement claim against us increases.

Any infringement or misappropriation claim, including the claim brought by Abbott, could cause us to incur significant costs, place significant strain on our financial resources, divert management is attention from our business and harm our reputation. If the relevant patents were upheld as valid and enforceable and we were found to infringe, we could be prohibited from selling our product that is found to infringe unless we could obtain licenses to use the technology covered by the patent or are able to design around the patent. We may be unable to obtain a license on terms acceptable to us, if at all, and we may not be able to redesign our products to avoid infringement. Even if we are able to redesign our products to avoid an infringement claim, we may not receive FDA approval for such changes in a timely manner or at all. A court could also order us to pay compensatory damages for such infringement, plus prejudgment interest and could, in addition, treble the compensatory damages and award attorney fees. These damages could be substantial and could harm our reputation, business, financial condition and operating results. A court also could enter orders that temporarily, preliminarily or permanently enjoin us and our customers from making, using, selling or offering to sell one or more of our products, or could enter an order mandating that we undertake certain remedial activities. Depending on the nature of the relief ordered by the court, we could become liable for additional damages to third parties.

In addition, from time to time, we are subject to various claims and suits arising out of the ordinary course of business, including commercial or employment related matters. Although individually we do not expect these claims or suits to have a material adverse effect on the Company, in the aggregate they may divert significant time and resources from the Company and our staff.

39

Our inability to adequately protect our intellectual property could allow our competitors and others to produce products based on our technology, which could substantially impair our ability to compete.

Our success and our ability to compete are dependent, in part, upon our ability to maintain the proprietary nature of our technologies. We rely on a combination of patent, copyright and trademark law, and trade secrets and nondisclosure agreements to protect our intellectual property. However, such methods may not be adequate to protect us or permit us to gain or maintain a competitive advantage. Our patent applications may not issue as patents in a form that will be advantageous to us, or at all. Our issued patents, and those that may issue in the future, may be challenged, invalidated or circumvented, which could limit our ability to stop competitors from marketing related products. In addition, there are numerous recent changes to the patent laws and proposed changes to the rules of the Patent Office, which may have a significant impact on our ability to protect our technology and enforce our intellectual property rights. For example, in September 2011 the U.S. enacted sweeping changes to the U.S. patent system under the Leahy-Smith America Invents Act, including changes that would transition the U.S. from a first-to-invent system to a first to file system and alter the processes for challenging issued patents. These changes could increase the uncertainties and costs surrounding the prosecution of our patent applications and the enforcement or defense of our issued patents.

To protect our proprietary rights, we may in the future need to assert claims of infringement against third parties. The outcome of litigation to enforce our intellectual property rights in patents, copyrights, trade secrets or trademarks is highly unpredictable, could result in substantial costs and diversion of resources, and could have a material adverse effect on our financial condition and results of operations regardless of the final outcome of such litigation. In the event of an adverse judgment, a court could hold that some or all of our asserted intellectual property rights are not infringed, invalid or unenforceable, and could award attorney fees.

Despite our efforts to safeguard our unpatented and unregistered intellectual property rights, we may not be successful in doing so or the steps taken by us in this regard may not be adequate to detect or deter misappropriation of our technology or to prevent an unauthorized third party from copying or otherwise obtaining and using our products, technology or other information that we regard as proprietary. Additionally, third parties may be able to design around our patents. Furthermore, the laws of foreign countries may not protect our proprietary rights to the same extent as the laws of the United States.

We operate in a highly competitive market and face competition from large, well-established medical device manufacturers with significant resources, and, as a result, we may not be able to compete effectively.

The market for glucose monitoring devices is intensely competitive, subject to rapid change and significantly affected by new product introductions and other market activities of industry participants. In selling the SEVEN PLUS and G4 systems, we compete directly with Roche Diabetes Care, a division of Roche Diagnostics; LifeScan, Inc., a division of Johnson & Johnson; the MediSense and TheraSense divisions of Abbott Laboratories; and Bayer Corporation, each of which manufactures and markets products for the single-point finger stick device market. Collectively, these companies currently account for substantially all of the worldwide sales of self-monitored glucose testing systems. Several companies are developing or marketing short-term continuous glucose monitoring products that will compete directly with our products. To date, in addition to us, three other companies, Cygnus, Medtronic and Abbott, have received approval from the FDA to market continuous glucose monitors. We believe that one of the products, originally developed and marketed by Cygnus, is no longer actively marketed. Abbott has discontinued selling its Freestyle Navigator glucose monitoring system in the United States; however, Abbott recently filed a clinical study for home use of the Navigator II system in the United States and in October 2012 they initiated a limited launch of the Navigator II system in Europe. In addition, we believe that others are developing invasive and non-invasive continuous glucose monitoring systems. Most of the companies developing or marketing competing devices are publicly traded or divisions of publicly traded companies, and these companies possess several competitive advantages, including:

significantly greater name recognition;

established relations with healthcare professionals, customers and third-party payors;

40

established distribution networks:

additional lines of products, and the ability to offer rebates or bundle products to offer higher discounts or incentives to gain a competitive advantage;

greater experience in conducting research and development, manufacturing, clinical trials, obtaining regulatory approval for products and marketing approved products; and

greater financial and human resources for product development, sales and marketing, and patent litigation. As a result, we may not be able to compete effectively against these companies or their products.

We have entered into a Collaboration Agreement with Edwards to develop jointly an in-hospital automated blood glucose monitoring device, branded as the GlucoClear, which may not result in the development of a commercially viable product or generation of any future revenues.

On November 10, 2008, we entered into a Collaboration Agreement with Edwards pursuant to which we agreed to develop jointly and to market the GlucoClear, a blood-based in-vivo automated glucose monitoring system for use by healthcare providers in the hospital. Under the Collaboration Agreement, we may receive payments for various milestones related to regulatory approvals and commercial readiness of the product. In addition, we also expect to receive either a profit-sharing payment of 10% of the products—gross profits, or a royalty of 6% of commercial sales of the product. The Collaboration Agreement provides Edwards with an exclusive license to our intellectual property that relates to blood-based glucose sensors in the critical care sector of the hospital market. However, this collaboration may not result in the development of products that achieve regulatory approval in the United States or commercial success, which would result in various penalties to us under the Collaboration Agreement, up to and including delay or loss of some or all of our milestone payments and rights to any profit-sharing or royalties. In October 2009, we received CE Mark approval for the first generation GlucoClear that we developed in collaboration with Edwards. Although Edwards commenced market evaluations during 2009, this product did not generate significant revenue during 2010, 2011 or 2012 and we do not expect this product to generate significant revenue during 2013. In January 2013, Edwards received CE Mark approval for the second generation system and Edwards plans to initiate another limited launch in Europe of the second generation GlucoClear during 2013. We cannot predict whether the FDA will classify the GlucoClear as a 510(k) or PMA product, nor can we predict when, if ever, the GlucoClear will obtain FDA clearance or approval.

We enter into collaborations with third parties that may not result in the development of commercially viable products or the generation of significant future revenues.

In the ordinary course of our business, we enter into collaborative arrangements to develop new products and to pursue new markets, such as our agreements with Animas and Tandem, to integrate our continuous glucose monitoring technology into their respective insulin delivery systems. We have also entered into an OUS Commercialization Agreement, as amended, with Animas pursuant to which Animas retains the exclusive right to develop and market outside the United States an ambulatory insulin pump that is combined with our continuous glucose monitoring technology which has been branded the Vibe. In May 2011, we, together with Animas, received CE Mark certification for the Vibe, allowing it to be marketed in the countries that recognize CE Mark approval. Many of the companies that we collaborate with are also competitors or potential competitors who may decide to terminate our collaborative arrangement. In the event of such a termination, we may be required to devote additional resources to product development and commercialization, may need to cancel some development programs and may face increased competition. These collaborations may not result in the development of products that achieve commercial success and could be terminated prior to developing any products. Accordingly, we cannot assure you that any of our collaborations will result in the successful development of a commercially viable product or result in significant additional future revenues. In addition, our development timelines are highly dependent on our ability to achieve clinical endpoints and regulatory

requirements and to overcome technology challenges, and may be delayed due to scheduling issues with patients and investigators, requests from institutional review boards, product performance and manufacturing supply constraints, among other factors. In addition, support of these clinical trials requires significant resources from employees involved in the production of our products, including research and development, manufacturing, quality assurance, and clinical and regulatory personnel. Even if our development and clinical trial efforts are successful, the FDA may not approve the combined products or may require additional product testing and clinical trials before approving the combined products, which would result in product launch delays and additional expense. If approved by the FDA, the combined products may not achieve acceptance in the marketplace by physicians and people with diabetes.

To date, no continuous glucose monitoring system, including our SEVEN PLUS or G4 PLATINUM systems, has received FDA clearance as a replacement for single-point finger stick devices, and our SEVEN PLUS, G4 PLATINUM and future generations may never be approved for that indication.

The SEVEN PLUS and G4 PLATINUM systems do not eliminate the need for single-point finger stick devices and our future products may not be approved for that indication. No precedent for FDA approval of continuous glucose monitoring systems as a replacement for single-point finger stick devices has been established. Accordingly, there is no established study design or agreement regarding performance requirements or measurements in clinical trials for continuous glucose monitoring systems. We have not yet filed for FDA approval for therapeutic or replacement claim labeling and we cannot assure you that we will not experience delays if we do file. If any of our competitors were to obtain replacement claim labeling for a continuous glucose monitoring system, our products may not be able to compete effectively against that system and our business would suffer.

Technological breakthroughs in the glucose monitoring market could render our products obsolete.

The glucose monitoring market is subject to rapid technological change and product innovation. Our products are based on our proprietary technology, but a number of companies and medical researchers are pursuing new technologies for the monitoring of glucose levels. FDA approval of a commercially viable continuous glucose monitor or sensor produced by one of our competitors could significantly reduce market acceptance of our systems. Several of our competitors are in various stages of developing continuous glucose monitors or sensors, including non-invasive and invasive devices, and the FDA has approved several of these competing products. In addition, the National Institutes of Health and other supporters of diabetes research are continually seeking ways to prevent, cure or improve treatment of diabetes. Therefore, our products may be rendered obsolete by technological breakthroughs in diabetes monitoring, treatment, prevention or cure.

We face the risk of product liability claims and may not be able to maintain or obtain insurance.

Our business exposes us to the risk of product liability claims that is inherent in the testing, manufacturing and marketing of medical devices, including those which may arise from the misuse or malfunction of, or design flaws in, our products. We may be subject to product liability claims if our products cause, or merely appear to have caused, an injury. Claims may be made by customers, healthcare providers or others selling our products.

Although we have product liability and clinical trial liability insurance that we believe is appropriate, this insurance is subject to deductibles and coverage limitations. Our current product liability insurance may not continue to be available to us on acceptable terms, if at all, and, if available, the coverage may not be adequate to protect us against any future product liability claims. Further, if additional products are approved for marketing, we may seek additional insurance coverage. If we are unable to obtain insurance at an acceptable cost or on acceptable terms with adequate coverage or otherwise protect against potential product liability claims, we will be exposed to significant liabilities, which may harm our business. A product liability claim, recall or other claim with respect to uninsured liabilities or for amounts in excess of insured liabilities could result in significant costs and significant harm to our business.

We may be subject to claims against us even if the apparent injury is due to the actions of others or misuse of the device. Our customers, either on their own or following the advice of their physicians, may use our products in a manner not described in the products—labeling and that differs from the manner in which it was used in clinical studies and approved by the FDA. For example, our SEVEN PLUS and G4 PLATINUM systems are designed to be used by an individual continuously for up to seven days, but the individual might be able to circumvent the safeguards designed into the SEVEN PLUS and G4 PLATINUM and use the products for longer than seven days. Off-label use of products by customers is common, and any such off-label use of our products could subject us to additional liability. These liabilities could prevent or interfere with our product commercialization efforts. Defending a suit, regardless of merit, could be costly, could divert management attention and might result in adverse publicity, which could result in the withdrawal of, or inability to recruit, clinical trial volunteers or result in reduced acceptance of our products in the market.

We may be subject to fines, penalties and injunctions if we are determined to be promoting the use of our products for unapproved off-label uses.

Although we believe our promotional materials and training methods are conducted in compliance with FDA and other regulations, if the FDA determines that our promotional materials or training constitutes promotion of an unapproved use, the FDA could request that we modify our training or promotional materials or subject us to regulatory enforcement actions, including the issuance of a warning letter, injunction, seizure, civil fine and criminal penalties. It is also possible that other federal, state or foreign enforcement authorities might take action if they consider promotional or training materials to constitute promotion of an unapproved use, which could result in significant fines or penalties under other statutory authorities, such as laws prohibiting false claims for reimbursement.

The majority of our operations are conducted at two facilities in San Diego, California. Any disruption at these facilities could increase our expenses.

We take precautions to safeguard our facilities, which include manufacturing protocols, insurance, health and safety protocols, and off-site storage of computer data. However, a natural disaster, such as a fire, flood, earthquake, an act of terrorism, cyber attack or other disruptive event could cause substantial delays in our operations, damage or destroy our manufacturing equipment, inventory, or records and cause us to incur additional expenses. Earthquakes are of particular significance since our primary manufacturing facilities in California are located in an earthquake-prone area. In the event our existing manufacturing facilities or equipment are affected by man-made or natural disasters, we may be unable to manufacture products for sale or meet customer demands or sales projections. If our manufacturing operations were curtailed or ceased, it would seriously harm our business. The insurance we maintain against fires, floods, earthquakes and other natural disasters and similar events may not be adequate to cover our losses in any particular case.

Failure to protect our information technology infrastructure against cyber-based attacks, network security breaches, service interruptions, or data corruption could significantly disrupt our operations and adversely affect our business and operating results.

We rely on information technology and telephone networks and systems, including the Internet, to process and transmit sensitive electronic information and to manage or support a variety of business processes and activities, including sales, billing, customer service, procurement and supply chain, manufacturing, and distribution. We use enterprise information technology systems to record, process, and summarize financial information and results of operations for internal reporting purposes and to comply with regulatory financial reporting, legal, and tax requirements. Our information technology systems, some of which are managed by third-parties, may be susceptible to damage, disruptions or shutdowns due to computer viruses, attacks by computer hackers, failures during the process of upgrading or replacing software, databases or components thereof, power outages, hardware failures, telecommunication failures, user errors or catastrophic events. Despite the precautionary measures we have taken to prevent breakdowns in our information technology and telephone

systems, if our systems suffer severe damage, disruption or shutdown and we are unable to effectively resolve the issues in a timely manner, our business and operating results may suffer.

We may be liable for contamination or other harm caused by materials that we handle, and changes in environmental regulations could cause us to incur additional expense.

Our research and development and clinical processes involve the handling of potentially harmful biological materials as well as hazardous materials. We are subject to federal, state and local laws and regulations governing the use, handling, storage and disposal of hazardous and biological materials and we incur expenses relating to compliance with these laws and regulations. If violations of environmental, health and safety laws occur, we could be held liable for damages, penalties and costs of remedial actions. These expenses or this liability could have a significant negative impact on our financial condition. We may violate environmental, health and safety laws in the future as a result of human error, equipment failure or other causes. Environmental laws could become more stringent over time, imposing greater compliance costs and increasing risks and penalties associated with violations. We are subject to potentially conflicting and changing regulatory agendas of political, business and environmental groups. Changes to or restrictions on permitting requirements or processes, hazardous or biological material storage or handling might require an unplanned capital investment or relocation. Failure to comply with new or existing laws or regulations could harm our business, financial condition and results of operations.

Failure to obtain regulatory approval in foreign jurisdictions will prevent us from marketing our products abroad.

We conduct limited commercial and marketing efforts in Europe, Israel, Australia and New Zealand with respect to our SEVEN PLUS and G4 PLATINUM systems and may seek to market our products in other regions in the future. Outside the United States, we can market a product only if we receive a marketing authorization and, in some cases, pricing approval, from the appropriate regulatory authorities. The approval procedure varies among countries and can involve additional testing, and the time required to obtain approval may differ from that required to obtain FDA approval. The foreign regulatory approval process may include all of the risks associated with obtaining FDA approval in addition to other risks. We may not obtain foreign regulatory approvals on a timely basis, if at all. Approval by the FDA does not ensure approval by regulatory authorities in other countries, and approval by one foreign regulatory authority does not ensure approval by regulatory authorities in other foreign countries or by the FDA. We may not be able to file for regulatory approvals and may not receive necessary approvals to commercialize our products in any market outside the United States on a timely basis, or at all.

Our success will depend on our ability to attract and retain our personnel.

We are highly dependent on our senior management, especially Terrance H. Gregg, our Chief Executive Officer, Kevin Sayer, our President and Chief Operating Officer, Steven R. Pacelli, our Executive Vice President of Strategy and Corporate Development, Jorge Valdes, our Chief Technical Officer, and Andrew K. Balo, our Senior Vice President of Clinical and Regulatory Affairs. Our success will depend on our ability to retain our current management and to attract and retain qualified personnel in the future, including sales persons, scientists, clinicians, engineers and other highly skilled personnel. Competition for senior management personnel, as well as sales persons, scientists, clinicians and engineers, is intense and we may not be able to retain our personnel. The loss of the services of members of our senior management, scientists, clinicians or engineers could prevent the implementation and completion of our objectives, including the commercialization of our current products and the development and introduction of additional products. The loss of a member of our senior management or our professional staff would require the remaining executive officers to divert immediate and substantial attention to seeking a replacement. Each of our officers may terminate their employment at any time without notice and without cause or good reason. Additionally, volatility or a lack of positive performance in our stock price may adversely affect our ability to retain key employees.

44

We expect to continue to expand our operations and grow our research and development, manufacturing, sales and marketing, product development and administrative operations. This expansion is expected to place a significant strain on our management and will require hiring a significant number of qualified personnel. Accordingly, recruiting and retaining such personnel in the future will be critical to our success. There is intense competition from other companies and research and academic institutions for qualified personnel in the areas of our activities. If we fail to identify, attract, retain and motivate these highly skilled personnel, we may be unable to continue our development and commercialization activities.

Compliance with regulations relating to public company corporate governance matters and reporting is time consuming and expensive.

Many laws and regulations, notably those adopted in connection with the Sarbanes-Oxley Act of 2002, the Dodd-Frank Wall Street Reform and Consumer Protection Act, new SEC regulations and the NASDAQ Stock Market, impose obligations on public companies, such as ours, which have increased the scope, complexity and cost of corporate governance, reporting and disclosure practices. Compliance with these laws and regulations, including enhanced new disclosures has required and will continue to require substantial management time and oversight and requires us to incur significant additional accounting and legal costs. The effects of new laws and regulations remain unclear and will likely require substantial management time and oversight and require us to incur significant additional accounting and legal costs. Additionally, changes to existing accounting rules or standards, such as the potential requirement that U.S. registrants prepare financial statements in accordance with International Financial Reporting Standards (IFRS), may adversely impact our reported financial results and business, and may further require us to incur greater accounting fees.

Valuation of share-based payments, which we are required to perform for purposes of recording compensation expense under authoritative guidance for share-based payment, involves significant assumptions that are subject to change and difficult to predict.

We record compensation expense in the consolidated statement of operations for share-based payments, such as employee stock options, using the fair value method. The requirements of the authoritative guidance for share-based payment have and will continue to have a material effect on our future financial results reported under U.S. generally accepted accounting principles (U.S. GAAP) and make it difficult for us to accurately predict the impact on our future financial results.

For instance, estimating the fair value of share-based payments is highly dependent on assumptions regarding the future exercise behavior of our employees and changes in our stock price. Our share-based payments have characteristics significantly different from those of freely traded options, and changes to the subjective input assumptions of our share-based payment valuation models can materially change our estimates of the fair values of our share-based payments. In addition, the actual values realized upon the exercise, expiration, early termination or forfeiture of share-based payments might be significantly different than our estimates of the fair values of those awards as determined at the date of grant. Moreover, we rely on third parties that supply us with information or help us perform certain calculations that we employ to estimate the fair value of share-based payments. If any of these parties do not perform as expected or make errors, we may inaccurately calculate actual or estimated compensation expense for share-based payments.

The authoritative guidance for share-based payment could also adversely impact our ability to provide accurate guidance on our future financial results as assumptions that are used to estimate the fair value of share-based payments are based on estimates and judgments that may differ from period to period. We may also be unable to accurately predict the amount and timing of the recognition of tax benefits associated with share-based payments as they are highly dependent on the exercise behavior of our employees and the price of our stock relative to the exercise price of each outstanding stock option.

For those reasons, among others, the authoritative guidance for share-based payment may create variability and uncertainty in the share-based compensation expense we will record in future periods, which could adversely impact our stock price and increase our expected stock price volatility as compared to prior periods.

45

Changes in financial accounting standards or practices or existing taxation rules or practices may cause adverse unexpected revenue and/or expense fluctuations and affect our reported results of operations.

A change in accounting standards or practices or a change in existing taxation rules or practices can have a significant effect on our reported results and may even affect our reporting of transactions completed before the change is effective. New accounting pronouncements and taxation rules and varying interpretations of accounting pronouncements and taxation practice have occurred and may occur in the future. The method in which we market and sell our products may have an impact on the manner in which we recognize revenue. In addition, changes to existing rules or the questioning of current practices may adversely affect our reported financial results or the way we conduct our business. Additionally, changes to existing accounting rules or standards, such as the potential requirement that U.S. registrants prepare financial statements in accordance with International Financial Reporting Standards, may adversely impact our reported financial results and business, and may further require us to incur greater accounting fees.

Risks Related to Our Common Stock

Our stock price is highly volatile and investing in our stock involves a high degree of risk, which could result in substantial losses for investors.

Historically, the market price of our common stock, like the securities of many other medical products companies, fluctuates and could continue to be volatile in the future. Since January 1, 2012, the closing price of our common stock on the NASDAQ Global Select Market has been as high as \$15.51 per share and as low as \$8.83 per share.

The market price of our common stock is influenced by many factors that are beyond our control, including the following:

securities analyst coverage or lack of coverage of our common stock or changes in their estimates of our financial performance;
variations in quarterly operating results;
future sales of our common stock by our stockholders;
investor perception of us and our industry;
announcements by us or our competitors of significant agreements, acquisitions or capital commitments;
changes in market valuation or earnings of our competitors;
general economic conditions;
regulatory actions;
legislation and political conditions; and

terrorist acts.

Please also refer to the factors described above in this Risk Factors section. In addition, the stock market in general has experienced extreme price and volume fluctuations that have often been unrelated and disproportionate to the operating performance of companies in our industry. These broad market and industry factors may materially reduce the market price of our common stock, regardless of our operating performance.

Further, securities class action litigation has often been brought against companies that experience periods of volatility in the market prices of their securities. Securities class action litigation could result in substantial costs and a diversion of our management s attention and resources.

46

If our financial performance fails to meet the expectations of investors and public market analysts, the market price of our common stock could decline.

Our revenues and operating results may fluctuate significantly from quarter to quarter. We believe that period-to-period comparisons of our operating results may not be meaningful and should not be relied on as an indication of our future performance. If quarterly revenues or operating results fall below the expectations of investors or public market analysts, the trading price of our common stock could decline substantially. Factors that might cause quarterly fluctuations in our operating results include:

our inability to manufacture an adequate supply of product at appropriate quality levels and acceptable costs;

possible delays in our research and development programs or in the completion of any clinical trials;

a lack of acceptance of our products in the marketplace by physicians and people with diabetes;

the inability of customers to receive reimbursements from third-party payors;

failures to comply with regulatory requirements, which could lead to withdrawal of products from the market;

our failure to continue the commercialization of any of our continuous glucose monitoring systems;

global economic conditions.

inadequate financial and other resources; and

Failure to comply with covenants in our loan agreement with Silicon Valley Bank and Oxford Finance LLC could result in our inability to borrow additional funds and adversely impact our business.

We have entered into a loan and security agreement with the Silicon Valley Bank and Oxford Finance LLC to fund our business operations. This loan agreement imposes numerous financial and other restrictive covenants on our operations, including covenants relating to our general profitability and our liquidity. If we violate these or any other covenants, any outstanding amounts under these agreements could become due and payable prior to their stated maturity dates, the bank could proceed against any collateral in our operating accounts and our ability to borrow funds in the future may be restricted or eliminated. These restrictions may also limit our ability to borrow additional funds and pursue other business opportunities or strategies that we would otherwise consider to be in our best interests.

The issuance of shares by us in the future or sales of shares by our stockholders may cause the market price of our common stock to drop significantly, even if our business is doing well.

This issuance of shares by us in the future or sales of shares by our stockholders may cause the market price of our common stock to decline, perhaps significantly, even if our business is doing well. The market price of our common stock could also decline if there is a perception that sales of our shares are likely to occur in the future. This might also make it more difficult for us to sell equity securities in the future at a time and at a price that we deem appropriate. Also, we may issue securities in connection with future financings and acquisitions, and those shares could dilute the holdings of other stockholders. For example, pursuant to the terms of our acquisition of SweetSpot, we may be obligated to issue up to 267,880 shares of our common stock to the former security holders of SweetSpot following the achievement of certain performance milestones.

We do not intend to pay dividends for the foreseeable future.

We have never declared or paid cash dividends on our capital stock. We currently intend to retain any future earnings to finance the operation and expansion of our business, and we do not expect to declare or pay any dividends in the foreseeable future. As a result, stockholders may only receive a return on their investment in our common stock if the market price of our common stock increases.

Anti-takeover effects of our rights agreement, charter documents and Delaware law could make a merger, tender offer or proxy contest difficult, thereby depressing the trading price of our common stock.

We have a stockholder rights agreement in place, under which our stockholders have special rights, in the form of additional voting and beneficial ownership, in the event that a person or group not approved by our Board of Directors were to acquire, or to announce the intention to acquire 15% or more of our outstanding shares. This plan is designed to have the effect of discouraging, delaying or rendering more difficult an acquisition of us that has not been approved by our Board of Directors.

In addition, there are provisions in our certificate of incorporation and bylaws, as well as provisions in the Delaware General Corporation Law, that may discourage, delay or prevent a change of control that might otherwise be beneficial to stockholders. For example:

our Board of Directors may, without stockholder approval, issue shares of preferred stock with special voting or economic rights;

our stockholders do not have cumulative voting rights and, therefore, each of our directors can only be elected by holders of a majority of our outstanding common stock;

a special meeting of stockholders may only be called by a majority of our Board of Directors, the Chairman of our Board of Directors, or our Chief Executive Officer;

our stockholders may not take action by written consent;

our Board of Directors is divided into three classes, only one of which is elected each year; and

we require advance notice for nominations for election to the Board of Directors or for proposing matters that can be acted upon by stockholders at stockholder meetings.

ITEM 1B. UNRESOLVED STAFF COMMENTS

None.

ITEM 2. PROPERTIES

We maintain our headquarters in San Diego, California in two leased facilities of approximately 128,815 square feet, which includes our laboratory, research and development, manufacturing and general administration functions. The lease for these facilities expires in 2016. We have the right to extend the term of this lease for one period of five years. During 2010, we also maintained a third facility in San Diego, California, which was located at our former headquarters. The lease for this facility expired in 2011. In July 2012, the FDA completed an inspection of our facilities and did not identify any observations or require any other types of corrective action.

ITEM 3. LEGAL PROCEEDINGS

On August 11, 2005, Abbott Diabetes Care, Inc. (Abbott) filed a patent infringement lawsuit against us in the United States District Court for the District of Delaware, seeking a declaratory judgment that our continuous glucose monitor infringes certain patents held by Abbott. In August 2005, we moved to dismiss these claims and filed requests for reexamination of the Abbott patents with the United States Patent and Trademark Office (the Patent Office) and by March 2006, the Patent Office ordered reexamination of each of the four patents originally asserted against us

in the litigation. On June 27, 2006, Abbott amended its complaint to include three additional patents owned or licensed by Abbott which are allegedly infringed by our continuous glucose monitor. On August 18, 2006, the court granted our motion to stay the lawsuit pending reexamination by the Patent Office of each of the four patents originally asserted by Abbott, and the court dismissed one significant infringement claim. In approving the stay, the court also granted our motion to strike, or disallow, Abbott s amended complaint in which Abbott had sought to add three additional patents to the litigation. Subsequent to the court s August 18, 2006 order striking Abbott s amended complaint, Abbott filed a separate action in the U.S. District

Court for the District of Delaware alleging patent infringement of the three additional patents it had sought to include in the litigation discussed above. On September 7, 2006, we filed a motion to strike Abbott s new complaint on the grounds that it is redundant of claims Abbott already improperly attempted to inject into the original case, and because the original case is now stayed, Abbott must wait until the court lifts that stay before it can properly ask the court to consider these claims. Alternatively, we asked the court to consolidate the new case with the original case and thereby stay the entirety of the case pending conclusion of the reexamination proceedings in the Patent Office. In February 2007, the Patent Office ordered reexamination of each of the three patents cited in this new lawsuit. On September 30, 2007, the court granted our motion to consolidate the cases and stay the entirety of the case pending conclusion of the reexamination proceedings in the Patent Office relating to all seven patents asserted against us.

In connection with this litigation four of Abbott s seven patents that are the subject of the litigation have one or more associated reexamination requests in various stages at the Patent Office. The Patent Office s decisions in the reexamination for two of these four patents were appealed to the Federal Circuit by Abbott. The Federal Circuit issued a decision recently vacating-in-part the Patent Office s decisions and remanding the case back to the Patent Office for further proceedings. With respect to the remaining three of Abbott s patents that are subject to the litigation, a Certificate of Reexamination issued for one of the patents in June 2012. We filed an inter partes reexamination request for this patent in September 2012, and the Patent Office has issued a final decision denying our request. Another patent has received a Notice of Intent to Issue a Certificate of Reexamination in September 2012. For the third patent, the Patent Office issued an Advisory Action in September 2012, and Abbott filed an Appeal Brief in January 2013. In many of these reexaminations, Abbott has filed responses with the Patent Office seeking claim construction to differentiate certain claims from the prior art we have presented, seeking to amend certain claims to overcome the prior art we have presented, canceling claims and/or seeking to add new claims.

In addition, since 2008, Abbott has copied claims from certain of our applications, and stated that it may seek to provoke an interference with certain of our pending applications in the Patent Office. If interference is declared and Abbott prevails in the interference, we would lose certain patent rights to the subject matter defined in the interference. Also since 2008, Abbott has filed 38 reexamination requests seeking to invalidate 31 of our patents. Seven of the 38 reexamination requests are in various stages at the Patent Office, and 24 have been issued a Certificate of Reexamination. We have filed responses with the Patent Office seeking claim construction to differentiate certain claims from the prior art presented in the reexaminations, seeking to amend certain claims to overcome the prior art presented in the reexaminations, canceling claims and/or seeking to add new claims. It is possible that the Patent Office may determine that some or all of the claims of our patents subject to the reexamination are invalid. Additionally, Abbott has filed an Opposition to four of our European patents.

Further, we requested reexamination of three other Abbott patents that are not involved in the current patent infringement lawsuit. In April 2012, one of Abbott s patents received a Certificate of Reexamination. In October 2012, another Abbott patent received a Certificate of Reexamination. An inter partes reexamination request was recently filed on the third Abbott patent, which is awaiting final decision from the Patent Office.

Although it is our position that Abbott s assertions of infringement have no merit, and that the potential interference and reexamination requests by Abbott have no merit, neither the outcome of the litigation nor the amount and range of potential fees associated with the litigation, potential interference or reexamination requests can be assessed, and as of December 31, 2012, no amounts have been accrued.

ITEM 4. MINE SAFETY DISCLOSURES Not Applicable.

49

PART II

ITEM 5. MARKET FOR REGISTRANT S COMMON EQUITY, RELATED STOCKHOLDER MATTERS AND ISSUER PURCHASES OF EQUITY SECURITIES

DexCom s common stock is traded on the NASDAQ Global Select Market under the symbol DXCM. As of February 15, 2013, there were approximately 79 stockholders of record, excluding stockholders whose shares were held in nominee or street name by brokers. We have not paid any cash dividends and do not currently have plans to do so in the foreseeable future.

The following table sets forth the high and low intraday sales price per share for DexCom s common stock for the periods indicated:

	High	Low	
Year Ended December 31, 2012			
First Quarter	\$ 11.90	\$ 8.64	
Second Quarter	\$ 13.20	\$ 9.36	
Third Quarter	\$ 15.08	\$ 10.65	
Fourth Quarter	\$ 15.48	\$ 12.03	
	High	Low	
Year Ended December 31, 2011			
First Quarter	\$ 16.06	\$ 13.00	
Second Quarter	\$ 16.91	\$ 12.90	
Third Quarter	\$ 15.77	\$ 9.83	
Fourth Quarter	\$ 12.43	\$ 6.75	

Neither we nor any affiliated purchaser repurchased any of our equity securities in fiscal year 2012.

The information required by this Item concerning shares reserved for issuance under our equity compensation plans is incorporated by reference to information set forth in the Proxy Statement.

In connection with our acquisition of SweetSpot, we issued 384,483 shares of our common stock to the security holders of SweetSpot. Following the issuance, the resale of these shares was registered on a Registration Statement on Form S-3 filed by us with the SEC on March 28, 2012. On June 27, 2012, we issued an additional 89,296 shares of our common stock to the former security holders of SweetSpot following the achievement of certain milestone objectives. Following the issuance, the resale of these shares of common stock was registered on a Registration Statement on Form S-3 filed by us with the SEC on June 29, 2012.

ITEM 6. SELECTED FINANCIAL DATA

The consolidated statements of operations data for the years ended December 31, 2012, 2011, and 2010 and the consolidated balance sheet data as of December 31, 2012 and 2011 have been derived from our audited consolidated financial statements included elsewhere in this Annual Report. The statements of operations data for the years ended December 31, 2009 and 2008 and the consolidated balance sheet data as of December 31, 2010, 2009 and 2008 have been derived from our audited financial statements not included in this Annual Report. The following selected financial data should be read in conjunction with our Management s Discussion and Analysis of Financial Condition and Results of Operations and consolidated financial statements and related notes to those statements included elsewhere in this Annual Report.

	2012	2011	Ended December 2010 s, except per s	2009	2008
Consolidated Statements of Operations Data:					
Product revenue	\$ 93.0	\$ 65.9	\$ 40.2	\$ 18.0	\$ 8.1
Development grant and other revenue	6.9	10.4	8.4	11.7	1.7
Total revenue	99.9	76.3	48.6	29.7	9.8
Product cost of sales	48.3	36.6	26.1	18.2	13.3
Development and other cost of sales	5.0	3.8	4.1	7.8	2.0
Total cost of sales	53.3	40.4	30.2	26.0	15.3
20th 0000 01 bit 00	00.0		50.2	20.0	10.0
Gross profit (deficit)	46.6	35.9	18.4	3.7	(5.5)
Operating expenses:	40.0	33.9	10.4	3.7	(3.3)
Research and development	39.5	30.8	23.2	14.3	19.6
Selling, general and administrative	62.8	49.9	40.5	35.2	27.7
Sching, general and administrative	02.0	77.7	40.5	33.2	21.1
Total anamatina announce	102.2	90.7	62.7	40.5	47.2
Total operating expenses	102.3	80.7	63.7	49.5	47.3
Operating loss	(55.7)	(44.8)	(45.3)	(45.8)	(52.8)
Interest and other income	0.0	0.1	0.1	0.3	1.2
Interest expense	(0.1)	0.0	(1.5)	(8.0)	(7.3)
Loss on debt extinguishment upon conversion of convertible debt	0.0	0.0	(8.5)	0.0	0.0
Loss before income taxes	(55.8)	(44.7)	(55.2)	(53.5)	(58.9)
Income tax expense (benefit)	(1.3)	0.0	0.0	0.0	0.0
Net loss	\$ (54.5)	\$ (44.7)	\$ (55.2)	\$ (53.5)	\$ (58.9)
Basic and diluted net loss per share attributable to common stockholders ⁽¹⁾	\$ (0.79)	\$ (0.68)	\$ (0.97)	\$ (1.21)	\$ (2.00)
1				,	,
Shares used to compute basic and diluted net loss per share attributable to					
common stockholders ⁽¹⁾	68.7	65.6	56.9	44.3	29.5
Common stockholders	00.7	03.0	30.9	11.5	27.0
		As of December 31,			
	2012	2011	2010	2009	2008
			(in millions)		
Consolidated Balance Sheet Data:					
Cash, cash equivalents, and marketable securities	\$ 48.7	\$ 82.0	\$ 47.1	\$ 28.0	\$ 27.1
Working capital	58.1	89.8	50.2	18.1	17.1
Total assets	106.0	120.5	77.2	46.9	43.9
Long term obligations	9.5	1.3	1.0	46.6	48.4
Total stockholders equity (deficit)	77.0	104.5	61.0	(18.4)	(19.5)

(1) See Note 2 of the notes to our consolidated financial statements for a description of the method used to compute basic and diluted net loss per share attributable to common stockholders.

ITEM 7. MANAGEMENT S DISCUSSION AND ANALYSIS OF FINANCIAL CONDITION AND RESULTS OF OPERATIONS CAUTIONARY NOTE REGARDING FORWARD-LOOKING STATEMENTS

This document, including the following Management s Discussion and Analysis of Financial Condition and Results of Operations, contains forward-looking statements that are based upon current expectations. These forward-looking statements fall within the meaning of the federal securities laws that relate to future events or our future financial performance. In some cases, you can identify forward-looking statements by terminology such as may, will, expect, plan, anticipate, believe, estimate, intend, potential or continue or the negative of these terms or other comparable terminology. Forward-looking statements involve risks and uncertainties. Our actual results and the timing of events could differ materially from those anticipated in our forward-looking statements as a result of many factors, including product performance, a lack of acceptance in the marketplace by physicians and patients, the inability to manufacture products in commercial quantities at an acceptable cost, possible delays in our research and development programs, the inability of patients to receive reimbursements from third-party payors, inadequate financial and other resources, global economic conditions, and the other risks set forth below under Risk Factors and elsewhere in this report. We assume no obligation to update any of the forward-looking statements after the date of this report or to conform these forward-looking statements to actual results.

Overview

We are a medical device company focused on the design, development and commercialization of continuous glucose monitoring systems for ambulatory use by people with diabetes and for use by healthcare providers in the hospital for the treatment of patients with and without diabetes. The majority of our product revenue comes from sales of our SEVEN PLUS ambulatory continuous glucose monitoring system, which we began commercializing in the first quarter of 2009, and our G4 PLATINUM ambulatory continuous glucose monitoring system, which we began commercializing in the fourth quarter of 2012. We also have received CE Mark approval for the GlucoClear in-hospital system, and in partnership with Edwards, we initiated a very limited launch of the first generation GlucoClear system in Europe in 2009 and Edwards plans to initiate another limited launch in Europe of the second generation GlucoClear during 2013.

From inception to 2006, we devoted substantially all of our resources to start-up activities, raising capital and research and development, including product design, testing, manufacturing and clinical trials. Since 2006, we have devoted considerable resources to the commercialization of our ambulatory continuous glucose monitoring systems, including the SEVEN PLUS and G4 PLATINUM, as well as the continued research and clinical development of our technology platform.

From inception through December 31, 2012, we generated \$271.1 million of product and development grant and other (non-product) revenue, and we have incurred net losses in each year since our inception in May 1999. From inception through December 31, 2012, we had an accumulated deficit of \$445.6 million. We expect our losses to continue as we proceed with our commercialization and research and development activities. We have financed our operations primarily through offerings of equity securities and convertible debt. In April 2005, we completed our initial public offering in which we sold 4,700,000 shares of common stock for net proceeds of \$50.5 million. In March 2006, we entered into a Loan Agreement, which was subsequently amended in January 2008, and no amounts remain outstanding. In May 2006, we completed a follow-on public offering of 2,117,375 shares of our common stock for net proceeds of \$47.0 million. In March 2007, we issued an aggregate principal amount of \$60.0 million of 4.75% convertible senior notes due in 2027, all of which convertible senior notes have converted into shares of our common stock. In February 2009, we completed a follow-on public offering of 15,994,000 shares of our common stock for net proceeds of approximately \$45.6 million. In January 2010, we completed a follow-on public offering of 3,277,500 shares of our common stock for net proceeds of approximately \$33.0 million. In November 2010, we completed a follow-on public offering of 3,277,500 shares of our common stock for net proceeds of approximately \$33.0 million. In May 2011, we completed a follow-on

52

public offering of 4,700,000 shares of our common stock for net proceeds of approximately \$71.2 million. In November 2012, we entered into a loan and security agreement that provides for up to \$35.0 million.

Financial Operations

Revenue

From inception through December 31, 2012, we generated \$232.0 million in product revenue. We expect that revenues we generate from the sales of our products will fluctuate from quarter to quarter. Between 2008 and 2012, we entered into joint development and collaboration agreements with Animas, Edwards, Roche and Tandem under which we recognized development grant and other revenue received pursuant to that agreement ratably over the term of the development period. We recognize development milestones associated with each agreement as revenue upon achievement of each milestone if the milestone is considered substantive. Between 2008 and December 31, 2012, we recognized \$39.1 million in development grant and other revenue, which includes milestones and services.

Cost of Sales

Product cost of sales includes direct labor and materials costs related to each product sold or produced, including assembly, test labor and scrap, as well as factory overhead supporting our manufacturing operations. Factory overhead includes facilities, material procurement and control, manufacturing engineering, quality assurance, supervision and management. These costs are primarily salary, fringe benefits, share-based compensation, facility expense, supplies and purchased services. The majority of our costs are currently fixed due to our relatively low production volumes compared to our potential capacity. All of our manufacturing costs are included in product cost of sales. Development and other cost of sales consists primarily of salaries, fringe, facilities, and supplies directly attributable to our development contracts.

Research and Development

Our research and development expenses primarily consist of engineering and research expenses related to our continuous glucose monitoring technology, clinical trials, regulatory expenses, quality assurance programs, materials and products for clinical trials. Research and development expenses are primarily related to employee compensation, including salary, fringe benefits, share-based compensation, and temporary employee expenses. We also incur significant expenses to operate our clinical trials including clinical site reimbursement, clinical trial product and associated travel expenses. Our research and development expenses also include fees for design services, contractors and development materials.

Selling, General and Administrative

Our selling, general and administrative expenses primarily consist of salary, fringe benefits and share-based compensation for our executive, financial, sales, marketing and administrative functions. Other significant expenses include trade show expenses, sales samples, insurance, professional fees for our outside legal counsel and independent auditors, litigation expenses and consulting expenses.

Results of Operations

Fiscal year ended December 31, 2012 Compared to December 31, 2011

Revenue, Cost of Sales and Gross Profit

Product revenues increased \$27.1 million to \$93.0 million for the twelve months ended December 31, 2012 compared to \$65.9 million for the twelve months ended December 31, 2011 based primarily on increased sales volume of our durable systems and disposable sensors, due in part to the launch of the G4 PLATINUM system in the fourth quarter of 2012. Product cost of sales increased \$11.7 million to \$48.3 million for the twelve months

Table of Contents 73

53

ended December 31, 2012 compared to \$36.6 million for the twelve months ended December 31, 2011. The product gross profit of \$44.7 million for the twelve months ended December 31, 2012 increased \$15.4 million compared to \$29.3 million for the same period in 2011, primarily due to increased revenue.

Development grant and other revenues decreased \$3.5 million to \$6.9 million for the twelve months ended December 31, 2012 compared to \$10.4 million for the twelve months ended December 31, 2011. Development and other cost of sales increased \$1.2 million to \$5.0 million for the twelve months ended December 31, 2012 compared to \$3.8 million for the twelve months ended December 31, 2011. The decrease in development grant and other revenues during the twelve months ended December 31, 2012 was due to the \$4.0 million milestone payment received from Animas for CE Mark approval in June 2011 and by extended revenue recognition timelines related to longer than expected development and regulatory review timelines under our collaboration arrangements with Edwards. The increase in costs associated with development was primarily due to additional development obligations during the year with respect to our collaboration arrangements.

Research and Development. Research and development expense increased \$8.7 million to \$39.5 million for the twelve months ended December 31, 2012, compared to \$30.8 million for the twelve months ended December 31, 2011. The increase in research and development expense was primarily due to increased development efforts for our future generation ambulatory products and by decreased activity with respect to our development and collaboration agreements. Major elements of increased research and development costs include \$3.3 million in additional salaries, bonus, and payroll related costs, \$1.8 million in additional share-based compensation and \$1.7 million in additional consulting costs.

Selling, General and Administrative. Selling, general and administrative expense increased \$12.9 million to \$62.8 million for the twelve months ended December 31, 2012, compared to \$49.9 million for the twelve months ended December 31, 2011. The increase was primarily due to higher selling, marketing, and information technology costs to support revenue growth and the continued commercialization of our products. Major elements of increased selling, general, and administrative expenses include \$3.7 million in higher salaries, bonus, and payroll related costs, \$2.7 million in higher share-based compensation, and \$1.8 million in higher commissions.

Interest and Other Income. Interest and other income was \$0.1 million for each of the twelve months ended December 31, 2012 and 2011.

Interest Expense. Interest expense increased to \$0.2 million for the twelve months ended December 31, 2012, compared to \$11,000 for the twelve months ended December 31, 2011. The increase in interest expense was primarily due to the loan and security agreement entered into in November 2012.

Income Tax Benefit. Income tax benefit was \$1.3 million for the twelve months ended December 31, 2012, compared to none for the twelve months ended December 31, 2011. The increase in income tax benefit was primarily due to the acquisition of SweetSpot and the release of the valuation allowance against some of our deferred tax assets.

Fiscal year ended December 31, 2011 Compared to December 31, 2010

Revenue, Cost of Sales and Gross Profit

Product revenues increased \$25.7 million to \$65.9 million for the twelve months ended December 31, 2011 compared to \$40.2 million for the twelve months ended December 31, 2010 based primarily on increased sales volume of our durable systems and disposable sensors, and higher average per unit selling prices. Product cost of sales increased \$10.5 million to \$36.6 million for the twelve months ended December 31, 2011 compared to \$26.1 million for the twelve months ended December 31, 2010. The increased product cost of sales associated with additional product sales was offset primarily by increased manufacturing absorption for the twelve months

54

ended December 31, 2011 as compared to the same period in 2010. The product gross profit of \$29.3 million for the twelve months ended December 31, 2011 increased \$15.2 million compared to \$14.1 million for the same period in 2010, primarily due to increased revenue and improved manufacturing absorption.

Development grant and other revenues increased \$2.0 million to \$10.4 million for the twelve months ended December 31, 2011 compared to \$8.4 million for the twelve months ended December 31, 2010. Development and other cost of sales decreased \$0.3 million to \$3.8 million for the twelve months ended December 31, 2011 compared to \$4.1 million for the twelve months ended December 31, 2010. The increase in development grant and other revenues during the twelve months ended December 31, 2011 was due to additional services performed and the \$4.0 million milestone payment received from Animas for CE Mark approval, and was partially offset by extended development and regulatory review timelines under our collaboration arrangements with Edwards and Animas. The decrease in costs associated with development was primarily due to fewer development obligations during the year with respect to our collaboration arrangements.

Research and Development. Research and development expense increased \$7.6 million to \$30.8 million for the twelve months ended December 31, 2011, compared to \$23.2 million for the twelve months ended December 31, 2010. The increase in research and development expense was primarily due to increased development efforts for our future generation ambulatory products and by decreased activity with respect to our development and collaboration agreements. Major elements of increased research and development costs include \$2.1 million in additional consulting costs, \$1.8 million in additional salaries, bonus, and payroll related costs, and \$1.7 million in additional share-based compensation.

Selling, General and Administrative. Selling, general and administrative expense increased \$9.4 million to \$49.9 million for the twelve months ended December 31, 2011, compared to \$40.5 million for the twelve months ended December 31, 2010. The increase was primarily due to higher selling, customer operations, and information technology costs to support revenue growth and the continued commercialization of our products. Major elements of increased selling, general, and administrative expenses include \$4.6 million in higher salaries, bonus, and payroll related costs, \$1.5 million in higher share-based compensation, and \$1.0 million in higher facility costs.

Interest and Other Income. Interest and other income was \$0.1 million for each of the twelve months ended December 31, 2011 and 2010.

Interest Expense. Interest expense decreased \$1.5 million to \$11,000 for the twelve months ended December 31, 2011, compared to \$1.5 million for the twelve months ended December 31, 2010. The decrease in interest expense was primarily due to the conversion of all of the outstanding convertible notes in 2010.

Loss on Debt Extinguishment upon Conversion of Convertible Debt

For the twelve months ended December 31, 2010, we completed exchanges with prior holders of our issued and outstanding Notes, under which we issued an aggregate of approximately 7.9 million shares of our common stock, par value \$0.001 per share, in exchange for \$60.0 million in aggregate principal amount of the Notes previously held by the exchanging holders. We incurred a loss on the extinguishment of the Notes in the amount of \$8.5 million for the twelve months ended December 31, 2010, which includes the difference between the carrying value and the fair value of the Notes on the conversion date, other consideration given to note holders to induce early conversion and transaction costs incurred with third parties, other than the investors, to settle the conversion of the Notes.

Liquidity and Capital Resources

We are in the early commercialization stage and have incurred losses since our inception in May 1999. As of December 31, 2012, we had an accumulated deficit of \$445.6 million and had working capital of \$58.1

55

million. Our cash, cash equivalents and short-term marketable securities totaled \$48.7 million, excluding \$1.0 million in restricted cash. We have funded our operations primarily from the sale of equity and debt securities and our bank loans. In January 2010, we completed a follow-on public offering of 4,025,000 shares of our common stock for net proceeds of approximately \$33.0 million. In November 2010, we completed a follow-on public offering of 3,277,500 shares of our common stock for net proceeds of approximately \$33.0 million. In May 2011, we completed a follow-on public offering of 4,700,000 shares of our common stock for net proceeds of approximately \$71.2 million. In November 2012, we entered into a loan and security agreement that provides for up to \$35.0 million.

Net Cash Used in Operating Activities. Net cash used in operating activities increased \$3.0 million to \$33.1 million for the twelve months ended December 31, 2012, compared to \$30.1 million for the same period in 2011. The increase in cash used in operating activities was primarily due to \$9.8 million in higher net loss, offset by \$8.4 million in higher non-cash charges primarily comprised of share-based compensation and depreciation and amortization. Higher non-cash charges were offset by a one-time non-cash tax benefit of \$1.3 million. Also included in net loss were \$3.0 million of non-cash charges for excess and obsolete inventory and accelerated depreciation on manufacturing equipment related to the approval and launch of our next generation G4 PLATINUM system.

Net Cash Provided by Investing Activities. Net cash provided by investing activities was \$28.4 million for the twelve months ended December 31, 2012, compared to \$46.4 million used in investing activities for the same period of 2011. The increase in cash provided by investing activities was primarily due to \$36.3 million decrease in cash used to purchase available-for-sale marketable securities and by \$40.0 million increase in proceeds from the maturity of available-for-sale marketable securities for the twelve months ended December 31, 2012 as compared to the same period in 2011. For the twelve months ended December 31, 2012, we invested \$9.5 million in equipment to support manufacturing improvements compared to \$8.0 million during the same period in 2011.

Net Cash Provided by Financing Activities. Net cash provided by financing activities decreased \$64.0 million to \$10.2 million for the twelve months ended December 31, 2012, compared to \$74.2 million for the same period of 2011. The decrease was primarily due to the approximately \$3.6 million in net proceeds generated by the sale of common stock for the twelve months ending December 31, 2012 compared to approximately \$74.7 million in the same period of 2011, offset by net proceeds of \$6.6 million from the loan and security agreement entered into during the twelve months ending December 31, 2012 compared to none in the same period of 2011.

Operating Capital and Capital Expenditure Requirements

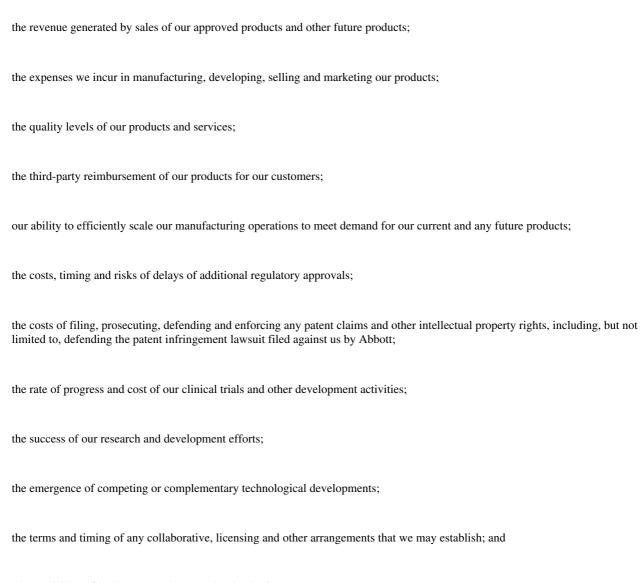
We anticipate that we will continue to incur net losses as we incur expenses to continue to expand the commercialization of our approved products, develop additional continuous glucose monitoring products, and expand our marketing, manufacturing and corporate infrastructure.

We believe that our cash, cash equivalents, short-term marketable securities balances, and projected cash contributions from existing partnership arrangements will be sufficient to meet our anticipated cash requirements with respect to the continued scale-up of our commercialization activities, research and development activities, including clinical trials, the expansion of our marketing, manufacturing and corporate infrastructure, and to meet our other anticipated cash needs through at least December 31, 2013. If our available cash, cash equivalents and short-term marketable securities are insufficient to satisfy our liquidity requirements, or if we develop additional products, we may seek to sell additional equity or debt securities or obtain an additional credit facility. The sale of additional equity and debt securities may result in additional dilution to our stockholders. If we raise additional funds through the issuance of debt securities or preferred stock, these securities could have rights senior to those of our common stock and could contain covenants that would restrict our operations. We may require additional capital beyond our currently forecasted amounts. Any such required additional capital may not be available on reasonable terms, if at all. Additionally, there can be no assurance that we will be successful in obtaining additional cash contributions from future partnership arrangements. Our ability to transition to attaining

56

profitable operations is dependent upon achieving a level of revenues adequate to support our cost structure. If events or circumstances occur such that we do not meet our operating plan as expected, or if we are unable to obtain additional financing, we may be required to reduce planned increases in compensation related expenses or other operating expenses related to research, development, and commercialization activities, which could have an adverse impact on our ability to achieve our intended business objectives.

Because of the numerous risks and uncertainties associated with the development of continuous glucose monitoring technologies, we are unable to estimate the exact amounts of capital outlays and operating expenditures associated with our current and anticipated clinical trials. Our future funding requirements will depend on many factors, including, but not limited to:



the acquisition of businesses, products and technologies.

On March 6, 2012, we consummated our acquisition of SweetSpot. Through our acquisition of SweetSpot, we have a software platform that enables our customers to aggregate and analyze data from diabetes devices and to share it with their healthcare providers. In November 2011, SweetSpot received 510(k) clearance from the FDA to market to clinics a data management service, which helps healthcare providers and patients see, understand and use blood glucose meter data to diagnose and manage diabetes. SweetSpot s data transfer service is registered with the FDA as a MDDS and allows researchers to control the transfer of data from patient diabetes devices to research tools and databases according to their own research workflows. SweetSpot s software provides an advanced cloud-based platform for uploading, processing and delivering health data and transforms raw output from patient medical devices into useful information for healthcare providers, patients and

Edgar Filing: DEXCOM INC - Form 10-K

researchers. The acquisition could increase our cost structure or divert management s attention more than anticipated.

Contractual Obligations

In November 2012, we entered into a loan and security agreement (the Loan Agreement) that provides for (i) a \$15 million revolving line of credit and (ii) a total term loan up to \$20 million, in both cases, to be used for general corporate purposes. The borrowings under the Loan Agreement are collateralized by a first priority security interest in substantially all of our assets with a negative pledge on our intellectual property. The revolving line of credit is an interest-only financing that bears an interest rate equal to the prime rate plus 0.5% and requires repayment of principal at the maturity date of November 2015. Per the Loan Agreement, \$7 million

57

was advanced under the term loan at the funding date, excluding issuance costs and fees withheld, and up to \$13 million in additional funds will be available upon our request from June 1, 2013 to September 30, 2013. The term loan bears a fixed interest rate equal to the three-year treasury rate at the time of advance plus 6.94% and requires payment of interest only for the first year and amortized payments of interest and principal thereafter through the maturity date of November 2016.

In April 2006, we entered into an office lease agreement for facilities located in San Diego, California. In connection with the lease, we entered into a \$0.7 million letter of credit to secure future payments under the lease and paid a security deposit in the amount of \$0.1 million in April 2006. In August 2010, we entered into a First Amendment to Office Lease (the Lease Amendment) with respect to facilities in the buildings at 6340 Sequence Drive and 6310 Sequence Drive, each in San Diego, California (the Buildings). Under the Lease Amendment, we have leased approximately 128,815 square feet of space in the Buildings. The lease term for the Buildings extends through November 2016 and we have an option to renew the lease upon the expiration of the initial term for an additional five years. In September 2008, our subsidiary in Sweden entered into a three year lease for a small shared office space, which was renewed for a three-year term and has a quarterly adjustment clause for rent to increase or decrease in proportion to changes in consumer prices. In July 2012, our subsidiary SweetSpot entered into a five year lease for a small office space in a multi-tenant commercial building. Excluding real estate taxes and operating costs, we are required to make total future monthly payments for all of our real estate obligations for the period from January 2013 through August 2016 totaling \$10.6 million.

We are party to various purchase arrangements related to components used in production and research and development activities. As of December 31, 2012, we had purchase commitments with certain vendors totaling approximately \$12.6 million due within one year. There are no material purchase commitments due beyond one year.

The following table summarizes our outstanding contractual obligations as of December 31, 2012 and the effect those obligations are expected to have on our liquidity and cash flows in future periods (in millions):

		Less			More
		than	1-3	3-5	than
Contractual Obligations	Total	1 Year	Years	Years	5 Years
Operating leases	\$ 10.6	\$ 2.6	\$ 8.0	\$ 0.0	\$ 0.0
Long-term debt	7.0	0.2	4.5	2.3	0.0
Purchase commitments	12.6	12.6	0.0	0.0	0.0
Total	\$ 30.2	\$ 15.4	\$ 12.5	\$ 2.3	\$ 0.0

Off-Balance Sheet Arrangements

We have not engaged in any off-balance sheet activities.

Critical Accounting Policies and Estimates

The discussion and analysis of our financial condition and results of operations are based on our consolidated financial statements, which we have prepared in accordance with GAAP. The preparation of these consolidated financial statements requires us to make estimates and assumptions that affect the reported amounts of assets and liabilities and the disclosure of contingent assets and liabilities at the date of the consolidated financial statements as well as the reported revenue and expenses during the reporting periods. On an ongoing basis, we evaluate our estimates and judgments. We base our estimates on historical experience and on various other factors that we believe are reasonable under the circumstances, the results of which form the basis for making judgments about the carrying value of assets and liabilities that are not readily apparent from other sources. Actual results may differ from these estimates under different assumptions or conditions.

While our significant accounting policies are more fully described in Note 1 to our consolidated financial statements included in this Annual Report on Form 10-K, we believe that the following accounting policies and estimates are most critical to a full understanding and evaluation of our reported financial results.

Revenue Recognition

We sell durable systems and disposable units through a direct sales force in the United States as well as through distribution arrangements in the United States, Israel, Australia, New Zealand, and in portions of Europe. Components are individually priced and can be purchased separately or together. We receive payment directly from customers who use our products, as well as from distributors, organizations and third-party payors. The SEVEN PLUS and G4 PLATINUM durable systems include a transmitter, a receiver, a power cord, data management software and a USB cable. Disposable sensors for use with the SEVEN PLUS and G4 PLATINUM systems are sold separately in packages of four. The initial durable system price for each of the SEVEN PLUS and G4 PLATINUM is not dependent upon the purchase of any amount of disposable sensors.

Revenue is recognized when persuasive evidence of an arrangement exists, delivery has occurred or services have been rendered, the price is fixed or determinable, and collectability is reasonably assured. Revenue on product sales is generally recognized upon shipment, which is when title and the risk of loss have been transferred to the customer and there are no other post-shipment obligations. With respect to customers who directly pay for the products, the products are generally paid for at the time of shipment using a customer s credit card and do not include customer acceptance provisions. We recognize revenue from contracted insurance payors based on the contracted rate. For non-contracted insurance payors, we obtain a prior authorization from the payor and recognize revenue based on the agreed upon price, estimated collectible amount and historical experience. We also receive a prescription or statement of medical necessity and, for insurance reimbursement customers, an assignment of benefits prior to shipment.

We provide a 30-day money back guarantee program whereby customers who purchase the SEVEN PLUS and G4 PLATINUM durable systems and a package of four disposable sensors may return the SEVEN PLUS and G4 PLATINUM durable system for any reason within thirty days of purchase and receive a full refund of their purchase price. At December 31, 2012 and 2011, we maintained a reserve balance of \$29,000 and \$32,000, respectively, relating to this program. We accrue for estimated returns, refunds and rebates by reducing revenues and establishing a liability account at the time of shipment based on historical experience.

We have entered into a distribution agreement with Edgepark, as amended on March 29, 2011, as well as agreements with other distributors that allow the distributors to sell our durable systems and disposable units. Revenue on product sales to distributors is generally recognized at the time of shipment, which is when title and risk of loss have been transferred to the distributor and there are no other post-shipment obligations. Revenue is recognized based on contracted prices and invoices are either paid by check following the issuance of a purchase order or letter of credit, or they are paid by wire at the time of placing the order. Terms of distributor orders are generally Freight on Board (FOB) shipping point (Free Carrier (FCA) shipping point for international orders). Distributors do not have rights of return per their distribution agreement outside of our standard warranty. Our distributors typically have a limited time frame to notify us of any missing, damaged, defective or non-conforming products. For any such products, we shall either, at our option, replace the portion of defective or non-conforming product at no additional cost to the distributor or cancel the order and refund any portion of the price paid to us at that time for the sale in question. We have no intention of refunding or unwinding a prior sale and view any potential product non-conformity solely as a warranty issue.

We shipped product directly to certain distributors customers and recognized \$15.9 million, \$14.5 million and \$12.8 million in revenue, which represents 16%, 19% and 26% of our total revenues for the twelve months ended December 31, 2012, 2011 and 2010, respectively. With respect to other distributors which stock inventory of our product and fulfill orders from their inventory, we shipped product to these distributors and recognized

59

\$30.7 million, \$17.7 million and \$4.7 million in revenue from these arrangements, which represents 31%, 23% and 10% of our total revenues for the twelve months ended December 31, 2012, 2011 and 2010, respectively. We monitor shipments to, and on-hand inventory levels of, these distributors, and at December 31, 2012 these distributors had limited amounts of our product in their inventory.

From 2008 through 2012, we entered into collaborative license and development arrangements with strategic partners for the development and commercialization of products utilizing our technologies. The terms of these agreements obligate us to multiple deliverables (for example, license rights, provision of research and development services, and manufacture of clinical materials) in exchange for our right to receive various forms of consideration including non-refundable license fees, funding of research and development activities, payments based upon achievement of development milestones and royalties in the form of a designated percentage of product sales or profits. With the exception of royalties, these types of consideration are classified as development grant and other revenue in our consolidated statements of operations and are generally recognized over the service period except for substantive milestone payments, which are generally recognized when the milestone is achieved. In determining whether each milestone is substantive, we considered whether the consideration earned by achieving the milestone should (i) be commensurate with either (a) our performance to achieve the milestone or (b) the enhancement of value of the item delivered as a result of a specific outcome resulting from our performance to achieve the milestone, (ii) relate solely to past performance and (iii) be reasonable relative to all deliverables and payment terms in the arrangement. We recognize royalties in the period in which we obtain the royalty report, which is necessary to determine the amount of royalties we are entitled to receive.

Non-refundable license fees are recognized as revenue when we have a contractual right to receive such payment, the contract price is fixed or determinable, the collection of the resulting receivable is reasonably assured and we have no further performance obligations under the license agreement. Multiple element arrangements, such as license, development and other multiple element service arrangements are analyzed to determine how the arrangement consideration should be allocated among the separate units of accounting, or whether they must be accounted for as a single unit of accounting.

For transactions containing multiple element arrangements entered into or materially modified after January 1, 2010, we consider deliverables as separate units of accounting and recognize deliverables as revenue upon delivery only if (i) the deliverable has standalone value and (ii) if the arrangement includes a general right of return relative to the delivered item(s), delivery or performance of the undelivered item(s) is probable and substantially controlled by us. We allocate consideration to the separate units of accounting using the relative selling price method, in which allocation of consideration is based on vendor-specific objective evidence (VSOE) if available, third-party evidence (TPE), or if VSOE or TPE is not available, management s best estimate of a standalone selling price for elements.

For transactions containing multiple element arrangements entered into prior to January 1, 2010, we considered deliverables as separate units of accounting and recognized deliverables as revenue upon delivery only if (i) the deliverable had standalone value, (ii) if the arrangement included a general right of return relative to the delivered item(s), delivery or performance of the undelivered item(s) was probable and substantially controlled by us, and (iii) the fair value of the undelivered performance obligations could be determined. In those instances when objective and reliable evidence of fair value existed for the undelivered items but not for the delivered items, the residual method was used to allocate the arrangement consideration. Under the residual method, the amount of arrangement consideration allocated to the delivered items equaled the total arrangement consideration less the aggregate fair value of the undelivered items. If we were unable to establish standalone value for delivered items or when fair value of undelivered items had not been established, revenue was deferred until all elements were delivered and services had been performed, or until fair value could objectively be determined for any remaining undelivered elements.

We use judgment in estimating the value allocable to the deliverables in an agreement based on our estimate of the fair value or relative selling price attributable to the related deliverables. Arrangement consideration is

60

typically recognized as product revenue or development grant and other revenue. For arrangements that are accounted for as a single unit of accounting, total payments under the arrangement are recognized as revenue on a straight-line basis over the period we expect to complete our performance obligations. We review the estimated period of our performance obligations on a periodic basis and update the recognition period as appropriate. The cumulative amount of revenue earned is limited to the cumulative amount of payments received as of the period ending date.

If we cannot reasonably estimate when our performance obligation either ceases or becomes inconsequential, then revenue is deferred until we can reasonably estimate when the performance obligation ceases or becomes inconsequential. Revenue is then recognized over the remaining estimated period of performance. Deferred revenue amounts are classified as current liabilities to the extent that revenue is expected to be recognized within one year.

Significant management judgment is required in determining the level of effort required under an arrangement and the period over which we are expected to complete our performance obligations under an arrangement.

Share-Based Compensation

We measure and recognize compensation expense for all share-based payment awards made to employees, non-employee directors, and consultants including employee stock options, restricted stock, restricted stock units and employee stock purchases related to the Employee Stock Purchase Plan based on estimated fair values. Share-based compensation expense for the years ended December 31, 2012, 2011 and 2010 was \$18.4 million, \$13.5 million, and \$9.4 million, respectively. As of December 31, 2012, there was \$27.6 million of unrecognized compensation cost related to unvested options and restricted stock units that is expected to be recognized as a component of our operating expenses through 2016. We issued performance restricted stock units (the Performance Awards) in connection with our acquisition of SweetSpot. The performance targets for these Performance Awards are earnings before interest, taxes, depreciation and amortization (EBITDA) for fiscal years 2013 and 2014. We begin to recognize expense for the Performance Awards over the expected service period when it is probable that the EBITDA targets will be met. At December 31, 2012, we had \$1.3 million of unrecognized share-based compensation expense related to the Performance Awards. Compensation costs will be adjusted for future changes in estimated forfeitures.

We estimate the fair value of share-based payment awards on the date of grant using an option-pricing model. The value of the portion of the award that is ultimately expected to vest is recognized as expense over the requisite service periods as share-based compensation expense using the straight-line single option method in our consolidated statement of operations. We utilize the Black-Scholes option-pricing model as our method of valuation for stock options granted and we use the grant date fair value of our common stock for valuing restricted stock unit awards. Our determination of the fair value of share-based payment awards on the date of grant using an option-pricing model is affected by our stock price as well as assumptions regarding a number of highly complex and subjective variables. These variables include, but are not limited to, our expected stock price volatility over the term of the awards, and actual and projected employee stock option exercise behaviors. Although the fair value of employee stock options is determined using an option-pricing model, that value may not be indicative of the fair value observed in a willing buyer/willing seller market transaction.

Inventory

Inventory is valued at the lower of cost or market value. We make adjustments to reduce the cost of inventory to its net realizable value, if required, for estimated excess, obsolete and potential scrapped inventories. Factors influencing these adjustments include inventories on hand and on order compared to estimated future usage and sales for existing and new products, as well as judgments regarding quality control testing data, and assumptions about the likelihood of scrap and obsolescence. Once written down the adjustments are considered

61

permanent and are not reversed until the related inventory is sold or disposed. We utilize a standard cost system to track inventories on a part-by-part basis that approximates first in, first out. If necessary, adjustments are made to the standard materials, standard labor and standard overhead costs to approximate actual labor and actual overhead costs. We recorded charges of \$2.5 million for the twelve months ended December 31, 2012 related to the excess and obsolescence of hardware due to the approval and launch of our next generation G4 PLATINUM system.

Warranty Accrual

We accrue for estimated warranty costs at the time of shipment. We estimate warranty accruals by analyzing the timing, cost and amount of returned product. We evaluate assumptions and historical warranty experience on at least a quarterly basis to determine the continued appropriateness of such assumptions.

Bonus Accrual

For the 2012 bonus plan, the Compensation Committee authorized an amount of up to 100% of salary and wages for non sales employees to be awarded from the pool based on the weighted average achievement measured against certain objectives. As various targets were met, we incurred \$4.5 million in bonus compensation for the year ended December 31, 2012.

Income Taxes

In July 2006, the FASB issued authoritative guidance for accounting for uncertainty in income taxes, which prescribes a recognition threshold and measurement process for recording in the financial statements uncertain tax positions taken or expected to be taken in a tax return. Additionally, the authoritative guidance provides detail on the derecognition, classification, accounting in interim periods and disclosure requirements for uncertain tax positions. Only tax positions that meet the more likely than not recognition threshold at the effective date may be recognized upon adoption of the authoritative guidance.

We file income tax returns in the United States and in various state jurisdictions with varying statutes of limitations. Due to net operating losses incurred, our income tax returns from inception to date are subject to examination by taxing authorities. Our policy is to recognize interest expense and penalties related to income tax matters as a component of income tax expense. As of December 31, 2012, we had no interest or penalties accrued for uncertain tax positions.

Short-Term Marketable Securities

We have classified our short-term investments as available-for-sale and carry them at fair value with unrealized gains and losses, if any, reported as comprehensive loss. Realized gains and losses are calculated on the specific identification method and recorded as interest income. We do not intend to sell the investments and it is not more likely than not that we will be required to sell the investments before recovery of their amortized cost bases, which may be maturity.

Fair Value Measurements

We base the fair value of our Level 1 financial instruments that are in active markets using quoted market prices for identical instruments. Our Level 1 financial instruments include money market funds and certificates of deposit.

We obtain the fair value of our Level 2 financial instruments, which are not in active markets, from a primary professional pricing source using quoted market prices for identical or comparable instruments, rather than direct observations of quoted prices in active markets. Fair value obtained from this professional pricing

62

source can also be based on pricing models whereby all significant observable inputs, including maturity dates, issue dates, settlement date, benchmark yields, reported trades, broker-dealer quotes, issue spreads, benchmark securities, bids, offers or other market related data, are observable or can be derived from or corroborated by observable market data for substantially the full term of the asset.

We validate the quoted market prices provided by our primary pricing service by comparing the fair values of our Level 2 investment portfolio balance provided by our primary pricing service against the fair values of our Level 2 investment portfolio balance provided by our investment managers.

Certain contingent consideration liabilities are classified within Level 3 of the fair value hierarchy because they use unobservable inputs. For those liabilities, fair value is determined using a probability-weighted discounted cash flow model, the significant inputs which are not observable in the market.

The book values of cash equivalents, short-term marketable securities, accounts receivable and accounts payable approximate their respective fair values due to the short-term nature of these instruments.

Recent Accounting Pronouncements

In June 2011, the Financial Accounting Standards Board (FASB) issued authoritative guidance for the Presentation of Comprehensive Income. The issuance of the guidance is intended to improve the comparability, consistency and transparency of financial reporting and to increase the prominence of items reported in other comprehensive income. The guidance supersedes the presentation options in previous guidance and facilitates convergence of U.S. GAAP and International Financial Reporting Standards (IFRS) by eliminating the option to present components of other comprehensive income as part of the statement of changes in stockholders equity and requiring that all non-owner changes in stockholders equity be presented either in a single continuous statement of comprehensive income or in two separate but consecutive statements. The guidance is effective on a retrospective basis for fiscal years, and interim periods within those years, beginning after December 15, 2011. The retrospective application had only a presentation impact on our consolidated financial statements for the twelve months ended December 31, 2012.

In December 2011, the FASB issued authoritative guidance for the Deferral of the Effective Date for Amendments to the Presentation of Reclassifications of Items Out of Accumulated Other Comprehensive Income, which defers the requirement to present on the face of the financial statements the effects of reclassifications out of accumulated other comprehensive income on the components of net income and other comprehensive income for all periods presented. During the deferral, entities should continue to report reclassifications out of accumulated other comprehensive income consistent with the presentation requirements in effect prior to the issuance of the authoritative guidance for the Presentation of Comprehensive Income. The adoption of this guidance did not have a material impact on our financial statements.

ITEM 7A. QUANTITATIVE AND QUALITATIVE DISCLOSURES ABOUT MARKET RISK. Interest Rate Risk

The primary objective of our investment activities is to preserve our capital for the purpose of funding operations while at the same time maximizing the income we receive from our investments without significantly increasing risk. To achieve these objectives, our investment policy allows us to maintain a portfolio of cash equivalents and short-term investments in a variety of securities, including money market funds, U.S. Treasury debt and corporate debt securities. Due to the short-term nature of our investments, we believe that we have no material exposure to interest rate risk.

Foreign Currency Risk

To date we have recorded no product sales in other than U.S. dollars. We have only limited business transactions in foreign currencies. We do not currently engage in hedging or similar transactions to reduce our foreign currency risks. We believe we have no material exposure to risk from changes in foreign currency exchange rates at this time. We will continue to monitor and evaluate our internal processes relating to foreign currency exchange, including the potential use of hedging strategies.

ITEM 8. CONSOLIDATED FINANCIAL STATEMENTS AND SUPPLEMENTARY DATA.

The information required is set forth under Consolidated Statements of Operations, Consolidated Statements of Comprehensive Loss, Consolidated Statements of Stockholders Equity (Deficit), Consolidated Statements of Cash Flows and Notes to Consolidated Financial Statements on pages F-2 to F-31 of this annual report.

64

ITEM 9. CHANGES IN AND DISAGREEMENTS WITH ACCOUNTANTS ON ACCOUNTING AND FINANCIAL DISCLOSURE.

Not applicable.

ITEM 9A. CONTROLS AND PROCEDURES.

Disclosure Controls and Procedures

Regulations under the Securities Exchange Act of 1934 require public companies to maintain disclosure controls and procedures, which are defined to mean a company s controls and other procedures that are designed to ensure that information required to be disclosed in the reports that it files or submits under the Securities Exchange Act of 1934 is accumulated and timely communicated to management, including our Chief Executive Officer and Chief Financial Officer, recorded, processed, summarized, and reported within the time periods specified in the Securities and Exchange Commission s rules and forms. Our management, including our Chief Executive Officer and our Chief Financial Officer, conducted an evaluation as of the end of the period covered by this report of the effectiveness of our disclosure controls and procedures. Based on their evaluation, our Chief Executive Officer and our Chief Financial Officer concluded that our disclosure controls and procedures were effective as of December 31, 2012 for this purpose.

Changes in Internal Control over Financial Reporting

There were no changes in our internal control over financial reporting during our last fiscal quarter that have materially affected, or are reasonably likely to materially affect our internal control over financial reporting.

Management s Report on Internal Control over Financial Reporting

Our management is responsible for establishing and maintaining adequate internal control over financial reporting as defined in Rule 13a-15(f) under the Securities Exchange Act of 1934. Our internal control over financial reporting is designed to provide reasonable assurance to our management and Board of Directors regarding the preparation and fair presentation of published financial statements.

Our management, with the participation of the Chief Executive and Chief Financial Officers, assessed the effectiveness of our internal control over financial reporting as of December 31, 2012. In making this assessment, our management used the criteria set forth by the Committee of Sponsoring Organizations of the Treadway Commission (COSO) in Internal Control Integrated Framework. Based on this assessment, our management, with the participation of the Chief Executive and Chief Financial Officers, believes that, as of December 31, 2012, our internal control over financial reporting is effective based on those criteria. The effectiveness of our internal control over financial reporting as of December 31, 2012 has been audited by Ernst & Young LLP an independent Public Registered Accounting firm, as stated in their report which is included herein

The certifications of our Chief Executive Officer and Chief Financial Officer required under Section 302 of the Sarbanes-Oxley Act have been filed as Exhibits 31.01 and 31.02 to this report.

Because of its inherent limitations, internal control over financial reporting may not prevent or detect misstatements. Therefore, even those systems determined to be effective can provide only reasonable assurance with respect to financial statement preparation and presentation.

Limitation on Effectiveness of Controls

It should be noted that any system of controls, however well designed and operated, can provide only reasonable, and not absolute, assurance that the objectives of the system are met. The design of any control system is based, in part, upon the benefits of the control system relative to its costs. Control systems can be circumvented by the individual acts of some persons, by collusion of two or more people, or by management override of the control. In addition, over time, controls may become inadequate because of changes in conditions, or the degree of compliance with the policies or procedures may deteriorate. Because of these and other inherent limitations of control systems, there can be no assurance that any design will succeed in achieving its stated goals under all potential future conditions, regardless of how remote.

REPORT OF INDEPENDENT REGISTERED PUBLIC ACCOUNTING FIRM

The Board of Directors and Stockholders of DexCom, Inc.

We have audited DexCom, Inc. s internal control over financial reporting as of December 31, 2012, based on criteria established in Internal Control Integrated Framework issued by the Committee of Sponsoring Organizations of the Treadway Commission (the COSO criteria). DexCom, Inc. s management is responsible for maintaining effective internal control over financial reporting and for its assessment of the effectiveness of internal control over financial reporting included in the accompanying Management s Report on Internal Control over Financial Reporting. Our responsibility is to express an opinion on the company s internal control over financial reporting based on our audit.

We conducted our audit in accordance with the standards of the Public Company Accounting Oversight Board (United States). Those standards require that we plan and perform the audit to obtain reasonable assurance about whether effective internal control over financial reporting was maintained in all material respects. Our audit included obtaining an understanding of internal control over financial reporting, assessing the risk that a material weakness exists, testing and evaluating the design and operating effectiveness of internal control based on the assessed risk, and performing such other procedures as we considered necessary in the circumstances. We believe that our audit provides a reasonable basis for our opinion.

A company s internal control over financial reporting is a process designed to provide reasonable assurance regarding the reliability of financial reporting and the preparation of consolidated financial statements for external purposes in accordance with generally accepted accounting principles. A company s internal control over financial reporting includes those policies and procedures that (1) pertain to the maintenance of records that, in reasonable detail, accurately and fairly reflect the transactions and dispositions of the assets of the company; (2) provide reasonable assurance that transactions are recorded as necessary to permit preparation of consolidated financial statements in accordance with generally accepted accounting principles, and that receipts and expenditures of the company are being made only in accordance with authorizations of management and directors of the company; and (3) provide reasonable assurance regarding prevention or timely detection of unauthorized acquisition, use, or disposition of the company s assets that could have a material effect on the consolidated financial statements.

Because of its inherent limitations, internal control over financial reporting may not prevent or detect misstatements. Also, projections of any evaluation of effectiveness to future periods are subject to the risk that controls may become inadequate because of changes in conditions, or that the degree of compliance with the policies or procedures may deteriorate.

In our opinion, DexCom, Inc. maintained in all material respects effective internal control over financial reporting as of December 31, 2012 based on the COSO criteria.

We also have audited, in accordance with the standards of the Public Company Accounting Oversight Board (United States), the consolidated balance sheets of DexCom, Inc. as of December 31, 2012 and 2011, and the related consolidated statements of operations, comprehensive loss, stockholders equity (deficit), and cash flows for each of the three years in the period ended December 31, 2012 of DexCom, Inc. and our report dated February 21, 2013 expressed an unqualified opinion thereon.

/s/ Ernst & Young LLP

San Diego, California

February 21, 2013

ITEM 9B. OTHER INFORMATION.

None.

PART III

ITEM 10. DIRECTORS, EXECUTIVE OFFICERS AND CORPORATE GOVERNANCE

The information concerning our directors required by this Item is incorporated by reference to the section in our Proxy Statement entitled Proposal No. 1 Election of Directors.

The information concerning our executive officers required by this Item is incorporated by reference to the section in our Proxy Statement entitled Executive Officers.

The information concerning compliance with Section 16(a) of the Securities Exchange Act of 1934 required by this Item is incorporated by reference to the section in our Proxy Statement entitled Section 16(a) Beneficial Ownership Reporting Compliance.

We have adopted a written code of ethics for financial employees that applies to our principal executive officer, principal financial officer, principal accounting officer, controller and other employees of the finance department designated by our Chief Financial Officer. This code of ethics, titled the Code of Conduct and Ethics for Chief Executive Officer and Senior Finance Personnel, is publicly available on our Internet website at http://investor.shareholder.com/dexcom/governance.cfm. The information contained on our Internet website is not incorporated by reference into this Report on Form 10-K.

The information concerning the audit committee of the Board of Directors required by this Item is incorporated by reference to information set forth in the Proxy Statement.

The information concerning material changes to the procedures by which stockholders may recommend nominees to the Board of Directors required by this Item is incorporated by reference to information set forth in the Proxy Statement.

ITEM 11. EXECUTIVE COMPENSATION

The information required by this Item concerning executive compensation and our Compensation Committee is incorporated by reference to information set forth in the Proxy Statement.

ITEM 12. SECURITY OWNERSHIP OF CERTAIN BENEFICIAL OWNERS AND MANAGEMENT AND RELATED STOCKHOLDER MATTERS

The information required by this Item is incorporated by reference to information set forth in the Proxy Statement under the headings

Principal Stockholders and Stock Ownership by Management

and

Equity Compensation Plan Information.

ITEM 13. CERTAIN RELATIONSHIPS AND RELATED TRANSACTIONS, AND DIRECTOR INDEPENDENCE

The information required by this Item with respect to director independence is incorporated by reference to information set forth in the Proxy Statement.

The information concerning certain relationships and related transactions required by the Item is incorporated by reference to the section in our Proxy Statement entitled Certain Transactions.

ITEM 14. PRINCIPAL ACCOUNTANT FEES AND SERVICES

The information concerning principal accountant fees and services required by this Item is incorporated by reference to the section in our Proxy Statement entitled Ratification of Selection of Independent Registered Public Accounting Firm.

67

PART IV

ITEM 15. EXHIBITS, FINANCIAL STATEMENT SCHEDULES

- (a) The following documents are filed as part of this Annual Report:
 - 1. Financial Statements. The financial statements in Part II, Item 8 of this Annual Report are incorporated by reference.
 - 2. Financial Statement Schedules.

For the three fiscal years ended December 31, 2012 Schedule II Valuation and Qualifying Accounts, the financial statements in Part II, Item 8 of this Annual Report are incorporated by reference.

Schedules not listed above have been omitted because information required to be set forth therein is not applicable or is shown in the financial statements or notes thereto.

Incorporated by Reference

3. Exhibits.

			incorporated by	Keierence		
Exhibit Number	Exhibit Description	Form	File No.	Date of First Filing	Exhibit Number	Provided Herewith
3.01	Registrant s Restated Certificate of Incorporation.	S-1/A	333-122454	March 3, 2005	3.03	
3.02	Registrant s Amended and Restated Bylaws.	8-K	000-51222	March 23, 2011	99.01	
4.01	Form of Specimen Certificate for Registrant s common stock.	S-1/A	333-122454	March 24, 2005	4.01	
4.02	Second Amended and Restated Investors Rights Agreement, dated December 30, 2004.	S-1	333-122454	February 1, 2005	4.02	
4.03	Form of Rights Agreement, between DexCom, Inc. and American Stock Transfer & Trust Company, including the Certificate of Designations of Series A Junior Participating Preferred Stock, Summary of Stock Purchase Rights and Forms of Right Certificate attached thereto as Exhibit A, B and C, respectively.	S-1/A	000-51222	March 24, 2005	4.03	
10.01	Form of Indemnity Agreement between Registrant and each of its directors and executive officers.	S-1	333-122454	February 1, 2005	10.01	
10.02	1999 Stock Option Plan and related agreements.*	S-1	333-122454	February 1, 2005	10.02	
10.03	2005 Equity Incentive Plan and forms of stock option agreement and stock option exercise agreements.*	S-1/A	000-51222	March 24, 2005	10.03	
10.04	2005 Employee Stock Purchase Plan and form of subscription agreement.*	S-1/A	000-51222	March 24, 2005	10.04	

			Incorporated by			
Exhibit Number	Exhibit Description	Form	File No.	Date of First Filing	Exhibit Number	Provided Herewith
10.05	Agreement Regarding Terms of Sale dated May 23, 2003 between AMI Semiconductor, Inc. and DexCom, Inc.**	S-1/A	333-122454	April 5, 2005	10.10	
10.06	Offer letter between DexCom, Inc. and Jorge Valdes dated October 16, 2005.*	10-K	000-51222	February 27, 2006	10.14	
10.07	Office Lease Agreement, dated March 31, 2006, between DexCom, Inc. and Kilroy Realty, L.P.	8-K	000-51222	April 7, 2006	99.01	
10.08	Offer letter between DexCom, Inc. and Steven R. Pacelli dated April 10, 2006.*	8-K	000-51222	April 13, 2006	99.01	
10.09	Collaboration Agreement, dated November 10, 2008 between DexCom, Inc. and Edwards Lifesciences LLC.**	8-K/A	000-51222	January 28, 2009	10.1	
10.10	Amended and Restated Joint Development Agreement, dated January 12, 2009, between DexCom, Inc. and Animas Corporation.**	8-K/A	000-51222	January 28, 2009	10.1	
10.11	OUS Commercialization Agreement, dated January 12, 2009, between DexCom, Inc. and Animas Corporation.**	8-K/A	000-51222	January 28, 2009	10.2	
10.12	Form of Amended and Restated Executive Change of Control & Severance Agreement.*	10-K	000-51222	March 5, 2009	10.20	
10.13	Amended and Restated Offer Letter Agreement dated December 19, 2008 between DexCom, Inc. and Terrance H. Gregg.*	10-K	000-51222	March 5, 2009	10.21	
10.14	Letter Agreement, between Edwards Lifesciences LLC and DexCom, Inc., dated May 5, 2009.	10-Q	000-51222	August 3, 2009	10.22	
10.15	Non-Exclusive Distribution Agreement, between RGH Enterprises, Inc. and DexCom, Inc., dated April 30, 2008.**	10-Q	000-51222	August 3, 2009	10.23	
10.16	Letter of Amendment of the Amended and Restated Joint Development Agreement, between Animas Corporation and DexCom, Inc., dated July 30, 2009.**	10-Q	000-51222	November 4, 2009	10.24	

Exhibit Number	Exhibit Description	Form	Incorporated by	Date of First Filing	Exhibit Number	Provided Herewith
10.17	Amendment No. 1 to the Commercialization Agreements, between Animas Corporation and DexCom, Inc., dated July 30, 2009.**	10-Q	000-51222	November 4, 2009	10.25	
10.18	Amended and Restated Development, Manufacturing, Licensing and Supply Agreement, between DSM PTG, Inc. and DexCom, Inc., dated February 19, 2010.**	10-K	000-51222	March 9, 2010	10.25	
10.19	Form of Restricted Stock Unit Award Agreement.	10-Q	000-51222	May 5, 2010	10.26	
10.20	First Amendment to Office Lease between DexCom, Inc. and Kilroy Realty, L.P., dated August 18, 2010.	10-Q	000-51222	November 4, 2010	10.27	
10.21	2005 Equity Incentive Plan, as amended.*	10-Q	000-51222	May 3, 2011	10.25	
10.22	Amendment Number One to Non-Exclusive Distribution Agreement, between RGH Enterprises, Inc. and DexCom, Inc., dated March 29, 2011.**	10-Q/A	000-51222	July 1, 2011	10.26	
10.23	Amendment No. 2 to the OUS Commercialization Agreement, between Animas Corporation and DexCom, Inc., dated June 7, 2011.**	10-Q	000-51222	August 3, 2011	10.27	
10.24	Offer letter between DexCom, Inc. and Kevin Sayer dated May 3, 2011.*	10-Q	000-51222	August 3, 2011	10.28	
10.25	Research and Development Agreement, between Roche Diagnostics Operations, Inc. and DexCom, Inc. dated November 1, 2011.**	10-K	000-51222	February 23, 2012	10.26	
10.26	Loan and Security Agreement by and among Silicon Valley Bank, Oxford Finance LLC, DexCom, Inc. and SweetSpot Diabetes Care, Inc. dated November 1, 2012.					X
21.01	List of Subsidiaries.					X
23.01	Consent of Independent Registered Public Accounting Firm.					X
24.01	Power of Attorney. (See page 72 of this Form 10-K).					X

Incorporated by Reference

				Date of		
Exhibit Number	Exhibit Description	Form	File No.	First Filing	Exhibit Number	Provided Herewith
31.01	Certification of Chief Executive Officer Pursuant to Securities Exchange Act Rule 13a-14(a).					X
31.02	Certification of Chief Financial Officer Pursuant to Securities Exchange Act Rule 13a-14(a).					X
32.01	Certification of Chief Executive Officer Pursuant to 18 U.S.C. Section 1350 and Securities Exchange Act Rule 13a-14(b).***					X
32.02	Certification of Chief Financial Officer Pursuant to 18 U.S.C. Section 1350 and Securities Exchange Act Rule 13a-14(b).***					X
101.INS	XBRL Instance Document					
101.SCH	XBRL Taxonomy Extension Schema Document					
101.CAL	XBRL Taxonomy Extension Calculation Linkbase Document					
101.DEF	XBRL Taxonomy Extension Definition Linkbase Document					
101.LAB	XBRL Taxonomy Extension Label Linkbase Document					
101.PRE	XBRL Taxonomy Extension Presentation Linkbase Document					

^{*} Represents a management contract or compensatory plan.

^{**} Confidential treatment has been requested for certain portions of this document pursuant to an application for confidential treatment sent to the Securities and Exchange Commission. Such portions are omitted from this filing and were filed separately with the Securities and Exchange Commission.

^{***} This certification is not deemed filed for purposes of Section 18 of the Securities Exchange Act, or otherwise subject to the liability of that section. Such certification will not be deemed to be incorporated by reference into any filing under the Securities Act of 1933 or the Securities Exchange Act of 1934, except to the extent that DexCom specifically incorporates it by reference.

SIGNATURES

Pursuant to the requirements of Section 13 or 15(d) of the Securities Exchange Act of 1934, the registrant has duly caused this report to be signed on its behalf by the undersigned thereunto duly authorized.

DEXCOM, INC.

(Registrant)

Dated: February 21, 2013

By: /s/ Jess Roper

Jess Roper, Chief Financial Officer

POWER OF ATTORNEY

KNOW ALL PERSONS BY THESE PRESENTS, that each person whose signature appears below constitutes and appoints Terrance Gregg and Jess Roper, jointly and severally, his attorneys-in-fact, each with the power of substitution, for him in any and all capacities, to sign any amendments to this Report on Form 10-K and to file same, with exhibits thereto and other documents in connection therewith, with the Securities and Exchange Commission, hereby ratifying and confirming all that each of said attorneys-in-fact, or his substitutes, may do or cause to be done by virtue hereof.

Pursuant to the requirements of the Securities Exchange Act of 1934, this Report has been signed below by the following persons on behalf of the Registrant and in the capacities and dates indicated.

Signature	Title	Date
/s/ Terrance Gregg	Chief Executive Officer and Director	February 21, 2013
Terrance Gregg	(Principal Executive Officer)	
/s/ Kevin Sayer	President, Chief Operating Officer and Director	February 21, 2013
Kevin Sayer		
/s/ Jess Roper	Chief Financial Officer	February 21, 2013
Jess Roper	(Principal Financial and Accounting Officer)	
/s/ Jonathan Lord	Chairman of the Board of Directors	February 21, 2013
Jonathan Lord, M.D.		
/s/ Nicholas Augustinos	Director	February 21, 2013
Nicholas Augustinos		
/s/ Martin Doordan	Director	February 21, 2013
Martin Doordan		
/s/ Barbara Kahn	Director	February 21, 2013

Edgar Filing: DEXCOM INC - Form 10-K

Barbara Kahn

/s/ Jay Skyler Director February 21, 2013

Jay Skyler, M.D.

/s/ Eric Topol Director February 21, 2013

Eric Topol, M.D.

72

DEXCOM, INC.

INDEX TO CONSOLIDATED FINANCIAL STATEMENTS

Report of Independent Registered Public Accounting Firm	F-2
Consolidated Balance Sheets	F-3
Consolidated Statements of Operations	F-4
Consolidated Statements of Comprehensive Loss	F-5
Consolidated Statements of Stockholders Equity (Deficit)	F-6
Consolidated Statements of Cash Flows	F-7
Notes to Consolidated Financial Statements	F-8

F-1

REPORT OF INDEPENDENT REGISTERED PUBLIC ACCOUNTING FIRM

The Board of Directors and Stockholders of DexCom, Inc.

We have audited the accompanying consolidated balance sheets of DexCom, Inc. as of December 31, 2012 and 2011, and the related consolidated statements of operations, comprehensive loss, stockholders—equity (deficit), and cash flows for each of the three years in the period ended December 31, 2012. Our audits also included the financial statement schedule listed in the index at Item 15(a). These financial statements and schedule are the responsibility of the Company—s management. Our responsibility is to express an opinion on these financial statements and schedule based on our audits.

We conducted our audits in accordance with the standards of the Public Company Accounting Oversight Board (United States). Those standards require that we plan and perform the audit to obtain reasonable assurance about whether the financial statements are free of material misstatement. An audit also includes examining, on a test basis, evidence supporting the amounts and disclosures in the financial statements. An audit also includes, assessing the accounting principles used and significant estimates made by management, as well as evaluating the overall financial statement presentation. We believe that our audits provide a reasonable basis for our opinion.

In our opinion, the financial statements referred to above present fairly, in all material respects, the consolidated financial position of DexCom, Inc. at December 31, 2012 and 2011, and the results of its operations and its cash flows for each of the three years in the period ended December 31, 2012 in conformity with U.S. generally accepted accounting principles. Also, in our opinion, the related financial statement schedule, when considered in relation to the basic financial statements taken as a whole, presents fairly in all material respects the information set forth therein.

We have also audited, in accordance with the standards of the Public Company Accounting Oversight Board (United States), DexCom, Inc. s internal control over financial reporting as of December 31, 2012, based on criteria established in Internal Control-Integrated Framework issued by the Committee of Sponsoring Organizations of the Treadway Commission and our report dated February 21, 2013 expressed an unqualified opinion thereon.

/s/ Ernst & Young LLP

San Diego, California

February 21, 2013

F-2

DEXCOM, INC.

CONSOLIDATED BALANCE SHEETS

(In millions except par value data)

	As of Dec 2012	cember 31, 2011
Assets		
Current assets:		
Cash and cash equivalents	\$ 8.1	\$ 2.6
Short-term marketable securities, available-for-sale	40.6	79.4
Accounts receivable, net	19.5	12.5
Inventory	7.4	8.2
Prepaid and other current assets	2.0	1.8
Total current assets	77.6	104.5
Property and equipment, net	18.9	15.0
Restricted cash	1.0	0.9
Intangible assets, net	4.2	0.0
Goodwill	3.2	0.0
Other assets	1.1	0.1
		0.1
Total assets	\$ 106.0	\$ 120.5
Liabilities and stockholders equity		
Current liabilities:		
Accounts payable and accrued liabilities	\$ 8.7	\$ 6.3
Accrued payroll and related expenses	9.2	6.8
Current portion of long-term debt	0.2	0.0
Current portion of deferred revenue	1.4	1.6
Total current liabilities	19.5	14.7
Other liabilities	2.1	1.0
Long-term portion of deferred revenue	0.6	0.3
Long-term debt, net of current portion	6.8	0.0
Total liabilities	29.0	16.0
Commitments and contingencies (Note 4)		
Stockholders equity:		
Preferred stock, \$0.001 par value per share, 5.0 shares authorized; no shares issued and outstanding at December 31, 2012 and December 31, 2011, respectively.	0.0	0.0
Common stock, \$0.001 par value per share, 100.0 authorized; 69.7 and 69.5 shares issued and outstanding,	0.0	0.0
respectively, at December 31, 2012, and 67.8 and 67.5 shares issued and outstanding, respectively, at		
December 31, 2011	0.1	0.1
Additional paid-in capital	522.6	495.6
Accumulated other comprehensive loss	(0.1)	(0.1)
Accumulated deficit	(445.6)	(391.1)
Total stockholders equity	77.0	104.5
Total liabilities and stockholders equity	\$ 106.0	\$ 120.5

See accompanying notes.

F-3

DEXCOM, INC.

CONSOLIDATED STATEMENTS OF OPERATIONS

(In millions except per share data)

		Ended Decemb	,
	2012	2011	2010
Product revenue	\$ 93.0	\$ 65.9	\$ 40.2
Development grant and other revenue	6.9	10.4	8.4
Total revenue	99.9	76.3	48.6
Product cost of sales	48.3	36.6	26.1
Development and other cost of sales	5.0	3.8	4.1
Total cost of sales	53.3	40.4	30.2
Gross profit	46.6	35.9	18.4
Operating expenses			
Research and development	39.5	30.8	23.2
Selling, general and administrative	62.8	49.9	40.5
Total operating expenses	102.3	80.7	63.7
Operating loss	(55.7)	(44.8)	(45.3)
Interest and other income	0.1	0.1	0.1
Interest expense	(0.2)	0.0	(1.5)
Loss on debt extinguishment upon conversion of convertible debt	0.0	0.0	(8.5)
Loss before income taxes	(55.8)	(44.7)	(55.2)
Income tax expense (benefit)	(1.3)	0.0	0.0
	,		
Net loss	\$ (54.5)	\$ (44.7)	\$ (55.2)
Basic and diluted net loss per share attributable to common stockholders	\$ (0.79)	\$ (0.68)	\$ (0.97)
Shares used to compute basic and diluted net loss per share attributable to common stockholders	68.7	65.6	56.9
shares used to compute basic and united her loss per share attributable to common stockholders	00.7	05.0	30.9

See accompanying notes.

DEXCOM, INC.

CONSOLIDATED STATEMENTS OF COMPREHENSIVE LOSS

(In millions)

	Years I	Ended Decem	ber 31,
	2012	2011	2010
Net loss	\$ (54.5)	\$ (44.7)	\$ (55.2)
Unrealized gain (loss) on short-term available-for-sale marketable securities, net of tax	0.0	0.0	0.0
Foreign currency translation gain (loss), net of tax	0.0	(0.1)	0.0
Comprehensive loss	\$ (54.5)	\$ (44.8)	\$ (55.2)

See accompanying notes.

F-5

DEXCOM, INC.

CONSOLIDATED STATEMENTS OF STOCKHOLDERS EQUITY (DEFICIT)

(In millions except per share data)

	Comm	on stock	Additional paid-in	Accumulated other comprehensive income	Accumulated	Total stockholders equity
	Shares	Amount	capital	(loss)	deficit	(deficit)
Balance at December 31, 2009	46.1	\$ 0.1	\$ 272.7	\$ 0.0	\$ (291.2)	\$ (18.4)
Issuance of stock in follow-on offering in January 2010 at						
\$8.30 per share for cash, net of offering costs of \$0.4	4.0	0.0	33.0	0.0	0.0	33.0
Issuance of stock in follow-on offering in November 2010 at						
\$10.13 per share for cash, net of offering costs of \$0.2	3.3	0.0	33.0	0.0	0.0	33.0
Issuance of stock upon conversion of convertible debt	7.9	0.0	54.6	0.0	0.0	54.6
Issuance of common stock under equity incentive plans	0.6	0.0	3.7	0.0	0.0	3.7
Issuance of common stock for Employee Stock Purchase						
Plan	0.2	0.0	0.9	0.0	0.0	0.9
Share-based compensation for employee stock options and						
award grants	0.0	0.0	9.5	0.0	0.0	9.5
Net loss	0.0	0.0	0.0	0.0	(55.2)	(55.2)
Other comprehensive loss	0.0	0.0	0.0	(0.1)	0.0	(0.1)
Balance at December 31, 2010	62.1	0.1	407.4	(0.1)	(346.4)	61.0
Issuance of stock in follow-on offering in May 2011 at	02.1	0.1	.0,	(0.1)	(8.01.)	01.0
\$15.19 per share for cash, net of offering costs of \$0.2	4.7	0.0	71.2	0.0	0.0	71.2
Issuance of common stock under equity incentive plans	0.6	0.0	2.2	0.0	0.0	2.2
Issuance of common stock for Employee Stock Purchase	0.0	0.0	2.2	0.0	0.0	2.2
Plan	0.1	0.0	1.3	0.0	0.0	1.3
Share-based compensation for employee stock options and	011	0.0	1.0	0.0	0.0	1.0
award grants	0.0	0.0	13.5	0.0	0.0	13.5
Net loss	0.0	0.0	0.0	0.0	(44.7)	(44.7)
Other comprehensive loss	0.0	0.0	0.0	0.0	0.0	0.0
outer comprehensive room	0.0	0.0	0.0	0.0	0.0	0.0
Balance at December 31, 2011	67.5	0.1	495.6	(0.1)	(391.1)	104.5
Issuance of common stock under equity incentive plans	1.3	0.0	2.1	0.0	0.0	2.1
Issuance of common stock for Employee Stock Purchase	1.5	0.0	2.1	0.0	0.0	2.1
Plan	0.2	0.0	1.5	0.0	0.0	1.5
Issuance of common stock for SweetSpot acquisition and	0.2	0.0	1.5	0.0	0.0	1.3
milestone	0.5	0.0	5.0	0.0	0.0	5.0
Share-based compensation for employee stock options and	0.5	0.0	3.0	0.0	0.0	3.0
award grants	0.0	0.0	18.4	0.0	0.0	18.4
Net loss	0.0	0.0	0.0	0.0	(54.5)	(54.5)
Other comprehensive loss	0.0	0.0	0.0	0.0	0.0	0.0
Other comprehensive 1035	0.0	0.0	0.0	0.0	0.0	0.0
Balance at December 31, 2012	69.5	\$ 0.1	\$ 522.6	\$ (0.1)	\$ (445.6)	\$ 77.0

See accompanying notes.

DEXCOM, INC.

CONSOLIDATED STATEMENTS OF CASH FLOWS

(In millions)

	Years 2012	Ended Decemb	er 31, 2010
Operating activities			
Net loss	\$ (54.5)	\$ (44.7)	\$ (55.2)
Adjustments to reconcile net loss to cash used in operating activities:			
Depreciation and amortization	6.6	3.8	2.4
Share-based compensation	18.4	13.5	9.4
Accretion and amortization related to investments, net	0.8	0.9	0.7
Accretion of non-cash interest expense related to convertible notes	0.0	0.0	1.1
Loss on debt extinguishment upon conversion of convertible debt	0.0	0.0	8.5
Amortization of debt issuance costs	0.1	0.0	0.0
Release of valuation allowance against deferred tax assets	(1.3)	0.0	0.0
Change in fair value of contingent consideration	0.7	0.0	0.0
Loss on disposal of equipment	0.0	0.0	0.1
Changes in operating assets and liabilities:			
Accounts receivable	(7.0)	(5.9)	(3.2)
Inventory	0.7	(0.1)	(5.4)
Prepaid and other assets	(0.8)	1.2	1.3
Restricted cash	(0.1)	0.8	0.7
Accounts payable and accrued liabilities	0.3	1.0	(0.4)
Accrued payroll and related expenses	2.4	1.1	1.3
Deferred revenue	0.1	(1.6)	(4.2)
Deferred rent and other liabilities	0.5	(0.1)	0.2
Net cash used in operating activities Investing activities	(33.1)	(30.1)	(42.7)
Purchase of available-for-sale marketable securities	(66.4)	(102.7)	(73.4)
Proceeds from the maturity of available-for-sale marketable securities	104.3	64.3	54.7
Purchase of property and equipment	(9.5)	(8.0)	(6.9)
Net cash provided by (used in) investing activities	28.4	(46.4)	(25.6)
Financing activities		7.7	5 0.5
Net proceeds from issuance of common stock	3.6	74.7	70.5
Net proceeds from issuance of long-term debt	6.6	0.0	0.0
Repayment of equipment loan	0.0	(0.5)	(0.9)
Net cash provided by financing activities	10.2	74.2	69.6
Effect of exchange rate changes on cash and cash equivalents	0.0	0.0	0.0
Increase (decrease) in cash and cash equivalents	5.5	(2.3)	1.3
Cash and cash equivalents, beginning of year	2.6	4.9	3.6
,			
Cash and cash equivalents, ending of year	\$ 8.1	\$ 2.6	\$ 4.9
Supplemental disclosure of cash flow information:			
Cash paid during the year for interest	\$ 0.0	\$ 0.0	\$ 0.4

Edgar Filing: DEXCOM INC - Form 10-K

Non-cash investing and financing transactions:

Conversion of convertible notes to common stock \$ 0.0 \$ 46.3

See accompanying notes.

F-7

DEXCOM, INC.

NOTES TO CONSOLIDATED FINANCIAL STATEMENTS

December 31, 2012

1. Organization and Summary of Significant Accounting Policies

Organization and Business

DexCom, Inc. is a medical device company focused on the design, development and commercialization of continuous glucose monitoring systems for ambulatory use by people with diabetes and by healthcare providers in the hospital for the treatment of patients with and without diabetes. Unless the context requires otherwise, the terms we, us, our, the company, or DexCom refer to DexCom, Inc. and its subsidiaries.

Basis of Presentation

We have incurred operating losses since our inception and have an accumulated deficit of \$445.6 million at December 31, 2012. As of December 31, 2012, we had available cash, cash equivalents and short-term investments totaling \$48.7 million, excluding \$1.0 million of restricted cash, and we had working capital of \$58.1 million. Our ability to transition to attaining profitable operations is dependent upon achieving a level of revenues adequate to support our cost structure. If events or circumstances occur such that we do not meet our operating plan as expected, we may be required to reduce planned increases in compensation related expenses or other operating expenses which could have an adverse impact on our ability to achieve our intended business objectives. We believe our working capital resources will be sufficient to fund our operations through at least December 31, 2013.

Principles of Consolidation

The consolidated financial statements include the accounts of DexCom and our wholly owned subsidiaries, as listed in exhibit 21.01. All significant intercompany balances and transactions have been eliminated in consolidation.

Segment Reporting

An operating segment is identified as a component of a business that has discrete financial information available, and one that the chief operating decision maker must decide the level of resource allocation directed to the segment. In addition, the guidance for segment reporting indicates certain quantitative thresholds. The operations of SweetSpot, our subsidiary, are currently not material in regards to segment reporting, but may become material in the future. We currently consider our operations to be, and manage our business as, one operating segment.

Use of Estimates

The preparation of consolidated financial statements in conformity with U.S. GAAP requires us to make estimates and assumptions that affect the amounts reported in the consolidated financial statements and accompanying notes. Actual results could differ from these estimates. Significant estimates include excess or obsolete inventories, valuation of inventory, warranty accruals, employee bonus, clinical study expenses, allowances for returned product, allowance for bad debt, deferral period for recognizing revenue on future performance obligations, accounting for the SweetSpot acquisition including contingent consideration, and share-based compensation expense. Excess and obsolete inventories are estimated by identifying the amount of on hand and on order materials compared to expected future sales, taking into account clinical trial and development usage along with new product introductions. Employee bonus estimates are based, in part, on the 2012 bonus plan s authorized target bonus amounts to be awarded from the bonus pool based on the weighted average achievement of certain objectives. Clinical trial expenses are accrued based on estimates of progress under

related contracts and include initial set up costs as well as ongoing monitoring over multiple sites in the U.S. and abroad. An allowance for refunds for returned products is determined by analyzing the timing and amounts of past refund activity and considering the impact of newly introduced products.

Cash and Cash Equivalents

We invest our excess cash in bank deposits, money market accounts, and debt securities. We consider all highly liquid investments with a maturity of 90 days or less at the time of purchase to be cash equivalents.

Short-Term Marketable Securities

We have classified our short-term investments as available-for-sale and carry them at fair value with unrealized gains and losses, if any, reported as a separate component of stockholders equity and included in comprehensive loss. Realized gains and losses are calculated on the specific identification method and recorded as interest income.

Accounts Receivable

We grant credit to various customers in the normal course of business. We maintain an allowance for doubtful accounts for potential credit losses. Uncollectible accounts are written-off against the allowance after appropriate collection efforts have been exhausted and when it is deemed that a customer account is uncollectible. Generally, receivable balances greater than one year past due are deemed uncollectable.

Fair Value of Financial Instruments

Financial instruments, including cash and cash equivalents, prepaid expenses, accounts payable and accrued liabilities, are carried at cost, which we believe approximates fair value given their short-term nature.

Letters of Credit

At December 31, 2012 and 2011, we had irrevocable letters of credit outstanding with a commercial bank for approximately \$0.7 million and \$0.7 million, respectively, securing our facility leases. The letters of credit are secured by cash equivalents and an equal amount of restricted cash has been separately disclosed in the accompanying consolidated balance sheets.

Concentration of Credit Risk

Financial instruments which potentially subject us to concentrations of credit risk consist primarily of cash, cash equivalents, short-term investment securities, and accounts receivable. We limit our exposure to credit loss by placing our cash with high credit quality financial institutions. We have established guidelines relative to diversification of our cash and investment securities and their maturities that are intended to secure safety and liquidity. These guidelines are periodically reviewed and modified to take advantage of trends in yields and interest rates and changes in our operations and financial position. The following table summarizes customers who accounted for 10% or more of net accounts receivable:

	Decem	December 31,	
	2012	2011	
Customer A	20%	20%	
Customer B	12%	10%	
Customer C	3%	10%	

F-9

Property and Equipment

Property and equipment is stated at cost and depreciated over the estimated useful lives of the assets, generally three years for computer equipment, four years for machinery and equipment, and five years for furniture and fixtures, using the straight-line method. Leasehold improvements are stated at cost and amortized over the shorter of the estimated useful lives of the assets or the lease term.

Impairment of Long-Lived Assets

We will record impairment losses on long-lived assets used in operations when events and circumstances indicate that assets might be impaired and the undiscounted cash flows estimated to be generated by those assets are less than the carrying amount of those assets. We have not experienced any material impairment losses on assets used in operations.

Share-Based Compensation

We measure and recognize compensation expense for all share-based payment awards made to employees, non-employee directors, and consultants including employee stock options, restricted stock, restricted stock units and employee stock purchases related to the Employee Stock Purchase Plan based on estimated fair values. Share-based compensation expense recognized for the years ended December 31, 2012, 2011 and 2010 was \$18.4 million, \$13.5 million and \$9.4 million, respectively. As of December 31, 2012, there was \$27.6 million of unrecognized compensation cost related to unvested options and restricted stock units that is expected to be recognized as a component of our operating expenses through 2016. We issued performance restricted stock units (the Performance Awards) in connection with our acquisition of SweetSpot. The performance targets for these Performance Awards are earnings before interest, taxes, depreciation and amortization (EBITDA) for fiscal years 2013 and 2014. We begin to recognize expense for the Performance Awards over the expected service period when it is probable that the EBITDA targets will be met. At December 31, 2012, we had \$1.3 million of unrecognized share-based compensation related to the Performance Awards.

We estimate the fair value of share-based payment awards on the date of grant using an option-pricing model. The value of the portion of the award that is ultimately expected to vest is recognized as expense over the requisite service periods as share-based compensation expense using the straight-line single-option method in our consolidated statement of operations. As share-based compensation expense recognized in the consolidated statement of operations during fiscal 2012, 2011, and 2010 is based on awards ultimately expected to vest, it has been reduced for estimated forfeitures. Forfeitures are estimated at the time of grant and revised, if necessary, in subsequent periods if actual forfeitures differ from those estimates.

We utilize the Black-Scholes option-pricing model as our method of valuation for stock options granted and we use the grant date fair value of our common stock for valuing restricted stock unit awards. Our determination of the fair value of share-based payment awards on the date of grant using an option-pricing model is affected by our stock price as well as assumptions regarding a number of highly complex and subjective variables. These variables include, but are not limited to, our expected stock price volatility over the term of the awards, and actual and projected employee stock option exercise behaviors.

Revenue Recognition

We sell our durable systems and disposable units through a direct sales force in the United States and through distribution arrangements in the United States, Israel, New Zealand and in portions of Europe. Components are individually priced and can be purchased separately or together. We receive payment directly from customers who use our products, as well as from distributors, organizations and third-party payors. Our durable system includes a reusable transmitter, a receiver, a power cord, data management software and a USB

F-10

cable. Disposable sensors for use with the durable system are sold separately in packages of four. The initial durable system price is not dependent upon the purchase of any amount of disposable sensors.

Revenue is recognized when persuasive evidence of an arrangement exists, delivery has occurred or services have been rendered, the price is fixed or determinable, and collectability is reasonably assured. Revenue on product sales is generally recognized upon shipment, which is when title and the risk of loss have been transferred to the customer and there are no other post shipment obligations. With respect to customers who directly pay for products, the products are generally paid for at the time of shipment using a customer s credit card and do not include customer acceptance provisions. We recognize revenue from contracted insurance payors based on the contracted rate. For non-contracted insurance payors, we obtain prior authorization from the payor and recognize revenue based on the estimated collectible amount and historical experience. We also receive a prescription or statement of medical necessity and, for insurance reimbursement customers, an assignment of benefits prior to shipment.

We provide a 30-day money back guarantee program whereby customers who purchase a durable system and a package of four disposable sensors may return the durable system for any reason within thirty days of purchase and receive a full refund of their purchase price. We maintained a reserve balance of \$29,000 and \$32,000 relating to this program at December 31, 2012 and 2011, respectively. We accrue for estimated returns, refunds and rebates by reducing revenues and establishing a liability account at the time of shipment based on historical experience.

We have entered into distribution agreements with Edgepark and other distributors that allow the distributors to sell our durable systems and disposable units. Revenue on product sales to distributors is generally recognized at the time of shipment, which is when title and risk of loss have been transferred to the distributor and there are no other post-shipment obligations. Revenue is recognized based on contracted prices and invoices are either paid by check following the issuance of a purchase order or letter of credit, or they are paid by wire at the time of placing the order. Terms of distributor orders are generally FOB shipping point (FCA shipping point for international orders). Distributors do not have rights of return per their distribution agreement outside of our standard warranty. The distributors typically have a limited timeframe to notify us of any missing, damaged, defective or non-conforming products. For any such products, we shall either, at our option, replace the portion of defective or non-conforming product at no additional cost to the distributor or cancel the order and refund any portion of the price paid to us at that time for the sale in question.

We shipped product directly to certain distributors customers and recognized \$15.9 million, \$14.5 million and \$12.8 million in revenue, which represents 16%, 19% and 26% of our total revenues for the twelve months ended December 31, 2012, 2011 and 2010, respectively. With respect to other distributors which stock inventory of our product and fulfill orders from their inventory, we shipped product to these distributors and recognized \$30.7 million, \$17.7 million and \$4.7 million in revenue from these arrangements, which represents 31%, 23% and 10% of our total revenues for the twelve months ended December 31, 2012, 2011 and 2010, respectively. We monitor shipments to, and on-hand inventory levels of, these distributors, and at December 31, 2012 these distributors had limited amounts of our product in their inventory.

One of our distributors, Edgepark, accounted for \$14.8 million, \$15.5 million and \$9.6 million in revenue, which represents 15%, 20% and 20% of our total revenues for the twelve months ended December 31, 2012, 2011 and 2010, respectively.

We have collaborative license and development arrangements with strategic partners for the development and commercialization of products utilizing our technologies. The terms of these agreements typically include multiple deliverables by us (for example, license rights, provision of research and development services and manufacture of clinical materials) in exchange for consideration to us of some combination of non-refundable license fees, funding of research and development activities, payments based upon achievement of clinical development milestones and royalties in the form of a designated percentage of product sales or profits. With the

F-11

exception of royalties, these types of consideration are classified as development grant and other revenue in our consolidated statements of operations and are generally recognized over the service period except for substantive milestone payments, which are generally recognized when the milestone is achieved. In determining whether each milestone is substantive, we considered whether the consideration earned by achieving the milestone should (i) be commensurate with either (a) our performance to achieve the milestone or (b) the enhancement of value of the item delivered as a result of a specific outcome resulting from our performance to achieve the milestone, (ii) relate solely to past performance and (iii) be reasonable relative to all deliverables and payment terms in the arrangement. We recognize royalties in the period in which we obtain the royalty report, which is necessary to determine the amount of royalties we are entitled to receive.

Non-refundable license fees are recognized as revenue when we have a contractual right to receive such payment, the contract price is fixed or determinable, the collection of the resulting receivable is reasonably assured and we have no further performance obligations under the license agreement. Multiple element arrangements, such as license, development and other multiple element service arrangements, are analyzed to determine how the arrangement consideration should be allocated among the separate units of accounting, or whether they must be accounted for as a single unit of accounting.

For transactions containing multiple element arrangements entered into or materially modified after January 1, 2010, we consider deliverables as separate units of accounting and recognize deliverables as revenue upon delivery only if (i) the deliverable has standalone value and (ii) if the arrangement includes a general right of return relative to the delivered item(s), delivery or performance of the undelivered item(s) is probable and substantially controlled by us. We allocate consideration to the separate units of accounting using the relative selling price method, in which allocation of consideration is based on vendor-specific objective evidence (VSOE) if available, third-party evidence (TPE), or if VSOE and TPE are not available, management s best estimate of a standalone selling price for elements.

For transactions containing multiple element arrangements entered into prior to January 1, 2010, we considered deliverables as separate units of accounting and recognized deliverables as revenue upon delivery only if (i) the deliverable had standalone value, (ii) if the arrangement included a general right of return relative to the delivered item(s), delivery or performance of the undelivered item(s) was probable and substantially controlled by us, and (iii) the fair value of the undelivered performance obligations could be determined. In those instances when objective and reliable evidence of fair value existed for the undelivered items but not for the delivered items, the residual method was used to allocate the arrangement consideration. Under the residual method, the amount of arrangement consideration allocated to the delivered items equaled the total arrangement consideration less the aggregate fair value of the undelivered items. If we were unable to establish standalone value for delivered items or when fair value of undelivered items had not been established, revenue was deferred until all elements were delivered and services had been performed, or until fair value could objectively be determined for any remaining undelivered elements.

We use judgment in estimating the value allocable to the deliverables in an agreement based on our estimate of the fair value or relative selling price attributable to the related deliverables. Arrangement consideration is typically recognized as product revenue or development grant and other revenue. For arrangements that are accounted for as a single unit of accounting, total payments under the arrangement are recognized as revenue on a straight-line basis over the period we expect to complete our performance obligations. We review the estimated period of our performance obligations on a periodic basis and update the recognition period as appropriate. The cumulative amount of revenue earned is limited to the cumulative amount of payments received as of the period ending date.

If we cannot reasonably estimate when our performance obligation either ceases or becomes inconsequential, then revenue is deferred until we can reasonably estimate when the performance obligation ceases or becomes inconsequential. Revenue is then recognized over the remaining estimated period of performance. Deferred revenue amounts are classified as current liabilities to the extent that revenue is expected to be recognized within one year.

F-12

Edgar Filing: DEXCOM INC - Form 10-K

Table of Contents

Significant management judgment is required in determining the level of effort required under an arrangement and the period over which we are expected to complete our performance obligations under an arrangement.

Warranty Accrual

Estimated warranty costs are recorded at the time of shipment. We estimate future warranty costs by analyzing the timing, cost and amount of returned product. Assumptions and historical warranty experience are evaluated on at least a quarterly basis to determine the continued appropriateness of such assumptions.

Research and Development

All costs of research and development are expensed as incurred. Research and development expenses primarily include salaries, bonus and payroll related costs, overhead, part components, share-based compensation, and fees paid to consultants.

Foreign Currency

The consolidated financial statements of our non-U.S. subsidiary, whose functional currency is the Swedish Krona, are translated into U.S. dollars for financial reporting purposes. Assets and liabilities are translated at period-end exchange rates, and expense transactions are translated at average exchange rates for the period. Cumulative translation adjustments are recognized as part of comprehensive income and are included in accumulated other comprehensive income in the consolidated balance sheet. Gains and losses on transactions denominated in other than the functional currency are reflected in operations. Operations in foreign currencies were not material for each of years ended December 31, 2012, 2011 and 2010.

Comprehensive Loss

We report all components of comprehensive loss, including net loss, in the consolidated financial statements in the period in which they are recognized. Comprehensive loss is defined as the change in equity during a period from transactions and other events and circumstances from non-owner sources. Net loss and other comprehensive loss, including unrealized gains and losses on investments and foreign currency translation adjustments, shall be reported, net of their related tax effect, to arrive at comprehensive loss.

Inventory

Inventory is valued at the lower of cost or market value. We make adjustments to reduce the cost of inventory to its net realizable value, if required, for estimated excess, obsolete and potential scrapped inventories. Factors influencing these adjustments include inventories on hand and on order compared to estimated future usage and sales for existing and new products, as well as judgments regarding quality control testing data, and assumptions about the likelihood of scrap and obsolescence. Once written down the adjustments are considered permanent and are not reversed until the related inventory is sold or disposed. We utilize a standard cost system to track inventories on a part-by-part basis that approximates first in, first out. If necessary, adjustments are made to the standard materials, standard labor and standard overhead costs to approximate actual labor and actual overhead costs. We recorded charges of \$2.5 million for the twelve months ended December 31, 2012 related to the excess and obsolescence of hardware due to the approval and launch of our next generation system.

Deferred Rent

Rent expense is recorded on a straight-line basis over the term of the lease. The difference between rent expense accrued and amounts paid under the lease agreement is recorded as deferred rent in the accompanying consolidated balance sheets.

F-13

Income Taxes

In July 2006, the FASB issued authoritative guidance for accounting for uncertainty in income taxes, which prescribes a recognition threshold and measurement process for recording in the consolidated financial statements uncertain tax positions taken or expected to be taken in a tax return. Additionally, the accounting standard provides guidance on the derecognition, classification, accounting in interim periods and disclosure requirements for uncertain tax positions.

We file income tax returns in the United States and in various state jurisdictions with varying statutes of limitations. Due to net operating losses incurred, our income tax returns from inception to date are subject to examination by taxing authorities. Our policy is to recognize interest expense and penalties related to income tax matters as a component of income tax expense. As of December 31, 2012, we had no interest or penalties accrued for uncertain tax positions.

Fair Value Measurements

The fair value hierarchy is based on three levels of inputs, of which the first two are considered observable and the last unobservable, that may be used to measure fair value and include the following:

Level 1 Quoted prices in active markets for identical assets or liabilities.

Level 2 Inputs other than Level 1 that are observable, either directly or indirectly, such as quoted prices for similar assets or liabilities; quoted prices in markets that are not active; or other inputs that are observable or can be corroborated by observable market data for substantially the full term of the assets or liabilities.

Level 3 Unobservable inputs that are supported by little or no market activity and that are significant to the fair value of the assets or liabilities.

We base the fair value of our Level 1 financial instruments that are in active markets using quoted market prices for identical instruments. Our Level 1 financial instruments include money market funds and certificates of deposit.

We obtain the fair value of our Level 2 financial instruments, which are not in active markets, from a primary professional pricing source using quoted market prices for identical or comparable instruments, rather than direct observations of quoted prices in active markets. Fair value obtained from this professional pricing source can also be based on pricing models whereby all significant inputs, including maturity dates, issue dates, settlement date, benchmark yields, reported trades, broker-dealer quotes, issue spreads, benchmark securities, bids, offers or other market related data, are observable or can be derived from or corroborated by observable market data for substantially the full term of the asset.

We validate the quoted market prices provided by our primary pricing service by comparing the fair values of our Level 2 investment portfolio balance provided by our primary pricing service against the fair values of our Level 2 investment portfolio balance provided by our investment managers.

Certain contingent consideration liabilities are classified within Level 3 of the fair value hierarchy because they use unobservable inputs. For those liabilities, fair value is determined using a probability-weighted discounted cash flow model, the significant inputs which are not observable in the market.

F-14

The following table represents our fair value hierarchy for our financial assets (cash equivalents and marketable securities) and liabilities measured at fair value on a recurring basis as of December 31, 2012 (in millions):

	Fair Value Measurements Using			
	Level 1	Level 2	Level 3	Total
Marketable securities, available for sale				
U.S. government agencies	0.0	\$ 31.8	0.0	\$ 31.8
Commercial paper	0.0	\$ 0.8	0.0	\$ 0.8
Corporate debt	0.0	\$ 8.0	0.0	\$ 8.0
Total marketable securities, available for sale	0.0	\$ 40.6	0.0	\$ 40.6
Restricted cash	\$ 1.0	0.0	0.0	\$ 1.0
Contingent consideration	0.0	0.0	\$ 1.7	\$ 1.7

The following table represents our fair value hierarchy for our financial assets (cash equivalents and marketable securities) measured at fair value on a recurring basis as of December 31, 2011 (in millions):

	Fair Value Measurements Using			
	Level 1	Level 2	Level 3	Total
Marketable securities, available for sale				
U.S. government agencies	0.0	\$ 61.9	0.0	\$61.9
Commercial paper	0.0	\$ 7.5	0.0	\$ 7.5
Corporate debt	0.0	\$ 10.0	0.0	\$ 10.0
Total marketable securities, available for sale	0.0	\$ 79.4	0.0	\$ 79.4
Restricted cash	\$ 0.9	0.0	0.0	\$ 0.9

The book values of cash equivalents, short-term marketable securities, accounts receivable and accounts payable approximate their respective fair values due to the short-term nature of these instruments.

Contingent Consideration Liability

In connection with the acquisition of SweetSpot, at the closing of the acquisition, we agreed to issue up to an additional 357,176 shares of our common stock upon the achievement of certain specified milestones, which are classified as contingent consideration. The fair value of the contingent consideration at the closing of \$2.2 million was determined using a probability-weighted discounted cash flow model, the significant inputs of which are not observable in the market. The key assumptions in applying this approach were the interest rate and the probabilities and timing assigned to the milestones being achieved. During the twelve months ended December 31, 2012, approximately \$1.1 million related to the contingent consideration was earned and paid through the issuance of 89,296 shares of our common stock, with up to 267,880 shares of our common stock that may still be issued upon the achievement of remaining performance milestones. Changes in fair value are recorded in the statement of operations as research and development expense since the milestones are related to development activities.

The following table sets forth the change in the estimated fair value for the Company s liabilities measured on a recurring basis using significant unobservable inputs (Level 3) (in millions):

	Dece 3	Ended mber 31,)12
Fair value measurement at the beginning of period	\$	0.0
Contingent consideration recorded upon acquisition		2.2
Changes in fair value measurement included in operating expenses		0.6
Contingent consideration settled		(1.1)
Fair value measurement at end of period	\$	1.7

Impairment of Goodwill and Intangible Assets

We test goodwill and intangible assets with indefinite lives for impairment on an annual basis. Also, between annual tests we test for impairment if events and circumstances indicate it is more likely than not that the fair value is less than the carrying value. Events that would indicate impairment and trigger an interim impairment assessment include, but are not limited to, current economic and market conditions, including a decline in market capitalization, a significant adverse change in legal factors, business climate or operational performance of the business and an adverse action or assessment by a regulator.

Recent Accounting Pronouncements

In June 2011, the Financial Accounting Standards Board (FASB) issued authoritative guidance for the Presentation of Comprehensive Income. The issuance of the guidance is intended to improve the comparability, consistency and transparency of financial reporting and to increase the prominence of items reported in other comprehensive income. The guidance supersedes the presentation options in previous guidance and facilitates convergence of U.S. GAAP and International Financial Reporting Standards (IFRS) by eliminating the option to present components of other comprehensive income as part of the statement of changes in stockholders equity and requiring that all non-owner changes in stockholders equity be presented either in a single continuous statement of comprehensive income or in two separate but consecutive statements. The guidance is effective on a retrospective basis for fiscal years, and interim periods within those years, beginning after December 15, 2011. The retrospective application had only a presentation impact on our consolidated financial statements for the twelve months ended December 31, 2012.

In December 2011, the FASB issued authoritative guidance for the Deferral of the Effective Date for Amendments to the Presentation of Reclassifications of Items Out of Accumulated Other Comprehensive Income, which defers the requirement to present on the face of the financial statements the effects of reclassifications out of accumulated other comprehensive income on the components of net income and other comprehensive income for all periods presented. During the deferral, entities should continue to report reclassifications out of accumulated other comprehensive income consistent with the presentation requirements in effect prior to the issuance of the authoritative guidance for the Presentation of Comprehensive Income. The adoption of this guidance did not have a material impact on our financial statements.

2. Net Loss Per Common Share

Basic net loss per share attributable to common stockholders is calculated by dividing the net loss attributable to common stockholders by the weighted-average number of common shares outstanding for the period, without consideration for common stock equivalents. Diluted net loss per share attributable to common stockholders is computed by dividing the net loss attributable to common stockholders by the weighted-average number of common share equivalents outstanding for the period determined using the treasury-stock method. For

F-16

purposes of this calculation, options and unvested restricted stock units are considered to be common stock equivalents and are only included in the calculation of diluted net loss per share when their effect is dilutive.

Historical outstanding anti-dilutive securities not included in diluted net loss per share attributable to common stockholders calculation (in millions):

	De	December 31,	
	2012	2011	2010
Options outstanding to purchase common stock	7.4	7.8	8.4
Unvested restricted stock units	3.0	1.9	0.5
Total	10.4	9.7	8.9

3. Financial Statement Details (in millions)

Short-Term Marketable Securities, Available for Sale

As of December 31, 2012, we had no investments that were in significant unrealized loss position. Short-term investment securities, consisting solely of debt securities with contractual maturities of less than one year, were as follows:

	December 31, 2012			
		Gross	Gross	Estimated
	Amortized	Unrealized	Unrealized	Market
	Cost	Gains	Losses	Value
U.S. government agencies	\$ 31.8	\$ 0.0	\$ 0.0	\$ 31.8
Commercial paper	0.8	0.0	0.0	0.8
Corporate debt	8.0	0.0	0.0	8.0
Total	\$ 40.6	\$ 0.0	\$ 0.0	\$ 40.6

	December 31, 2011			
		Gross	Gross	Estimated
	Amortized	Unrealized	Unrealized	Market
	Cost	Gains	Losses	Value
U.S. government agencies	\$ 61.9	\$ 0.0	\$ 0.0	\$ 61.9
Commercial paper	7.5	0.0	0.0	7.5
Corporate debt	10.0	0.0	0.0	10.0
Total	\$ 79.4	\$ 0.0	\$ 0.0	\$ 79.4

Accounts Receivable

	Decen	nber 31,
	2012	2011
Accounts receivable	\$ 20.7	\$ 13.2
Less allowance for doubtful accounts, sales returns and discounts	(1.2)	(0.7)

F-17

Inventory

	Decer	December 31,	
	2012	2011	
Raw materials	\$ 2.5	\$ 4.6	
Work in process	0.4	0.6	
Finished goods	4.5	3.0	
Total	\$ 7.4	\$ 8.2	

Property and Equipment

	December 31,	
	2012	2011
Furniture and fixtures	\$ 2.5	\$ 2.4
Computer equipment	12.0	9.2
Machinery and equipment	16.2	12.9
Leasehold improvements	9.3	7.0
Total	40.0	31.5
Accumulated depreciation and amortization	(21.1)	(16.5)
Property and equipment, net	\$ 18.9	\$ 15.0

Depreciation and amortization expense related to property and equipment for the years ended December 31, 2012, 2011, and 2010 was \$6.1 million, \$3.8 million, and \$2.4 million, respectively.

Goodwill and Intangible Assets

Goodwill and intangible assets as of December 31, 2012 consisted of the following (in millions, except months):

	Weighted-Average Amortization Period (in months)	Gross Amount	Accumulated Amortization	Intangibl	e Assets, net
Intangible assets subject to amortization					
Developed technology	109	\$ 3.2	\$ (0.3)	\$	2.9
Customer-related intangible	70	0.6	(0.1)		0.5
Covenants not-to-compete	70	0.6	(0.1)		0.5
Total		\$ 4.4	\$ (0.5)	\$	3.9
Intangible assets not subject to amortization					
In-process research and development					0.2
Trademarks and trade names					0.1
Goodwill					3.2
Total				\$	3.5

Edgar Filing: DEXCOM INC - Form 10-K

Total expense related to amortization of intangible assets was \$0.5 million for the year ended December 31, 2012, compared to none for each of the same periods in 2011 and 2010.

F-18

The following table sets forth the total future amortization expense related to intangible assets subject to amortization as of December 31, 2012:

Fiscal Year Ending	
2013	\$ 0.6
2014	0.6
2015	0.6
2016	0.5
2017	0.5
Thereafter through 2021	1.1
Total	\$ 3.9

Accounts Payable and Accrued Liabilities

	Decen	nber 31,
	2012	2011
Accounts payable trade	\$ 3.9	\$ 2.8
Accrued tax, audit, and legal fees	0.7	0.7
Clinical trials	0.1	0.2
Accrued other including warranty	2.8	2.6
Acquisition-related liabilities	1.2	0.0
Total	\$ 8.7	\$ 6.3

Accrued Payroll and Related Expenses

	Decer	December 31,	
	2012	2011	
Accrued paid time off	\$ 2.3	\$ 1.9	
Accrued wages, bonus and taxes	6.1	4.3	
Other accrued employee benefits	0.8	0.6	
Total	\$ 9.2	\$ 6.8	

Accrued Warranty

	Year Ended Decen	Year Ended December 31,	
	2012	2011	
Beginning balance	\$ 0.3	\$ 0.4	
Charges to costs and expenses	1.9	1.8	
Costs incurred	(1.9)	(1.9)	
Ending balance	\$ 0.3	\$ 0.3	

4. Commitments and contingencies

Edgar Filing: DEXCOM INC - Form 10-K

Convertible Senior Notes

In March 2007, we issued \$60.0 million aggregate principal amount of Convertible Senior Notes due 2027 (the Notes) in a private offering. The Notes were converted into shares of common stock based on an initial conversion rate of 128.2051 shares of common stock per \$1,000 principal amount of Notes, which was

F-19

equivalent to an initial conversion price of approximately \$7.80 per share. During 2010, we completed exchanges with all holders of our Notes, under which we issued an aggregate of approximately 7.9 million shares of our common stock, par value \$0.001 per share, in exchange for \$60.0 million in aggregate principal amount of the Notes. We incurred a loss on the extinguishment of the Notes in the amount of \$8.5 million for the twelve months ended December 31, 2010, which includes the difference between the carrying value and the fair value of the Notes on the conversion date, other consideration given to note holders to induce early conversion and transaction costs incurred with third parties, other than the investors, to settle the conversion of the Notes. No Convertible Senior Notes remain outstanding.

The aggregate underwriting commissions and other debt issuance costs incurred with respect to the issuance of the notes was \$2.7 million. These costs have been allocated to the debt and equity components of the convertible debt per the guidance for accounting for convertible debt instruments that may be settled in cash upon conversion (including partial cash settlement), and were capitalized as debt issuance costs on our consolidated balance sheet.

Long-Term Debt

In November 2012, we entered into a loan and security agreement (the Loan Agreement) that provides for (i) a \$15 million revolving line of credit and (ii) a total term loan up to \$20 million, in both cases, to be used for general corporate purposes. The borrowings under the Loan Agreement are collateralized by a first priority security interest in substantially all of our assets with a negative pledge on our intellectual property.

The revolving line of credit is an interest-only financing that bears an interest rate equal to the prime rate plus 0.5% and requires repayment of principal at the maturity date of November 2015. Available funds, up to the borrowing base of 80% of eligible accounts receivables, under the revolving line of credit can be drawn at any time, and repaid funds can be redrawn. No amounts have been drawn against the revolving line of credit.

Per the Loan Agreement, \$7 million was advanced under the term loan at the funding date, excluding issuance costs and fees withheld, and up to \$13 million in additional funds will be available upon our request from June 1, 2013 to September 30, 2013. The term loan bears a fixed interest rate equal to the three-year treasury rate at the time of advance plus 6.94% and requires payment of interest only for the first year and amortized payments of interest and principal thereafter through the maturity date of November 2016.

The aggregate debt issuance costs and fees incurred with respect to the issuance of the Loan Agreement was \$1.1 million. These costs have been capitalized as debt issuance costs on our consolidated balance sheet as other assets. Fees related to the revolving line of credit are being amortized through the maturity date of November 2015. Issuance costs and fees related to the term loan are being amortized through the maturity date of November 2016. As of December 31, 2012, the remaining unamortized issuance costs and fees totaled \$1.0 million. Principal repayment obligations under the Loan Agreement as of December 31, 2012 were as follows (in millions):

Fiscal Year Ending	
2013	\$ 0.2
2014	2.2
2015	2.3
2016	2.3
Total	\$ 7.0

Leases

In April 2006, we entered into an office lease agreement for facilities located in San Diego, California. In August 2010, we entered into a First Amendment to Office Lease (the Lease Amendment) with respect to

Table of Contents 120

F-20

facilities in the buildings at 6340 Sequence Drive and 6310 Sequence Drive, each in San Diego, California (the Buildings). Under the Lease Amendment, we have leased additional space in the Buildings. The lease term for the Buildings extends through November 2016 and we have an option to renew the lease upon the expiration of the initial term for an additional five years. These facility leases have annual rental increases ranging from approximately 2.5% to 4.0%. The difference between the straight-line expense over the term of the lease and actual amounts paid are recorded as deferred rent. In September 2008, our subsidiary in Sweden entered into a three year lease for a small shared office space, which was renewed for a three-year term and has a quarterly adjustment clause for rent to increase or decrease in proportion to changes in consumer prices. In July 2012, our subsidiary SweetSpot entered into a five year lease for a small office space in a multi-tenant commercial building. Rental obligations, excluding real estate taxes, operating costs, and tenant improvement allowances, under all lease agreements as of December 31, 2012 were as follows (in millions):

Fiscal Year Ending	
2013	\$ 2.6
2014	2.7
2015	2.7
2016	2.6
2017	0.0
Total	\$ 10.6

Rent expense for the years ended December 31, 2012, 2011, and 2010 was \$2.5 million, \$2.6 million, and \$2.1 million, respectively.

Litigation

On August 11, 2005, Abbott Diabetes Care, Inc. (Abbott) filed a patent infringement lawsuit against us in the United States District Court for the District of Delaware, seeking a declaratory judgment that our continuous glucose monitor infringes certain patents held by Abbott. In August 2005, we moved to dismiss these claims and filed requests for reexamination of the Abbott patents with the United States Patent and Trademark Office (the Patent Office) and by March 2006, the Patent Office ordered reexamination of each of the four patents originally asserted against us in the litigation. On June 27, 2006, Abbott amended its complaint to include three additional patents owned or licensed by Abbott which are allegedly infringed by our continuous glucose monitor. On August 18, 2006, the court granted our motion to stay the lawsuit pending reexamination by the Patent Office of each of the four patents originally asserted by Abbott, and the court dismissed one significant infringement claim. In approving the stay, the court also granted our motion to strike, or disallow, Abbott s amended complaint in which Abbott had sought to add three additional patents to the litigation. Subsequent to the court s August 18, 2006 order striking Abbott s amended complaint, Abbott filed a separate action in the U.S. District Court for the District of Delaware alleging patent infringement of the three additional patents it had sought to include in the litigation discussed above. On September 7, 2006, we filed a motion to strike Abbott s new complaint on the grounds that it is redundant of claims Abbott already improperly attempted to inject into the original case, and because the original case is now stayed, Abbott must wait until the court lifts that stay before it can properly ask the court to consider these claims. Alternatively, we asked the court to consolidate the new case with the original case and thereby stay the entirety of the case pending conclusion of the reexamination proceedings in the Patent Office. In February 2007, the Patent Office ordered reexamination of each of the three patents cited in this new lawsuit. On September 30, 2007, the court granted our motion to consolidate the cases and stay the entirety of the case pending conclusion of the reexamination proceedings in the Patent Office relating to all seven patents asserted against us.

In connection with this litigation four of Abbott s seven patents that are the subject of the litigation have one or more associated reexamination requests in various stages at the Patent Office. Abbott has filed responses with the Patent Office seeking claim construction to differentiate certain claims from the prior art we have presented, seeking to amend certain claims to overcome the prior art we have presented, canceling claims and/or seeking to

add new claims. Regarding the remaining two patents, Abbott has appealed the decisions of final rejection to the Federal Circuit, the cases have been consolidated and certain briefs have been filed by Abbott, the Patent Office and DexCom.

In addition, since 2008, Abbott has copied claims from certain of our applications, and stated that it may seek to provoke an interference with certain of our pending applications in the Patent Office. If interference is declared and Abbott prevails in the interference, we would lose certain patent rights to the subject matter defined in the interference. Also since 2008, Abbott has filed 38 reexamination requests seeking to invalidate 31 of our patents. Seven of the 38 reexamination requests are in various stages at the Patent Office, and 30 have been issued a Certificate of Reexamination. We have filed responses with the Patent Office seeking claim construction to differentiate certain claims from the prior art presented in the reexaminations, seeking to amend certain claims to overcome the prior art presented in the reexaminations, canceling claims and/or seeking to add new claims. It is possible that the Patent Office may determine that some or all of the claims of our patents subject to the reexamination are invalid. Additionally, Abbott has filed an Opposition against four of our European patents.

Although it is our position that Abbott s assertions of infringement have no merit, and that the potential interference and reexamination requests have no merit, neither the outcome of the litigation nor the amount and range of potential fees associated with the litigation, potential interference or reexamination requests can be assessed, and as of December 31, 2012, no amounts have been accrued.

Purchase Commitments

We are party to various purchase arrangements related to components used in production and research and development activities. As of December 31, 2012, we had purchase commitments with vendors totaling \$12.6 million due within one year. There are no material purchase commitments due beyond one year.

5. Development Agreements

Animas Corporation

On January 10, 2008, we entered into a joint development agreement with Animas, as amended on January 12, 2009, July 30, 2009 and June 7, 2011 (as amended, the Animas Agreement), to integrate our continuous glucose monitoring technology into Animas insulin pumps. Under the terms of the Animas Agreement, Animas contributed \$1.1 million between 2008 and 2011 to offset certain development, clinical and regulatory expenses, and we are not entitled to receive any further consideration for development under the Animas Agreement. The Animas Agreement is non-exclusive in the United States, but exclusive outside the United States and does not impact either party s existing third-party development agreements. We did not recognize any development grant and other revenue for the twelve months ended December 31 2012, compared to \$0.1 million and \$0.2 million for the same periods in 2011 and 2010, respectively. Pursuant to the Animas Agreement, we also collaborated with Animas to develop a modified version of our transmitter to support a single, global CGM-enabled insulin pump launch by Animas. We received a one-time \$1.0 million milestone payment upon the achievement of performance qualification of a manufacturing line for the modified transmitter, which was earned in December 2010. We also received an additional one-time \$4.0 million milestone payment upon the first regulatory body approval outside the United States for the new system, which was earned in May 2011, and we are not entitled to receive any further milestone payments under the Animas Agreement.

Edwards Lifesciences LLC

On November 10, 2008, and as amended on May 5, 2009, we entered into a Collaboration Agreement (the Collaboration Agreement) with Edwards. Pursuant to the Collaboration Agreement, we and Edwards agreed to develop jointly and to market an in-hospital automatic blood glucose monitoring system. Under the terms of the Collaboration Agreement, as amended, Edwards paid us an upfront fee of \$13.0 million in November 2008. In

F-22

addition, we received \$10.0 million, in total, for product development during 2009 and 2010, and we are not entitled to receive any further consideration for development under the Collaboration Agreement. We will also receive either a profit-sharing payment of up to 10% on the product s gross profits, or a royalty of up to 6% of commercial sales of the product. The Collaboration Agreement provides Edwards with an exclusive license under our intellectual property to the critical care sector in the hospital market. Edwards will be responsible for global sales and marketing, and we will initially be responsible for manufacturing. We recorded \$1.4 million in development grant and other revenue related to consideration previously received under the Collaboration Agreement for development efforts for the twelve months ended December 31, 2012, compared to \$2.1 million and \$6.9 million for the same periods in 2011 and 2010, respectively.

Each of the milestones related to the Collaboration Agreement is considered to be substantive under the terms of the Collaboration Agreement and, at the outset of the agreement, we were entitled to receive up to \$12.0 million in milestones related to regulatory approvals and manufacturing readiness, subject to reductions based on the timing of the receipt of approvals. However, we may not receive all or any of such milestones based on regulatory and joint development delays. We did not recognize any revenue for milestones related to the Collaboration Agreement for the twelve months ended December 31, 2012, 2011 and 2010.

Roche Diagnostics Operations, Inc.

On November 1, 2011, we entered into a non-exclusive Research and Development Agreement (the Roche Agreement) with Roche Diagnostics Operations, Inc. (Roche) to integrate a future generation of our continuous glucose monitoring technology with Roche s next generation Accu-Chek insulin delivery system in the United States. Under the terms of the Roche Agreement, we are entitled to receive up to \$1.0 million to offset certain development, clinical and regulatory expenses. We also received an initial payment of \$0.5 million as a result of the execution of the Roche Agreement, and we earned an additional \$0.5 million in December 2012 upon agreement of a development and regulatory plan, which is not considered to be a substantive milestone and was not yet received by December 31, 2012. We are also entitled to receive up to an additional \$2.0 million upon the achievement of certain milestones related to regulatory submissions and approvals as set forth in the Roche Agreement, which are considered to be substantive. We recognized \$26,000 of revenue for milestones for the twelve months ended December 31, 2012, compared to none in the same period of 2011. We recorded \$0.2 million in development grant and other revenue related to consideration previously received for development efforts for the twelve months ended December 31, 2012, compared to \$31,000 for the same period in 2011.

Tandem Diabetes Care, Inc.

On February 1, 2012, we entered into a non-exclusive Development and Commercialization Agreement (the Tandem Agreement) with Tandem Diabetes Care, Inc. (Tandem) to integrate a future generation of our continuous glucose monitoring technology with Tandem s tstiminulin delivery system in the United States. Under the terms of the Tandem Agreement, we are entitled to receive up to \$1.0 million to offset certain development, clinical and regulatory expenses. We received an initial payment of \$1.0 million as a result of the execution of the Tandem Agreement. We are also entitled to receive up to an additional \$2.0 million upon the achievement of certain milestones related to regulatory submissions and approvals as set forth in the Tandem Agreement. Each of the milestones related to the Tandem Agreement is considered to be substantive. We did not recognize any revenue for milestones for the twelve months ended December 31, 2012. We recorded \$0.3 million in development grant and other revenue related to consideration previously received for development efforts for the twelve months ended December 31, 2012.

6. Business Combinations

On February 21, 2012, we entered into an Agreement and Plan of Merger (the Merger Agreement) to acquire 100% of the common stock of SweetSpot. The merger was consummated on March 6, 2012 (the Closing). In accordance with the Merger Agreement, on the Closing, we issued 384,483 shares of our common

F-23

stock having an aggregate value on the Closing of \$3.9 million to the security holders of SweetSpot. The fair value of the contingent consideration at the Closing was determined to be \$2.2 million using a probability-weighted discounted cash flow model with the key assumptions being the discount rate, the timing of expected achievement and the probability assigned to each milestone being achieved. During the twelve months ended December 31, 2012, approximately \$1.1 million related to the contingent consideration was earned and paid through the issuance of 89,296 shares of our common stock. We may also issue up to 267,880 shares of our common stock in milestone payments contingent upon the achievement of certain other performance milestones. We incurred acquisition-related costs of \$0.3 million for the twelve months ended December 31, 2012, which are recorded as general and administrative expense.

SweetSpot is a healthcare-focused information technology company with a platform for uploading and processing data from certain diabetes devices to advance the treatment of diabetes. SweetSpot specializes in turning raw output from certain diabetes devices into information for healthcare providers, individuals and researchers. Through our acquisition of SweetSpot, we have a software platform that enables our customers to aggregate and analyze data from certain diabetes devices and to share it with their healthcare providers.

The acquisition of SweetSpot has been recorded using the acquisition method of accounting in accordance with the authoritative guidance for business combinations. The allocation of purchase price is based on our valuation of the fair value of tangible and intangible assets acquired and liabilities assumed as of the Closing.

The purchase price is as follows (in millions):

Market value of DexCom common stock issued on the Closing	\$ 3.9
Fair value of contingent consideration	2.2
Total purchase price	\$ 6.1

The following table summarizes the allocation of the purchase price.

	Estimated Fair Value (in millions)	Estimated Useful Life in Months
Net assumed liabilities	\$ (1.8)	
Developed technology	3.2	109
In-process research and development	0.2	51
Trademarks and trade names	0.1	
Customer-related intangible	0.6	70
Covenants not-to-compete	0.6	70
Goodwill	3.2	
Total purchase price allocation	\$ 6.1	

Approximately \$3.2 million of the purchase price was allocated to goodwill and \$4.6 million was allocated to developed technology, in-process research and development (IPR&D), customer-related intangibles and covenants not-to-compete. Goodwill represents the excess of the purchase price over the fair value of tangible and identified intangible assets acquired. Goodwill and trademarks and trade names are not amortized, but are subject to review for impairment on at least an annual basis. Acquired developed technology represents the fair value assigned to technology assets that we acquired that have been completed at the date of acquisition. The acquired technology is capitalized as intangible assets and amortized over their estimated useful lives. Acquired IPR&D represents the fair value assigned to research and development assets that we acquired that have not been completed at the date of acquisition. The acquired IPR&D is capitalized as an intangible asset and tested for impairment at least annually until commercialization, after which time the IPR&D will be amortized over its estimated useful life. Acquired customer-related intangibles and covenant not-to-compete are capitalized as intangible assets and amortized over their estimated useful lives.

Edgar Filing: DEXCOM INC - Form 10-K

F-24

7. Stockholders Equity

Follow-on Stock Offering

In May 2011, we completed a follow-on public stock offering of 4,700,000 shares of our common stock for net proceeds of approximately \$71.2 million.

8. Income Taxes

We have recorded a net tax benefit (expense) of \$1.3 million and \$(32,000) for the years ended December 31, 2012 and 2011, respectively. A tax benefit was recorded in 2012 related to the release of a portion of the valuation allowance against our deferred tax assets as a result of the merger with SweetSpot, partially offset by foreign income taxes. The tax expense in 2011 is primarily related to foreign income taxes.

At December 31, 2012, we had federal and state tax net operating loss carryforwards of approximately \$331.2 million and \$218.2 million, respectively. The federal and state tax loss carryforwards will begin to expire in 2019 and 2013, respectively, unless previously utilized. We also had federal and state research and development tax credit carryforwards of approximately \$4.1 million and \$7.9 million, respectively. The federal research and development tax credit will begin to expire in 2020, unless previously utilized.

Utilization of net operating losses and credit carryforwards are subject to an annual limitation due to ownership change limitations provided by Section 382 and 383 of the Internal Revenue Code of 1986, as amended, and similar state provisions. An ownership change limitation occurred as a result of the stock offering completed in February 2009. The limitation will likely result in approximately \$2.1 million of U.S. income tax credits and approximately \$9.2 million of state net operating loss carryforwards that will expire unused. The related deferred tax assets have been removed from the components of our deferred tax assets as summarized below. The tax benefits related to the remaining federal and state net operating losses and tax credit carryforwards may be further limited or lost if future cumulative changes in ownership exceed 50% within any three-year period.

Significant components of our deferred tax assets as of December 31, 2012 and 2011 are shown below (in millions). A valuation allowance of approximately \$151.3 million has been established as of December 31, 2012 to offset the deferred tax assets, as realization of such assets is uncertain. As a result of the acquisition of SweetSpot, we recorded an income tax benefit of approximately \$1.3 million related to a release of a portion of the valuation allowance against our deferred tax assets. We maintain a deferred tax liability related to indefinite lived intangible assets that is not netted against deferred tax assets, as reversal of the taxable temporary difference cannot serve as a source of income for realization of the deferred tax assets, because the deferred tax liability will not reverse until the asset is sold or written down due to impairment.

	Decer	December 31,	
	2012	2011	
Deferred tax assets:			
Net operating loss carryforwards	\$ 123.5	\$ 106.5	
Capitalized research and development expenses	8.1	10.5	
Tax credits	5.5	5.0	
Share-based compensation	10.1	9.8	
Fixed and intangible assets	1.0	1.0	
Other, net	4.5	1.9	
Total gross deferred tax assets	152.7	134.7	
Less: valuation allowance	(151.3)	(134.7)	
Deferred tax liability related to acquired intangibles assets	(1.5)	0.0	
Net deferred tax asset (liability)	(0.1)	0.0	

We recognize windfall tax benefits associated with the exercise of share-based compensation directly to stockholders equity only when realized. Accordingly, deferred tax assets are not recognized for net operating loss carryforwards resulting from windfall tax benefits occurring from January 1, 2006 onward. At December 31, 2012, deferred tax assets do not include \$4.6 million of excess tax benefits from share-based compensation.

The reconciliation between our effective tax rate on income (loss) from continuing operations and the statutory rate is as follows:

2012	December 31,	2010
2012	2011	2010
35.00%	35.00%	35.00%
2.74%	2.16%	3.59%
(0.84)%	(0.41)%	(0.28)%
1.43%	3.93%	2.51%
(3.01)%	(2.37)%	(2.39)%
(2.13)%	0.29%	(0.13)%
(1.15)%	(2.02)%	(0.36)%
(29.76)%	(36.65)%	(37.88)%
2.28%	(0.07)%	0.06%
	2.74% (0.84)% 1.43% (3.01)% (2.13)% (1.15)% (29.76)%	2012 2011 35.00% 35.00% 2.74% 2.16% (0.84)% (0.41)% 1.43% 3.93% (3.01)% (2.37)% (2.13)% 0.29% (1.15)% (2.02)% (29.76)% (36.65)%

The following table summarizes the activity related to our gross unrecognized tax benefits (in millions):

Balance at January 1, 2010	\$ 2.9
Increases related to current year tax positions	0.7
Balance at December 31, 2010	3.6
Increases related to current year tax positions	0.8
•	
Balance at December 31, 2011	4.4
Increases related to current year tax positions	0.5
Decreases due to statute of limitation expiration	(0.1)
-	
Balance at December 31, 2012	\$ 4.8

Due to the valuation allowance recorded against our deferred tax assets, none of the total unrecognized tax benefits as of December 31, 2012 would reduce our annual effective tax rate if recognized. Interest and penalties are classified as a component of income tax expense. Due to net operating losses incurred, tax years from 1999 to 2011 remain open to examination by the major taxing jurisdictions to which we are subject.

The American Taxpayer Relief Act of 2012 was enacted on January 2, 2013. Included within this legislation was an extension of the research and development credit which had previously expired on December 31, 2011. This legislation retroactively reinstates and extends the credit from the previous expiration date through December 31, 2013. As the legislation was not enacted until after the close of the year ended December 31, 2012, the income tax impact of the retroactive reinstatement and extension will not be recognized until 2013. If the tax impact of the research and development credit was recognized, we do not anticipate any federal income tax benefit due to the existence of deferred tax assets offset by a valuation allowance.

9. Employee Benefit Plans

401(k) Plan

Edgar Filing: DEXCOM INC - Form 10-K

We have a defined contribution 401(k) retirement plan (the 401(k) Plan) covering substantially all employees that meet certain age requirements. Employees may contribute up to 90% of their compensation per

F-26

year (subject to a maximum limit by federal tax law). Under the 401(k) Plan, we may elect to match a discretionary percentage of contributions. No such matching contributions have been made to the 401(k) Plan since its inception.

Employee Stock Purchase Plan

The Employee Stock Purchase Plan (ESPP) permits our eligible employees to purchase shares of common stock, at semi-annual intervals, through periodic payroll deductions. Payroll deductions may not exceed 10% of the participant s cash compensation subject to certain limitations, and the purchase price will not be less than 85% of the lower of the fair market value of the stock at either the beginning of the applicable Offering Period or the Purchase Date. Each Offering Period is 12 months, with new Offering Periods commencing every six months on the dates of February 1 and August 1 of each year. Each Offering Period consists of two (2) six month purchase periods (each a Purchase Period) during which payroll deductions of the participants are accumulated under the ESPP. The last business day of each Purchase Period is referred to as the Purchase Date. Purchase Dates are every six months on the dates of January 31 and July 31. Annually in January of each year, subject to Board discretion and certain limitations, shares reserved for the ESPP will automatically be increased by a number of shares equal to 1% of the total number of issued and outstanding shares of our common stock at the preceding year end. On January 29, 2010, July 30, 2010, January 31, 2011, July 29, 2011, January 31, 2012 and July 31, 2012 we issued 146,500, 60,909, 77,466, 54,408, 68,960 and 89,114, respectively, shares of common stock under the ESPP.

Equity Incentive Plans

In 2005, we adopted the 2005 Equity Incentive Plan, as amended (the 2005 Plan), which replaced the 1999 Incentive Stock Plan and provides for the grant of incentive and nonstatutory stock options, restricted stock, stock bonuses, stock appreciation rights, and restricted stock units to employees, directors or consultants of the Company. Shares reserved include all shares that were available under the 1999 Incentive Stock Plan on the day it was terminated. Options generally vest over four years and expire ten years from the date of grant. In addition, incentive stock options may not be granted at a price less than the 100% of the fair market value on the date of grant. The term of the 2005 Plan is scheduled to end in March 2015. Annually in January of each year, subject to Board discretion and certain limitations, shares reserved for the 2005 Plan will automatically be increased by a number of shares equal to 3% of the total number of issued and outstanding shares of our common stock during the preceding year end.

A summary of our stock option activity, and related information for the year ended December 31, 2012 is as follows (in millions except weighted-average exercise price and weighted-average remaining contractual term):

	Number of Shares	Weighted- Average Exercise Price	Weighted- Average Remaining Contractual Term (years)	00 0	nte Intrinsic Value
Outstanding at December 31, 2011	7.8	\$ 7.59			
Exercised	(0.3)	5.50			
Cancelled	(0.1)	11.49			
Outstanding at December 31, 2012	7.4	\$ 7.67	5.3	\$	45.5
Exercisable at December 31, 2012	7.1	\$ 7.59	5.2	\$	44.4

The weighted average fair value of options granted was \$6.49 per share for the year ended December 31, 2010. No options were granted in 2011 or 2012.

F-27

The total intrinsic value of options exercised as of the date of exercise and total fair value of options vested was as follows (in millions):

	Years F	Years Ended December 31,		
	2012	2011	2010	
Intrinsic value of options exercised	\$ 2.7	\$ 3.0	\$ 2.6	
Fair value of options vested	\$ 3.7	\$ 5.7	\$ 6.7	

We define in-the-money options at December 31, 2012 as options that had exercise prices that were lower than the \$13.59 closing market price of our common stock at that date. The aggregate intrinsic value of options outstanding at December 31, 2012 is calculated as the difference between the exercise price of the underlying options and the market price of our common stock for the 7.0 million options that were in-the-money at that date. There were 6.8 million in-the-money options exercisable at December 31, 2012.

The following table sets forth a summary of our nonvested stock options and activity as of and for the year ended December 31, 2012:

Shares (in millions)	Gra	ed Average ant Date r Value
1.3	\$	4.30
(0.9)		3.93
(0.1)		6.78
0.3	\$	5.52
	(in millions) 1.3 (0.9)	Shares Fai (in millions) 1.3 \$ (0.9) (0.1)

Valuation and expense information

The following table summarizes share-based compensation expense related to employee stock options, restricted stock, restricted stock units and employee stock purchases for the years ended December 31, 2012, 2011 and 2010 were allocated as follows (in millions):

	Years	Years Ended December 31,		
	2012	2011	2010	
Cost of sales	\$ 2.1	\$ 1.4	\$ 0.7	
Research and development	6.2	4.6	2.7	
Selling, general and administrative	10.1	7.5	6.0	
Share-based compensation expense included in operating expenses	\$ 18.4	\$ 13.5	\$ 9.4	

We estimated the fair value of each option grant and ESPP purchase rights on the date of grant using the Black-Scholes option pricing model with the below assumptions.

Options:

	Yea	Years Ended December 31,			
	2012	2011	2010		
Risk free interest rate	1.2%	1.5 2.5%	1.8 2.8%		
Dividend yield	0%	0%	0%		
Expected volatility of the Company s stock	0.70	0.68 0.69	0.67 0.68		
Expected life (in years)	6.1	6.1	6.1		

F-28

ESPP:

		Years Ended December 31,				
	201	2	201	1	2010	0
Risk free interest rate	0.11	0.19%	0.21	0.26%	0.35	0.38%
Dividend yield		0%		0%		0%
Expected volatility of the Company s stock	0.39	0.70	0.31	0.49	0.32	0.45
Expected life (in years)		1		1		1

The risk-free interest rate assumption is based upon observed interest rates appropriate for the expected life of our employee stock options and stock purchase plan. The dividend yield assumption is based on our history and expectation of dividend payouts.

Due to our limited history as a publicly traded company that began in April 2005, our expected volatility is based on both our historical stock prices and the historical prices of similar companies, as determined by us. We used the simplified method to determine the expected life.

As share-based compensation expense recognized in the consolidated statement of operations for fiscal 2012, 2011 and 2010 is based on awards ultimately expected to vest, it has been reduced for estimated forfeitures. Authoritative guidance for share-based payment requires forfeitures to be estimated at the time of grant and revised, if necessary, in subsequent periods if actual forfeitures differ from those estimates. Forfeitures were estimated based on historical experience.

Restricted Stock Awards and Restricted Stock Units (RSUs)

We have periodically granted unvested restricted common stock awards to certain employees. As of December 31, 2012, a total of 151,963 such shares had been granted. Vesting of all restricted common stock awards was subject to continued employment and we had the right to repurchase unvested restricted stock award shares at the original issuance price of \$0.001 per share subject to certain terms and conditions.

RSU awards typically vest annually over one to four years, and vesting is subject to continued employment. The RSUs had a weighted-average grant date fair value of \$10.58, \$13.99 and \$9.95 per share for the years ended December 31, 2012, 2011 and 2010, respectively. The total fair value of RSUs vested was \$11.8 million and \$2.9 million for the years ended December 31, 2012 and 2011, respectively.

The following table sets forth a summary of our RSU activity as of and for the year ended December 31, 2012 (in millions except weighted average grant date fair value):

	Weighted Average Grant Date Aggre			-	
	Shares	Fa	ir Value	Intrins	sic Value
Nonvested at December 31, 2011	1.9	\$	13.40		
Granted	2.1		10.58		
Vested	(0.9)		13.29		
Forfeited	(0.1)		10.88		
Nonvested at December 31, 2012	3.0	\$	11.60	\$	40.2

Reserved Shares

We have reserved shares of common stock for future issuance as follows (in millions):

	Decem	December 31,	
	2012	2011	
Stock options and awards under our plans:			
Stock options granted and outstanding	7.4	7.8	
Unvested RSUs	3.0	1.9	
Reserved for future grant	0.5	0.4	
Employee Stock Purchase Plan	2.1	1.6	
Total	13.0	11.7	

10. Quarterly Financial Information (Unaudited)

The following is a summary of the quarterly results of operations for the years ended December 31, 2012 and 2011 (in millions except per share data):

	For the Three Months Ended					
	December 31	Septe	mber 30	June 30	Ma	arch 31
Year ended December 31, 2012						
Revenues (a)	\$ 33.3	\$	23.1	\$ 23.5	\$	20.1
Gross profit (a)	17.5		8.4	11.2		9.4
Total operating costs	25.9		25.7	25.9		24.8
Net loss (a)	(8.5)		(17.3)	(14.7)		(14.1)
Basic and diluted net loss per share	\$ (0.12)	\$	(0.25)	\$ (0.21)	\$	(0.21)
Year ended December 31, 2011						
Revenues	\$ 22.4	\$	18.3	\$ 21.4	\$	14.2
Gross profit	10.7		8.2	11.9		5.1
Total operating costs	22.9		21.5	19.3		17.0
Net loss	(12.2)		(13.3)	(7.4)		(11.8)
Basic and diluted net loss per share	\$ (0.18)	\$	(0.20)	\$ (0.11)	\$	(0.19)

(a) The sum of the four quarters may not agree to the year total due to rounding within a quarter.

11. Subsequent Events

On January 4, 2013, the Tandem Agreement was amended to allow for the integration of our G4 PLATINUM system with Tandem st:slim insulin delivery system in the United States. An estimate of the financial effect of this amendment cannot currently be made.

On February 20, 2013, Roche provided us with notice that Roche was terminating the Roche Agreement in accordance with its terms. The estimated financial effect of the termination of the Roche Agreement is an additional \$0.6 million of development grant and other revenue related to consideration previously received under the Roche Agreement will be recognized in the first quarter of 2013 versus being recognized over the estimated development period. Also as a result of the termination of the Roche Agreement, we are no longer entitled to receive the \$2.0 million of milestones related to regulatory submissions and approvals as set forth in the Roche Agreement.

133

SCHEDULE II VALUATION AND QUALIFYING ACCOUNTS

For the Years Ended December 31, 2012, 2011 and 2010

(in millions)

Allowance for doubtful accounts	
Balance December 31, 2009	\$ 0.3
Provision for doubtful accounts	0.7
Write-off and adjustments	(0.5)
Recoveries	0.0
Balance December 31, 2010	\$ 0.5
	,
Allowance for doubtful accounts	
Balance December 31, 2010	\$ 0.5
Provision for doubtful accounts	0.7
Write-off and adjustments	(0.7)
Recoveries	0.1
Balance December 31, 2011	\$ 0.6
Allowance for doubtful accounts	Φ.0.6
Balance December 31, 2011	\$ 0.6
Provision for doubtful accounts	1.2
Write-off and adjustments	(0.7)
Recoveries	0.1
Balance December 31, 2012	\$ 1.2