ARES CAPITAL CORP Form N-2 June 21, 2016

Use these links to rapidly review the document <u>TABLE OF CONTENTS</u> <u>TABLE OF CONTENTS 2</u> PART C

**Table of Contents** 

As filed with the Securities and Exchange Commission on June 21, 2016

Registration No. 333-

## U.S. SECURITIES AND EXCHANGE COMMISSION

WASHINGTON, D.C. 20549

## FORM N-2

REGISTRATION STATEMENT UNDER THE SECURITIES ACT OF 1933

o PRE-EFFECTIVE AMENDMENT NO. o POST-EFFECTIVE AMENDMENT NO.

## ARES CAPITAL CORPORATION

(Exact Name of Registrant as Specified in Charter)

245 Park Avenue, 44th Floor New York, New York 10167 (Address of Principal Executive Offices)

Registrant's Telephone Number, including Area Code: (212) 750-7300

Joshua M. Bloomstein
General Counsel
Ares Capital Corporation
245 Park Avenue, 44th Floor
New York, New York 10167
(212) 750-7300
(Name and Address of Agent for Service)

Copies of information to:

Monica J. Shilling Proskauer Rose LLP 2049 Century Park East, 32<sup>nd</sup> Floor Los Angeles, CA 90067-3206 (310) 557-2900

Approximate Date of Proposed Public Offering: From time to time after the effective date of this Registration Statement.

If any securities being registered on this form will be offered on a delayed or continuous basis in reliance on Rule 415 under the Securities Act of 1933, other than securities offered in connection with a dividend reinvestment plan, check the following box. ý

It is proposed that this filing will become effective (check appropriate box):

o when declared effective pursuant to section 8(c).

## CALCULATION OF REGISTRATION FEE UNDER THE SECURITIES ACT OF 1933

	Title of Securities Being Registered	Amount Being Registered	Proposed Maximum Offering Price Per Unit	Proposed Maximum Aggregate Offering Price(1)	Amount of Registration Fee(2)					
	Common Stock, \$0.001 par value per share(3)(4)									
	Preferred Stock, \$0.001 par value per share(3)									
	Subscription Rights(3)									
	Warrants(4)									
	Debt Securities(6)									
	Units(7)									
	Total			\$3,000,000,000(8)	\$302,100					
(1)										
(1)	Estimated pursuant to Rule 457(o) solely for the purpose of determining the registration fee. The proposed maximum offering price per security wi determined from time to time, by the Registrant in connection with the sale by the Registrant of the securities registered under this registration statement.									
(2)	Prior to the initial filing of this registration statement, \$3,000,000,000 aggregate principal amount of securities remained registered and unsold pursuar to Registration Statement No. 333-202530, which was initially filed by the Registrant on March 5, 2015. Pursuant to Rule 457(p), all of the total filing fee of \$302,100 required in connection with the initial registration of \$3,000,000,000 aggregate principal amount of securities under this registration statement is being offset against the \$348,600 filing fee associated with the unsold securities registered under Registration Statement No. 333-202530.									
(3)	Subject to Note 8 below, there is being registered hereunder an indeterminate number of shares of common stock or preferred stock, or subscription rights to purchase shares of common stock as may be sold, from time to time separately or as units in combination with other securities registered hereunder.									
(4)	Includes such indeterminate number of shares of comregistered hereunder, to the extent any such securities	•		-	nge of other securities					
(5)	Subject to Note 8 below, there is being registered her units in combination with other securities registered h			•						
(6)	Subject to Note 8 below, there is being registered her separately or as units in combination with other secur offering price shall be in such greater principal amou	rities registered hereu	inder. If any debt securities	s are issued at an original is	sue discount, then the					
(7)	Subject to Note 8 below, there is being registered her more of the securities being registered hereunder and			•	•					
(8)										

In no event will the aggregate offering price of all securities issued from time to time pursuant to this registration statement exceed \$3,000,000,000.

THE REGISTRANT HEREBY AMENDS THIS REGISTRATION STATEMENT ON SUCH DATE OR DATES AS MAY BE NECESSARY TO DELAY ITS EFFECTIVE DATE UNTIL THE REGISTRANT SHALL FILE A FURTHER AMENDMENT WHICH SPECIFICALLY STATES THAT THIS REGISTRATION STATEMENT SHALL THEREAFTER BECOME EFFECTIVE IN ACCORDANCE WITH SECTION 8(a) OF THE SECURITIES ACT OF 1933, AS AMENDED, OR UNTIL THIS REGISTRATION STATEMENT SHALL BECOME EFFECTIVE ON SUCH DATE AS THE COMMISSION, ACTING PURSUANT TO SECTION 8(a), MAY DETERMINE.

## Table of Contents

The information in this prospectus is not complete and may be changed. We may not sell these securities until the registration statement filed with the Securities and Exchange Commission is effective. This prospectus is not an offer to sell these securities and it is not soliciting an offer to buy these securities in any jurisdiction where the offer or sale is not permitted.

Subject to Completion, dated June 21, 2016

#### **PROSPECTUS**

\$3,000,000,000

Common Stock
Preferred Stock
Debt Securities
Subscription Rights
Warrants
Units

Ares Capital Corporation is a specialty finance company that is a closed- end, non-diversified management investment company incorporated in Maryland. We have elected to be regulated as a business development company under the Investment Company Act of 1940. Our investment objective is to generate both current income and capital appreciation through debt and equity investments. We invest primarily in first lien senior secured loans (including "unitranche" loans, which are loans that combine both senior and mezzanine debt, generally in a first lien position), second lien senior secured loans and mezzanine debt, which in some cases includes an equity component. To a lesser extent, we also make preferred and/or common equity investments.

We are externally managed by our investment adviser, Ares Capital Management LLC, a subsidiary of Ares Management, L.P., a publicly traded, leading global asset manager. Ares Operations LLC, a subsidiary of Ares Management, L.P., provides certain administrative and other services necessary for us to operate.

Our common stock is traded on The NASDAQ Global Select Market under the symbol "ARCC." On June 17, 2016 the last reported sales price of our common stock on The NASDAQ Global Select Market was \$14.02 per share. The net asset value per share of our common stock at March 31, 2016 (the last date prior to the date of this prospectus on which we determined net asset value) was \$16.50.

Investing in our securities involves risks that are described in the "Risk Factors" section beginning on page 26 of this prospectus, including the risk of leverage.

We may offer, from time to time, in one or more offerings or series, up to \$3,000,000,000 of our common stock, preferred stock, debt securities, subscription rights to purchase shares of our common stock, warrants representing rights to purchase shares of our common stock, preferred stock or debt securities, or units comprised of any combination of the foregoing, which we refer to, collectively, as the "securities." The preferred stock, debt securities, subscription rights and warrants (including as part of a unit) offered hereby may be convertible or exchangeable into shares of our common stock. The securities may be offered at prices and on terms to be described in one or more supplements to this prospectus. In the event we offer common stock, the offering price per share of our common stock less any underwriting commissions or discounts will generally not be less than the net asset value per share of our common stock at the time we make the offering. However, we may issue shares of our common stock pursuant to this prospectus at a price per share that is less than our net asset value per share (a) in connection with a rights offering to our existing stockholders, (b) with the prior approval of the majority of our common stockholders or (c) under such circumstances as the SEC may permit. This prospectus and the accompanying prospectus supplement concisely provide important information about us that you should know before investing in our securities. Please read this prospectus and the accompanying prospectus supplement before you invest and keep it for future

reference. We file annual, quarterly and current reports, proxy statements and other information with the SEC. This information is available of charge by calling us collect at (310) 201-4200 or on our website at <a href="https://www.arescapitalcorp.com">www.arescapitalcorp.com</a> . The SEC also maintains a website at <a href="https://www.sec.gov">www.sec.gov</a> that contains such information.									
Neither the SEC nor any state securities commission has approved or disapproved of these securities or determined if this prospectus is truthful or complete. Any representation to the contrary is a criminal offense.									
This prospectus may not be used to consummate sales of securities unless accompanied by a prospectus supplement.									
The date of this prospectus is	, 2016.								

## Table of Contents

You should rely only on the information contained in this prospectus and the accompanying prospectus supplement. We have not authorized any other person to provide you with different information. If anyone provides you with different or inconsistent information, you should not rely on it. We are not making an offer to sell these securities in any jurisdiction where the offer or sale is not permitted. You should assume that the information appearing in this prospectus and the accompanying prospectus supplement is accurate only as of the date on the front cover of this prospectus and the accompanying prospectus supplement, as applicable. Our business, financial condition, results of operations and prospects may have changed since that date.

## TABLE OF CONTENTS

	Page
Prospectus Summary	1
The Company	
Offerings	<u>1</u> <u>14</u>
Fees and Expenses	17 21
Selected Condensed Consolidated Financial Data of Ares Capital	<u>21</u>
Unaudited Selected Pro Forma Condensed Consolidated Financial Data	<u>25</u>
Risk Factors	<u>26</u>
Forward-Looking Statements	<u>58</u>
Unaudited Pro Forma Condensed Consolidated Financial Data	<u>60</u>
<u>Use of Proceeds</u>	<u>61</u>
Price Range of Common Stock and Distributions	<u>63</u>
Ratios of Earnings to Fixed Charges	<u>65</u>
Management's Discussion and Analysis of Financial Condition and Results of Operations	<u>66</u>
Senior Securities	108
Business	111
Pending American Capital Acquisition	128
Portfolio Companies	131
Management	148
Certain Relationships and Related Transactions	177
Control Persons and Principal Stockholders	179
Determination of Net Asset Value	181
Dividend Reinvestment Plan	183
Certain Material U.S. Federal Income Tax Considerations	185
Description of Securities	196
Description of Our Capital Stock	197
Description of Our Preferred Stock	204
Description of Our Subscription Rights	205
Description of Our Warrants	207
Description of Our Debt Securities	209
Description of Our Units	221
Sales of Common Stock Below Net Asset Value	222
Issuance of Warrants or Securities to Subscribe For or Convertible Into Shares of Our Common Stock	227
Regulation	228
Custodian, Transfer and Dividend Paying Agent and Registrar	236
Brokerage Allocation and Other Practices	236
Plan of Distribution	237
Legal Matters	239
Independent Registered Public Accounting Firm	239
Available Information	239 239
Financial Statements	<u>239</u> F-1
i i	1:-1
1	

#### Table of Contents

#### ABOUT THIS PROSPECTUS

This prospectus is part of a registration statement that we have filed with the U.S. Securities and Exchange Commission (the "SEC"), using the "shelf" registration process. Under the shelf registration process, we may offer, from time to time, in one or more offerings or series, up to \$3,000,000,000 of our common stock, preferred stock, debt securities, subscription rights to purchase shares of our common stock, warrants representing rights to purchase shares of our common stock, preferred stock or debt securities, or units comprised of any combination of the foregoing, on terms to be determined at the time of the offering. The securities may be offered at prices and on terms described in one or more supplements to this prospectus. This prospectus provides you with a general description of the securities that we may offer. Each time we use this prospectus to offer securities, we will provide a prospectus supplement that will contain specific information about the terms of that offering. The prospectus supplement may also add, update or change information contained in this prospectus. Please carefully read this prospectus and the prospectus supplement together with any exhibits and the additional information described under the headings "Available Information" and "Risk Factors" before you make an investment decision.

#### **Table of Contents**

#### PROSPECTUS SUMMARY

This summary highlights some of the information contained elsewhere in this prospectus. It is not complete and may not contain all of the information that you may want to consider. You should read carefully the more detailed information set forth under "Risk Factors" and the other information included in this prospectus and the accompanying prospectus supplement. Except where the context suggests otherwise, the terms "we," "us," "our," "the Company" and "Ares Capital" refer to Ares Capital Corporation and its consolidated subsidiaries; "Ares Capital Management" and "our investment adviser" refer to Ares Capital Management LLC; "Ares Operations" and "our administrator" refer to Ares Operations LLC; and "Ares" and "Ares Management" refer to Ares Management, L.P. (NYSE: ARES) and its affiliated companies (other than portfolio companies of its affiliated funds).

Other than as specifically set forth herein or in any accompanying prospectus supplement, information presented with respect to the Company does not reflect the consummation of the American Capital Acquisition (as defined below), and any investment decision you make should be made with the understanding that the American Capital Acquisition may not be consummated as scheduled, or at all. See "Pending American Capital Acquisition" for a description of the terms of the American Capital Acquisition, "Risk Factors Risks Relating to Our Business We may fail to consummate the American Capital Acquisition" for a description of the risks associated with a failure to consummate the American Capital Acquisition and "Risk Factors Risks Relating to the American Capital Acquisition" for a description of the risks that the combined company may face if the American Capital Acquisition is consummated.

#### THE COMPANY

#### Overview

Ares Capital, a Maryland corporation, is a specialty finance company that is a closed-end, non-diversified management investment company. We have elected to be regulated as a business development company, or a "BDC," under the Investment Company Act of 1940, as amended, and the rules and regulations promulgated thereunder or the "Investment Company Act." We were founded on April 16, 2004, were initially funded on June 23, 2004 and completed our initial public offering on October 8, 2004. As of March 31, 2016, we were the largest BDC with approximately \$9.4 billion of total assets.

We are externally managed by our investment adviser, Ares Capital Management, a subsidiary of Ares Management, a publicly traded, leading global alternative asset manager. Our administrator, Ares Operations, a subsidiary of Ares Management, provides certain administrative and other services necessary for us to operate.

As discussed in "Recent Developments" below, on May 23, 2016, we entered into a definitive agreement (the "Merger Agreement") under which we have agreed, subject to the satisfaction of certain closing conditions, to acquire American Capital, Ltd., a Delaware corporation ("American Capital"), in a cash and stock transaction, which we refer to as the "American Capital Acquisition." We cannot assure you that the American Capital Acquisition will be consummated as scheduled, or at all. See "Pending American Capital Acquisition" for a description of the terms of the American Capital Acquisition, "Risk Factors Risks Relating to Our Business We may fail to consummate the American Capital Acquisition" for a description of the risks associated with a failure to consummate the American Capital Acquisition and "Risk Factors Risks Relating to the American Capital Acquisition" for a description of the risks that the combined company may face if the American Capital Acquisition is consummated.

Our investment objective is to generate both current income and capital appreciation through debt and equity investments. We invest primarily in U.S. middle-market companies, where we believe the supply of primary capital is limited and the investment opportunities are most attractive. However,

1

#### Table of Contents

we may from time to time invest in larger or smaller (in particular, for investments in early stage and/or venture capital-backed) companies. We generally use the term "middle-market" to refer to companies with annual EBITDA between \$10 million and \$250 million. As used herein, EBITDA represents net income before net interest expense, income tax expense, depreciation and amortization.

We invest primarily in first lien senior secured loans (including "unitranche" loans, which are loans that combine both senior and mezzanine debt, generally in a first lien position), second lien senior secured loans and mezzanine debt, which in some cases includes an equity component. First and second lien senior secured loans generally are senior debt instruments that rank ahead of subordinated debt of a given portfolio company. Mezzanine debt is subordinated to senior loans and is generally unsecured. Our investments in corporate borrowers generally range between \$30 million and \$500 million each, investments in project finance/power generation projects generally range between \$10 million and \$200 million each and investments in early-stage and/or venture capital-backed companies generally range between \$1 million and \$25 million each. However, the investment sizes may be more or less than these ranges and may vary based on, among other things, our capital availability, the composition of our portfolio and general micro- and macro-economic factors.

To a lesser extent, we also make preferred and/or common equity investments, which have generally been non-control equity investments of less than \$20 million (usually in conjunction with a concurrent debt investment). However, we may increase the size or change the nature of these investments.

The proportion of these types of investments will change over time given our views on, among other things, the economic and credit environment in which we are operating. In connection with our investing activities, we may make commitments with respect to indebtedness or securities of a potential portfolio company substantially in excess of our final investment. In such situations, while we may initially agree to fund up to a certain dollar amount of an investment, we may subsequently syndicate or sell a portion of such amount (including, without limitation, to vehicles managed by our portfolio company, Ivy Hill Asset Management, L.P. ("IHAM")), such that we are left with a smaller investment than what was reflected in our original commitment. In addition to originating investments, we may also acquire investments in the secondary market (including purchases of a portfolio of investments).

The first and second lien senior secured loans in which we invest generally have stated terms of three to 10 years and the mezzanine debt investments in which we invest generally have stated terms of up to 10 years, but the expected average life of such first and second lien loans and mezzanine debt is generally between three and seven years. However, we may invest in loans and securities with any maturity or duration. The instruments in which we invest typically are not rated by any rating agency, but we believe that if such instruments were rated, they would be below investment grade (rated lower than "Baa3" by Moody's Investors Service, lower than "BBB" by Fitch Ratings or lower than "BBB" by Standard & Poor's Ratings Services), which, under the guidelines established by these entities, is an indication of having predominantly speculative characteristics with respect to the issuer's capacity to pay interest and repay principal. Bonds that are rated below investment grade are sometimes referred to as "high yield bonds" or "junk bonds." We may invest without limit in debt or other securities of any rating, as well as debt or other securities that have not been rated by any nationally recognized statistical rating organization.

We believe that our investment adviser, Ares Capital Management, is able to leverage the current investment platform, resources and existing relationships of Ares Management with financial sponsors, financial institutions, hedge funds and other investment firms to provide us with attractive investment opportunities. In addition to deal flow, the Ares investment platform assists our investment adviser in analyzing, structuring and monitoring investments. Ares has been in existence for over 15 years and its partners have an average of over 24 years of experience in leveraged finance, private equity, distressed debt, commercial real estate finance, investment banking and capital markets. We

#### Table of Contents

have access to Ares' investment professionals and administrative professionals, who provide assistance in accounting, finance, legal, compliance, operations, information technology and investor relations. As of March 31, 2016, Ares had approximately 340 investment professionals and approximately 525 administrative professionals.

While our primary focus is to generate current income and capital appreciation through investments in first and second lien senior secured loans and mezzanine debt and, to a lesser extent, equity securities of eligible portfolio companies, we also may invest up to 30% of our portfolio in non-qualifying assets, as permitted by the Investment Company Act. See "Regulation." Specifically, as part of this 30% basket, we may invest in entities that are not considered "eligible portfolio companies" (as defined in the Investment Company Act), including companies located outside of the United States, entities that are operating pursuant to certain exceptions under the Investment Company Act, and publicly traded entities whose public equity market capitalization exceeds the levels provided for under the Investment Company Act.

In the first quarter of 2011, the staff of the SEC (the "Staff") informally communicated to certain BDCs the Staff's belief that certain entities, which would be classified as an "investment company" under the Investment Company Act but for the exception from the definition of "investment company" set forth in Rule 3a-7 promulgated under the Investment Company Act, could not be treated as "eligible portfolio companies" (as defined in Section 2(a)(46) under the Investment Company Act) (i.e., not eligible to be included in a BDC's 70% "qualifying assets" basket). Subsequently, in August 2011 the SEC issued a concept release (the "Concept Release") which stated that "[a]s a general matter, the Commission presently does not believe that Rule 3a-7 issuers are the type of small, developing and financially troubled businesses in which the U.S. Congress intended BDCs primarily to invest" and requested comment on whether or not a 3a-7 issuer should be considered an "eligible portfolio company." We provided a comment letter in respect of the Concept Release and continue to believe that the language of Section 2(a)(46) of the Investment Company Act permits a BDC to treat as "eligible portfolio companies" entities that rely on the 3a-7 exception. However, given the current uncertainty in this area (including the language in the Concept Release) and subsequent discussions with the Staff, we have, solely for purposes of calculating the composition of our portfolio pursuant to Section 55(a) of the Investment Company Act, identified such entities, which include the SDLP (as defined below) and the SSLP (as defined below), as "non-qualifying assets" should the Staff ultimately disagree with our position.

#### **Co-Investment Programs**

## Senior Direct Lending Program

In December 2015, we established a co-investment program with Varagon Capital Partners ("Varagon") to make certain first lien senior secured loans, including certain stretch senior and unitranche loans, to U.S. middle-market companies. Varagon was formed in 2013 as a lending platform by American International Group, Inc. (NYSE:AIG) and other partners. The co-investment program is called the Senior Direct Lending Program (the "SDLP"). It is expected that the SDLP will commit and hold individual loans of up to \$300 million. We may directly co-invest with the SDLP to accommodate larger transactions. We will provide capital to the SDLP in the form of subordinated certificates (the "SDLP Certificates"), and Varagon and its clients will provide capital to the SDLP in the form of senior notes, intermediate funding notes and SDLP Certificates. It is expected that we and Varagon will own 87.5% and 12.5%, respectively, of any outstanding SDLP Certificates.

As of March 31, 2016, we and Varagon have agreed to make capital available to the SDLP of \$2.9 billion in the aggregate, of which no amounts were funded. The SDLP will be capitalized as transactions are completed. All portfolio decisions and generally all other decisions in respect of the SDLP must be approved by an investment committee of the SDLP consisting of representatives of ours

#### Table of Contents

and Varagon (with approval from a representative of each required). As of March 31, 2016, we agreed to make available to the SDLP (subject to the approval of the investment committee of the SDLP as described above) approximately \$591 million, of which no amounts were committed or funded. The SDLP Certificates will pay a coupon of LIBOR plus a stated spread and also entitle the holders thereof to receive a portion of the excess cash flow from the loan portfolio, which may result in a return to the holders of the SDLP Certificates that is greater than the stated coupon. The SDLP Certificates are junior in right of payment to the senior notes and intermediate funding notes.

#### Senior Secured Loan Program

The Company and General Electric Capital Corporation ("GECC") and GE Global Sponsor Finance LLC (collectively, "GE") have co-invested in first lien senior secured loans of middle market companies through an unconsolidated Delaware limited liability company, the Senior Secured Loan Fund LLC (d/b/a "the Senior Secured Loan Program") or the SSLP (the "SSLP"). The SSLP has been capitalized as transactions are completed. All portfolio decisions and generally all other decisions in respect of the SSLP must be approved by an investment committee of the SSLP consisting of representatives of the Company and GE (with approval from a representative of each required). We have provided capital to the SSLP in the form of subordinated certificates (the "SSLP Certificates").

In August 2015, GE completed the sale of its U.S. Sponsor Finance business, through which GE had participated with us in the SSLP, to Canada Pension Plan Investment Board ("CPPIB"). This sale excluded GE's interest in the SSLP, and the Company and GE continue to operate the SSLP. The Company and GE no longer have an obligation to present senior secured lending investment opportunities to the SSLP and since June 30, 2015, the SSLP has not made any investments related to new portfolio companies; however, the Company and GE may provide capital to support the SSLP's funding of existing commitments (see below) and other amounts to its portfolio companies. On August 24, 2015, we were advised that GECC, as the holder of the senior notes of the SSLP (the "Senior Notes"), directed State Street Bank and Trust Company, as trustee of the Senior Notes and the SSLP Certificates, pursuant to the terms of the indenture governing the Senior Notes and the SSLP Certificates, to apply all principal proceeds received by the SSLP from its investments to the repayment of the outstanding principal amount of the Senior Notes until paid in full (prior to the distribution of any such principal proceeds to the holders of the SSLP Certificates, which includes us). GECC had previously elected to waive its right to receive priority repayments on the Senior Notes from principal proceeds in most circumstances. Prior to closing the sale to CPPIB, GE had announced its intention to provide the Company and CPPIB the opportunity to work together on the SSLP on a go-forward basis. GECC has also stated that if a mutual agreement between us and CPPIB to partner on the SSLP is not reached, it intends to retain its interest in the SSLP and the SSLP would be wound down in an orderly manner. We have been in dialogue with GE and CPPIB to determine if there is an opportunity to work together; however, to date there has been no agreement in respect of the SSLP as a result of these discussions and there can be no assurance that such discussions will continue or any such agreement will be reached. In addition to discussions with CPPIB and GECC, we are also exploring other options with respect to the SSLP's portfolio, although there can be no assurance that we will pursue any of them.

As of March 31, 2016, the Company and GE had funded approximately \$7.6 billion in aggregate principal amount to the SSLP. As discussed above, we anticipate that no new investments will be made by the SSLP and that the Company and GE will only provide additional capital to support the SSLP's funding of existing commitments and other amounts to its portfolio companies. As of March 31, 2016, the SSLP had commitments to fund delayed draw loans to certain of its portfolio companies of \$145.4 million, which had been approved by the investment committee of the SSLP as described above. As of March 31, 2016, we had funded approximately \$2.0 billion in aggregate principal amount to the SSLP. Additionally, as of March 31, 2016, we had commitments to co-invest in the SSLP for our

#### Table of Contents

portion of the SSLP's commitments to fund delayed draw loans to portfolio companies of up to \$23.6 million. As of March 31, 2016, the fair value of the SSLP Certificates held by us was \$1.9 billion at fair value (including unrealized depreciation of \$48.7 million), which represented approximately 21% of our total portfolio at fair value. As of March 31, 2016, the SSLP had 38 different underlying borrowers. For more information on the SSLP, see "Management's Discussion and Analysis of Financial Condition and Results of Operations Portfolio and Investment Activity Senior Secured Loan Program."

#### Ivy Hill Asset Management, L.P.

As of March 31, 2016, our portfolio company, IHAM, an SEC-registered investment adviser, managed 16 vehicles and served as the sub-manager/sub-servicer for three other vehicles (such vehicles, the "IHAM Vehicles"). As of March 31, 2016, IHAM had assets under management of approximately \$3.6 billion. As of March 31, 2016, Ares Capital had invested approximately \$171.0 million (at amortized cost) in IHAM. In connection with IHAM's registration as a registered investment adviser, on March 30, 2012, we received exemptive relief from the SEC allowing us to, subject to certain conditions, own directly or indirectly up to 100% of IHAM's outstanding equity interests and make additional investments in IHAM. From time to time, IHAM or certain IHAM Vehicles may purchase investments from us or sell investments to us, in each case for a price equal to the fair market value of such investments determined at the time of such transactions. See Note 4 to our consolidated financial statements for the year ended December 31, 2015 and the three months ended March 31, 2016 for more information about IHAM.

#### **Ares Capital Management LLC**

Ares Capital Management, our investment adviser, is served by an origination, investment and portfolio management team of approximately 80 U.S.-based investment professionals as of March 31, 2016 and led by certain partners of the Ares Credit Group: Michael Arougheti, Kipp deVeer, Mitchell Goldstein and Michael Smith. Ares Capital Management leverages off of Ares' investment platform and benefits from the significant capital markets, trading and research expertise of Ares' investment professionals. Ares Capital Management's investment committee has 12 members comprised of certain of the U.S.-based partners of the Ares Credit Group and certain partners in the Ares Private Equity Group.

#### MARKET OPPORTUNITY

We believe that current market conditions present attractive opportunities for us to invest in middle-market companies, specifically:

We believe that many commercial and investment banks have, in recent years, de-emphasized their service and product offerings to middle-market businesses in favor of lending to large corporate clients and managing capital markets transactions. In addition, these lenders may be constrained in their ability to underwrite and hold bank loans and high yield securities for middle-market issuers as they seek to meet existing and future regulatory capital requirements. These factors may result in opportunities for alternative funding sources to middle-market companies and therefore more new-issue market opportunities for us.

We believe that the disruption and volatility in the credit markets between 2008 and 2009 reduced capital available to certain specialty finance companies and other capital providers, causing a reduction in competition. While market conditions have largely recovered from the events of 2008 and 2009, there have been continuing periods of volatility, some lasting

#### Table of Contents

longer than others. These market conditions may continue to create opportunities to achieve attractive risk-adjusted returns.

We believe that there is a lack of market participants that are willing to hold meaningful amounts of certain middle-market loans. As a result, we believe our ability to minimize syndication risk for a company seeking financing by being able to hold our loans without having to syndicate them is a competitive advantage.

We believe that middle-market companies have faced difficulty in raising debt through the capital markets. This approach to financing may become more difficult to the extent institutional investors seek to invest in larger, more liquid offerings, leaving less competition and fewer financing alternatives for middle-market companies.

We believe there is a large pool of un-invested private equity capital for middle-market businesses. We expect private equity firms will seek to leverage their investments by combining equity capital with senior secured loans and mezzanine debt from other sources such as us.

#### COMPETITIVE ADVANTAGES

We believe that we have the following competitive advantages over other capital providers to middle-market companies:

#### The Ares Platform

Ares operates three distinct but complementary investment groups, including the Ares Credit Group, the Ares Private Equity Group and the Ares Real Estate Group. We believe Ares' current investment platform provides a competitive advantage in terms of access to origination and marketing activities and diligence for us. In particular, we believe that the Ares platform provides us with an advantage through its deal flow generation and investment evaluation process. Ares' asset management platform also provides additional market information, company knowledge and industry insight that benefit our investment and due diligence process. Ares' professionals maintain extensive financial sponsor and intermediary relationships, which provide valuable insight and access to transactions and information.

### **Seasoned Management Team**

The investment professionals in the Ares Credit Group and members of our investment adviser's investment committee also have significant experience investing across market cycles. This experience also provides us with a competitive advantage in identifying, originating, investing in and managing a portfolio of investments in middle-market companies.

## **Broad Origination Strategy**

We focus on self-originating most of our investments by pursuing a broad array of investment opportunities in middle-market companies, venture capital backed businesses and power generation projects across multiple channels. We also leverage off of the extensive relationships of the broader Ares platform, including relationships with the portfolio companies in the IHAM Vehicles, to identify investment opportunities. We believe that this allows for asset selectivity and that there is a significant relationship between proprietary deal origination and credit performance. We believe that our focus on generating proprietary deal flow and lead investing also gives us greater control over capital structure, deal terms, pricing and documentation and enables us to actively manage our portfolio investments. Moreover, by leading the investment process, we are often able to secure controlling positions in credit tranches, thereby providing additional control in investment outcomes. We also have originated

## Table of Contents

substantial proprietary deal flow from middle-market intermediaries, which often allows us to act as the sole or principal source of institutional capital to the borrower.

#### Scale and Flexible Transaction Structuring

We believe that being one of the largest BDCs makes us a more desirable and flexible capital provider, especially in competitive markets. We are flexible with the types of investments we make and the terms associated with those investments. We believe this approach and experience enables our investment adviser to identify attractive investment opportunities throughout economic cycles and across a company's capital structure so we can make investments consistent with our stated investment objective and preserve principal while seeking appropriate risk adjusted returns. In addition, we have the flexibility to provide "one stop" financing with the ability to invest capital across the balance sheet and syndicate and hold larger investments than many of our competitors. We believe that the ability to underwrite, syndicate and hold larger investments benefits our stockholders by (a) potentially increasing net income and earnings through syndication, (b) increasing originated deal flow flexibility, (c) broadening market relationships and deal flow, (d) allowing us to optimize our portfolio composition and (e) allowing us to provide capital to a broader spectrum of middle-market companies, which we believe currently have limited access to capital from traditional lending sources. In addition, we believe that the ability to provide capital at every level of the balance sheet provides a strong value proposition to middle-market borrowers and our senior debt capabilities provide superior deal origination and relative value analysis capabilities compared to traditional "mezzanine only" lenders.

#### **Experience with and Focus on Middle-Market Companies**

Ares has historically focused on investments in middle-market companies and we benefit from this experience. In sourcing and analyzing deals, our investment adviser benefits from Ares' extensive network of relationships focused on middle-market companies, including management teams, members of the investment banking community, private equity groups and other investment firms with whom Ares has had long-term relationships. We believe this network enables us to identify well-positioned prospective portfolio company investments. The Ares Credit Group works closely with Ares' other investment professionals. As of March 31, 2016, Ares oversaw a portfolio of investments in approximately 1,000 companies, approximately 495 structured assets and approximately 155 properties across over 50 industries, which provides access to an extensive network of relationships and insights into industry trends and the state of the capital markets.

## **Disciplined Investment Philosophy**

In making its investment decisions, our investment adviser has adopted Ares' long-standing, consistent, credit-based investment approach that was developed over 15 years ago by its founders. Specifically, our investment adviser's investment philosophy, portfolio construction and portfolio management involve an assessment of the overall macroeconomic environment and financial markets and company-specific research and analysis. Its investment approach emphasizes capital preservation, low volatility and minimization of downside risk. In addition to engaging in extensive due diligence from the perspective of a long-term investor, our investment adviser's approach seeks to reduce risk in investments by focusing on:

businesses with strong franchises and sustainable competitive advantages;
industries with positive long-term dynamics;
businesses and industries with cash flows that are dependable and predictable;
management teams with demonstrated track records and appropriate economic incentives;
rates of return commensurate with the perceived risks;

#### Table of Contents

securities or investments that are structured with appropriate terms and covenants; and

businesses backed by experienced private equity sponsors.

#### **Extensive Industry Focus**

We seek to concentrate our investing activities in industries with a history of predictable and dependable cash flows and in which the Ares investment professionals have had extensive investment experience. Ares investment professionals have developed long-term relationships with management teams and management consultants in over 50 industries, and have accumulated substantial information and identified potential trends within these industries. In turn, we benefit from these relationships, information and identification of potential trends in making investments.

#### OPERATING AND REGULATORY STRUCTURE

Our investment activities are managed by our investment adviser, Ares Capital Management, which is a subsidiary of Ares, and supervised by our board of directors, a majority of whom are independent of Ares and its affiliates. Ares Capital Management is registered under the Investment Advisers Act of 1940, or the "Advisers Act." Under our Amended and Restated Investment Advisory and Management Agreement with Ares Capital Management, referred to herein as our "investment advisory and management agreement," we have agreed to pay Ares Capital Management base management fees based on our total assets, as defined under the Investment Company Act (other than cash and cash equivalents, but including assets purchased with borrowed funds) ("base management fees"), fees based on our net investment income ("income based fees") and fees based on our net capital gains ("capital gains incentive fees"). See "Management Investment Advisory and Management Agreement." Ares Operations provides us with certain administrative and other services necessary for us to operate pursuant to an Amended and Restated Administration Agreement, referred to herein as our "administration agreement." See "Management Administration Agreement."

As a BDC, we are required to comply with certain regulatory requirements. For example, we are not generally permitted to invest in any portfolio company in which a fund managed by Ares or any of its downstream affiliates (other than us and our downstream affiliates) currently has an investment. However, we may co-invest with funds managed by Ares or any of its downstream affiliates, subject to compliance with existing regulatory guidance, applicable regulations and our allocation procedures. Certain types of co-investment transactions would only be permitted pursuant to an exemptive order from the SEC, for which we have applied. Any such order will be subject to certain terms and conditions. Further there is no assurance that this application for exemptive relief will be granted by the SEC.

Also, while we may borrow funds to make investments, our ability to use debt is limited in certain significant aspects. See "Business Operating and Regulatory Structure" and "Regulation." In particular, BDCs must have at least 200% asset coverage calculated pursuant to the Investment Company Act (i.e., we are permitted to borrow one dollar for every dollar we have in assets less all liabilities and indebtedness not represented by senior securities issued by us) in order to incur debt or issue preferred stock (which we refer to collectively as "senior securities"), which requires us to finance our investments with at least as much equity as senior securities in the aggregate. Certain of our credit facilities also require that we maintain asset coverage of at least 200%.

In addition, as a consequence of us being a regulated investment company ("RIC") under the Internal Revenue Code of 1986, as amended (the "Code") for U.S. federal income tax purposes, our asset growth is dependent on our ability to raise equity capital through the issuance of common stock. RICs generally must distribute substantially all of their investment company taxable income (as defined under the Code) to stockholders as dividends in order to preserve their status as a RIC and not be subject to additional U.S. federal corporate-level taxes. This requirement, in turn, generally prevents us

## Table of Contents

from using our earnings to support our operations, including making new investments. See "Certain Material U.S. Federal Income Tax Considerations."

## **ACQUISITION OPPORTUNITIES**

We believe the recent volatility in the credit markets has increased the likelihood of further consolidation in our industry. To that end, we are evaluating (and expect to continue to evaluate in the future) a number of potential strategic opportunities, including acquisitions of:

asset portfolios;

other private and public finance companies, business development companies and asset managers; and

selected secondary market assets.

In this regard, on May 23, 2016 we entered into a definitive agreement to acquire American Capital in a cash and stock transaction. See "Recent Developments" American Capital Acquisition" for more information.

We have been in, and from time to time may engage in, discussions with counterparties in respect of various potential strategic acquisition and investment transactions, including potential acquisitions of other finance companies, business development companies and asset managers. Some of these transactions could be material to our business and, if consummated, could be difficult to integrate, result in increased leverage or dilution and/or subject us to unexpected liabilities. However, other than in connection with the American Capital Acquisition, none of these discussions has progressed to the point at which the consummation of any such transaction could be deemed to be probable or reasonably certain as of the date of this prospectus. Consummation of any such transaction would be subject to completion of due diligence, finalization of key business and financial terms (including price) and negotiation of final definitive documentation as well as a number of other factors and conditions including, without limitation, the approval of our board of directors, any required third party consents and, in certain cases, the approval of our stockholders. We cannot predict how quickly the terms of any such transaction could be finalized, if at all.

Accordingly, there can be no assurance that such transaction would be consummated. In connection with evaluating potential strategic acquisition and investment transactions, we have, and may in the future, incur significant expenses for the evaluation and due diligence investigation of these potential transactions.

## **INDEBTEDNESS**

As of March 31, 2016, we had approximately \$4.1 billion in aggregate principal amount of total outstanding indebtedness, approximately \$2.7 billion aggregate principal amount of which was unsecured indebtedness of Ares Capital, approximately \$1.2 billion aggregate principal amount of which was secured indebtedness at the Ares Capital level and approximately \$0.2 billion aggregate principal amount of which was secured indebtedness of our consolidated subsidiaries.

For more information on the Company's debt, see "Management's Discussion and Analysis of Financial Condition and Results of Operations Financial Condition, Liquidity and Capital Resources."

## RECENT DEVELOPMENTS

## **American Capital Acquisition**

On May 23, 2016, we entered into a definitive agreement to acquire American Capital in a cash and stock transaction. American Capital is an internally managed closed-end, non-diversified management investment company that has elected to be regulated as a BDC under the Investment Company Act.

#### Table of Contents

While there can be no assurances as to the exact timing, or that the American Capital Acquisition will be completed at all, we expect to complete the American Capital Acquisition as early as the fourth quarter of 2016. The consummation of the American Capital Acquisition is subject to certain conditions, including, among others, American Capital stockholder approval, Ares Capital stockholder approval, the successful completion of the Mortgage Manager Sale (as defined below), required regulatory approvals (including expiration of the waiting period under the Hart-Scott-Rodino Antitrust Improvements Act of 1976, as amended, or the "HSR Act"), receipt of certain third party consents, and other customary closing conditions.

We cannot assure you that the American Capital Acquisition will be consummated as scheduled, or at all. See "Pending American Capital Acquisition" for a more detailed description of the terms of the American Capital Acquisition, "Risk Factors Risks Relating to Our Business We may fail to consummate the American Capital Acquisition" for a description of the risks associated with a failure to consummate the American Capital Acquisition and "Risk Factors Risks Relating to the American Capital Acquisition" for a description of the risks that the combined company may face if the American Capital Acquisition is consummated.

In connection with the American Capital Acquisition, we entered into an agreement with our investment adviser, dated May 23, 2016, pursuant to which our investment adviser will (i) provide \$275 million of cash consideration payable to American Capital stockholders in accordance with the terms and conditions set forth in the Merger Agreement at closing and (ii) waive, for each of the first ten calendar quarters beginning with the first full calendar quarter after the closing of the American Capital Acquisition, the lesser of (x) \$10 million of income based fees and (y) the amount of income based fees for such quarter, to the extent earned and payable by us in such quarter pursuant to and as calculated under our investment advisory and management agreement, in each case, subject to the consummation of the American Capital Acquisition.

## **Other Recent Developments**

In April 2016, we entered into an agreement to amend and restate the Revolving Credit Facility (as defined below) that, among other things, (a) extended the expiration of the revolving period for certain lenders electing to extend their commitments in an amount equal to \$1.195 billion from May 4, 2019 to May 4, 2020, during which period we, subject to certain conditions, may make borrowings under the Revolving Credit Facility, (b) extended the stated maturity date for certain lenders electing to extend their commitments in an amount equal to \$1.195 billion from May 4, 2020 to May 4, 2021, (c) permitted certain lenders electing not to extend their commitments in an amount equal to \$70 million to remain subject to the existing revolving period and stated maturity in respect of their non-extending commitments, and (d) modified the debt and lien provisions of the Revolving Credit Facility to, among other things, (i) expand the types of additional debt that may be secured by certain assets of ours on a *pari passu* basis with the Revolving Credit Facility, subject to certain limitations, and (ii) increase the amount of additional secured debt permitted to be incurred by us, subject to certain conditions. The size of the Revolving Credit Facility is \$1.265 billion following the amendment and restatement thereof. The Revolving Credit Facility includes an "accordion" feature that allows us, under certain circumstances, to increase the size of the facility by an amount up to \$632.5 million.

In April 2016, our board of directors authorized an extension of our stock repurchase program through February 28, 2017. Our stock repurchase program was set to expire on September 30, 2016. Under the stock repurchase program, we were able to repurchase up to \$100 million in the aggregate of our outstanding common stock in the open market at a price per share that met certain thresholds below the net asset value per share of our common stock, in accordance with the guidelines specified in Rule 10b-18 of the Securities Exchange Act of 1934, as amended. The timing, manner, price and amount of any share repurchases were determined by us, in our discretion, based upon the evaluation

#### Table of Contents

of economic and market conditions, stock price, applicable legal and regulatory requirements and other factors. As of March 31, 2016, we had repurchased a total of 514,677 shares of our common stock in the open market under the stock repurchase program since its inception in September 2015, at an average price of \$13.92 per share, including commissions paid, leaving approximately \$92.8 million available for additional repurchases under the program. In May 2016, in connection with the American Capital Acquisition, we suspended our stock repurchase program pending the consummation of the Merger Agreement.

In June 2016, we repaid in full the \$230 million aggregate principal amount outstanding of the June 2016 Convertible Notes (as defined below) upon their maturity. We used amounts available under our revolving credit facilities to repay the June 2016 Convertible Notes.

From April 1, 2016 through April 27, 2016, we made new investment commitments of approximately \$123 million, of which \$123 million were funded. Of these new commitments, 69% were in second lien senior secured loans, 29% were in senior subordinated loans and 2% were in other equity securities. Of the approximately \$123 million of new investment commitments, 69% were floating rate, 29% were fixed rate and 2% were non-interest bearing. The weighted average yield of debt and other income producing securities funded during the period at amortized cost was 11.5%. We may seek to sell all or a portion of these new investment commitments, although there can be no assurance that we will be able to do so.

From April 1, 2016 through April 27, 2016, we exited approximately \$335 million of investment commitments. Of these investment commitments, 61% were second lien senior secured loans, 29% were first lien senior secured loans, 7% were senior subordinated loans and 3% were other equity securities. Of the approximately \$335 million of exited investment commitments, 88% were floating rate, 9% were fixed rate and 3% were non-interest bearing. The weighted average yield of debt and other income producing securities exited or repaid during the period at amortized cost was 9.7%. On the approximately \$335 million of investment commitments exited from April 1, 2016 through April 27, 2016, we recognized total net realized gains of approximately \$23 million.

In addition, as of April 27, 2016, we had an investment backlog and pipeline of approximately \$260 million and \$210 million, respectively. Investment backlog includes transactions approved by our investment adviser's investment committee and/or for which a formal mandate, letter of intent or a signed commitment have been issued, and therefore we believe are likely to close. Investment pipeline includes transactions where due diligence and analysis are in process, but no formal mandate, letter of intent or signed commitment have been issued. The consummation of any of the investments in this backlog and pipeline depends upon, among other things, one or more of the following: satisfactory completion of our due diligence investigation of the prospective portfolio company, our acceptance of the terms and structure of such investment and the execution and delivery of satisfactory transaction documentation. In addition, we may sell all or a portion of these investments and certain of these investments may result in the repayment of existing investments. We cannot assure you that we will make any of these investments or that we will sell all or any portion of these investments.

## RISK FACTORS

Investing in Ares Capital involves risks. The following is a summary of the principal risks that you should carefully consider before investing in our securities. In addition, see "Risk Factors" beginning on page 26 for a more detailed discussion of the principal risks as well as certain other risks you should carefully consider before deciding to invest in our securities.

The capital markets may experience periods of disruption and instability. Such market conditions may materially and adversely affect debt and equity capital markets, which may have a negative impact on our business and operations.

#### Table of Contents

Uncertainty about the financial stability of the United States, China and several countries in the European Union (EU) could have a significant adverse effect on our business, financial condition and results of operations.

Our shares of common stock have traded at a discount from net asset value and may do so again, which could limit our ability to raise additional equity capital.

Our ability to grow depends on our ability to raise capital.

A failure on our part to maintain our status as a BDC would significantly reduce our operating flexibility and a failure to maintain our status as a RIC may subject us to additional corporate-level income taxes.

We are dependent upon certain key personnel of Ares for our future success and upon their access to other Ares investment professionals.

We borrow money, which magnifies the potential for gain or loss on amounts invested, subjects us to certain covenants with which we must comply and may increase the risk of investing with us.

We operate in a highly competitive market for investment opportunities.

We are exposed to risks associated with changes in interest rates.

Most of our portfolio investments are not publicly traded and, as a result, the fair value of these investments may not be readily determinable. Additionally, to the extent that we need liquidity and need to sell assets, the lack of liquidity in our investments may adversely affect our business.

Our financial condition and results of operations could be negatively affected if a significant investment fails to perform as expected.

There are significant potential conflicts of interest that could impact our investment returns.

Declines in market prices and liquidity in the corporate debt markets can result in significant net unrealized depreciation of our portfolio, which in turn would reduce our net asset value.

Economic recessions or downturns could impair our portfolio companies and harm our operating results.

Our investments, which are primarily in middle-market companies, may be risky and we could lose all or part of our investment.

Our portfolio companies may be highly leveraged.

Our credit ratings may not reflect all risks of an investment in our debt securities.

We may fail to consummate the American Capital Acquisition.

Consummation of the American Capital Acquisition will cause immediate dilution to our stockholders' voting interests in us and may cause immediate dilution to the net asset value per share of our common stock.

We may be unable to realize the benefits anticipated by the American Capital Acquisition, including estimated cost savings and synergies, or it may take longer than anticipated to achieve such benefits.

## Table of Contents

Termination of the Merger Agreement could negatively impact us and, under certain circumstances, the Company and American Capital are obligated to pay each other a termination fee upon termination of the Merger Agreement.

## **OUR CORPORATE INFORMATION**

Our administrative offices are located at 2000 Avenue of the Stars, 12th Floor, Los Angeles, California 90067, telephone number (310) 201-4200, and our executive offices are located at 245 Park Avenue, 44th Floor, New York, New York 10167, telephone number (212) 750-7300.

13

## Table of Contents

#### **OFFERINGS**

We may offer, from time to time, in one or more offerings or series, up to \$3,000,000,000 of our common stock, preferred stock, debt securities, subscription rights to purchase shares of our common stock, warrants representing rights to purchase shares of our common stock, preferred stock or debt securities, or units comprised of any combination of the foregoing, on terms to be determined at the time of the offering. We will offer our securities at prices and on terms to be set forth in one or more supplements to this prospectus. The offering price per share of our common stock, less any underwriting commissions or discounts, generally will not be less than the net asset value per share of our common stock at the time of an offering. However, we may issue shares of our common stock pursuant to this prospectus at a price per share that is less than our net asset value per share (a) in connection with a rights offering to our existing stockholders, (b) with the prior approval of the majority of our common stockholders or (c) under such other circumstances as the SEC may permit. Any such issuance of shares of our common stock below net asset value may be dilutive to the net asset value of our common stock. See "Risk Factors Risks Relating to Offerings Pursuant to this Prospectus."

Pursuant to approval granted at a special meeting of stockholders held on May 12, 2016, we currently are permitted to sell or otherwise issue shares of our common stock at a price below net asset value, subject to certain limitations and determinations that must be made by our board of directors. Such stockholder approval expires on May 12, 2017.

We may offer our securities directly to one or more purchasers, including existing stockholders in a rights offering, through agents that we designate from time to time or to or through underwriters or dealers. The prospectus supplement relating to each offering will identify any agents or underwriters involved in the sale of our securities, and will set forth any applicable purchase price, fee, commission or discount arrangement between us and our agents or underwriters or among our underwriters or the basis upon which such amount may be calculated. See "Plan of Distribution." We may not sell any of our securities through agents, underwriters or dealers without delivery of a prospectus supplement describing the method and terms of the offering of our securities.

Set forth below is additional information regarding offerings of our securities:

Use of proceeds Unless otherwise specified in a prospectus supplement, we intend to use the net proceeds from the sale of our securities for general corporate purposes, which include, among other things, (a) investing in portfolio companies in accordance with our investment objective and (b) repaying indebtedness. Each supplement to this prospectus relating to an offering will more fully identify the use of the proceeds from such offering. See "Use of Proceeds." Distributions We currently intend to pay dividends or make other distributions to our stockholders on a quarterly basis out of assets legally available for distribution. We may also pay additional dividends or make additional distributions to our stockholders from time to time. Our quarterly and additional dividends or distributions, if any, will be determined by our board of directors. For more information, see "Price Range of Common Stock and Distributions."

## Table of Contents

Taxation

Dividend reinvestment plan

The NASDAQ Global Select Market symbol Anti-takeover provisions

Leverage

We have elected to be treated as a RIC for U.S. federal income tax purposes. As a RIC, we generally will not pay U.S. federal corporate-level income taxes on any income and gain that we distribute to our stockholders as dividends on a timely basis. Among other things, in order to maintain our RIC status, we must meet specified source of income and asset diversification requirements and distribute annually generally an amount equal to at least 90% of our investment company taxable income, out of assets legally available for distribution. See "Risk Factors Risks Relating to Our Business We may be subject to additional corporate-level income taxes if we fail to maintain our status as a RIC" and "Price Range of Common Stock and Distributions."

We have a dividend reinvestment plan for our stockholders. This is an "opt out" dividend reinvestment plan. As a result, if we declare a cash dividend, then stockholders' dividends will be automatically reinvested in additional shares of our common stock, unless they specifically "opt out" of the dividend reinvestment plan so as to receive cash. Stockholders whose cash dividends are reinvested in additional shares of our common stock will be subject to the same U.S. federal, state and local tax consequences as stockholders who elect to receive their dividends in cash. See "Dividend Reinvestment Plan."

#### "ARCC"

Our board of directors is divided into three classes of directors serving staggered three-year terms. This structure is intended to provide us with a greater likelihood of continuity of management, which may be necessary for us to realize the full value of our investments. A staggered board of directors also may serve to deter hostile takeovers or proxy contests, as may certain other measures adopted by us. See "Description of Our Capital Stock." We borrow funds to make additional investments. We use this practice, which is known as "leverage," to attempt to increase returns to our stockholders, but it involves significant risks. See "Risk Factors," "Senior Securities" and "Regulation Indebtedness and Senior Securities." With certain limited exceptions, we are only allowed to borrow amounts such that our asset coverage, as calculated pursuant to the Investment Company Act, equals at least 200% after such borrowing. The amount of leverage that we employ at any particular time will depend on our investment adviser's and our board of directors' assessments of market and other factors at the time of any proposed borrowing.

15

## Table of Contents

Management arrangements

Available information

Ares Capital Management serves as our investment adviser. Ares Operations serves as our administrator. For a description of Ares Capital Management, Ares Operations, Ares and our contractual arrangements with these companies, see "Management Investment Advisory and Management Agreement," and " Administration Agreement."

We are required to file periodic reports, proxy statements and other information with the SEC. This information is available free of charge by calling us collect at (310) 201-4200 or on our website at www.arescapitalcorp.com. Information contained on our website is not incorporated into this prospectus and you should not consider such information to be part of this prospectus. Such information is also available from the EDGAR database on the SEC's website at www.sec.gov.

16

#### Table of Contents

#### FEES AND EXPENSES

The following table is intended to assist you in understanding the costs and expenses that an investor in our common stock will bear, directly or indirectly, based on the assumptions set forth below. We caution you that some of the percentages indicated in the table below are estimates and may vary. Except where the context suggests otherwise, whenever this table contains a reference to our fees or expenses, we will pay such fees and expenses out of our net assets and, consequently, stockholders will indirectly bear such fees or expenses as investors in Ares Capital.

Stockholder transaction expenses (as a percentage of offering price):		
Sales load		(1)
Offering expenses		(2)
Dividend reinvestment plan expenses	None	(3)
Total stockholder transaction expenses paid		(4)

Annual expenses (as a percentage of consolidated net assets attributable to common stock)(5):

Base management fees	2.73%(6)
Income based fees and capital gains incentive fees	2.33%(7)
Interest payments on borrowed funds	3.89%(8)
Other expenses	1.35%(9)
Acquired fund fees and expenses	0.00%(10)
Total annual expenses	10.30%(11)

- In the event that the securities to which this prospectus relates are sold to or through underwriters, a corresponding prospectus supplement will disclose the applicable sales load (underwriting discount or commission). Purchases of shares of our common stock on the secondary market are not subject to sales charges but may be subject to brokerage commissions or other charges. The table does not include any sales load that stockholders may have paid in connection with their purchase of shares of our common stock.
- (2) The related prospectus supplement will disclose the estimated amount of offering expenses, the offering price and the offering expenses borne by us as a percentage of the offering price.
- (3) The expenses of the dividend reinvestment plan are included in "Other expenses."
- (4)

  The related prospectus supplement will disclose the offering price and the total stockholder transaction expenses as a percentage of the offering price.
- (5)

  The "consolidated net assets attributable to common stock" used to calculate the percentages in this table is our average net assets of \$5.2 billion for the three months ended March 31, 2016.

(6)

Our base management fee is currently 1.5% of our total assets (other than cash and cash equivalents) (which includes assets purchased with borrowed amounts). Our base management fee has been estimated by multiplying our average total assets (assuming we maintain no cash or cash equivalents) for the three months ended March 31, 2016 by 1.5%. The 2.73% reflected on the table is higher than 1.5% because it is calculated on our average net assets (rather than our average total assets) for the same period. See "Management Investment Advisory and Management Agreement."

(7)

This item represents our investment adviser's income based fees and capital gains incentive fees estimated by annualizing income based fees for the three months ended March 31, 2016 and the capital gains incentive fee expense accrued in accordance with U.S. generally accepted accounting principles ("GAAP") for the three months ended March 31, 2016, even though no capital gains

17

## Table of Contents

incentive fee was actually payable under the investment advisory and management agreement as of March 31, 2016.

GAAP requires that the capital gains incentive fee accrual consider the cumulative aggregate unrealized capital appreciation in the calculation, as a capital gains incentive fee would be payable if such unrealized capital appreciation were realized, even though such unrealized capital appreciation is not permitted to be considered in calculating the fee actually payable under the Investment Company Act or the investment advisory and management agreement. This GAAP accrual is calculated using the aggregate cumulative realized capital gains and losses and aggregate cumulative unrealized capital depreciation included in the calculation of the capital gains incentive fee actually payable under the investment advisory and management agreement plus the aggregate cumulative unrealized capital appreciation. If such amount is positive at the end of a period, then GAAP requires us to record a capital gains incentive fee equal to 20% of such cumulative amount, less the aggregate amount of actual capital gains incentive fees paid or capital gains incentive fees accrued under GAAP in all prior periods. The resulting accrual for any capital gains incentive fee under GAAP in a given period may result in an additional expense if such cumulative amount is greater than in the prior period or a reversal of previously recorded expense if such cumulative amount is less than in the prior period. If such cumulative amount is negative, then there is no accrual. There can be no assurance that such unrealized capital appreciation will be realized in the future or that the amount accrued for will ultimately be paid.

For purposes of this table, we have assumed that these fees will be payable (in the case of the capital gains incentive fee) and that they will remain constant, although they are based on Ares Capital's performance and will not be paid unless Ares Capital achieves certain goals. We expect to invest or otherwise utilize all of the net proceeds from securities registered under the registration statement of which this prospectus is a part pursuant to a particular prospectus supplement within three months of the date of the offering pursuant to such prospectus supplement and may have capital gains and interest income that could result in the payment of these fees to our investment adviser in the first year after completion of offerings pursuant to this prospectus. Since our initial public offering through March 31, 2016, the average quarterly fees accrued related to income based fees and capital gains incentive fees (including capital gains incentive fees accrued under GAAP even though they may not be payable) has been approximately 0.71% of our weighted average net assets (2.82% on an annualized basis). For more detailed information on the calculation of our income based fees and capital gains incentive fees, please see below. For more detailed information about income based fees and capital gains incentive fees previously incurred by us, please see Note 3 to our consolidated financial statements for the year ended December 31, 2015 and the three months ended March 31, 2016.

Income based fees are payable quarterly in arrears in an amount equal to 20% of our pre-incentive fee net investment income (including interest that is accrued but not yet received in cash), subject to a 1.75% quarterly (7.0% annualized) hurdle rate and a "catch- up" provision measured as of the end of each calendar quarter. Under this provision, in any calendar quarter, our investment adviser receives no income based fees until our net investment income equals the hurdle rate of 1.75% but then receives, as a "catch-up," 100% of our pre-incentive fee net investment income with respect to that portion of such pre-incentive fee net investment income, if any, that exceeds the hurdle rate but is less than 2.1875%. The effect of this provision is that, if pre-incentive fee net investment income exceeds 2.1875% in any calendar quarter, our investment adviser will receive 20% of our pre-incentive fee net investment income as if a hurdle rate did not apply.

Capital gains incentive fees are payable annually in arrears in an amount equal to 20% of our realized capital gains on a cumulative basis from inception through the end of the year, if any, computed net of all realized capital losses and unrealized capital depreciation on a cumulative basis, less the aggregate amount of capital gains incentive fees paid in all prior years.

#### **Table of Contents**

We will defer cash payment of any income based fees and capital gains incentive fees otherwise earned by our investment adviser if, during the most recent four full calendar quarter period ending on or prior to the date such payment is to be made, the sum of (a) our aggregate distributions to our stockholders and (b) our change in net assets (defined as total assets less indebtedness and before taking into account any income based fees or capital gains incentive fees accrued during the period) is less than 7.0% of our net assets (defined as total assets less indebtedness) at the beginning of such period. Any deferred income based fees and capital gains incentive fees are carried over for payment in subsequent calculation periods to the extent such payment is payable under the investment advisory and management agreement.

These calculations will be adjusted for any share issuances or repurchases.

See "Management Investment Advisory and Management Agreement."

- "Interest payments on borrowed funds" represents our interest expenses estimated by annualizing our actual interest and credit facility expenses incurred for the three months ended March 31, 2016. During the three months ended March 31, 2016, our average outstanding borrowings were approximately \$4.1 billion and cash paid for interest expense was \$57.6 million. We had outstanding borrowings of approximately \$4.1 billion (with a carrying value of approximately \$4.0 billion) as of March 31, 2016. This item is based on our assumption that our borrowings and interest costs after an offering will remain similar to those prior to such offering. The amount of leverage that we employ at any particular time will depend on, among other things, our investment adviser's and our board of directors' assessment of market and other factors at the time of any proposed borrowing. See "Risk Factors Risks Relating to Our Business We borrow money, which magnifies the potential for gain or loss on amounts invested and may increase the risk of investing with us."
- Includes our overhead expenses, including payments under our administration agreement, based on our allocable portion of overhead and other expenses incurred by Ares Operations in performing its obligations under the administration agreement, and income taxes. Such expenses are estimated by annualizing "Other expenses" for the three months ended March 31, 2016. The holders of shares of our common stock (and not the holders of our debt securities or preferred stock, if any) indirectly bear the cost associated with our annual expenses. See "Management Administration Agreement."
- The Company's stockholders indirectly bear the expenses of underlying funds or other investment vehicles that would be investment companies under section 3(a) of the Investment Company Act but for the exceptions to that definition provided for in sections 3(c)(1) and 3(c)(7) of the Investment Company Act ("Acquired Funds") in which the Company invests. This amount includes the estimated annual fees and expenses of Acquired Funds in which the Company is invested as of March 31, 2016. Certain of these Acquired Funds are subject to management fees, which generally range from 1% to 2.5% of total net assets, or incentive fees, which generally range between 15% to 25% of net profits. When applicable, fees and expenses estimates are based on historic fees and expenses for the Acquired Funds. For those Acquired Funds with little or no operating history, fees and expenses are estimates based on expected fees and expenses stated in the Acquired Funds' offering memorandum, private placement memorandum or other similar communication without giving effect to any performance. Future fees and expenses for these Acquired Funds may be substantially higher or lower because certain fees and expenses are based on the performance of the Acquired Funds, which may fluctuate over time.
- "Total annual expenses" as a percentage of consolidated net assets attributable to common stock are higher than the total annual expenses percentage would be for a company that is not leveraged. We borrow money to leverage and increase our total assets. The SEC requires that the "Total annual expenses" percentage be calculated as a percentage of net assets (defined as total

## Table of Contents

assets less indebtedness and before taking into account any income based fees or capital gains incentive fees accrued during the period), rather than the total assets, including assets that have been funded with borrowed monies.

## **Example**

The following example demonstrates the projected dollar amount of total cumulative expenses over various periods with respect to a hypothetical investment in our common stock. In calculating the following expense amounts, we have assumed that we would have no additional leverage, that none of our assets are cash or cash equivalents, and that our annual operating expenses would remain at the levels set forth in the table above. Income based fees and the capital gains incentive fees under the investment advisory and management agreement, which, assuming a 5% annual return, would either not be payable or have an insignificant impact on the expense amounts shown below, are not included in the example, except as specifically set forth below. Transaction expenses are not included in the following example. In the event that shares to which this prospectus relates are sold to or through underwriters, a corresponding prospectus supplement will restate this example to reflect the applicable sales load.

	1 y	ear	3 y	ears	5 y	ears	10 y	years
You would pay the following expenses on a \$1,000 common stock investment, assuming a								
5% annual return (none of which is subject to the capital gains incentive fee)(1)	\$	82	\$	238	\$	384	\$	710
You would pay the following expenses on a \$1,000 common stock investment, assuming a								
5% annual return resulting entirely from net realized capital gains (all of which is subject to								
the capital gains incentive fee)(2)	\$	92	\$	265	\$	427	\$	781

- (1) Assumes that we will not realize any capital gains computed net of all realized capital losses and unrealized capital depreciation.
- Assumes no unrealized capital depreciation and a 5% annual return resulting entirely from net realized capital gains and not otherwise deferrable under the terms of the investment advisory and management agreement and therefore subject to the capital gains incentive fee.

The foregoing table is to assist you in understanding the various costs and expenses that an investor in our common stock will bear directly or indirectly. While the example assumes, as required by the SEC, a 5% annual return, our performance will vary and may result in a return greater or less than 5%. If we achieve sufficient returns on our investments, including through the realization of capital gains, to trigger income based fees or capital gains incentive fees of a material amount, our expenses, and returns to our investors, would be higher. In addition, while the example assumes reinvestment of all dividends and distributions at net asset value, if our board of directors authorizes and we declare a cash dividend, participants in our dividend reinvestment plan who have not otherwise elected to receive cash will receive a number of shares of our common stock, determined by dividing the total dollar amount of the dividend payable to a participant by the market price per share of our common stock at the close of trading on the valuation date for the dividend. See "Dividend Reinvestment Plan" for additional information regarding our dividend reinvestment plan.

This example and the expenses in the table above should not be considered a representation of our future expenses as actual expenses (including the cost of debt, if any, and other expenses) that we may incur in the future and such actual expenses may be greater or less than those shown.

#### Table of Contents

#### SELECTED CONDENSED CONSOLIDATED FINANCIAL DATA OF ARES CAPITAL

The following selected financial and other data as of and for the years ended December 31, 2015, 2014, 2013, 2012 and 2011 are derived from our consolidated financial statements, which have been audited by KPMG LLP, an independent registered public accounting firm whose report thereon is included elsewhere in this prospectus. The selected financial and other data as of and for the three months ended March 31, 2016 and March 31, 2015 and other quarterly financial information is derived from our unaudited financial statements, but in the opinion of management, reflects all adjustments (consisting only of normal recurring adjustments) that are necessary to present fairly the results of such interim periods. Interim results as of and for the three months ended March 31, 2016 are not necessarily indicative of the results that may be expected for the year ending December 31, 2016. The data should be read in conjunction with our consolidated financial statements and notes thereto and "Management's Discussion and Analysis of Financial Condition and Results of Operations" and "Senior Securities," which are included elsewhere in this prospectus or the accompanying prospectus supplement.

## Table of Contents

# ARES CAPITAL CORPORATION AND SUBSIDIARIES SELECTED FINANCIAL DATA

As of and For the Three Months Ended March 31, 2016 and March 31, 2015 and As of and For the Years Ended December 31, 2015, 2014, 2013, 2012 and 2011 (dollar amounts in millions, except per share data and as otherwise indicated)

	1	As of and Three Mor Marc	ıths	Ended		As	of	and For tl	he Y	ear Ende	31,			
		2016		2015		2015 2014			2013			2012		2011
Total Investment Income	\$	248.0	\$	253.2	\$	1,025.4	\$	989.0	\$	881.7	\$	748.0	\$	634.5
Total Expenses		130.1		128.0		499.8		532.9		437.2		387.9		344.6
Net Investment Income Before Income Taxes		117.9		125.2		525.6		456.1		444.5		360.1		289.9
Income Tax Expense, Including Excise Tax		5.2		3.5		17.8		18.3		14.1		11.2		7.5
Net Investment Income		112.7		121.7		507.8		437.8		430.4		348.9		282.4
Net Realized and Unrealized Gains (Losses) on Investments, Foreign Currencies, Extinguishment of Debt and Other Assets Net Increase in Stockholders' Equity Resulting from Operations	\$	18.8	\$	(21.1)	\$	(129.1)	\$	153.2 591.0	\$	58.1 488.5	\$	159.3	\$	37.1 319.5
Per Share Data:														
Net Increase in Stockholder's Equity Resulting from Operations:														
Basic	\$	0.42	\$	0.32	\$	1.20	\$	1.94	\$	1.83	\$	2.21	\$	1.56
Diluted	\$	0.42	\$	0.32	\$	1.20	\$	1.94	\$	1.83	\$	2.21	\$	1.56
Cash Dividends Declared and Payable(1)	\$	0.38	\$	0.43	\$	1.57	\$	1.57	\$	1.57	\$	1.60	\$	1.41
Net Asset Value	\$	16.50	\$	16.71	\$	16.46	\$	16.82	\$	16.46	\$	16.04	\$	15.34
Total Assets(2)	\$	9,365.5	\$	8,878.7	\$	9,506.8	\$	9,454.3	\$	8,093.7	\$	6,360.6	\$	5,359.7
Total Debt (Carrying Value)(2)	\$	3,984.8	\$	3,390.4	\$	4,113.9	\$		-	2,938.5	\$	2,155.3	\$	2,045.9
	\$ \$	. ,		-,	- 1			. ,	\$	-,	\$	- /		

Cash Dividends Declared and Payable(1)	\$ 0.38	\$	0.43	\$	1.57	\$	1.57	\$	1.57	\$	1.60	\$	1.41
Net Asset Value	\$ 16.50	\$	16.71	\$	16.46	\$	16.82	\$	16.46	\$	16.04	\$	15.34
Total Assets(2)	\$ 9,365.5	\$	8,878.7	\$	9,506.8	\$	9,454.3	\$	8,093.7	\$	6,360.6	\$	5,359.7
Total Debt (Carrying Value)(2)	\$ 3,984.8	\$	3,390.4	\$	4,113.9	\$	3,881.0	\$	2,938.5	\$	2,155.3	\$	2,045.9
Total Debt (Principal Amount)	\$ 4,062.6	\$	3,499.6	\$	4,196.6	\$	3,999.3	\$	3,078.8	\$	2,293.8	\$	2,170.5
Total Stockholders' Equity	\$ 5,179.9	\$	5,255.4	\$	5,173.3	\$	5,283.7	\$	4,904.4	\$	3,988.3	\$	3,147.3
Other Data:													
Number of Portfolio Companies at Period End(3)	220		201		218		205		193		152		141
Principal Amount of Investments Purchased	\$ 498.3	\$	577.7	\$	3,905.0	\$	4,534.3	\$	3,493.2	\$	3,161.6	\$	3,239.0
Principal Amount of Investments Sold and Repayments	\$ 483.4	\$	1,084.0	\$	3,651.3	\$	3,212.8	\$	1,801.4	\$	2,482.9	\$	2,468.2
Total Return Based on Market Value(4)	6.8%	6	12.89	b	1.39	6	(3.3)	%	10.5%	o o	23.6%	'o	2.3%
Total Return Based on Net Asset Value(5)	2.5%	6	1.99	ó	7.29	6	11.8%	)	11.4%	o o	14.3%	6	10.5%
Weighted Average Yield of Debt and Other Income Producing													
Securities at Fair Value(6):	10.3%	6	10.59	b	10.39	6	10.1%	)	10.4%	'o	11.3%	6	12.0%
Weighted Average Yield of Debt and Other Income Producing													
Securities at Amortized Cost(6):	10.1%	6	10.59	ó	10.19	6	10.1%	)	10.4%	ó	11.4%	'o	12.1%

Includes an additional dividend of \$0.05 per share paid in the three months ended March 31, 2015, an additional dividend of \$0.05 per share paid in the year ended December 31, 2015, an additional dividend of \$0.05 per share paid in the year ended December 31, 2014, an additional dividend of \$0.05 per share paid in the year ended December 31, 2013 and additional dividends of \$0.10 per share in the aggregate paid in the year ended December 31, 2012

<sup>(2)</sup>Certain prior year amounts have been reclassified to conform to the 2016 presentation. In particular, unamortized debt issuance costs were previously included in other assets and were reclassified to long-term debt as a result of the adoption of Accounting Standards Update ("ASU") 2015-03,

Interest Imputation of Interest (Topic 835): Simplifying the Presentation of Debt Issuance Costs during the first quarter of 2016.

- (3) Includes commitments to portfolio companies for which funding had yet to occur.
- For the three months ended March 31, 2016, the total return based on market value equaled the increase of the ending market value at March 31, 2016 of \$14.84 per share from the ending market value at December 31, 2015 of \$14.25 per share plus the declared and payable dividends of \$0.38 per share for the three months ended March 31, 2016, divided by the market value at December 31, 2015. For the three months ended March 31, 2015, the total return based on market value equaled the increase of the ending market value at March 31, 2015 of \$17.17 per share from the ending market value at December 31, 2014 of \$15.61 per share plus the declared and payable dividends of \$0.43 per share for the three months ended March 31, 2015, divided by the market value at December 31, 2014. For the year ended December 31, 2015, the total

22

#### **Table of Contents**

return based on market value equaled the decrease of the ending market value at December 31, 2015 of \$14.25 per share from the ending market value at December 31, 2014 of \$15.61 per share plus the declared and payable dividends of \$1.57 per share for the year ended December 31, 2015, divided by the market value at December 31, 2014. For the year ended December 31, 2014, the total return based on market value equaled the decrease of the ending market value at December 31, 2014 of \$15.61 per share from the ending market value at December 31, 2013 of \$17.77 per share plus the declared and payable dividends of \$1.57 per share for the year ended December 31, 2014, divided by the market value at December 31, 2013. For the year ended December 31, 2013, the total return based on market value equaled the increase of the ending market value at December 31, 2012 of \$17.50 per share plus the declared and payable dividends of \$1.57 per share for the year ended December 31, 2013, divided by the market value at December 31, 2012. For the year ended December 31, 2012, the total return based on market value equaled the increase of the ending market value at December 31, 2012 of \$17.50 per share from the ending market value at December 31, 2012 of \$17.50 per share from the ending market value at December 31, 2012, divided by the market value at December 31, 2012 of \$15.45 per share plus the declared and payable dividends of \$1.60 per share for the year ended December 31, 2012, divided by the market value at December 31, 2011. For the year ended December 31, 2011, the total return based on market value equaled the decrease of the ending market value at December 31, 2010 of \$16.48 per share plus the declared and payable dividends of \$1.41 per share for the year ended December 31, 2011, divided by the market value at December 31, 2010. The Company's shares fluctuate in value. The Company's performance changes over time and currently may be different than that shown. Past performance is no guarantee of future results.

- (5) For the three months ended March 31, 2016, the total return based on net asset value equaled the change in net asset value during the period plus the declared and payable dividends of \$0.38 per share for the three months ended March 31, 2016, divided by the beginning net asset value for the period. For the three months ended March 31, 2015, the total return based on net asset value equaled the change in net asset value during the period plus the declared and payable dividends of \$0.43 per share for the three months ended March 31, 2015, divided by the beginning net asset value for the period. For the year ended December 31, 2015, the total return based on net asset value equaled the change in net asset value during the period plus the declared and payable dividends of \$1.57 per share for the year ended December 31, 2015, divided by the beginning net asset value. For the year ended December 31, 2014, the total return based on net asset value equaled the change in net asset value during the period plus the declared and payable dividends of \$1.57 per share for the year ended December 31, 2014, divided by the beginning net asset value for the period. For the year ended December 31, 2013, the total return based on net asset value equaled the change in net asset value during the period plus the declared and payable dividends of \$1.57 per share for the year ended December 31, 2013, divided by the beginning net asset value for the period. For the year ended December 31, 2012, the total return based on net asset value equaled the change in net asset value during the period plus the declared and payable dividends of \$1.60 per share for the year ended December 31, 2012 divided by the beginning net asset value for the period. For the year ended December 31, 2011, the total return based on net asset value equaled the change in net asset value during the period plus the declared and payable dividends of \$1.41 per share for the year ended December 31, 2011 divided by the beginning net asset value for the period. These calculations are adjusted for shares issued in connection with the dividend reinvestment plan and the issuance of common stock in connection with any equity offerings and the equity components of any convertible notes issued during the period. The Company's performance changes over time and currently may be different than that shown. Past performance is no guarantee of future results.
- "Weighted average yield of debt and other income producing securities" is computed as (a) the annual stated interest rate or yield earned plus the net annual amortization of original issue discount and market discount or premium earned on accruing debt and other income producing securities, divided by (b) total accruing debt and other income producing securities at amortized cost or at fair value as applicable.

## Table of Contents

# SELECTED QUARTERLY DATA (Unaudited) (dollar amounts in thousands, except per share data)

				201	16			
								Q1
Total investment income							\$	248,050
Net investment income before net realized and unrealized gains (losses) and								,
income based fees and capital gains incentive fees							\$	145,614
Income based fees and capital gains incentive fees							\$	32,884
Net investment income before net realized and unrealized gains (losses)							\$	112,730
Net realized and unrealized gains (losses)							\$	18,811
Net increase in stockholders' equity resulting from operations							\$	131,541
Basic and diluted earnings per common share							\$	0.42
Net asset value per share as of the end of the quarter							\$	16.50
				201	15			
		Q4		Q3		Q2		Q1
Total investment income	\$	261,676	\$	260,948	\$	249,479	\$	253,247
Net investment income before net realized and unrealized gains (losses) and	Ψ	201,070	Ψ	200,7 .0	Ψ	= .,, .,,	Ψ	200,2
income based fees and capital gains incentive fees	\$	150,782	\$	159,691	\$	145,134	\$	146,822
Income based fees and capital gains incentive fees	\$	3,679	\$	29,214	\$	36,631	\$	25,145
Net investment income before net realized and unrealized gains (losses)	\$	147,103	\$	130,477	\$	108,503	\$	121,677
Net realized and unrealized gains (losses)	\$	(132,390)		(13,618)		38,019	\$	(21,101)
Net increase in stockholders' equity resulting from operations	\$	14,713	\$	116,859	\$	146,522	\$	100,576
Basic and diluted earnings per common share	\$	0.05	\$	0.37	\$	0.47	\$	0.32
Net asset value per share as of the end of the quarter	\$	16.46	\$	16.79	\$	16.80	\$	16.71
				20	14			
		Q4		Q3		Q2		Q1
Total investment income	\$	270,917	\$	253,396	\$	224,927	\$	239,719
Net investment income before net realized and unrealized gains and income		, .		,		,-	·	,
based fees and capital gains incentive fees	\$	166,532	\$	149,722	\$	127,699	\$	141,589
Income based fees and capital gains incentive fees	\$	38,347	\$	44,432	\$	35,708	\$	29,253
Net investment income before net realized and unrealized gains	\$	128,185	\$	105,290	\$	91,991	\$	112,336
Net realized and unrealized gains	\$	25,202	\$	72,449	\$	50,840	\$	4,656
Net increase in stockholders' equity resulting from operations	\$	153,387	\$	177,739	\$	142,831	\$	116,992
Basic and diluted earnings per common share	\$	0.49	\$	0.57	\$	0.48	\$	0.39
Net asset value per share as of the end of the quarter	\$	16.82	\$	16.71	\$	16.52	\$	16.42
24								

## Table of Contents

## UNAUDITED SELECTED PRO FORMA CONDENSED CONSOLIDATED FINANCIAL DATA

[Pro forma financial data to come.]

25

#### Table of Contents

#### RISK FACTORS

You should carefully consider the risk factors described below, together with all of the other information included in this prospectus and the accompanying prospectus supplement, including our consolidated financial statements and the related notes thereto, before you decide whether to make an investment in our securities. The risks set out below are not the only risks we face. Additional risks and uncertainties not currently known to us or that we currently deem to be immaterial also may materially adversely affect our business, financial condition and/or operating results. If any of the following events occur, our business, financial condition and results of operations could be materially adversely affected. In such case, the net asset value of our common stock and the trading price of our securities could decline, and you may lose all or part of your investment.

#### RISKS RELATING TO OUR BUSINESS

The capital markets may experience periods of disruption and instability. Such market conditions may materially and adversely affect debt and equity capital markets, which may have a negative impact on our business and operations.

From time to time, capital markets may experience periods of disruption and instability. For example, between 2008 and 2009, the global capital markets were unstable as evidenced by periodic disruptions in liquidity in the debt capital markets, significant write-offs in the financial services sector, the re-pricing of credit risk in the broadly syndicated credit market and the failure of major financial institutions. Despite actions of the U.S. federal government and foreign governments, these events contributed to worsening general economic conditions that materially and adversely impacted the broader financial and credit markets and reduced the availability of debt and equity capital for the market as a whole and financial services firms in particular. While market conditions have largely recovered from the events of 2008 and 2009, there have been continuing periods of volatility, some lasting longer than others. For example, beginning in the latter half of 2015 and continuing into 2016, economic uncertainty and market volatility in China and geopolitical unrest in the Middle East, combined with continued volatility of oil prices, among other factors, have caused disruption in the capital markets, including the markets in which we participate. There can be no assurance these market conditions will not continue or worsen in the future.

Equity capital may be difficult to raise during periods of adverse or volatile market conditions because, subject to some limited exceptions, as a BDC, we are generally not able to issue additional shares of our common stock at a price less than net asset value without first obtaining approval for such issuance from our stockholders and our independent directors. We generally seek approval from our stockholders so that we have the flexibility to issue up to 25% of our then outstanding shares of our common stock at a price below net asset value. Pursuant to approval granted at a special meeting of stockholders held on May 12, 2016, we currently are permitted to sell or otherwise issue shares of our common stock at a price below net asset value, subject to certain limitations and determinations that must be made by our board of directors. Such stockholder approval expires on May 12, 2017.

Volatility and dislocation in the capital markets can also create a challenging environment in which to raise or access debt capital. The reappearance of market conditions similar to those experienced from 2008 through 2009 for any substantial length of time could make it difficult to extend the maturity of or refinance our existing indebtedness or obtain new indebtedness with similar terms and any failure to do so could have a material adverse effect on our business. The debt capital that will be available to us in the future, if at all, may be at a higher cost and on less favorable terms and conditions than what we currently experience. If we are unable to raise or refinance debt, then our equity investors may not benefit from the potential for increased returns on equity resulting from leverage and we may be limited in our ability to make new commitments or to fund existing commitments to our portfolio companies.

#### Table of Contents

Significant changes or volatility in the capital markets may also have a negative effect on the valuations of our investments. While most of our investments are not publicly traded, applicable accounting standards require us to assume as part of our valuation process that our investments are sold in a principal market to market participants (even if we plan on holding an investment through its maturity). Significant changes in the capital markets may also affect the pace of our investment activity and the potential for liquidity events involving our investments. Thus, the illiquidity of our investments may make it difficult for us to sell such investments to access capital if required, and as a result, we could realize significantly less than the value at which we have recorded our investments if we were required to sell them for liquidity purposes. An inability to raise or access capital could have a material adverse effect on our business, financial condition or results of operations.

Uncertainty about the financial stability of the United States, China and several countries in the European Union (EU) could have a significant adverse effect on our business, financial condition and results of operations.

Due to federal budget deficit concerns, S&P downgraded the federal government's credit rating from AAA to AA+ for the first time in history on August 5, 2011. Further, Moody's and Fitch had warned that they may downgrade the federal government's credit rating. Further downgrades or warnings by S&P or other rating agencies, and the United States government's credit and deficit concerns in general, could cause interest rates and borrowing costs to rise, which may negatively impact both the perception of credit risk associated with our debt portfolio and our ability to access the debt markets on favorable terms. In addition, a decreased U.S. government credit rating could create broader financial turmoil and uncertainty, which may weigh heavily on our financial performance and the value of our common stock.

In 2010, a financial crisis emerged in Europe, triggered by high budget deficits and rising direct and contingent sovereign debt in Greece, Ireland, Italy, Portugal and Spain, which created concerns about the ability of these nations to continue to service their sovereign debt obligations. While the financial stability of many of such countries has improved significantly, risks resulting from any future debt crisis in Europe or any similar crisis could have a detrimental impact on the global economic recovery, sovereign and non-sovereign debt in these countries and the financial condition of European financial institutions. In July and August 2015, Greece reached agreements with its international creditors for bailouts that provide aid in exchange for austerity terms that had previously been rejected by Greek voters. Market and economic disruptions have affected, and may in the future affect, consumer confidence levels and spending, personal bankruptcy rates, levels of incurrence and default on consumer debt and home prices, among other factors. We cannot assure you that market disruptions in Europe, including the increased cost of funding for certain governments and financial institutions, will not impact the global economy, and we cannot assure you that assistance packages will be available, or if available, be sufficient to stabilize countries and markets in Europe or elsewhere affected by a financial crisis. To the extent uncertainty regarding any economic recovery in Europe negatively impacts consumer confidence and consumer credit factors, our business, financial condition and results of operations could be significantly and adversely affected.

In the second quarter of 2015, stock prices in China experienced a significant drop, resulting primarily from continued sell-off of shares trading in Chinese markets. In addition, in August 2015, Chinese authorities sharply devalued China's currency. Since then, the Chinese capital markets have continued to experience periods of instability. These market and economic disruptions have affected, and may in the future affect, the U.S. capital markets, which could adversely affect our business, financial condition or results of operations.

In October 2014, the Federal Reserve announced that it was concluding its bond-buying program, or quantitative easing, which was designed to stimulate the economy and expand the Federal Reserve's holdings of long-term securities, suggesting that key economic indicators, such as the

#### **Table of Contents**

unemployment rate, had showed signs of improvement since the inception of the program. It is unclear what effect, if any, the conclusion of the Federal Reserve's bond-buying program will have on the value of our investments. Additionally, in December 2015, the Federal Reserve raised the federal funds rate. These developments, along with the United States government's credit and deficit concerns, the European sovereign debt crisis and the economic slowdown in China, could cause interest rates and borrowing costs to rise, which may negatively impact our ability to access the debt markets on favorable terms.

#### A failure on our part to maintain our status as a BDC would significantly reduce our operating flexibility.

If we fail to maintain our status as a BDC, we might be regulated as a closed-end investment company that is required to register under the Investment Company Act, which would subject us to additional regulatory restrictions and significantly decrease our operating flexibility. In addition, any such failure could cause an event of default under our outstanding indebtedness, which could have a material adverse effect on our business, financial condition or results of operations.

# We are dependent upon certain key personnel of Ares for our future success and upon their access to other Ares investment professionals.

We depend on the diligence, skill and network of business contacts of certain key personnel of the Ares Credit Group. We also depend, to a significant extent, on access to the investment professionals of other groups within Ares and the information and deal flow generated by Ares' investment professionals in the course of their investment and portfolio management activities. Our future success depends on the continued service of certain key personnel of the Ares Credit Group. The departure of any of these individuals, or of a significant number of the investment professionals or partners of Ares, could have a material adverse effect on our business, financial condition or results of operations. In addition, we cannot assure you that Ares Capital Management will remain our investment adviser or that we will continue to have access to Ares' investment professionals or its information and deal flow. Further, there can be no assurance that Ares Capital will replicate its own or Ares' historical success, and we caution you that our investment returns could be substantially lower than the returns achieved by other Ares-managed funds.

## Our financial condition and results of operations depend on our ability to manage future growth effectively.

Our ability to achieve our investment objective depends on our ability to acquire suitable investments and monitor and administer those investments, which depends, in turn, on our investment adviser's ability to identify, invest in and monitor companies that meet our investment criteria.

Accomplishing this result on a cost-effective basis is largely a function of the structuring of our investment process and the ability of our investment adviser to provide competent, attentive and efficient services to us. Our executive officers and the members of our investment adviser's investment committee have substantial responsibilities in connection with their roles at Ares and with the other Ares funds, as well as responsibilities under the investment advisory and management agreement. They may also be called upon to provide significant managerial assistance to certain of our portfolio companies. These demands on their time, which will increase as the number of investments grow, may distract them or slow the rate of investment. In order to grow, Ares will need to hire, train, supervise, manage and retain new employees. However, we cannot assure you that Ares will be able to do so effectively. Any failure to manage our future growth effectively could have a material adverse effect on our business, financial condition and results of operations.

### Table of Contents

In addition, as we grow, we may open up new offices in new geographic regions that may increase our direct operating expenses without corresponding revenue growth.

## Our ability to grow depends on our ability to raise capital.

We will need to periodically access the capital markets to raise cash to fund new investments in excess of our repayments, and we may also need to access the capital markets to refinance existing debt obligations to the extent such maturing obligations are not repaid with availability under our revolving credit facilities or cash flows from operations. We have elected to be treated as a RIC and operate in a manner so as to qualify for the U.S. federal income tax treatment applicable to RICs. Among other things, in order to maintain our RIC status, we must distribute to our stockholders on a timely basis generally an amount equal to at least 90% of our investment company taxable income, and, as a result, such distributions will not be available to fund investment originations or repay maturing debt. We must continue to borrow from financial institutions and issue additional securities to fund our growth. Unfavorable economic or capital market conditions may increase our funding costs or limit our access to the capital markets, or could result in a decision by lenders not to extend credit to us. An inability to successfully access the capital markets may limit our ability to refinance our existing debt obligations as they become due and/or to fully execute our business strategy and could limit our ability to grow or cause us to have to shrink the size of our business, which could decrease our earnings, if any.

In addition, with certain limited exceptions, we are only allowed to borrow amounts or issue senior securities, such that our asset coverage, as calculated pursuant to the Investment Company Act, equals at least 200% immediately after such borrowing, which, in certain circumstances, may restrict our ability to borrow or issue debt securities or preferred stock. The amount of leverage that we employ will depend on our investment adviser's and our board of directors' assessments of market and other factors at the time of any proposed borrowing or issuance of senior securities. We cannot assure you that we will be able to maintain our current Facilities (as defined below), obtain other lines of credit or issue senior securities at all or on terms acceptable to us.

## Regulations governing our operation as a BDC affect our ability to, and the way in which we, raise additional capital.

We may issue senior securities or borrow money from banks or other financial institutions, up to the maximum amount permitted by the Investment Company Act. Under the provisions of the Investment Company Act, we are permitted, as a BDC, to incur indebtedness or issue senior securities only in amounts such that our asset coverage, as calculated pursuant to the Investment Company Act, equals at least 200% after each such incurrence or issuance. If the value of our assets declines, we may be unable to satisfy this test, which may prohibit us from paying dividends and could prevent us from maintaining our status as a RIC or may prohibit us from repurchasing shares of our common stock. In addition, our inability to satisfy this test could cause an event of default under our existing indebtedness. If we cannot satisfy this test, we may be required to sell a portion of our investments at a time when such sales may be disadvantageous and, depending on the nature of our leverage, repay a portion of our indebtedness. Accordingly, any failure to satisfy this test could have a material adverse effect on our business, financial condition or results of operations. As of March 31, 2016, our asset coverage calculated in accordance with the Investment Company Act was 226%. Also, to generate cash for funding new investments, we may in the future seek to issue additional debt or to securitize certain of our loans. The Investment Company Act may impose restrictions on the structure of any such securitization.

We are not generally able to issue and sell our common stock at a price below net asset value per share. We may, however, sell our common stock, or warrants, options or rights to acquire our common stock, at a price below the current net asset value per share of our common stock if our board of directors determines that such sale is in our best interests and the best interests of our stockholders,

#### **Table of Contents**

and our stockholders approve such sale. Any such sale would be dilutive to the net asset value per share of our common stock. In any such case, the price at which our securities are to be issued and sold may not be less than a price that, in the determination of our board of directors, closely approximates the market value of such securities (less any commission or discount). If our common stock trades at a discount to net asset value, this restriction could adversely affect our ability to raise capital.

Pursuant to approval granted at a special meeting of stockholders held on May 12, 2016, we currently are permitted to sell or otherwise issue shares of our common stock at a price below net asset value, subject to certain limitations and determinations that must be made by our board of directors. Such stockholder approval expires on May 12, 2017.

## We borrow money, which magnifies the potential for gain or loss on amounts invested and may increase the risk of investing with us.

Borrowings, also known as leverage, magnify the potential for gain or loss on amounts invested and, therefore, increase the risks associated with investing in our securities. We currently borrow under our Facilities and have issued or assumed other senior securities, and in the future may borrow from, or issue additional senior securities to, banks, insurance companies, funds, institutional investors and other lenders and investors. Lenders and holders of such senior securities have fixed dollar claims on our consolidated assets that are superior to the claims of our common stockholders or any preferred stockholders. If the value of our consolidated assets increases, then leveraging would cause the net asset value per share of our common stock to increase more sharply than it would have had we not incurred leverage.

Conversely, if the value of our consolidated assets decreases, leveraging would cause net asset value to decline more sharply than it otherwise would have had we not incurred leverage. Similarly, any increase in our consolidated income in excess of consolidated interest payable on the borrowed funds would cause our net income to increase more than it would had we not incurred leverage, while any decrease in our consolidated income would cause net income to decline more sharply than it would have had we not incurred leverage. Such a decline could negatively affect our ability to make common stock dividend payments. There can be no assurance that a leveraging strategy will be successful.

As of March 31, 2016, we had approximately \$1,313.0 million of outstanding borrowings under the Facilities, approximately \$25.0 million in aggregate principal amount outstanding of the SBA Debentures (as defined below), approximately \$962.5 million in aggregate principal amount outstanding of the Convertible Unsecured Notes (as defined below) and approximately \$1,762.1 million in aggregate principal amount outstanding of the Unsecured Notes. In order for us to cover our annual interest payments on our outstanding indebtedness at March 31, 2016, we must achieve annual returns on our March 31, 2016 total assets of at least 1.8%. The weighted average stated interest rate charged on our principal amount of outstanding indebtedness as of March 31, 2016 was 4.2%. We intend to continue borrowing under the Facilities in the future and we may increase the size of the Facilities or issue additional debt securities or other evidences of indebtedness (although there can be no assurance that we will be successful in doing so). For more information on our indebtedness, see "Management's Discussion and Analysis of Financial Condition and Results of Operations Financial Condition, Liquidity and Capital Resources." Our ability to service our debt depends largely on our financial performance and is subject to prevailing economic conditions and competitive pressures. The amount of leverage that we employ at any particular time will depend on our investment adviser's and our board of directors' assessments of market and other factors at the time of any proposed borrowing.

The Facilities, the SBA Debentures, the Convertible Unsecured Notes and the Unsecured Notes impose financial and operating covenants that restrict our business activities, including limitations that could hinder our ability to finance additional loans and investments or to make the distributions

#### **Table of Contents**

required to maintain our status as a RIC. A failure to renew the Facilities or to add new or replacement debt facilities or to issue additional debt securities or other evidences of indebtedness could have a material adverse effect on our business, financial condition and results of operations.

The following table illustrates the effect on return to a holder of our common stock of the leverage created by our use of borrowing at the weighted average stated interest rate of 4.2% as of March 31, 2016, together with (a) our total value of net assets as of March 31, 2016; (b) approximately \$4,062.6 million in aggregate principal amount of indebtedness outstanding as of March 31, 2016 and (c) hypothetical annual returns on our portfolio of minus 15% to plus 15%.

Assumed Return on Portfolio							
(Net of Expenses)(1)	15%	10%	5%	%	5%	10%	15%
Corresponding Return to							
Common Stockholders(2)	(30.38)%	(21.34)%	(12.30)%	(3.26)%	5.78%	14.82%	23.86%

The assumed portfolio return is required by SEC regulations and is not a prediction of, and does not represent, our projected or actual performance. Actual returns may be greater or less than those appearing in the table. Pursuant to SEC regulations, this table is calculated as of March 31, 2016. As a result, it has not been updated to take into account any changes in assets or leverage since March 31, 2016.

In order to compute the "Corresponding Return to Common Stockholders," the "Assumed Return on Portfolio" is multiplied by the total value of our assets at March 31, 2016 to obtain an assumed return to us. From this amount, the interest expense (calculated by multiplying the weighted average stated interest rate of 4.2% by the approximately \$4,062.6 million of principal debt outstanding) is subtracted to determine the return available to stockholders. The return available to stockholders is then divided by the total value of our net assets as of March 31, 2016 to determine the "Corresponding Return to Common Stockholders."

In addition to regulatory requirements that restrict our ability to raise capital, the Facilities, the Convertible Unsecured Notes, the Unsecured Notes and the SBA Debentures contain various covenants that, if not complied with, could accelerate repayment under the Facilities, the Convertible Unsecured Notes, the Unsecured Notes and SBA Debentures, thereby materially and adversely affecting our liquidity, financial condition and results of operations.

The agreements governing the Facilities, the Convertible Unsecured Notes, the Unsecured Notes and the SBA Debentures require us to comply with certain financial and operational covenants. These covenants may include, among other things:

restrictions on the level of indebtedness that we are permitted to incur in relation to the value of our assets;

restrictions on our ability to incur liens; and

maintenance of a minimum level of stockholders' equity.

As of the date of this prospectus, we are in compliance in all material respects with the covenants of the Facilities, the Convertible Unsecured Notes, the Unsecured Notes and the SBA Debentures. However, our continued compliance with these covenants depends on many factors, some of which are beyond our control. For example, depending on the condition of the public debt and equity markets and pricing levels, unrealized depreciation in our portfolio may increase in the future. Any such increase could result in our inability to comply with our obligation to restrict the level of indebtedness that we are able to incur in relation to the value of our assets or to maintain a minimum level of stockholders' equity.

#### **Table of Contents**

Accordingly, although we believe we will continue to be in compliance, there are no assurances that we will continue to comply with the covenants in the Facilities, the Convertible Unsecured Notes, the Unsecured Notes and the SBA Debentures. Failure to comply with these covenants could result in a default under the Facilities, the Convertible Unsecured Notes, the Unsecured Notes or the SBA Debentures that, if we were unable to obtain a waiver from the lenders or holders of such indebtedness, as applicable, such lenders or holders could accelerate repayment under such indebtedness and thereby have a material adverse impact on our business, financial condition and results of operations.

#### We operate in a highly competitive market for investment opportunities.

A number of entities compete with us to make the types of investments that we make in middle-market companies. We compete with other BDCs, public and private funds, commercial and investment banks, commercial financing companies, insurance companies, hedge funds, and, to the extent they provide an alternative form of financing, private equity funds. Many of our competitors are substantially larger and have considerably greater financial, technical and marketing resources than we do. Some competitors may have a lower cost of funds and access to funding sources that are not available to us. In addition, some of our competitors may have higher risk tolerances or different risk assessments, which could allow them to consider a wider variety of investments and establish more relationships than us. Furthermore, many of our competitors are not subject to the regulatory restrictions that the Investment Company Act imposes on us as a BDC and that the Code imposes on us as a RIC. We cannot assure you that the competitive pressures we face will not have a material adverse effect on our business, financial condition and results of operations. Also, as a result of this competition, we may not be able to pursue attractive investment opportunities from time to time.

We do not seek to compete primarily based on the interest rates we offer and we believe that some of our competitors may make loans with interest rates that are comparable to or lower than the rates we offer. Rather, we compete with our competitors based on our existing investment platform, seasoned investment professionals, experience and focus on middle-market companies, disciplined investment philosophy, extensive industry focus and flexible transaction structuring. For a more detailed discussion of these competitive advantages, see "Business Competitive Advantages."

We may lose investment opportunities if we do not match our competitors' pricing, terms and structure. If we match our competitors' pricing, terms and structure, we may experience decreased net interest income and increased risk of credit loss. As a result of operating in such a competitive environment, we may make investments that are on less favorable terms than what we may have originally anticipated, which may impact our return on these investments.

## We may be subject to additional corporate-level income taxes if we fail to maintain our status as a RIC.

We have elected to be treated as a RIC under the Code and operate in a manner so as to qualify for the U.S. federal income tax treatment applicable to RICs. As a RIC, we generally will not pay U.S. federal corporate-level income taxes on our income and net capital gains that we distribute to our stockholders as dividends on a timely basis. We will be subject to U.S. federal corporate-level income tax on any undistributed income and/or gains. To maintain our status as a RIC, we must meet certain source of income, asset diversification and annual distribution requirements. We may also be subject to certain U.S. federal excise taxes, as well as state, local and foreign taxes.

To maintain our RIC status, we must timely distribute an amount equal to at least 90% of our investment company taxable income as defined by the Code, which generally includes net ordinary income and net short term capital gains) to our stockholders (the "Annual Distribution Requirement"). We have the ability to pay a large portion of our dividends in shares of our stock, and as long as a

#### **Table of Contents**

portion of such dividend is paid in cash and other requirements are met, such stock dividends will be taxable as a dividend for U.S. federal income tax purposes. This may result in our U.S. stockholders having to pay tax on such dividends, even if no cash is received, and may result in our non-U.S. stockholders being subject to withholding tax in respect of amounts distributed in our stock. Because we use debt financing, we are subject to certain asset coverage ratio requirements under the Investment Company Act and financial covenants under our indebtedness that could, under certain circumstances, restrict us from making distributions necessary to qualify as a RIC. If we are unable to obtain cash from other sources, we may fail to maintain our status as a RIC and, thus, may be subject to corporate-level income tax on all of our income and/or gains.

To maintain our status as a RIC, in addition to the Annual Distribution Requirement, we must also meet certain annual source of income requirements at the end of each taxable year and asset diversification requirements at the end of each calendar quarter. Failure to meet these requirements may result in our having to (a) dispose of certain investments quickly or (b) raise additional capital to prevent the loss of RIC status. Because most of our investments are in private companies and are generally illiquid, any such dispositions may be at disadvantageous prices and may result in losses. Also, the rules applicable to our qualification as a RIC are complex with many areas of uncertainty. Accordingly, no assurance can be given that we have qualified or will continue to qualify as a RIC. If we fail to maintain our status as a RIC for any reason and become subject to regular "C" corporation income tax, the resulting corporate-level income taxes could substantially reduce our net assets, the amount of income available for distribution and the amount of our distributions. Such a failure would have a material adverse effect on us and on any investment in us. The "Regulated Investment Company Modernization Act of 2010," which is effective for 2011 and later tax years, provides some relief from RIC disqualification due to failures of the source of income and asset diversification requirements, although there may be additional taxes due in such cases. We cannot assure you that we would qualify for any such relief should we fail the source of income or asset diversification requirements.

We may have difficulty paying our required distributions under applicable tax rules if we recognize income before or without receiving cash representing such income.

For U.S. federal income tax purposes, we generally are required to include in income certain amounts that we have not yet received in cash, such as original issue discount, which may arise, for example, if we receive warrants in connection with the making of a loan or payment in kind ("PIK") interest representing contractual interest added to the loan principal balance and due at the end of the loan term. Such original issue discount or PIK interest is included in income before we receive any corresponding cash payments. We also may be required to include in income certain other amounts that we will not receive in cash, including, for example, amounts attributable to hedging and foreign currency transactions or cancellation of indebtedness income resulting from a restructuring of an investment in debt securities.

Since, in certain cases, we may recognize income before or without receiving cash in respect of such income, we may have difficulty meeting the U.S. federal income tax requirement to distribute generally an amount equal to at least 90% of our investment company taxable income to maintain our status as a RIC. Accordingly, we may have to sell some of our investments at times we would not consider advantageous, raise additional debt or equity capital or reduce new investment originations to meet these distribution requirements. If we are not able to obtain cash from other sources, we may fail to qualify as a RIC and thus be subject to additional corporate-level income taxes. Such a failure would have a material adverse effect on us and on any investment in us. See "Certain Material U.S. Federal Income Tax Considerations Taxation as a RIC."

#### Table of Contents

## We are exposed to risks associated with changes in interest rates.

General interest rate fluctuations may have a substantial negative impact on our investments and investment opportunities and, accordingly, may have a material adverse effect on our investment objective and rate of return on invested capital. Because we borrow money and may issue debt securities or preferred stock to make investments, our net investment income is dependent upon the difference between the rate at which we borrow funds or pay interest or dividends on such debt securities or preferred stock and the rate at which we invest these funds. As a result, there can be no assurance that a significant change in market interest rates will not have a material adverse effect on our net investment income.

Trading prices for debt that pays a fixed rate of return tend to fall as interest rates rise. Trading prices tend to fluctuate more for fixed-rate securities that have longer maturities. In the past, we have entered into certain hedging transactions, such as interest rate swap agreements, to mitigate our exposure to adverse fluctuations in interest rates, and we may do so again in the future. In addition, we may increase our floating rate investments to position the portfolio for rate increases. However, we cannot assure you that such transactions will be successful in mitigating our exposure to interest rate risk. Hedging transactions may also limit our ability to participate in the benefits of lower interest rates with respect to our portfolio investments.

Although we have no policy governing the maturities of our investments, under current market conditions we expect that we will invest in a portfolio of debt generally having maturities of up to 10 years. This means that we are subject to greater risk (other things being equal) than a fund invested solely in shorter-term securities. A decline in the prices of the debt we own could adversely affect the trading price of our common stock. Also, an increase in interest rates available to investors could make an investment in our common stock less attractive if we are not able to increase our dividend rate, which could reduce the value of our common stock.

# Most of our portfolio investments are not publicly traded and, as a result, the fair value of these investments may not be readily determinable.

A large percentage of our portfolio investments are not publicly traded. The fair value of investments that are not publicly traded may not be readily determinable. We value these investments quarterly at fair value as determined in good faith by our board of directors based on, among other things, the input of our management and audit committee and independent valuation firms that have been engaged at the direction of our board of directors to assist in the valuation of each portfolio investment without a readily available market quotation at least once during a trailing 12-month period (with certain de minimis exceptions). The valuation process is conducted at the end of each fiscal quarter, with a minimum of 55% (based on value) of our valuations of portfolio companies without readily available market quotations subject to review by an independent valuation firm each quarter. However, we may use these independent valuation firms to review the value of our investments more frequently, including in connection with the occurrence of significant events or changes in value affecting a particular investment. In addition, our independent registered public accounting firm obtains an understanding of, and performs select procedures relating to, our investment valuation process within the context of performing the integrated audit.

The types of factors that may be considered in valuing our investments include the enterprise value of the portfolio company (the entire value of the portfolio company to a market participant, including the sum of the values of debt and equity securities used to capitalize the enterprise at a point in time), the nature and realizable value of any collateral, the portfolio company's ability to make payments and its earnings and discounted cash flows, the markets in which the portfolio company does business, a comparison of the portfolio company's securities to similar publicly traded securities, changes in the interest rate environment and the credit markets generally that may affect the price at

#### **Table of Contents**

which similar investments would trade in their principal markets and other relevant factors. When an external event such as a purchase transaction, public offering or subsequent equity sale occurs, we consider the pricing indicated by the external event to corroborate our valuation. Because such valuations, and particularly valuations of private investments and private companies, are inherently uncertain, may fluctuate over short periods of time and may be based on estimates, our determinations of fair value may differ materially from the values that would have been used if a ready market for these investments existed and may differ materially from the values that we may ultimately realize. Our net asset value per share could be adversely affected if our determinations regarding the fair value of these investments are higher than the values that we realize upon disposition of such investments.

#### The lack of liquidity in our investments may adversely affect our business.

As we generally make investments in private companies, substantially all of these investments are subject to legal and other restrictions on resale or are otherwise less liquid than publicly traded securities. The illiquidity of our investments may make it difficult for us to sell such investments if the need arises. In addition, if we are required to liquidate all or a portion of our portfolio quickly, we could realize significantly less than the value at which we have recorded our investments. In addition, we may face other restrictions on our ability to liquidate an investment in a portfolio company to the extent that we or an affiliated manager of Ares has material non-public information regarding such portfolio company.

#### We may experience fluctuations in our quarterly results.

We could experience fluctuations in our quarterly operating results due to a number of factors, including the interest rates payable on the debt investments we make, the default rates on such investments, the level of our expenses, variations in and the timing of the recognition of realized and unrealized gains or losses, the degree to which we encounter competition in our markets and general economic conditions. As a result of these factors, results for any period should not be relied upon as being indicative of performance in future periods.

#### Our financial condition and results of operations could be negatively affected if a significant investment fails to perform as expected.

Our investment portfolio includes investments that may be significant individually or in the aggregate. If a significant investment in one or more companies fails to perform as expected, such a failure could have a material adverse effect on our financial condition and results of operations, and the magnitude of such effect could be more significant than if we had further diversified our portfolio.

Our investment portfolio includes our investment in the SSLP, which as of March 31, 2016, represented approximately 21% of our total portfolio at fair value. In addition, for the three months ended March 31, 2016, approximately 26% of our total investment income was earned from our investment in the SSLP. The income earned from the SSLP is derived from the interest and fee income earned by the SSLP from its investments in first lien senior secured loans of middle market companies. We provide capital to the SSLP in the form of SSLP Certificates, which had a 12.1% yield at fair value as of March 31, 2016 and are junior in right of payment to the senior notes held by GE in the SSLP. For more information on the SSLP, see "Management's Discussion and Analysis of Financial Condition and Results of Operations Portfolio and Investment Activity Senior Secured Loan Program." Our return on and repayment of our investment in the SSLP Certificates depends on the performance of the loans in the SSLP's portfolio in the aggregate. Accordingly, any material degradation in the performance of the loans in the SSLP Certificates.

#### Table of Contents

As discussed in this prospectus, GE sold its U.S. Sponsor Finance business, through which GE had participated with us in the SSLP, to CPPIB. While GECC has announced its intention to continue to operate the SSLP and to provide us and CPPIB the opportunity to work together on the SSLP on a go-forward basis, it has also stated that if a mutual agreement between us and CPPIB to partner on the SSLP is not reached, it intends to retain its interest in the SSLP and the SSLP would be wound down in an orderly manner. We notified the SSLP on June 9, 2015 of our election to terminate, effective 90 days thereafter, our obligation to present senior secured lending investment opportunities to the SSLP prior to pursuing such opportunities for ourself. We do not anticipate that we will make any investments in the SSLP related to new portfolio companies. On August 24, 2015, we were advised that GECC, as the holder of the Senior Notes, directed State Street Bank and Trust Company, as trustee of the Senior Notes and the SSLP Certificates, pursuant to the terms of the indenture governing the Senior Notes and the SSLP Certificates, to apply all principal proceeds received by the SSLP from its investments to the repayment of the outstanding principal amount of the Senior Notes until paid in full (prior to the distribution of any such principal proceeds to the holders of the SSLP Certificates, which includes us). GECC had previously elected to waive its right to receive priority repayments on the Senior Notes from principal proceeds in most circumstances. As a result of these events, we expect that the aggregate SSLP portfolio will decline over time as loans in the program are repaid or exited, and as a result the portion of our earnings attributable to our investment in the SSLP will decline over time as well.

#### There are significant potential conflicts of interest that could impact our investment returns.

Certain of our executive officers and directors, and members of the investment committee of our investment adviser, serve or may serve as officers, directors or principals of other entities and affiliates of our investment adviser and investment funds managed by our affiliates. Accordingly, they may have obligations to investors in those entities, the fulfillment of which might not be in our or our stockholders' best interests or may require them to devote time to services for other entities, which could interfere with the time available to provide services to us. Certain members of our investment adviser's investment committee have significant responsibilities for other Ares funds. For example, Mr. Bennett Rosenthal is required to devote a substantial majority of his business time to the affairs of the Ares Private Equity Group. Similarly, although the professional staff of our investment adviser will devote as much time to the management of the Company as appropriate to enable our investment adviser to perform its duties in accordance with the investment advisory and management agreement, the investment professionals of our investment adviser may have conflicts in allocating their time and services among the Company, on the one hand, and investment vehicles managed by Ares or one or more of its affiliates, on the other hand. These activities could be viewed as creating a conflict of interest insofar as the time and effort of the professional staff of our investment adviser and its officers and employees will not be devoted exclusively to the business of the Company but will instead be allocated between the business of the Company and the management of these other investment vehicles. However, Ares believes that the efforts of such individuals are synergistic with and beneficial to the affairs of Ares Capital and these other investment vehicles managed by Ares or its affiliates.

In addition, certain Ares funds may have investment objectives that compete or overlap with, and may from time to time invest in asset classes similar to those targeted by, Ares Capital. Consequently, we, on the one hand, and these other entities, on the other hand, may from time to time pursue the same or similar capital and investment opportunities. Ares and our investment adviser endeavor to allocate investment opportunities in a fair and equitable manner, and in any event consistent with any fiduciary duties owed to Ares Capital. Nevertheless, it is possible that we may not be given the opportunity to participate in certain investments made by investment funds managed by investment managers affiliated with Ares. In addition, there may be conflicts in the allocation of investment opportunities among us and the funds managed by investment managers affiliated with Ares or one or more of our controlled affiliates or among the funds they manage.

#### **Table of Contents**

We have from time to time sold assets to IHAM and the IHAM Vehicles and, as part of our investment strategy, we may offer to sell additional assets to vehicles managed by one or more of our controlled affiliates (including IHAM) or we may purchase assets from vehicles managed by one or more of our controlled affiliates. In addition, vehicles managed by one or more of our controlled affiliates (including IHAM) may offer assets to or may purchase assets from one another. While assets may be sold or purchased at prices that are consistent with those that could be obtained from third parties in the marketplace, and although these types of transactions generally require approval of one or more independent parties, there may be an inherent conflict of interest in such transactions between us and funds managed by one of our controlled affiliates.

We pay a base management fee, an income based fee and a capital gains incentive fee to our investment adviser, and reimburse our investment adviser for certain expenses it incurs. In addition, investors in our common stock will invest on a gross basis and receive distributions on a net basis after expenses, resulting in, among other things, a lower rate of return than one might achieve if distributions were made on a gross basis.

Our investment adviser's base management fee is based on a percentage of our total assets (other than cash or cash equivalents but including assets purchased with borrowed funds) and, consequently, our investment adviser may have conflicts of interest in connection with decisions that could affect our total assets, such as decisions as to whether to incur indebtedness or to make future investments.

The income based fees payable by us to our investment adviser that relate to our pre-incentive fee net investment income is computed and paid on income that may include interest that is accrued but not yet received in cash. If a portfolio company defaults on a loan that is structured to provide accrued interest, it is possible that accrued interest previously used in the calculation of such fee will become uncollectible. Our investment adviser is not under any obligation to reimburse us for any part of the income based fees it received that were based on accrued interest that we never actually receive.

In connection with the American Capital Acquisition, our investment adviser has agreed to waive, for each of the first ten calendar quarters beginning with the first full calendar quarter after the closing of the American Capital Acquisition, the lesser of (x) \$10 million of the income based fees and (y) the amount of income based fees for such quarter, to the extent earned and payable by us in such quarter pursuant to and as calculated under our investment advisory and management agreement.

Our investment advisory and management agreement renews for successive annual periods if approved by our board of directors or by the affirmative vote of the holders of a majority of our outstanding voting securities, including, in either case, approval by a majority of our directors who are not "interested persons" of the Company as defined in Section 2(a)(19) of the Investment Company Act. However, both we and our investment adviser have the right to terminate the agreement without penalty upon 60 days' written notice to the other party. Moreover, conflicts of interest may arise if our investment adviser seeks to change the terms of our investment advisory and management agreement, including, for example, the terms for compensation. While any material change to the investment advisory and management agreement must be submitted to stockholders for approval under the Investment Company Act, we may from time to time decide it is appropriate to seek stockholder approval to change the terms of the agreement.

We are party to an administration agreement with our administrator, Ares Operations, a subsidiary of Ares Management, pursuant to which our administrator furnishes us with administrative services and we pay our administrator at cost our allocable portion of overhead and other expenses (including travel expenses) incurred by our administrator in performing its obligations under our administration agreement, including our allocable portion of the cost of certain of our officers (including our chief compliance officer, chief financial officer, chief accounting officer, general counsel, treasurer and assistant treasurer) and their respective staffs, but not investment professionals.

#### **Table of Contents**

Our portfolio company, IHAM, is party to an administration agreement, referred to herein as the "IHAM administration agreement," with Ares Operations. Pursuant to the IHAM administration agreement, our administrator provides IHAM with administrative services and IHAM reimburses our administrator for all of the actual costs associated with such services, including its allocable portion of our administrator's overhead and the cost of our administrator's officers and respective staff in performing its obligations under the IHAM administration agreement. Prior to entering into the IHAM administration agreement, IHAM was party to a services agreement with our investment adviser, pursuant to which our investment adviser provided similar services.

As a result of the arrangements described above, there may be times when the management team of Ares (including those members of management focused primarily on managing Ares Capital) has interests that differ from those of yours, giving rise to a conflict.

Our stockholders may have conflicting investment, tax and other objectives with respect to their investments in us. The conflicting interests of individual stockholders may relate to or arise from, among other things, the nature of our investments, the structure or the acquisition of our investments and the timing of dispositions of our investments. As a consequence, conflicts of interest may arise in connection with decisions made by our investment adviser, including with respect to the nature or structuring of our investments, that may be more beneficial for one stockholder than for another stockholder, especially with respect to stockholders' individual tax situations. In selecting and structuring investments appropriate for us, our investment adviser will consider the investment and tax objectives of the Company and our stockholders, as a whole, not the investment, tax or other objectives of any stockholder individually.

We are dependent on information systems and systems failures could significantly disrupt our business, which may, in turn, negatively affect our liquidity, financial condition or results of operations.

Our business is dependent on our and third parties' communications and information systems. Any failure or interruption of those systems, including as a result of the termination of an agreement with any third-party service providers, could cause delays or other problems in our activities. Our financial, accounting, data processing, backup or other operating systems and facilities may fail to operate properly or become disabled or damaged as a result of a number of factors including events that are wholly or partially beyond our control and adversely affect our business. There could be:

sudden electrical or telecommunications outages;
natural disasters such as earthquakes, tornadoes and hurricanes;
disease pandemics;
events arising from local or larger scale political or social matters, including terrorist acts; and
cyber-attacks.

These events, in turn, could have a material adverse effect on our business, financial condition and operating results and negatively affect the market price of our common stock and our ability to pay dividends to our stockholders.

Cybersecurity risks and cyber incidents may adversely affect our business by causing a disruption to our operations, a compromise or corruption of our confidential information and/or damage to our business relationships, all of which could negatively impact our business, financial condition and operating results.

A cyber incident is considered to be any adverse event that threatens the confidentiality, integrity or availability of our information resources. These incidents may be an intentional attack or an

#### **Table of Contents**

unintentional event and could involve gaining unauthorized access to our information systems for purposes of misappropriating assets, stealing confidential information, corrupting data or causing operational disruption. The result of these incidents may include disrupted operations, misstated or unreliable financial data, liability for stolen assets or information, increased cybersecurity protection and insurance costs, litigation and damage to our business relationships. As our reliance on technology has increased, so have the risks posed to our information systems, both internal and those provided by Ares Management and third-party service providers. Ares Management has implemented processes, procedures and internal controls to help mitigate cybersecurity risks and cyber intrusions, but these measures, as well as our increased awareness of the nature and extent of a risk of a cyber incident, do not guarantee that a cyber incident will not occur and/or that our financial results, operations or confidential information will not be negatively impacted by such an incident.

#### Ineffective internal controls could impact our business and operating results.

Our internal control over financial reporting may not prevent or detect misstatements because of its inherent limitations, including the possibility of human error, the circumvention or overriding of controls, or fraud. Even effective internal controls can provide only reasonable assurance with respect to the preparation and fair presentation of financial statements. If we fail to maintain the adequacy of our internal controls, including any failure to implement required new or improved controls, or if we experience difficulties in their implementation, our business and operating results could be harmed and we could fail to meet our financial reporting obligations.

Changes in laws or regulations governing our operations or the operations of our portfolio companies or our SBIC subsidiary, changes in the interpretation thereof or newly enacted laws or regulations, such as the Dodd-Frank Act, and any failure by us or our portfolio companies to comply with these laws or regulations, could require changes to certain business practices of us or our portfolio companies, negatively impact the operations, cash flows or financial condition of us or our portfolio companies, impose additional costs on us or our portfolio companies or otherwise adversely affect our business or the business of our portfolio companies.

We and our portfolio companies are subject to regulation by laws and regulations at the local, state, federal and, in some cases, foreign levels. These laws and regulations, as well as their interpretation, may be changed from time to time, and new laws and regulations may be enacted. Accordingly, any change in these laws or regulations, changes in their interpretation, or newly enacted laws or regulations and any failure by us or our portfolio companies to comply with these laws or regulations, could require changes to certain business practices of us or our portfolio companies, negatively impact the operations, cash flows or financial condition of us or our portfolio companies, impose additional costs on us or our portfolio companies or otherwise adversely affect our business or the business of our portfolio companies.

On July 21, 2010, President Obama signed into law the Dodd-Frank Act. Many of the provisions of the Dodd-Frank Act have had extended implementation periods and delayed effective dates and have required extensive rulemaking by regulatory authorities. While many of the rules required to be written have been promulgated, some have not yet been implemented. Although the full impact of the Dodd-Frank Act on us and our portfolio companies may not be known for an extended period of time, the Dodd-Frank Act, including the rules implementing its provisions and the interpretation of those rules, along with other legislative and regulatory proposals directed at the financial services industry or affecting taxation that are proposed or pending in the U.S. Congress, may negatively impact the operations, cash flows or financial condition of us or our portfolio companies, impose additional costs on us or our portfolio companies, intensify the regulatory supervision of us or our portfolio companies or otherwise adversely affect our business or the business of our portfolio companies.

#### **Table of Contents**

Over the last several years, there also has been an increase in regulatory attention to the extension of credit outside of the traditional banking sector, raising the possibility that some portion of the non-bank financial sector will be subject to new regulation. While it cannot be known at this time whether any regulation will be implemented or what form it will take, increased regulation of non-bank credit extension could negatively impact our operating results or financial condition, impose additional costs on us, intensify the regulatory supervision of us or otherwise adversely affect our business.

Our investment adviser's liability is limited under the investment advisory and management agreement, and we are required to indemnify our investment adviser against certain liabilities, which may lead our investment adviser to act in a riskier manner on our behalf than it would when acting for its own account.

Our investment adviser has not assumed any responsibility to us other than to render the services described in the investment advisory and management agreement, and it will not be responsible for any action of our board of directors in declining to follow our investment adviser's advice or recommendations. Pursuant to the investment advisory and management agreement, our investment adviser and its members and their respective officers, managers, partners, agents, employees, controlling persons and members and any other person or entity affiliated with it will not be liable to us for their acts under the investment advisory and management agreement, absent willful misfeasance, bad faith, gross negligence or reckless disregard in the performance of their duties. We have agreed to indemnify, defend and protect our investment adviser and its members and their respective officers, managers, partners, agents, employees, controlling persons and members and any other person or entity affiliated with it with respect to all damages, liabilities, costs and expenses resulting from acts of our investment adviser not arising out of willful misfeasance, bad faith, gross negligence or reckless disregard in the performance of their duties under the investment advisory and management agreement. These protections may lead our investment adviser to act in a riskier manner when acting on our behalf than it would when acting for its own account. See "Risk Factors Risks Relating to Our Investments Our investment adviser's fee structure may induce it to make certain investments, including speculative investments."

#### We may be obligated to pay our investment adviser certain fees even if we incur a loss.

Our investment adviser is entitled to income based fees for each fiscal quarter in an amount equal to a percentage of the excess of our pre-incentive fee net investment income for that quarter (before deducting any income based fee and capital gains incentive fees and certain other items) above a threshold return for that quarter. Our pre-incentive fee net investment income for income based fee purposes excludes realized and unrealized capital losses or depreciation and income taxes related to realized gains that we may incur in the fiscal quarter, even if such capital losses or depreciation and income taxes related to realized gains result in a net loss on our statement of operations for that quarter. Thus, we may be required to pay our investment adviser income based fees for a fiscal quarter even if there is a decline in the value of our portfolio or we incur a net loss for that quarter.

Under the investment advisory and management agreement, we will defer cash payment of any income based fee and the capital gains incentive fee otherwise earned by our investment adviser if, during the most recent four full calendar quarter periods ending on or prior to the date such payment is to be made, the sum of (a) our aggregate distributions to our stockholders and (b) our change in net assets (defined as total assets less indebtedness and before taking into account any income based fees or capital gains incentive fees accrued during the period) is less than 7.0% of our net assets (defined as total assets less indebtedness) at the beginning of such period. These calculations will be adjusted for any share issuances or repurchases. Any such deferred fees will be carried over for payment in subsequent calculation periods to the extent such payment can then be made under the investment advisory and management agreement.

#### **Table of Contents**

If a portfolio company defaults on a loan that is structured to provide accrued interest, it is possible that accrued interest previously used in the calculation of income based fees will become uncollectible. Our investment adviser is not under any obligation to reimburse us for any part of income based fees it received that was based on accrued income that we never receive as a result of a default on the obligation that resulted in the accrual of such income.

### Our SBIC subsidiary is subject to SBA regulations.

Our wholly owned subsidiary, Ares Venture Finance, L.P. ("AVF LP"), is a licensed Small Business Investment Company ("SBIC") and is regulated by the Small Business Administration ("SBA"). As of March 31, 2016, AVF LP held approximately \$76.6 million in assets and accounted for approximately 0.8% of our total assets. AVF LP obtains leverage by issuing the SBA Debentures. As of March 31, 2016, AVF LP had approximately \$25 million in aggregate principal amount of the SBA Debentures outstanding.

If AVF LP fails to comply with applicable regulations, the SBA could, depending on the severity of the violation, limit or prohibit AVF LP's use of SBA Debentures, declare outstanding SBA Debentures immediately due and payable, and/or limit AVF LP from making new investments. In addition, the SBA could revoke or suspend AVF LP's license for willful or repeated violation of, or willful or repeated failure to observe, any provision of the Small Business Investment Act of 1958, as amended (the "Small Business Investment Act") or any rule or regulation promulgated thereunder. AVF LP's status as an SBIC does not automatically assure that it will receive SBA Debenture funding. Receipt of SBA leverage funding is dependent upon whether AVF LP is and continues to be in compliance with SBA regulations and policies and whether funding is available. The amount of SBA leverage funding available to SBICs is dependent upon annual Congressional authorizations and in the future may be subject to annual Congressional appropriations. There can be no assurance that there will be sufficient debenture funding available at the times desired by AVF LP. For more information on SBA Debentures or the SBA regulations to which AVF LP is subject, see "Regulation SBA Regulation."

We have elected to be treated as a RIC and operate in a manner so as to qualify for the U.S. federal income tax treatment applicable to RICs. Among other things, in order to maintain our RIC status, we must distribute to our stockholders on a timely basis generally an amount equal to at least 90% of our investment company taxable income, which includes taxable income from AVF LP. AVF LP may be limited by SBA regulations from making certain distributions to us that may be necessary to timely make distributions to stockholders and to maintain our status as a RIC. Compliance with the SBA regulations may cause us to fail to qualify as a RIC and consequently result in the imposition of additional corporate-level income taxes on us. Noncompliance with the SBA regulations may result in adverse consequences for AVF LP as described above.

#### We may fail to consummate the American Capital Acquisition.

While there can be no assurances as to the exact timing, or that the American Capital Acquisition will be completed at all, we expect to complete the American Capital Acquisition as early as the fourth quarter of 2016. The consummation of the American Capital Acquisition is subject to certain conditions, including, among others, American Capital stockholder approval, our stockholder approval, the consummation of the Mortgage Manager Sale (as defined below), required regulatory approvals (including expiration of the waiting period under the HSR Act), receipt of certain third party consents and other customary closing conditions. We intend to consummate the American Capital Acquisition as soon as possible; however, we cannot assure you that the conditions required to consummate the American Capital Acquisition will be satisfied or waived on the anticipated schedule, or at all. If the American Capital Acquisition is not completed, we will have incurred substantial expenses for which no ultimate benefit will have been received. See "Risk Factors Risks Relating to

#### **Table of Contents**

the American Capital Acquisition If the American Capital Acquisition does not close, we won't benefit from the expenses incurred in its pursuit." In addition, the Merger Agreement provides that, in connection with the termination of the Merger Agreement under specified circumstances, American Capital or the Company may be required to pay the other party a termination fee of \$140 million. See "Risk Factors Risks Relating to the American Capital Acquisition Under certain circumstances, American Capital and the Company are obligated to pay each other a termination fee upon termination of the Merger Agreement." See "Pending American Capital Acquisition" for a description of the terms of the American Capital Acquisition and "Risk Factors Risks Relating to the American Capital Acquisition" for a description of the risks that the combined company may face if the American Capital Acquisition is consummated. Any investment decision you make should be made with the understanding that the consummation of the American Capital Acquisition may not happen as scheduled, or at all.

## RISKS RELATING TO OUR INVESTMENTS

Declines in market prices and liquidity in the corporate debt markets can result in significant net unrealized depreciation of our portfolio, which in turn would reduce our net asset value.

As a BDC, we are required to carry our investments at market value or, if no market value is ascertainable, at fair value as determined in good faith by or under the direction of our board of directors. We may take into account the following types of factors, if relevant, in determining the fair value of our investments: the enterprise value of a portfolio company (the entire value of the portfolio company to a market participant, including the sum of the values of debt and equity securities used to capitalize the enterprise at a point in time), the nature and realizable value of any collateral, the portfolio company's ability to make payments and its earnings and discounted cash flow, the markets in which the portfolio company does business, a comparison of the portfolio company's securities to similar publicly traded securities, changes in the interest rate environment and the credit markets generally that may affect the price at which similar investments would trade in their principal markets and other relevant factors. When an external event such as a purchase transaction, public offering or subsequent equity sale occurs, we use the pricing indicated by the external event to corroborate our valuation. While most of our investments are not publicly traded, applicable accounting standards require us to assume as part of our valuation process that our investments are sold in a principal market to market participants (even if we plan on holding an investment through its maturity). As a result, volatility in the capital markets can also adversely affect our investment valuations. Decreases in the market values or fair values of our investments are recorded as unrealized depreciation. The effect of all of these factors on our portfolio can reduce our net asset value by increasing net unrealized depreciation in our portfolio. Depending on market conditions, we could incur substantial realized losses and may suffer unrealized losses, which could have a material adverse effect on our business, financial condition or

#### Economic recessions or downturns could impair our portfolio companies and harm our operating results.

Many of our portfolio companies may be susceptible to economic downturns or recessions and may be unable to repay our loans during these periods. Therefore, during these periods our non-performing assets may increase and the value of our portfolio may decrease if we are required to write down the values of our investments. Adverse economic conditions may also decrease the value of collateral securing some of our loans and the value of our equity investments. Economic slowdowns or recessions could lead to financial losses in our portfolio and a decrease in revenues, net income and assets. Unfavorable economic conditions also could increase our funding costs, limit our access to the capital markets or result in a decision by lenders not to extend credit to us. These events could prevent us from increasing investments and harm our operating results. We experienced to some extent such

#### **Table of Contents**

effects as a result of the economic downturn that occurred from 2008 through 2009 and may experience such effects again in any future downturn or recession.

A portfolio company's failure to satisfy financial or operating covenants imposed by us or other lenders could lead to defaults and, potentially, acceleration of the time when the loans are due and foreclosure on its assets representing collateral for its obligations, which could trigger cross defaults under other agreements and jeopardize our portfolio company's ability to meet its obligations under the debt that we hold and the value of any equity securities we own. We may incur expenses to the extent necessary to seek recovery upon default or to negotiate new terms with a defaulting portfolio company.

## Investments in privately held middle-market companies involve significant risks.

We primarily invest in privately held U.S. middle-market companies. Investments in privately held middle-market companies involve a number of significant risks, including the following:

these companies may have limited financial resources and may be unable to meet their obligations, which may be accompanied by a deterioration in the value of any collateral and a reduction in the likelihood of us realizing any guarantees we may have obtained in connection with our investment;

they typically have shorter operating histories, narrower product lines and smaller market shares than larger businesses, which tend to render them more vulnerable to competitors' actions and market conditions, as well as general economic downturns;

they typically depend on the management talents and efforts of a small group of persons; therefore, the death, disability, resignation or termination of one or more of these persons could have a material adverse effect on our portfolio company and, in turn, on us;

there is generally little public information about these companies. These companies and their financial information are not subject to the Exchange Act (as defined below) and other regulations that govern public companies, and we may be unable to uncover all material information about these companies, which may prevent us from making a fully informed investment decision and cause us to lose money on our investments;

they generally have less predictable operating results and may require substantial additional capital to support their operations, finance expansion or maintain their competitive position;

our executive officers, directors and our investment adviser may, in the ordinary course of business, be named as defendants in litigation arising from our investments in our portfolio companies;

changes in laws and regulations, as well as their interpretations, may adversely affect their business, financial structure or prospects; and

they may have difficulty accessing the capital markets to meet future capital needs.

#### Our debt investments may be risky and we could lose all or part of our investment.

The debt that we invest in is typically not initially rated by any rating agency, but we believe that if such investments were rated, they would be below investment grade (rated lower than "Baa3" by Moody's Investors Service, lower than "BBB" by Fitch Ratings or lower than "BBB" by Standard & Poor's Ratings Services), which under the guidelines established by these entities is an indication of having predominantly speculative characteristics with respect to the issuer's capacity to pay interest and repay principal. Bonds that are rated below investment grade are sometimes referred to as "high yield bonds" or "junk bonds." Therefore, our investments may result in an above average amount

#### **Table of Contents**

of risk and volatility or loss of principal. While the debt we invest in is often secured, such security does not guarantee that we will receive principal and interest payments according to the terms of the loan, or that the value of any collateral will be sufficient to allow us to recover all or a portion of the outstanding amount of the loan should we be forced to enforce our remedies.

We also may invest in assets other than first and second lien and mezzanine debt investments, including high-yield securities, U.S. government securities, credit derivatives and other structured securities and certain direct equity investments. These investments entail additional risks that could adversely affect our investment returns.

#### Investments in equity securities, many of which are illiquid with no readily available market, involve a substantial degree of risk.

We may purchase common and other equity securities. Although common stock has historically generated higher average total returns than fixed income securities over the long-term, common stock also has experienced significantly more volatility in those returns. The equity securities we acquire may fail to appreciate and may decline in value or become worthless and our ability to recover our investment will depend on our portfolio companies' success. Investments in equity securities involve a number of significant risks, including:

any equity investment we make in a portfolio company could be subject to further dilution as a result of the issuance of additional equity interests and to serious risks as a junior security that will be subordinate to all indebtedness (including trade creditors) or senior securities in the event that the issuer is unable to meet its obligations or becomes subject to a bankruptcy process;

to the extent that the portfolio company requires additional capital and is unable to obtain it, we may not recover our investment; and

in some cases, equity securities in which we invest will not pay current dividends, and our ability to realize a return on our investment, as well as to recover our investment, will be dependent on the success of the portfolio company. Even if the portfolio company is successful, our ability to realize the value of our investment may be dependent on the occurrence of a liquidity event, such as a public offering or the sale of the portfolio company. It is likely to take a significant amount of time before a liquidity event occurs or we can otherwise sell our investment. In addition, the equity securities we receive or invest in may be subject to restrictions on resale during periods in which it could be advantageous to sell them.

There are special risks associated with investing in preferred securities, including:

preferred securities may include provisions that permit the issuer, at its discretion, to defer distributions for a stated period without any adverse consequences to the issuer. If we own a preferred security that is deferring its distributions, we may be required to report income for tax purposes before we receive such distributions;

preferred securities are subordinated to debt in terms of priority to income and liquidation payments, and therefore will be subject to greater credit risk than debt;

preferred securities may be substantially less liquid than many other securities, such as common stock or U.S. government securities; and

generally, preferred security holders have no voting rights with respect to the issuing company, subject to limited exceptions.

#### **Table of Contents**

Additionally, when we invest in first lien senior secured loans (including unitranche loans), second lien senior secured loans or mezzanine debt, we may acquire warrants or other equity securities as well. Our goal is ultimately to dispose of such equity interests and realize gains upon our disposition of such interests. However, the equity interests we receive may not appreciate in value and, in fact, may decline in value. Accordingly, we may not be able to realize gains from our equity interests and any gains that we do realize on the disposition of any equity interests may not be sufficient to offset any other losses we experience.

We may invest, to the extent permitted by law, in the equity securities of investment funds that are operating pursuant to certain exceptions to the Investment Company Act and in advisers to similar investment funds and, to the extent we so invest, will bear our ratable share of any such company's expenses, including management and performance fees. We will also remain obligated to pay the base management fee, income based fee and capital gains incentive fee to our investment adviser with respect to the assets invested in the securities and instruments of such companies. With respect to each of these investments, each of our common stockholders will bear his or her share of the base management fee, income based fee and capital gains incentive fee due to our investment adviser as well as indirectly bearing the management and performance fees and other expenses of any such investment funds or advisers.

# There may be circumstances in which our debt investments could be subordinated to claims of other creditors or we could be subject to lender liability claims.

If one of our portfolio companies were to go bankrupt, even though we may have structured our interest as senior debt, depending on the facts and circumstances, a bankruptcy court might recharacterize our debt holding as an equity investment and subordinate all or a portion of our claim to that of other creditors. In addition, lenders can be subject to lender liability claims for actions taken by them where they become too involved in the borrower's business or exercise control over the borrower. For example, we could become subject to a lender's liability claim, if, among other things, we actually render significant managerial assistance.

# Our portfolio companies may incur debt or issue equity securities that rank equally with, or senior to, our investments in such companies.

Our portfolio companies may have, or may be permitted to incur, other debt, or issue other equity securities, that rank equally with, or senior to, our investments. By their terms, such instruments may provide that the holders are entitled to receive payment of dividends, interest or principal on or before the dates on which we are entitled to receive payments in respect of our investments. These debt instruments would usually prohibit the portfolio companies from paying interest on or repaying our investments in the event and during the continuance of a default under such debt. Also, in the event of insolvency, liquidation, dissolution, reorganization or bankruptcy of a portfolio company, holders of securities ranking senior to our investment in that portfolio company typically are entitled to receive payment in full before we receive any distribution in respect of our investment. After repaying such holders, the portfolio company may not have any remaining assets to use for repaying its obligation to us. In the case of securities ranking equally with our investments, we would have to share on an equal basis any distributions with other security holders in the event of an insolvency, liquidation, dissolution, reorganization or bankruptcy of the relevant portfolio company.

The rights we may have with respect to the collateral securing any junior priority loans we make to our portfolio companies may also be limited pursuant to the terms of one or more intercreditor agreements (including agreements governing "first out" and "last out" structures) that we enter into with the holders of senior debt. Under such an intercreditor agreement, at any time that senior obligations are outstanding, we may forfeit certain rights with respect to the collateral to the holders of the senior obligations. These rights may include the right to commence enforcement

#### **Table of Contents**

proceedings against the collateral, the right to control the conduct of such enforcement proceedings, the right to approve amendments to collateral documents, the right to release liens on the collateral and the right to waive past defaults under collateral documents. We may not have the ability to control or direct such actions, even if as a result our rights as junior lenders are adversely affected.

When we are a debt or minority equity investor in a portfolio company, we are often not in a position to exert influence on the entity, and other equity holders and management of the company may make decisions that could decrease the value of our portfolio holdings.

When we make debt or minority equity investments, we are subject to the risk that a portfolio company may make business decisions with which we disagree and the other equity holders and management of such company may take risks or otherwise act in ways that do not serve our interests. As a result, a portfolio company may make decisions that could decrease the value of our investment.

## Our portfolio companies may be highly leveraged.

Some of our portfolio companies may be highly leveraged, which may have adverse consequences to these companies and to us as an investor. These companies may be subject to restrictive financial and operating covenants and the leverage may impair these companies' ability to finance their future operations and capital needs. As a result, these companies' flexibility to respond to changing business and economic conditions and to take advantage of business opportunities may be limited. Further, a leveraged company's income and net assets will tend to increase or decrease at a greater rate than if borrowed money were not used.

#### Our investment adviser's fee structure may induce it to make certain investments, including speculative investments.

The fees payable by us to our investment adviser may create an incentive for our investment adviser to make investments on our behalf that are risky or more speculative than would be the case in the absence of such compensation arrangement. The way in which income based fees payable to our investment adviser are determined, which are calculated as a percentage of the return on invested capital, may encourage our investment adviser to use leverage to increase the return on our investments. Under certain circumstances, the use of leverage may increase the likelihood of default, which would disfavor the holders of our common stock and the holders of securities convertible into our common stock. In addition, our investment adviser will receive the capital gains incentive fee based, in part, upon net capital gains realized on our investments. Unlike income based fees, there is no hurdle rate applicable to the capital gains incentive fee. As a result, our investment adviser may have a tendency to invest more in investments that are likely to result in capital gains as compared to income producing securities. Such a practice could result in our investing in more speculative securities than would otherwise be the case, which could result in higher investment losses, particularly during economic downturns.

The income based fees will be computed and paid on income that has been accrued but not yet received in cash, including as a result of investments with a deferred interest feature such as debt instruments with PIK interest, preferred stock with PIK dividends and zero coupon securities. If a portfolio company defaults on a loan that is structured to provide accrued interest, it is possible that accrued interest previously used in the calculation of the income based fee will become uncollectible. Our investment adviser is not under any obligation to reimburse us for any part of the fees it received that were based on such accrued interest that we never actually received.

Because of the structure of the income based fees, it is possible that we may have to pay income based fees in a quarter during which we incur a loss. For example, if we receive pre-incentive fee net investment income in excess of the hurdle rate for a quarter, we will pay the applicable income

### Table of Contents

based fees even if we have incurred a loss in that quarter due to realized and/or unrealized capital losses. In addition, if market interest rates rise, our investment adviser may be able to invest our funds in debt instruments that provide for a higher return, which would increase our pre-incentive fee net investment income and make it easier for our investment adviser to surpass the fixed hurdle rate and receive income based fees

#### Our investments in foreign companies may involve significant risks in addition to the risks inherent in U.S. investments.

Our investment strategy contemplates potential investments in foreign companies. Investing in foreign companies may expose us to additional risks not typically associated with investing in U.S. companies. These risks include changes in exchange control regulations, political and social instability, expropriation, imposition of foreign taxes (potentially at confiscatory levels), less liquid markets, less available information than is generally the case in the United States, higher transaction costs, less government supervision of exchanges, brokers and issuers, less developed bankruptcy laws, difficulty in enforcing contractual obligations, lack of uniform accounting and auditing standards and greater price volatility.

Although most of our investments will be U.S. dollar denominated, our investments that are denominated in a foreign currency will be subject to the risk that the value of a particular currency will change in relation to one or more other currencies. Among the factors that may affect currency values are trade balances, the level of short-term interest rates, differences in relative values of similar assets in different currencies, long-term opportunities for investment and capital appreciation and political developments. We may employ hedging techniques to minimize these risks, but we cannot assure you that such strategies will be effective or without risk to us.

## We may expose ourselves to risks if we engage in hedging transactions.

We have and may in the future enter into hedging transactions, which may expose us to risks associated with such transactions. We may utilize instruments such as forward contracts, currency options and interest rate swaps, caps, collars and floors to seek to hedge against fluctuations in the relative values of our portfolio positions from changes in currency exchange rates and market interest rates. Use of these hedging instruments may include counter-party credit risk.

Hedging against a decline in the values of our portfolio positions does not eliminate the possibility of fluctuations in the values of such positions or prevent losses if the values of such positions decline. However, such hedging can establish other positions designed to gain from those same developments, thereby offsetting the decline in the value of such portfolio positions. Such hedging transactions may also limit the opportunity for gain if the values of the underlying portfolio positions should increase. Moreover, it may not be possible to hedge against an exchange rate or interest rate fluctuation that is so generally anticipated that we are not able to enter into a hedging transaction at an acceptable price.

The success of our hedging transactions will depend on our ability to correctly predict movements in currencies and interest rates. Therefore, while we may enter into such transactions to seek to reduce currency exchange rate and interest rate risks, unanticipated changes in currency exchange rates or interest rates may result in poorer overall investment performance than if we had not engaged in any such hedging transactions. In addition, the degree of correlation between price movements of the instruments used in a hedging strategy and price movements in the portfolio positions being hedged may vary. Moreover, for a variety of reasons, we may not seek to (or be able to) establish a perfect correlation between such hedging instruments and the portfolio holdings being hedged. Any such imperfect correlation may prevent us from achieving the intended hedge and expose us to risk of loss. In addition, it may not be possible to hedge fully or perfectly against currency

### Table of Contents

fluctuations affecting the value of securities denominated in non-U.S. currencies because the value of those securities is likely to fluctuate as a result of factors not related to currency fluctuations. See also "Risk Factors" Risks Relating to Our Business. We are exposed to risks associated with changes in interest rates."

We may initially invest a portion of the net proceeds of offerings pursuant to this prospectus primarily in high-quality short-term investments, which will generate lower rates of return than those expected from the interest generated on first and second lien senior secured loans and mezzanine debt.

We may initially invest a portion of the net proceeds of offerings pursuant to this prospectus primarily in cash, cash equivalents, U.S. government securities and other high-quality short-term investments. These securities generally earn yields substantially lower than the income that we anticipate receiving once we are fully invested in accordance with our investment objective. As a result, we may not, for a time, be able to achieve our investment objective and/or we may need to, for a time, decrease the amount of any dividend that we may pay to our stockholders to a level that is substantially lower than the level that we expect to pay when the net proceeds of offerings are fully invested in accordance with our investment objective. If we do not realize yields in excess of our expenses, we may incur operating losses and the market price of our shares may decline.

#### RISKS RELATING TO OFFERINGS PURSUANT TO THIS PROSPECTUS

Our shares of common stock have traded at a discount from net asset value and may do so again, which could limit our ability to raise additional equity capital.

Shares of closed-end investment companies frequently trade at a market price that is less than the net asset value that is attributable to those shares. This characteristic of closed-end investment companies is separate and distinct from the risk that our net asset value per share may decline. It is not possible to accurately predict whether any shares of our common stock will trade at, above, or below net asset value. BDCs as an industry, including the Company, have been trading below net asset value as a result of recent stock market volatility. See "Risk Factors Risks Relating to Our Business The capital markets may experience periods of disruption and instability. Such market conditions may materially and adversely affect debt and equity capital markets, which may have a negative impact on our business and operations." When our common stock is trading below its net asset value per share, we will generally not be able to issue additional shares of our common stock at its market price without first obtaining approval for such issuance from our stockholders and our independent directors. Pursuant to approval granted at a special meeting of stockholders held on May 12, 2016, we currently are permitted to sell or otherwise issue shares of our common stock at a price below net asset value, subject to certain limitations and determinations that must be made by our board of directors. Such stockholder approval expires on May 12, 2017.

There is a risk that investors in our common stock may not receive dividends or that our dividends may not grow over time and that investors in our debt securities may not receive all of the interest income to which they are entitled.

We intend to make distributions on a quarterly basis to our stockholders out of assets legally available for distribution. We cannot assure you that we will achieve investment results that will allow us to make a specified level of cash distributions or year-to-year increases in cash distributions. If we declare a dividend and if more stockholders opt to receive cash distributions rather than participate in our dividend reinvestment plan, we may be forced to sell some of our investments in order to make cash dividend payments.

In addition, due to the asset coverage test applicable to us as a BDC, we may be limited in our ability to make distributions. Certain of the Facilities may also limit our ability to declare dividends if

#### **Table of Contents**

we default under certain provisions. Further, if we invest a greater amount of assets in equity securities that do not pay current dividends, it could reduce the amount available for distribution. See "Price Range of Common Stock and Distributions."

The above-referenced restrictions on distributions may also inhibit our ability to make required interest payments to holders of our debt, which may cause a default under the terms of our debt agreements. Such a default could materially increase our cost of raising capital, as well as cause us to incur penalties under the terms of our debt agreements.

# Provisions of the Maryland General Corporation Law and of our charter and bylaws could deter takeover attempts and have an adverse effect on the price of our common stock.

The Maryland General Corporation Law, our charter and our bylaws contain provisions that may discourage, delay or make more difficult a change in control of Ares Capital or the removal of our directors. We are subject to the Maryland Business Combination Act (the "Business Combination Act"), subject to any applicable requirements of the Investment Company Act. Our board of directors has adopted a resolution exempting from the Business Combination Act any business combination between us and any other person, subject to prior approval of such business combination by our board, including approval by a majority of our disinterested directors. If the resolution exempting business combinations is repealed or our board or disinterested directors do not approve a business combination, the Business Combination Act may discourage third parties from trying to acquire control of us and may increase the difficulty of consummating such an offer. Our bylaws exempt from the Maryland Control Share Acquisition Act (the "Control Share Acquisition Act") acquisitions of our stock by any person. If we amend our bylaws to repeal the exemption from the Control Share Acquisition Act, subject to any applicable requirements of the Investment Company Act, the Control Share Acquisition Act also may make it more difficult for a third party to obtain control of us and may increase the difficulty of consummating such an offer.

We have also adopted measures that may make it difficult for a third party to obtain control of us, including provisions of our charter classifying our board of directors into three classes serving staggered three-year terms, and provisions of our charter authorizing our board of directors to classify or reclassify shares of our stock into one or more classes or series, to cause the issuance of additional shares of our stock, and to amend our charter from time to time, without stockholder approval, to increase or decrease the aggregate number of shares of stock or the number of shares of stock of any class or series that we have authority to issue. These provisions, as well as other provisions of our charter and bylaws, may discourage, delay, defer, make more difficult or prevent a transaction or a change in control that might otherwise be in your best interest.

#### Investing in our common stock may involve an above average degree of risk.

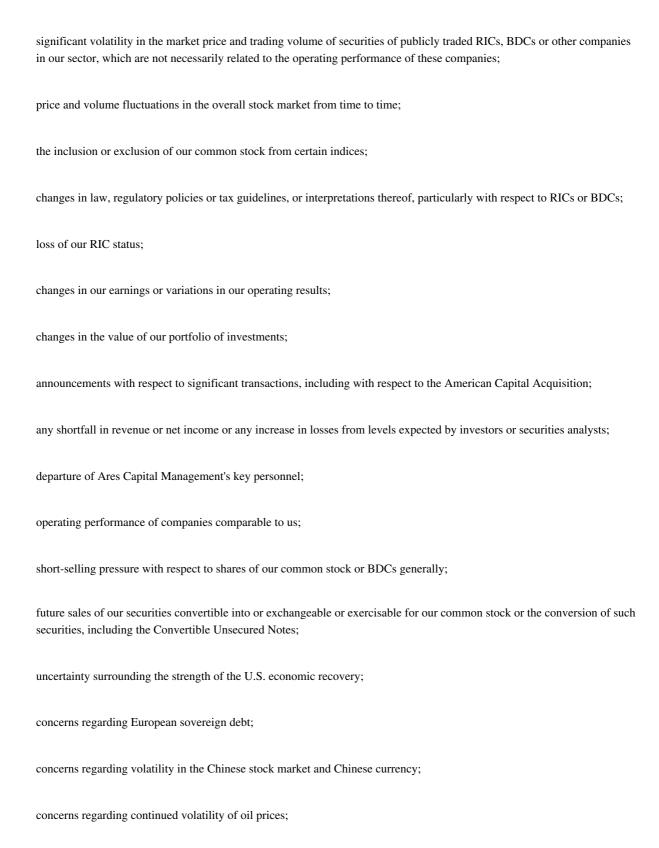
The investments we make in accordance with our investment objective may result in a higher amount of risk than alternative investment options and volatility or loss of principal. Our investments in portfolio companies may be highly speculative and aggressive and, therefore, an investment in our securities may not be suitable for someone with lower risk tolerance.

## The market price of our common stock may fluctuate significantly.

The capital and credit markets have experienced periods of volatility and disruption over the past several years. The market price and liquidity of the market for shares of our common stock may

#### **Table of Contents**

be significantly affected by numerous factors, some of which are beyond our control and may not be directly related to our operating performance. These factors include:



general economic trends and other external factors; and

loss of a major funding source.

In the past, following periods of volatility in the market price of a company's securities, securities class action litigation has often been brought against that company. If our stock price fluctuates significantly, we may be the target of securities litigation in the future. Securities litigation could result in substantial costs and divert management's attention and resources from our business.

#### We may in the future determine to issue preferred stock, which could adversely affect the market value of our common stock.

The issuance of shares of preferred stock with dividend or conversion rights, liquidation preferences or other economic terms favorable to the holders of preferred stock could adversely affect the market price for our common stock by making an investment in the common stock less attractive. In addition, the dividends on any preferred stock we issue must be cumulative. Payment of dividends and repayment of the liquidation preference of preferred stock must take preference over any

### Table of Contents

dividends or other payments to our common stockholders, and holders of preferred stock are not subject to any of our expenses or losses and are not entitled to participate in any income or appreciation in excess of their stated preference (other than convertible preferred stock that converts into common stock). In addition, under the Investment Company Act, preferred stock constitutes a "senior security" for purposes of the 200% asset coverage test.

The net asset value per share of our common stock may be diluted if we sell shares of our common stock in one or more offerings at prices below the then current net asset value per share of our common stock or securities to subscribe for or convertible into shares of our common stock.

At a special meeting of stockholders held on May 12, 2016, subject to certain determinations required to be made by our board of directors, our stockholders approved our ability to sell or otherwise issue shares of our common stock, in an amount not exceeding 25% of our then outstanding common stock, at a price below the then current net asset value per share during a period that began on May 12, 2016 and expires on May 12, 2017.

In addition, at our 2009 annual stockholders meeting, our stockholders approved a proposal authorizing us to sell or otherwise issue warrants or securities to subscribe for or convertible into shares of our common stock subject to certain limitations (including, without limitation, that the number of shares issuable does not exceed 25% of our then outstanding common stock and that the exercise or conversion price thereof is not, at the date of issuance, less than the greater of the market value per share and the net asset value per share of our common stock). The authorization granted to sell or issue warrants or securities to subscribe for or convertible into shares of our common stock has no expiration.

Any decision to sell shares of our common stock below its then current net asset value per share or securities to subscribe for or convertible into shares of our common stock would be subject to the determination by our board of directors that such issuance is in our and our stockholders' best interests.

If we were to sell shares of our common stock below its then current net asset value per share, such sales would result in an immediate dilution to the net asset value per share of our common stock. This dilution would occur as a result of the sale of shares at a price below the then current net asset value per share of our common stock and a proportionately greater decrease in the stockholders' interest in our earnings and assets and their voting interest in us than the increase in our assets resulting from such issuance. Because the number of shares of common stock that could be so issued and the timing of any issuance is not currently known, the actual dilutive effect cannot be predicted.

In addition, if we issue warrants or securities to subscribe for or convertible into shares of our common stock, subject to certain limitations, the exercise or conversion price per share could be less than net asset value per share at the time of exercise or conversion (including through the operation of anti-dilution protections). Because we would incur expenses in connection with any issuance of such securities, such issuance could result in a dilution of the net asset value per share at the time of exercise or conversion. This dilution would include reduction in net asset value per share as a result of the proportionately greater decrease in the stockholders' interest in our earnings and assets and their voting interest than the increase in our assets resulting from such issuance.

Further, if current stockholders of the Company do not purchase any shares to maintain their percentage interest, regardless of whether such offering is above or below the then current net asset value per share, their voting power will be diluted. For additional information and hypothetical examples of these risks, see "Sales of Common Stock Below Net Asset Value" and the prospectus supplement pursuant to which such sale is made.

#### **Table of Contents**

Your interest in us may be diluted if you do not fully exercise your subscription rights in any rights offering. In addition, if the subscription price is less than our net asset value per share, then you will experience an immediate dilution of the aggregate net asset value of your shares.

In the event we issue subscription rights, stockholders who do not fully exercise their subscription rights should expect that they will, at the completion of a rights offering pursuant to this prospectus, own a smaller proportional interest in us than would otherwise be the case if they fully exercised their rights. We cannot state precisely the amount of any such dilution in share ownership because we do not know at this time what proportion of the shares will be purchased as a result of such rights offering.

In addition, if the subscription price is less than the net asset value per share of our common stock, then our stockholders would experience an immediate dilution of the aggregate net asset value of their shares as a result of the offering. The amount of any decrease in net asset value is not predictable because it is not known at this time what the subscription price and net asset value per share will be on the expiration date of a rights offering or what proportion of the shares will be purchased as a result of such rights offering. Such dilution could be substantial. See "Risk Factors Risks Relating to Offerings Pursuant to this Prospectus The net asset value per share of our common stock may be diluted if we sell shares of our common stock in one or more offerings at prices below the then current net asset value per share of our common stock or securities to subscribe for or convertible into shares of our common stock" and "Sales of Common Stock Below Net Asset Value."

#### Investors in offerings of our common stock will likely incur immediate dilution upon the closing of such offering.

We generally expect the public offering price of any offering of shares of our common stock to be higher than the book value per share of our outstanding common stock (unless we offer shares pursuant to a rights offering or after obtaining prior approval for such issuance from our stockholders and our independent directors). Accordingly, investors purchasing shares of our common stock in offerings pursuant to this prospectus may pay a price per share that exceeds the tangible book value per share after such offering.

#### Our stockholders will experience dilution in their ownership percentage if they opt out of our dividend reinvestment plan.

All dividends declared in cash payable to stockholders that are participants in our dividend reinvestment plan are automatically reinvested in shares of our common stock. As a result, our stockholders that opt out of our dividend reinvestment plan will experience dilution in their ownership percentage of our common stock over time.

# Our stockholders may experience dilution upon the conversion of the Convertible Unsecured Notes.

The 2017 Convertible Notes (as defined below) are convertible into shares of our common stock beginning on September 15, 2016 or, under certain circumstances, earlier. The 2018 Convertible Notes (as defined below) are convertible into shares of our common stock beginning on July 15, 2017 or, under certain circumstances, earlier. The 2019 Convertible Notes (as defined below) are convertible into shares of our common stock beginning on July 15, 2018 or, under certain circumstances, earlier. Upon conversion of the Convertible Unsecured Notes, we have the choice to pay or deliver, as the case may be, at our election, cash, shares of our common stock or a combination of cash and shares of our common stock. As of March 31, 2016, the conversion price of the 2017 Convertible Notes was effectively \$18.89 per share, the conversion price of the 2018 Convertible Notes was effectively \$19.64 per share and the conversion price of the 2019 Convertible Notes was effectively \$19.99 per share, in each case taking into account certain de minimis adjustments that will be made on the

#### **Table of Contents**

conversion date and subject to further adjustment in certain circumstances. If we elect to deliver shares of common stock upon a conversion at the time our tangible book value per share exceeds the conversion price in effect at such time, our stockholders may incur dilution. In addition, our stockholders will experience dilution in their ownership percentage of common stock upon our issuance of common stock in connection with the conversion of the Convertible Unsecured Notes and any dividends paid on our common stock will also be paid on shares issued in connection with such conversion after such issuance.

#### Our stockholders may receive shares of our common stock as dividends, which could result in adverse tax consequences to them.

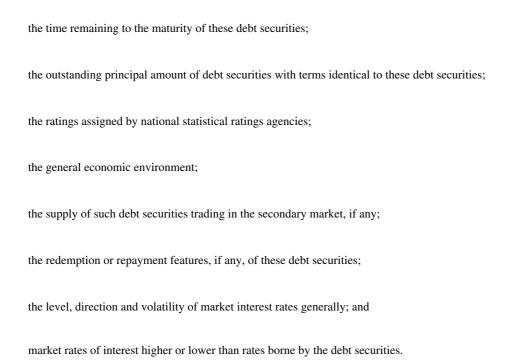
In order to satisfy the Annual Distribution Requirement applicable to RICs, we have the ability to declare a large portion of a dividend in shares of our common stock instead of in cash. As long as a portion of such dividend is paid in cash (which portion could be as low as 20%) and certain requirements are met, the entire distribution would be treated as a dividend for U.S. federal income tax purposes. As a result, a stockholder would be taxed on 100% of the fair market value of the shares received as part of the dividend on the date a stockholder received it in the same manner as a cash dividend, even though most of the dividend was paid in shares of our common stock.

# Sales of substantial amounts of our common stock in the public market may have an adverse effect on the market price of our common stock.

Sales of substantial amounts of our common stock, or the availability of such common stock for sale (including as a result of the conversion of our Convertible Unsecured Notes into common stock), could adversely affect the prevailing market prices for our common stock. If this occurs and continues, it could impair our ability to raise additional capital through the sale of securities should we desire to do so.

#### The trading market or market value of our publicly issued debt securities may fluctuate.

Our publicly issued debt securities may or may not have an established trading market. We cannot assure you that a trading market for our publicly issued debt securities will ever develop or be maintained if developed. In addition to our creditworthiness, many factors may materially adversely affect the trading market for, and market value of, our publicly issued debt securities. These factors include, but are not limited to, the following:



You should also be aware that there may be a limited number of buyers if and when you decide to sell your debt securities. This too may materially adversely affect the market value of the debt securities or the trading market for the debt securities.

#### Table of Contents

## Terms relating to redemption may materially adversely affect your return on any debt securities that we may issue.

If your debt securities are redeemable at our option, we may choose to redeem your debt securities at times when prevailing interest rates are lower than the interest rate paid on your debt securities. In addition, if your debt securities are subject to mandatory redemption, we may be required to redeem your debt securities also at times when prevailing interest rates are lower than the interest rate paid on your debt securities. In this circumstance, you may not be able to reinvest the redemption proceeds in a comparable security at an effective interest rate as high as your debt securities being redeemed.

#### Our credit ratings may not reflect all risks of an investment in our debt securities.

Our credit ratings are an assessment by third parties of our ability to pay our obligations. Consequently, real or anticipated changes in our credit ratings will generally affect the market value of our debt securities. Our credit ratings, however, may not reflect the potential impact of risks related to market conditions generally or other factors discussed above on the market value of or trading market for the publicly issued debt securities.

## RISKS RELATING TO THE AMERICAN CAPITAL ACQUISITION

Consummation of the American Capital Acquisition will cause immediate dilution to our stockholders' voting interests in us and may cause immediate dilution to the net asset value per share of our common stock.

Upon consummation of the American Capital Acquisition, each share of American Capital Common Stock issued and outstanding immediately prior to the effective time of the American Capital Acquisition will be converted into the right to receive, in accordance with the Merger Agreement, certain cash consideration as well as stock consideration from us at the exchange ratio of 0.483 shares of common stock, par value \$0.001 per share, of our common stock (the "Exchange Ratio"). The Exchange Ratio of 0.483 of a share of our common stock for each share of American Capital Common Stock was fixed on May 23, 2016, the date of the signing of the Merger Agreement, and is not subject to adjustment based on changes in the trading price of our or American Capital Common Stock before the closing of the American Capital Acquisition. Based on the number of shares of American Capital Common Stock outstanding on the date of the Merger Agreement, this would result in approximately 110.8 million of our shares being exchanged for approximately 229.3 million outstanding American Capital shares, subject to adjustment in certain limited circumstances. If the American Capital Acquisition is consummated, based on the number of our common shares issued and outstanding on the date hereof, our stockholders will own approximately 74% of the combined company's outstanding common stock and American Capital stockholders will own approximately 26% of the combined company's outstanding common stock. Consequently, our stockholders should expect to exercise less influence over the management and policies of the combined company following the American Capital Acquisition than they currently exercise over our management and policies.

Any change in the market price of our common stock prior to completion of the American Capital Acquisition will affect the market value of the stock portion of the American Capital Acquisition consideration that holders of American Capital Common Stock will receive upon completion of the American Capital Acquisition. The conversion of shares of American Capital Common Stock into shares of our common stock may result in the issuance of shares of our common stock at a price below our net asset value per share, which would result in dilution to the net asset value per share of our common stock. For a description of the impact of such an issuance, see "Risk Factors Risks Relating to Offerings Pursuant to this Prospectus The net asset value per share of our common stock in one or more offerings at prices

#### **Table of Contents**

below the then current net asset value per share of our common stock or securities to subscribe for or convertible into shares of our common stock."

We cannot assure you that the American Capital Acquisition will be consummated as scheduled, or at all. See "Pending American Capital Acquisition" for a description of the terms of the American Capital Acquisition and "Risk Factors" Risks Relating to Our Business We may fail to consummate the American Capital Acquisition" for a description of the risks associated with a failure to consummate the American Capital Acquisition."

We may be unable to realize the benefits anticipated by the American Capital Acquisition and subsequent combination, including estimated cost savings and synergies, or it may take longer than anticipated to achieve such benefits.

The realization of certain benefits anticipated as a result of the American Capital Acquisition will depend in part on the integration of American Capital's investment portfolio with ours and the integration of American Capital's business with ours. There can be no assurance that American Capital's investment portfolio or business can be operated profitably or integrated successfully into ours in a timely fashion or at all. The dedication of management resources to such integration may detract attention from the day-to-day business of the Company and there can be no assurance that there will not be substantial costs associated with the transition process or there will not be other material adverse effects as a result of these integration efforts. Such effects, including but not limited to, incurring unexpected costs or delays in connection with such integration and failure of American Capital's investment portfolio to perform as expected, could have a material adverse effect on the financial results of the Company.

We also expect to achieve certain cost savings and synergies from the American Capital Acquisition when the two companies have fully integrated. It is possible that our estimates of the potential cost savings and synergies could turn out to be incorrect. If the estimates turn out to be incorrect or we are not able to successfully combine the investment portfolios and businesses of the two companies, the anticipated cost savings and synergies may not be fully realized or realized at all or may take longer to realize than expected.

American Capital's and our inability to obtain certain third party approvals and consents, or the failure of the Mortgage Manager Sale to be consummated, could delay or prevent the completion of the American Capital Acquisition.

Under the Merger Agreement, American Capital's and our obligation to complete the American Capital Acquisition is subject to the prior receipt of certain approvals and consents required to be obtained from certain funds managed by American Capital Asset Management, LLC, a wholly owned portfolio company of American Capital, and its subsidiaries, with respect to aggregate assets under management of such consenting funds equal to or greater than 75% of the aggregate assets under management of all such funds as of March 31, 2016, approvals and consents required to be obtained from other third parties, and the consummation of the Mortgage Manager Sale. Although American Capital and we expect that all such approvals and consents will be obtained and remain in effect, all conditions related to such consents will be satisfied and the Mortgage Manager Sale will be consummated, if they are not, the closing of the American Capital Acquisition could be significantly delayed or the American Capital Acquisition may not occur at all.

#### **Table of Contents**

The American Capital Acquisition may trigger certain "change of control" provisions and other restrictions in contracts of American Capital, the Company or their affiliates and the failure to obtain any required consents or waivers could adversely impact the combined company.

Certain agreements of American Capital and the Company or their affiliates, including with respect to certain funds managed by American Capital Asset Management, LLC and its affiliates, will or may require the consent or waiver of one or more counter-parties in connection with the American Capital Acquisition. The failure to obtain any such consent or waiver may permit such counter-parties to terminate, or otherwise increase their rights or the combined company's obligations under, any such agreement because the American Capital Acquisition may violate an anti-assignment, change of control or similar provision. If this happens, we may have to seek to replace that agreement with a new agreement or seek an amendment to such agreement. American Capital and the Company cannot assure you that we will be able to replace or amend any such agreement on comparable terms or at all.

If any such agreement is material, the failure to obtain consents, amendments or waivers under, or to replace on similar terms or at all, any of these agreements could adversely affect the financial performance or results of operations of the combined company following the American Capital Acquisition, including preventing the Company from operating a material part of American Capital's business.

In addition, the consummation of the American Capital Acquisition may violate, conflict with, result in a breach of any provision of or the loss of any benefit under, constitute a default (or an event that, with or without notice or lapse of time or both, would constitute a default) under, or result in the termination, cancellation, acceleration or other change of any right or obligation (including any payment obligation) under agreements of American Capital or the Company. Any such violation, conflict, breach, loss, default or other effect could, either individually or in the aggregate, have a material adverse effect on the financial condition, results of operations, assets or business of the combined company following completion of the American Capital Acquisition.

## Termination of the Merger Agreement could negatively impact us.

If the Merger Agreement is terminated, there may be various consequences, including:

our business may have been adversely impacted by the failure to pursue other beneficial opportunities due to the focus of management on the American Capital Acquisition, without realizing any of the anticipated benefits of completing the American Capital Acquisition;

the market price of our common stock might decline to the extent that the market price prior to termination reflects a market assumption that the American Capital Acquisition will be completed; and

the payment of any reverse termination fee, if required under the circumstances, could adversely affect our financial condition and liquidity.

Under certain circumstances, American Capital and the Company are obligated to pay each other a termination fee upon termination of the Merger Agreement.

No assurance can be given that the American Capital Acquisition will be completed. The Merger Agreement provides for the payment by American Capital to us of a termination fee of \$140 million if the Merger Agreement is terminated by American Capital or us under certain circumstances. If American Capital stockholders do not adopt the Merger Agreement and the Merger Agreement is terminated, American Capital will be required to reimburse us for our expenses up to \$15 million, which amount will reduce, on a dollar for dollar basis, any termination fee that becomes payable by American Capital to us. In addition, the Merger Agreement provides for a payment by us to

## Table of Contents

American Capital of a reverse termination fee of \$140 million under certain other circumstances. If our stockholders do not approve the issuance of shares of our common stock to be issued pursuant to the Merger Agreement (including, if applicable, at a price below its then current net asset value per share) in connection with the American Capital Acquisition and the Merger Agreement is terminated, we will be required to reimburse American Capital for its expenses up to \$15 million, which amount will reduce, on a dollar for dollar basis, any termination fee that becomes payable by us to American Capital.

The market price of our common stock after the American Capital Acquisition may be affected by factors different from those affecting American Capital Common Stock or our common stock currently.

Our business differs from that of American Capital in some respects and, accordingly, the results of operations of the combined company and the market price of our common stock after the American Capital Acquisition may be affected by factors different from those currently affecting our results of operations or American Capital's results of operations prior to the consummation of the American Capital Acquisition.

### Table of Contents

#### FORWARD-LOOKING STATEMENTS

Some of the statements in this prospectus constitute forward-looking statements, which relate to future events or our future performance or financial condition. The forward-looking statements contained in this prospectus involve a number of risks and uncertainties, including statements concerning:

the American Capital Acquisition; our, or our portfolio companies', future business, operations, operating results or prospects; the return or impact of current and future investments; the impact of a protracted decline in the liquidity of credit markets on our business; the impact of fluctuations in interest rates on our business; the impact of changes in laws or regulations (including the interpretation thereof) governing our operations or the operations of our portfolio companies or the operations of our competitors; the valuation of our investments in portfolio companies, particularly those having no liquid trading market; our ability to recover unrealized losses; market conditions and our ability to access alternative debt markets and additional debt and equity capital; our contractual arrangements and relationships with third parties, including parties to our co-investment programs; the general economy and its impact on the industries in which we invest; uncertainty surrounding the financial stability of the U.S., the EU and China; Middle East turmoil and the potential for fluctuating energy prices and its impact on the industries in which we invest; the financial condition of and ability of our current and prospective portfolio companies to achieve their objectives; our expected financings and investments;

our ability to successfully complete and integrate any acquisitions;
the adequacy of our cash resources and working capital;
the timing, form and amount of any dividend distributions;
the timing of cash flows, if any, from the operations of our portfolio companies; and
the ability of our investment adviser to locate suitable investments for us and to monitor and administer our investments.

We use words such as "anticipates," "believes," "expects," "intends," "will," "should," "may" and similar expressions to identify forward-looking statements, although not all forward-looking statements include these words. Our actual results and condition could differ materially from those implied or expressed in the forward-looking statements for any reason, including the factors set forth in "Risk Factors" and the other information included in this prospectus.

We have based the forward-looking statements included in this prospectus on information available to us on the date of this prospectus, and we assume no obligation to update any such

58

### Table of Contents

forward-looking statements. Although we undertake no obligation to revise or update any forward-looking statements, whether as a result of new information, future events or otherwise, you are advised to consult any additional disclosures that we may make directly to you or through reports that we have filed or in the future may file with the SEC, including annual reports on Form 10-K, registration statements on Form N-2, quarterly reports on Form 10-Q and current reports on Form 8-K.

The forward-looking statements in this prospectus are excluded from the safe harbor protection provided by Section 27A of the Securities Act of 1933, as amended (the "Securities Act") and Section 21E of the Securities Exchange Act of 1934, as amended (the "Exchange Act").

59

# Table of Contents

# UNAUDITED PRO FORMA CONDENSED CONSOLIDATED FINANCIAL STATEMENTS

[Pro forma financial statements to come.]

60

### Table of Contents

### **USE OF PROCEEDS**

Unless otherwise specified in a prospectus supplement, we intend to use the net proceeds from the sale of our securities for general corporate purposes, which include investing in portfolio companies in accordance with our investment objective. We also expect to use the net proceeds of an offering to repay or repurchase outstanding indebtedness, which may include indebtedness (approximately \$3.9 billion aggregate principal amount outstanding as of June 1, 2016) under (a) the Revolving Credit Facility (as defined below) (\$1,085.0 million outstanding as of June 1, 2016), (b) the Revolving Funding Facility (as defined below) (approximately \$123.0 million outstanding as of June 1, 2016), (c) the SMBC Funding Facility (as defined below) (approximately \$125.0 million outstanding as of June 1, 2016), (d) the 2017 Convertible Notes (approximately \$162.5 million aggregate principal amount outstanding as of June 1, 2016), (f) the 2019 Convertible Notes (approximately \$300.0 million aggregate principal amount outstanding as of June 1, 2016), (g) the 2018 Notes (as defined below) (approximately \$750.0 million aggregate principal amount outstanding as of June 1, 2016), (i) the 2020 Notes (as defined below) (approximately \$600.0 million aggregate principal amount outstanding as of June 1, 2016), (i) the October 2022 Notes (as defined below) (approximately \$182.5 million aggregate principal amount outstanding as of June 1, 2016), (ii) the 2047 Notes (as defined below) (approximately \$229.6 million aggregate principal amount outstanding as of June 1, 2016). In addition, we may also use the net proceeds of an offering to fund our cash portion of the merger consideration for the pending American Capital Acquisition. See "Pending American Capital Acquisition" for more information on the terms of the American Capital Acquisition.

The interest charged on the indebtedness incurred under the Revolving Credit Facility is based on LIBOR (one-, two-, three- or six-month) plus an applicable spread of either 1.75% or 2.00% or an "alternate base rate" (as defined in the agreements governing the Revolving Credit Facility) plus an applicable spread of either 0.75% or 1.00%, in each case, determined monthly based on the total amount of the borrowing base relative to the total commitments of the Revolving Credit Facility and other debt, if any, secured by the same collateral as the Revolving Credit Facility. As of June 1, 2016, one-, two-, three- and six-month LIBOR was 0.47%, 0.56%, 0.68% and 0.99%, respectively. The Revolving Credit Facility is scheduled to expire on May 4, 2021. The interest charged on the indebtedness incurred under the Revolving Funding Facility is based on LIBOR plus applicable spreads ranging from 2.25% to 2.50% and ranging from 1.25% to 1.50% over "base rate" (as defined in the agreements governing the Revolving Funding Facility), in each case, determined monthly based on the composition of the borrowing base relative to outstanding borrowings under the facility. The Revolving Funding Facility is scheduled to expire on May 14, 2019 (subject to extension exercisable upon mutual consent). The interest rate charged on the indebtedness incurred under the SMBC Funding Facility is based on an applicable spread of either 1.75% or 2.00% over LIBOR or 0.75% or 1.00% over a "base rate" (as defined in the agreements governing the SMBC Funding Facility), in each case, determined monthly based on the amount of the average borrowings outstanding under the SMBC Funding Facility. The SMBC Funding Facility is scheduled to expire on September 14, 2022 (subject to two one-year extension options exercisable upon mutual consent). The interest charged on the Convertible Unsecured Notes and the Unsecured Notes is as follows: (a) 4.875% in the case of the 2017 Convertible Notes, (b) 4.75% in the case of the 2018 Convertible Notes, (c) 4.375% in the case of the 2019 Convertible Notes, (d) 4.875% in the case of the 2018 Notes, (e) 3.875% in the case of the 2020 Notes, (f) 5.875% in the case of the October 2022 Notes and (g) 6.875% in the case of the 2047 Notes. The 2017 Convertible Notes, the 2018 Convertible Notes and the 2019 Convertible Notes mature on March 15, 2017, January 15, 2018 and January 15, 2019, respectively. The 2018 Notes, the 2020 Notes, the October 2022 Notes and the 2047 Notes mature on November 30, 2018, January 15, 2020, October 1, 2022 and April 15, 2047, respectively. The supplement to this prospectus relating to an offering may more fully identify the use of the proceeds from such offering.

### Table of Contents

We anticipate that substantially all of the net proceeds of an offering of securities pursuant to this prospectus and its related prospectus supplement will be used for the above purposes within three months of any such offering, depending on the availability of appropriate investment opportunities consistent with our investment objective, but no longer than within six months of any such offerings.

While our primary focus is to generate current income and capital appreciation through investments in first and second lien senior secured loans and mezzanine debt and, to a lesser extent, equity securities of eligible portfolio companies, we also may invest up to 30% of our portfolio in non-qualifying assets, as permitted by the Investment Company Act. See "Regulation." Specifically, as part of this 30% basket, we may invest in entities that are not considered "eligible portfolio companies" (as defined in the Investment Company Act), including companies located outside of the United States, entities that are operating pursuant to certain exceptions under the Investment Company Act, and publicly traded entities whose public equity market capitalization exceeds the levels provided for under the Investment Company Act. Pending such investments, we will invest a portion of the net proceeds primarily in cash, cash equivalents, U.S. government securities and other high-quality short-term investments. These securities generally earn yields substantially lower than the income that we anticipate receiving once we are fully invested in accordance with our investment objective and/or we may need to, for a time, decrease the amount of any dividend that we may pay to our stockholders to a level that is substantially lower than the level that we expect to pay when the net proceeds of offerings are fully invested in accordance with our investment objective. If we do not realize yields in excess of our expenses, we may incur operating losses and the market price of our common stock and debt securities may decline. See "Regulation Temporary Investments" for additional information about temporary investments we may make while waiting to make longer-term investments in pursuit of our investment objective.

### Table of Contents

### PRICE RANGE OF COMMON STOCK AND DISTRIBUTIONS

Our common stock is traded on The NASDAQ Global Select Market under the symbol "ARCC." Our common stock has historically traded at prices both above and below our net asset value per share. It is not possible to accurately predict whether our common stock will trade at, above or below net asset value. See "Risk Factors" Risks Relating to Offerings Pursuant to this Prospectus. Our shares of common stock have traded at a discount from net asset value and may do so again, which could limit our ability to raise additional equity capital."

The following table sets forth the net asset value per share of our common stock, the range of high and low closing sales prices of our common stock as reported on The NASDAQ Global Select Market, the closing sales price as a premium (discount) to net asset value as reported on The NASDAQ Global Select Market and the dividends paid by us in each fiscal quarter for the years ended December 31, 2016, 2015 and 2014. On June 17, 2016, the last reported closing sales price of our common stock on The NASDAQ Global Select Market was \$14.02 per share, which represented a discount of approximately 15.0% to the net asset value per share reported by us as of March 31, 2016.

						High Sales Price Premium	Low Sales Price Premium	Cash	
	Ne	et Asset	Price	Ran	ge	(Discount) to Net Asset	(Discount) to Net Asset	Dividend Per	
	V	alue(1)	High		Low	Value(2)	Value(2)	Share(3)	
Year ended December 31, 2014									
First Quarter	\$	16.42	\$ 18.51	\$	17.36	12.7%	5.7% \$	0.43(4)	
Second Quarter	\$	16.52	\$ 17.86	\$	16.50	8.1%	(0.1)%\$	0.38	
Third Quarter	\$	16.71	\$ 17.80	\$	16.12	6.5%	(3.5)%\$	0.38	
Fourth Quarter	\$	16.82	\$ 16.45	\$	14.66	(2.2)%	(12.8)%\$	0.38	
Year ended December 31, 2015									
First Quarter	\$	16.71	\$ 17.60	\$	15.55	5.3%	(6.9)%\$	0.43(4)	
Second Quarter	\$	16.80	\$ 17.30	\$	16.01	3.0%	(4.7)%\$	0.38	
Third Quarter	\$	16.79	\$ 16.58	\$	14.06	(1.3)%	(16.3)%\$	0.38	
Fourth Quarter	\$	16.46	\$ 15.87	\$	13.97	(3.6)%	(15.1)%\$	0.38	
Year ending December 31, 2016									
First Quarter	\$	16.50	\$ 14.84	\$	12.54	(10.1)%	(24.0)%\$	0.38	
Second Quarter (through June 17,									
2016)		*	\$ 15.38	\$	14.01	*	* \$	0.38	

- (1)

  Net asset value per share is determined as of the last day in the relevant quarter and therefore may not reflect the net asset value per share on the date of the high and low closing sales prices. The net asset values shown are based on outstanding shares at the end of the relevant quarter.
- (2)

  Calculated as the respective high or low closing sales price less net asset value, divided by net asset value (in each case, as of the applicable quarter).
- (3) Represents the dividend or distribution paid in the relevant quarter.
- (4) Consists of a quarterly dividend of \$0.38 per share and an additional dividend of \$0.05 per share.
  - Net asset value has not yet been calculated for this period.

We currently intend to distribute dividends or make distributions to our stockholders on a quarterly basis out of assets legally available for distribution. We may also distribute additional dividends or make additional distributions to our stockholders from time to time. Our

quarterly and additional dividends or distributions, if any, will be determined by our board of directors.

### Table of Contents

The following table summarizes our dividends declared and payable for the fiscal years ended December 31, 2014, 2015 and 2016:

Date Declared	Record Date	Payment Date	An	Amount	
November 5, 2013	March 14, 2014	March 28, 2014	\$	0.05(1)	
February 26, 2014	March 14, 2014	March 31, 2014	\$	0.38	
May 6, 2014	June 16, 2014	June 30, 2014	\$	0.38	
August 5, 2014	September 15, 2014	September 30, 2014	\$	0.38	
November 4, 2014	December 15, 2014	December 31, 2014	\$	0.38	
Total declared and payable for 2014			\$	1.57	
February 26, 2015	March 13, 2015	March 31, 2015	\$	0.38	
February 26, 2015	March 13, 2015	March 31, 2015	\$	0.05(1)	
May 4, 2015	June 15, 2015	June 30, 2015	\$	0.38	
August 4, 2015	September 15, 2015	September 30, 2015	\$	0.38	
November 4, 2015	December 15, 2015	December 31, 2015	\$	0.38	
Total declared and payable for 2015			\$	1.57	
February 26, 2016	March 15, 2016	March 31, 2016	\$	0.38	
May 4, 2016	June 15, 2016	June 30, 2016	\$	0.38	
Total declared and payable for 2016			\$	0.76	

(1)

Represents an additional dividend.

Of the \$1.57 per share in dividends declared and payable for the year ended December 31, 2015, \$1.56 per share was comprised of ordinary income and \$0.01 was comprised of long-term capital gains. Of the \$1.57 per share in dividends declared and payable for the year ended December 31, 2014, the entire \$1.57 per share was comprised of ordinary income.

To maintain our RIC status under the Code, we must timely distribute an amount equal to at least 90% of our investment company taxable income (as defined by the Code, which generally includes net ordinary income and net short term capital gains) to our stockholders. In addition, we generally will be required to pay an excise tax equal to 4% on certain undistributed taxable income unless we distribute in a timely manner an amount at least equal to the sum of (i) 98% of our ordinary income recognized during a calendar year, (ii) 98.2% of our capital gain net income, as defined by the Code, recognized for the one year period ending October 31st in that calendar year and (iii) any income recognized, but not distributed, in preceding years. The taxable income on which we pay excise tax is generally distributed to our stockholders in the next tax year. Depending on the level of taxable income earned in a tax year, we may choose to carry forward such taxable income for distribution in the following year, and pay any applicable excise tax. For the three months ended March 31, 2016, we recorded an excise tax expense of \$3.0 million. For the years ended December 31, 2015 and 2014, we recorded a net excise tax expense of \$9.0 million and \$5.5 million, respectively. We cannot assure you that we will achieve results that will permit the payment of any cash distributions. We maintain an "opt out" dividend reinvestment plan for our common stockholders. As a result, if we declare a cash dividend, stockholders' cash dividends will be automatically reinvested in additional shares of our common stock, unless they specifically "opt out" of the dividend reinvestment plan so as to receive cash dividends. See "Dividend Reinvestment Plan."

### Table of Contents

### RATIOS OF EARNINGS TO FIXED CHARGES

For the three months ended March 31, 2016 and years ended December 31, 2015, 2014, 2013, 2012 and 2011, the ratios of earnings to fixed charges of the Company, computed as set forth below, were as follows:

	For the Three Months Ended	For the Year Ended				
	March 31, I 2016	December 31, D 2015	ecember 31, I 2014	December 31 2013	December 31, D 2012	ecember 31, 2011
Earnings to Fixed						
Charges(1)	3.7	2.7(2)	3.8(3)	3.9	4.6(4)	3.7(5)

For purposes of computing the ratios of earnings to fixed charges, earnings represent net increase in stockholders' equity resulting from operations plus (or minus) income tax expense (benefit) including excise tax expense plus fixed charges. Fixed charges include interest and credit facility fees expense and amortization of debt issuance costs.

(1) Earnings include net realized and unrealized gains or losses and the capital gains incentive fee expense accrued in accordance with GAAP. Net realized and unrealized gains or losses and the capital gains incentive fee expense accrued in accordance with GAAP can vary substantially from period to period.

Excluding the net realized and unrealized gains or losses and the capital gains incentive fee expense accrued in accordance with GAAP, the earnings to fixed charges ratio would be 3.4 for the three months ended March 31, 2016, 3.2 for the year ended December 31, 2015, 3.2 for the year ended December 31, 2014, 3.7 for the year ended December 31, 2013, 3.7 for the year ended December 31, 2012 and 3.6 for the year ended December 31, 2011.

- (2) Earnings for the year ended December 31, 2015 included a net realized loss on the extinguishment of debt of \$6.6 million.
- (3) Earnings for the year ended December 31, 2014 included a net realized loss on the extinguishment of debt of \$0.1 million.
- (4) Earnings for the year ended December 31, 2012 included a net realized loss on the extinguishment of debt of \$2.7 million.
- (5) Earnings for the year ended December 31, 2011 included a net realized loss on the extinguishment of debt of \$19.3 million.

### Table of Contents

# MANAGEMENT'S DISCUSSION AND ANALYSIS OF FINANCIAL CONDITION AND RESULTS OF OPERATIONS

The information contained in this section should be read in conjunction with the "Selected Condensed Consolidated Financial Data of Ares Capital," the "Unaudited Selected Pro Forma Condensed Consolidated Financial Data," the "Unaudited Pro Forma Condensed Consolidated Financial Statements" and our and American Capital's financial statements and notes thereto appearing elsewhere in this prospectus or the accompanying prospectus supplement.

We cannot assure you that the American Capital Acquisition will be consummated as scheduled, or at all. See "Pending American Capital Acquisition" for a description of the terms of the American Capital Acquisition, "Risk Factors Risks Relating to Our Business We may fail to consummate the American Capital Acquisition" for a description of the risks associated with a failure to consummate the American Capital Acquisition and "Risk Factors Risks Relating to the American Capital Acquisition" for a description of the risks that the combined company may face if the American Capital Acquisition is consummated.

### **OVERVIEW**

We are a specialty finance company that is a closed-end, non-diversified management investment company incorporated in Maryland. We have elected to be regulated as a business development company ("BDC") under the Investment Company Act of 1940, as amended (together with the rules and regulations promulgated thereunder, the "Investment Company Act").

We are externally managed by Ares Capital Management, a subsidiary of Ares Management, a publicly traded, leading global alternative asset manager, pursuant to our investment advisory and management agreement. Our administrator, Ares Operations LLC ("Ares Operations" or our "administrator"), a subsidiary of Ares Management, provides certain administrative and other services necessary for us to operate.

Our investment objective is to generate both current income and capital appreciation through debt and equity investments. We invest primarily in first lien senior secured loans (including unitranche loans), second lien senior secured loans and mezzanine debt, which in some cases includes an equity component like warrants.

To a lesser extent, we also make preferred and/or common equity investments, which have generally been non-control equity investments, of less than \$20 million (usually in conjunction with a concurrent debt investment). However, we may increase the size or change the nature of these investments.

Since our initial public offering ("IPO") on October 8, 2004 through March 31, 2016, our exited investments resulted in an aggregate cash flow realized internal rate of return to us of approximately 13% (based on original cash invested, net of syndications, of approximately \$12.5 billion and total proceeds from such exited investments of approximately \$15.3 billion). Internal rate of return is the discount rate that makes the net present value of all cash flows related to a particular investment equal to zero. Internal rate of return is gross of expenses related to investments as these expenses are not allocable to specific investments. Investments are considered to be exited when the original investment objective has been achieved through the receipt of cash and/or non-cash consideration upon the repayment of a debt investment or sale of an investment or through the determination that no further consideration was collectible and, thus, a loss may have been realized. Approximately 69% of these exited investments resulted in an aggregate cash flow realized internal rate of return to us of 10% or greater.

Additionally, since our IPO on October 8, 2004 through March 31, 2016, our realized gains have exceeded our realized losses by approximately \$506 million (excluding a one-time gain on the

### Table of Contents

acquisition of Allied Capital Corporation ("Allied Capital") and realized gains/losses from the extinguishment of debt and other assets). For this same time period, our average annualized net realized gain rate was approximately 1.1% (excluding a one-time gain on the acquisition of Allied Capital and realized gains/losses from the extinguishment of debt and other assets). Net realized gain/loss rates for a particular period are the amount of net realized gains/losses during such period divided by the average quarterly investments at amortized cost in such period.

Information included herein regarding internal rates of return, realized gains and losses and annualized net realized gain rates are historical results relating to our past performance and are not necessarily indicative of future results, the achievement of which cannot be assured.

As a BDC, we are required to comply with certain regulatory requirements. For instance, we generally have to invest at least 70% of our total assets in "qualifying assets," including securities and indebtedness of private U.S. companies and certain public U.S. companies, cash, cash equivalents, U.S. government securities and high-quality debt investments that mature in one year or less. We also may invest up to 30% of our portfolio in non-qualifying assets, as permitted by the Investment Company Act. See "Regulation." Specifically, as part of this 30% basket, we may invest in entities that are not considered "eligible portfolio companies" (as defined in the Investment Company Act), including companies located outside of the United States, entities that are operating pursuant to certain exceptions under the Investment Company Act, and publicly traded entities whose public equity market capitalization exceeds the levels provided for under the Investment Company Act.

We have elected to be treated as a regulated investment company, or a "RIC", under the Code, and operate in a manner so as to qualify for the tax treatment applicable to RICs. To qualify as a RIC, we must, among other things, meet certain source-of-income and asset diversification requirements and timely distribute to our stockholders generally at least 90% of our investment company taxable income, as defined by the Code, for each year. Pursuant to this election, we generally will not have to pay U.S. federal corporate-level taxes on any income that we distribute to our stockholders provided that we satisfy those requirements.

### Table of Contents

### PORTFOLIO AND INVESTMENT ACTIVITY

Our investment activity for the three months ended March 31, 2016 and 2015 and for the years ended December 31, 2015, 2014 and 2013 is presented below (information presented herein is at amortized cost unless otherwise indicated).

(dollar amounts in millions)		For th Month Mar 2016	s E	nded		For the Years Ended December 31, 2015 2014			2013	
New investment commitments(1):		2010		2013		2013		2014		2013
New portfolio companies	\$	276.0	\$	252.9	\$	2,482.4	\$	2,283.8	\$	2,148.5
Existing portfolio companies(2)	Ψ	194.6	Ψ	247.3	Ψ	1,334.2	Ψ	2,294.8	Ψ	1,854.4
2.11.5.11.g portione companies(2)		170		2.7.0		1,002		2,2>		1,00
Total new investment commitments(3)		470.6		500.2		3,816.6		4,578.6		4,002.9
Less:		., 0.0		200.2		2,010.0		.,070.0		.,002.9
Investment commitments exited(4)		484.3		1,123.3		3,816.0		3,539.8		1,840.0
				-,		-,		-,		-,
Net investment commitments (exited)	\$	(13.7)	\$	(623.1)	\$	0.6	\$	1,038.8	\$	2,162.9
Principal amount of investments funded:										
First lien senior secured loans	\$	272.2	\$	133.0	\$	2,070.6	\$	2,642.1	\$	2,011.1
Second lien senior secured loans		157.3		380.5		1,232.2		1,046.9		602.8
Subordinated certificates of the SSLP(5)		3.0		33.3		228.7		463.6		652.5
Senior subordinated debt		59.3		28.8		257.1		298.8		181.0
Preferred equity securities		5.5				89.3		13.7		1.8
Other equity securities		1.0		2.1		27.1		69.2		44.0
Total	\$	498.3	\$	577.7	\$	3,905.0	\$	4,534.3	\$	3,493.2
Principal amount of investments sold or repaid:						· ·				,
First lien senior secured loans	\$	282.7	\$	924.8	\$	2,948.6	\$	2,326.0	\$	885.8
Second lien senior secured loans		160.4		55.9		194.6		444.3		526.1
Subordinated certificates of the SSLP				93.2		329.7		174.3		145.2
Senior subordinated debt		29.5		0.9		132.6		143.5		201.0
Preferred equity securities				1.3		11.1		31.2		26.3
Other equity securities		10.8		7.5		32.6		88.7		16.8
Commercial real estate				0.4		2.1		4.8		0.2
Total	\$	483.4	\$	1,084.0	\$	3,651.3	\$	3,212.8	\$	1,801.4
Number of new investment commitments(6)	φ	19	φ	1,064.0	φ	3,031.3	φ	3,212.8	φ	95
Average new investment commitments(0)	\$	24.8	\$	27.8	\$	44.4	\$	39.8	\$	42.1
Weighted average term for new investment commitments (in months)	ψ	59	Ψ	71	ψ	65	Ψ	73	Ψ	74
Percentage of new investment commitments at floating rates		81%	,	94%	6	899	6	90%	6	89%
Percentage of new investment commitments at fixed rates		17%		6%		89	-	89		10%
Weighted average yield of debt and other income producing		17/0		37	-	37	-	37	-	107
securities(7):										
Funded during the period at amortized cost		9.8%	,	10.1%	6	9.09	6	9.0%	6	9.8%
Funded during the period at fair value(8)		9.7%	,	10.0%	6	9.09	6	9.09	6	9.8%
Exited or repaid during the period at amortized cost		9.3%	,	7.5%	o o	7.99	6	8.39	o o	9.8%
Exited or repaid during the period at fair value(8)		9.3%	b	7.5%	6	7.99	6	8.39	6	9.7%

<sup>(1)</sup>New investment commitments include new agreements to fund revolving credit facilities or delayed draw loans. See "Off Balance Sheet Arrangements" as well as Note 7 to our consolidated financial statements for the three months ended March 31, 2016 and for the year ended December 31, 2015, for more information on our commitments to fund revolving credit facilities or delayed draw loans.

<sup>(2)</sup> Includes investment commitments to the SSLP to make co-investments with GE in first lien senior secured loans of middle market companies of \$0.0 million and \$25.5 million for the three months ended March 31,

### Table of Contents

2016 and 2015, respectively, and \$219.4 million, \$494.2 million and \$736.6 million for the years ended December 31, 2015, 2014 and 2013, respectively

- Includes both funded and unfunded commitments. Of these new investment commitments, we funded \$434.4 million and \$427.7 million for the three months ended March 31, 2016 and 2015, respectively, and \$3,571.4 million, \$4,112.4 million and \$3,382.7 million for the years ended December 31, 2015, 2014 and 2013, respectively.
- Includes both funded and unfunded commitments. For the three months ended March 31, 2016 and 2015, investment commitments exited included exits of unfunded commitments of \$42.8 million and \$70.6 million, respectively. For the years ended December 31, 2015, 2014 and 2013, investment commitments exited included exits of unfunded commitments of \$263.1 million, \$448.9 million and \$113.2 million, respectively.
- (5)

  See "Senior Secured Loan Program" below and Note 4 to our consolidated financial statements for the three months ended March 31, 2016 and for the year ended December 31, 2015 for more information on the SSLP.
- Number of new investment commitments represents each commitment to a particular portfolio company or a commitment to multiple companies as part of an individual transaction (e.g., the purchase of a portfolio of investments).
- "Weighted average yield of debt and other income producing securities" is computed as (a) the annual stated interest rate or yield earned plus the net annual amortization of original issue discount and market discount or premium earned on accruing debt and other income producing securities, divided by (b) the total accruing debt and other income producing securities at amortized cost or at fair value as applicable.
- (8) Represents fair value for investments in the portfolio as of the most recent prior quarter end, if applicable.

As of March 31, 2016 and December 31, 2015, our investments consisted of the following:

	As of							
	March 31, 2016			016	<b>December 31, 2015</b>			
	A	mortized		Fair	A	mortized		Fair
(in millions)		Cost		Value		Cost		Value
First lien senior secured loans	\$	2,708.8	\$	2,622.3	\$	2,735.2	\$	2,638.8
Second lien senior secured loans		2,941.9		2,864.2		2,944.6		2,861.3
Subordinated certificates of the SSLP(1)		1,938.4		1,889.7		1,935.4		1,884.9
Senior subordinated debt		698.2		691.3		663.0		654.1
Preferred equity securities		458.2		381.8		435.1		375.8
Other equity securities		424.8		622.8		434.4		640.5
Commercial real estate								0.1
Total	\$	9,170.3	\$	9,072.1	\$	9,147.7	\$	9,055.5

(1) The proceeds from these certificates were applied to co-investments with GE to fund first lien senior secured loans to 38 and 41 different borrowers as of March 31, 2016 and December 31, 2015, respectively.

### Table of Contents

The weighted average yields at amortized cost and fair value of the following portions of our portfolio as of March 31, 2016 and December 31, 2015 were as follows:

	As of						
	March 31, 2	2016	December 31, 2015				
	Amortized Fair		Amortized	Fair			
	Cost	Value	Cost	Value			
Debt and other income producing securities(1)	10.1%	10.3%	10.1%	10.3%			
Total portfolio(2)	9.2%	9.3%	9.1%	9.2%			
First lien senior secured loans(2)	8.4%	8.7%	8.2%	8.5%			
Second lien senior secured loans(2)	9.6%	9.8%	9.4%	9.7%			
Subordinated certificates of the SSLP(2)(3)	11.8%	12.1%	12.0%	12.3%			
Senior subordinated debt(2)	11.8%	11.9%	11.6%	11.7%			
Income producing equity securities (2)	12.3%	13.1%	11.0%	11.7%			

- "Weighted average yield of debt and other income producing securities" is computed as (a) the annual stated interest rate or yield earned plus the net annual amortization of original issue discount and market discount or premium earned on accruing debt and other income producing securities, divided by (b) the total accruing debt and other income producing securities at amortized cost or at fair value as applicable.
- "Weighted average yields at amortized cost" or "weighted average yields at fair value" are computed as (a) the annual stated interest rate or yield earned plus the net annual amortization of original issue discount and market discount or premium earned on the relevant accruing debt and other income producing securities, divided by (b) the total relevant investments at amortized cost or at fair value as applicable.
- (3)

  The proceeds from these certificates were applied to co-investments with GE to fund first lien senior secured loans.

Ares Capital Management, our investment adviser, employs an investment rating system to categorize our investments. In addition to various risk management and monitoring tools, our investment adviser grades the credit risk of all investments on a scale of 1 to 4 no less frequently than quarterly. This system is intended primarily to reflect the underlying risk of a portfolio investment relative to our initial cost basis in respect of such portfolio investment (i.e., at the time of origination or acquisition), although it may also take into account under certain circumstances the performance of the portfolio company's business, the collateral coverage of the investment and other relevant factors. Under this system, investments with a grade of 4 involve the least amount of risk to our initial cost basis. The trends and risk factors for this investment since origination or acquisition are generally favorable, which may include the performance of the portfolio company or a potential exit. Investments graded 3 involve a level of risk to our initial cost basis that is similar to the risk to our initial cost basis at the time of origination or acquisition. This portfolio company is generally performing as expected and the risk factors to our ability to ultimately recoup the cost of our investment are neutral to favorable. All investments or acquired investments in new portfolio companies are initially assessed a grade of 3. Investments graded 2 indicate that the risk to our ability to recoup the initial cost basis of such investment has increased materially since origination or acquisition, including as a result of factors such as declining performance and non-compliance with debt covenants; however, payments are generally not more than 120 days past due. An investment grade of 1 indicates that the risk to our ability to recoup the initial cost basis of such investment has substantially increased since origination or acquisition, and the portfolio company likely has materially declining performance. For debt investments with an investment grade of 1, most or all of the debt covenants are out of compliance and payments are substantially delinquent. For investments graded 1, it is anticipated that we will not recoup our initial cost basis and may realize a substantial loss of our initial cost basis upon exit. For

### Table of Contents

investments graded 1 or 2, our investment adviser enhances its level of scrutiny over the monitoring of such portfolio company. The grade of a portfolio investment may be reduced or increased over time.

Set forth below is the grade distribution of our portfolio companies as of March 31, 2016 and December 31, 2015:

				As of				
		March	31, 2016 Number	December 31, 2015 Number				
	Fair		of		Fair		of	
(dollar amounts in millions)	Value	%	Companies	%	Value	%	Companies	%
Grade 1	\$ 124.2	1.4	% 10	4.5% \$	28.6	0.3%	8	3.7%
Grade 2	483.1	5.3	% 14	6.4%	445.6	4.9%	16	7.3%
Grade 3	7,640.2	84.2	% 175	79.6%	7,824.5	86.4%	174	79.8%
Grade 4	824.6	9.1	% 21	9.5%	756.8	8.4%	20	9.2%
Total	\$ 9,072.1	100.0	% 220	100.0% \$	9,055.5	100.0%	218	100.0%

As of March 31, 2016 and December 31, 2015, the weighted average grade of the investments in our portfolio at fair value was 3.0 and 3.0, respectively.

As of March 31, 2016, loans on non-accrual status represented 1.3% and 0.6% of the total investments at amortized cost and at fair value, respectively. As of December 31, 2015, loans on non-accrual status represented 2.6% and 1.7% of the total investments at amortized cost and at fair value, respectively.

### Senior Direct Lending Program

In December 2015, we established a co-investment program with Varagon to make certain first lien senior secured loans, including certain stretch senior and unitranche loans, to U.S. middle-market companies. Varagon was formed in 2013 as a lending platform by American International Group, Inc. (NYSE:AIG) and other partners. The co-investment program is called the Senior Direct Lending Program ("the SDLP"). It is expected that the SDLP will commit and hold individual loans of up to \$300 million. We may directly co-invest with the SDLP to accommodate larger transactions. We will provide capital to the SDLP in the form of the SDLP Certificates, and Varagon and its clients will provide capital to the SDLP in the form of senior notes, intermediate funding notes and SDLP Certificates. It is expected that we and Varagon will own 87.5% and 12.5%, respectively, of any outstanding SDLP Certificates.

As of March 31, 2016, we and Varagon had agreed to make capital available to the SDLP of \$2.9 billion in the aggregate, of which no amounts were funded. The SDLP will be capitalized as transactions are completed. All portfolio decisions and generally all other decisions in respect of the SDLP must be approved by an investment committee of the SDLP consisting of representatives of ours and Varagon (with approval from a representative of each required). As of March 31, 2016, we had agreed to make available to the SDLP (subject to the approval of the investment committee of the SDLP as described above) approximately \$591 million, of which no amounts were committed or funded. The SDLP Certificates will pay a coupon of LIBOR plus a stated spread and also entitle the holders thereof to receive a portion of the excess cash flow from the loan portfolio, which may result in a return to the holders of the SDLP Certificates that is greater than the stated coupon. The SDLP Certificates are junior in right of payment to the senior notes and intermediate funding notes.

During the year ended December 31, 2015, we entered into an agreement with the SDLP to sell certain of our investments to the SDLP at a mutually agreed upon price on a future date. The value of the agreement with the SDLP will change as the fair value of the identified loans changes and

### Table of Contents

as additional loans are added to such agreement. See Note 6 to our consolidated financial statements for the three months ended March 31, 2016, for more information on the agreement.

#### Senior Secured Loan Program

We have co-invested in first lien senior secured loans of middle market companies with GE through the SSLP. The SSLP has been capitalized as transactions are completed. All portfolio decisions and generally all other decisions in respect of the SSLP must be approved by an investment committee of the SSLP consisting of representatives of ours and GE (with approval from a representative of each required). We have provided capital to the SSLP in the form of the SSLP Certificates.

In August 2015, GE completed the sale of its U.S. Sponsor Finance business, through which GE had participated with us in the SSLP, to CPPIB. This sale excluded GE's interest in the SSLP, and the Company and GE continue to operate the SSLP. The Company and GE no longer have an obligation to present senior secured lending investment opportunities to the SSLP and since June 30, 2015, the SSLP has not made any investments related to new portfolio companies; however, the Company and GE may provide capital to support the SSLP's funding of existing commitments (see below) and other amounts to its portfolio companies. On August 24, 2015, we were advised that GECC, as the holder of the Senior Notes, directed State Street Bank and Trust Company, as trustee of the Senior Notes and the SSLP Certificates, pursuant to the terms of the indenture governing the Senior Notes and the SSLP Certificates, to apply all principal proceeds received by the SSLP from its investments to the repayment of the outstanding principal amount of the Senior Notes until paid in full (prior to the distribution of any such principal proceeds to the holders of the SSLP Certificates, which includes us). GECC had previously elected to waive its right to receive priority repayments on the Senior Notes from principal proceeds in most circumstances. Prior to closing the sale to CPPIB, GE had announced its intention to provide us and CPPIB the opportunity to work together on the SSLP on a go-forward basis. GECC has also stated that if a mutual agreement between us and CPPIB to partner on the SSLP is not reached, it intends to retain its interest in the SSLP and the SSLP would be wound down in an orderly manner. We have been in dialogue with GE and CPPIB to determine if there is an opportunity to work together; however, to date there has been no agreement in respect of the SSLP as a result of these discussions and there can be no assurance that such discussions will continue or any such agreement will be reached. In addition to discussions with CPPIB and GECC, we are also exploring other options with respect to the SSLP's portfolio, although there can be no assurance that we will pursue any of them.

As of March 31, 2016 and December 31, 2015, the Company and GE had outstanding amounts funded of approximately \$7.6 billion and \$8.5 billion in aggregate principal amount, respectively, to the SSLP. As discussed above, we anticipate that no new investments will be made by the SSLP and that the Company and GE will only provide additional capital to support the SSLP's funding of existing commitments and other amounts to its portfolio companies. As of March 31, 2016 and December 31, 2015, the SSLP had commitments to fund delayed draw loans to certain of its portfolio companies of \$145.4 million and \$198.6 million, respectively, which had been approved by the investment committee of the SSLP as described above.

As of March 31, 2016 and December 31, 2015, we had outstanding amounts funded of approximately \$2.0 billion and \$2.0 billion in aggregate principal amount, respectively, to the SSLP. Additionally, as of March 31, 2016 and December 31, 2015, we had commitments to co-invest in the SSLP for our portion of the SSLP's commitments to fund delayed draw loans to portfolio companies of up to \$23.6 million and \$32.6 million, respectively. As discussed above, it is not anticipated that we will make new investments through the SSLP.

As of March 31, 2016 and December 31, 2015, the SSLP had total assets of \$7.6 billion and \$8.5 billion, respectively. As of March 31, 2016 and December 31, 2015, GE's investment in the SSLP

### Table of Contents

consisted of the Senior Notes of \$5.3 billion and \$6.2 billion, respectively, and SSLP Certificates of \$286.3 million and \$285.8 million, respectively. As of March 31, 2016 and December 31, 2015, the Company and GE owned 87.5% and 12.5%, respectively, of the outstanding SSLP Certificates.

The SSLP Certificates pay a weighted average coupon of LIBOR plus approximately 8.0% and also entitle the holders thereof to receive a portion of the excess cash flow from the loan portfolio, which may result in a return to the holders of the SSLP Certificates that is greater than the stated coupon. The SSLP Certificates are junior in right of payment to the Senior Notes held by GE. We expect that for so long as principal proceeds from SSLP repayments are directed entirely to repay the Senior Notes as discussed above, the yield on the SSLP Certificates will decline.

As of March 31, 2016 and December 31, 2015, the portfolio was comprised of all first lien senior secured loans to U.S. middle-market companies. As of March 31, 2016 and December 31, 2015, none of these loans were on non-accrual status. The portfolio companies in the SSLP are in industries similar to the companies in our portfolio.

Below is a summary of the SSLP's portfolio, followed by a listing of the individual first lien senior secured loans in the SSLP's portfolio as of March 31, 2016 and December 31, 2015:

	As of					
	March 31,			ecember 31,		
(dollar amounts in millions)		2016 2015				
Total first lien senior secured loans(1)	\$	7,485.9	\$	8,138.5		
Weighted average yield on first lien senior secured loans(2)		6.8%		6.7%		
Number of borrowers in the SSLP		38		41		
Largest loan to a single borrower(1)	\$	342.5	\$	345.9		
Total of five largest loans to borrowers(1)	\$	1,505.4	\$	1,579.9		

(1) At principal amount.

(2) Computed as the (a) annual stated interest rate on accruing first lien senior secured loans, divided by (b) total first lien senior secured loans at principal amount.

73

# Table of Contents

# SSLP Loan Portfolio as of March 31, 2016

(dollar amounts in millions) Portfolio Company	Business Description	Maturity Date	Stated Interest Rate(1)	Principal Amount
ADG, LLC	Dental services provider	9/2019	8.1% 5	
AMZ Holding Corp.	Specialty chemicals manufacturer	12/2018	6.8%	225.1
Athletico Management, LLC and Accelerated Holdings, LLC	Provider of outpatient rehabilitation services	12/2020	6.3%	306.2
Breg, Inc.	Designer, manufacturer, and distributor of non-surgical orthopedic products for preventative, post-operative and rehabilitative use.	10/2020	6.3%	148.5
Brewer Holdings Corp. and Zywave, Inc.	Provider of software and technology-enabled content and analytical solutions to insurance brokers	3/2021	8.0%	256.6
CIBT Holdings, Inc.(2)(4)	Expedited travel document processing services	12/2018	6.8%	207.1
Connoisseur Media, LLC	Owner and operator of radio stations	6/2019	7.3%	102.3
CWD, LLC	Supplier of automotive aftermarket brake parts	6/2016	7.0%	120.1
DFS Holding Company, Inc.	Distributor of maintenance, repair, and operations parts, supplies, and equipment to the foodservice industry	2/2022	6.5%	192.1
Drayer Physical Therapy Institute, LLC	Outpatient physical therapy provider	7/2018	8.0%	132.9
DTI Holdco, Inc.(2)(4)	Provider of legal process outsourcing and managed services	8/2020	5.8%	290.1
ECI Purchaser Company, LLC	Manufacturer of equipment to safely control pressurized gases	12/2019	6.0%	227.4
Excelligence Learning Corporation	Developer, manufacturer and retailer of educational products	12/2020	6.8%	178.6
Gehl Foods, LLC(4)	Producer of low-acid, aseptic food and beverage products	3/2021	7.5%	158.0
Gentle Communications, LLC	Dental services provider	6/2020	6.5%	85.9
III US Holdings, LLC	Provider of library automation software and systems	6/2018	6.0%	183.5
Implus Footcare, LLC	Provider of footwear and other accessories	4/2021	7.0%	262.1
Intermedix Corporation(3)	Revenue cycle management provider to the emergency healthcare industry	12/2019	5.8%	261.0
Laborie Medical Technologies Corp(4)	Developer and manufacturer of medical equipment	9/2019	7.3%	198.3
Mavis Tire Supply LLC	Auto parts retailer	10/2020	6.3%	241.8
MCH Holdings, Inc.(4)	Healthcare professional provider	1/2020	6.3%	173.8
MWI Holdings, Inc.(2)	Engineered springs, fasteners, and other precision components	3/2019	7.4%	254.3
Oak Parent, Inc.(2)	Manufacturer of athletic apparel	4/2018	7.6%	274.8
Palermo Finance Corporation	Provider of mission-critical integrated public safety software and services to local, state, and federal agencies	11/2020	7.0%	188.1
Penn Detroit Diesel Allison, LLC	Distributor of new equipment and aftermarket parts to the heavy-duty truck industry	10/2019	7.3%	70.7
Pretium Packaging, L.L.C(4)	Manufacturer and supplier of high performance plastic containers	6/2020	6.3%	216.3
Restaurant Technologies, Inc.	Provider of bulk cooking oil management services to the restaurant and fast food service industries	10/2021	6.8%	228.3
Sanders Industries Holdings, Inc.(4)	Elastomeric parts, mid-sized composite structures, and composite tooling	5/2020	7.0%	77.3
Singer Sewing Company	Manufacturer of consumer sewing machines	6/2017	7.3%	190.0
Square Brands International, LLC	Franchisor and operator of specialty battery and light bulb retail stores	6/2021	6.7%	199.0
STATS Acquisition, LLC	Sports technology, data and content company	6/2020	7.0%	102.2
Strategic Partners, Inc.(4)	Supplier of medical uniforms, specialized medical footwear and accessories  74	8/2018	7.3%	285.7

## Table of Contents

(dollar amounts in millions) Portfolio Company	Business Description	Maturity Date	Stated Interest Rate(1)	Principal Amount
TA THI Buyer, Inc. and TA THI Parent, Inc.(4)	Collision repair company	7/2020	6.5%	342.5
The Linen Group	Provider of outsourced commercial linen and laundry services	8/2019	8.0%	95.9
Towne Holdings, Inc.	Provider of contracted hospitality services and parking systems	12/2019	6.8%	179.2
U.S. Anesthesia Partners, Inc.(3)	Anesthesiology service provider	12/2019	6.0%	261.4
WCI-Quantum Holdings, Inc.(4)	Distributor of instructional products, services and resources	10/2020	5.8%	83.9
Woodstream Group, Inc.	Pet products manufacturer	5/2022	7.3%	280.9
				\$ 7,485.9

75

<sup>(1)</sup> Represents the weighted average annual stated interest rate as of March 31, 2016. All interest rates are payable in cash.

<sup>(2)</sup> We also hold a portion of this company's first lien senior secured loan.

<sup>(3)</sup> We also hold a portion of this company's second lien senior secured loan.

<sup>(4)</sup> We hold an equity investment in this company.

# Table of Contents

# SSLP Loan Portfolio as of December 31, 2015

(dollar amounts in millions) Portfolio Company	Business Description	Maturity Date	Stated Interest Rate(1)	Principal Amount	Fair Value(2)
ADG, LLC	Dental services provider	9/2019	8.1%		\$ 204.5
AMZ Holding Corp.	Specialty chemicals manufacturer	12/2018	6.8%	225.3	220.8
Athletico Management, LLC and Accelerated	Provider of outpatient rehabilitation services	12/2020	6.3%	307.0	307.0
Holdings, LLC Breg, Inc.	Designer, manufacturer, and distributor of non-surgical orthopedic products for preventative, post-operative and rehabilitative use	10/2020	6.3%	148.9	142.9
Brewer Holdings Corp. and Zywave, Inc.	Provider of software and technology-enabled content and analytical solutions to insurance brokers	3/2021	8.0%	257.3	257.3
Cambridge International, Inc.	Manufacturer of custom designed and engineered metal products	4/2018	8.0%	79.5	79.5
CH Hold Corp.	Collision repair company	11/2019	5.5%	345.9	342.4
CIBT Holdings, Inc.(3)(5)	Expedited travel document processing services	12/2018	6.8%	209.0	209.0
Connoisseur Media, LLC	Owner and operator of radio stations	6/2019	7.3%	117.9	114.4
CWD, LLC	Supplier of automotive aftermarket brake parts	6/2016	7.0%	121.3	121.3
DFS Holding Company, Inc.	Distributor of maintenance, repair, and operations parts, supplies, and equipment to the foodservice industry	2/2022	6.5%	192.5	190.6
Drayer Physical Therapy Institute, LLC	Outpatient physical therapy provider	7/2018	8.0%	133.2	131.9
DTI Holdco, Inc.(3)(5)	Provider of legal process outsourcing and managed services	8/2020	5.8%	297.2	288.3
ECI Purchaser Company, LLC	Manufacturer of equipment to safely control pressurized gases	12/2019	6.0%	227.4	220.6
Excelligence Learning Corporation	Developer, manufacturer and retailer of educational products	12/2020	6.8%	179.1	177.3
Gehl Foods, LLC(5)	Producer of low-acid, aseptic food and beverage products	3/2021	7.5%	159.2	157.6
Gentle Communications, LLC	Dental services provider	6/2020	6.5%	83.9	82.3
III US Holdings, LLC	Provider of library automation software and systems	6/2018	6.0%	204.0	204.0
Implus Footcare, LLC	Provider of footwear and other accessories	4/2021	7.0%	262.7	257.4
Intermedix Corporation(4)	Revenue cycle management provider to the emergency healthcare industry	12/2019	5.8%	261.0	258.4
ISS Compressors Industries, Inc.	Provider of repairs, refurbishments and services to the broader industrial end user markets	6/2018	6.5%	172.8	172.8
Laborie Medical Technologies Corp(5)	Developer and manufacturer of medical equipment	9/2019	7.3%	198.9	196.9
Mavis Tire Supply LLC	Auto parts retailer	10/2020	6.3%	242.4	242.4
MCH Holdings, Inc.(5)	Healthcare professional provider	1/2020	6.3%	173.8	173.8
MWI Holdings, Inc.(3)	Engineered springs, fasteners, and other precision components	3/2019	7.4%	254.9	254.9
Oak Parent, Inc.(3)	Manufacturer of athletic apparel	4/2018	7.6%	285.0	285.0
Palermo Finance Corporation	Provider of mission-critical integrated public safety software and services to local, state, and federal agencies	11/2020	7.0%	188.1	188.1
Penn Detroit Diesel Allison, LLC	Distributor of new equipment and aftermarket parts to the heavy-duty truck industry	10/2019	7.3%	70.9	70.9
Pretium Packaging, L.L.C(5)	Manufacturer and supplier of high performance plastic containers	6/2020	6.3%	217.1	212.7
Restaurant Technologies, Inc.	Provider of bulk cooking oil management services to the restaurant and fast food service industries	10/2021	6.8%	228.9	226.6
Sanders Industries Holdings, Inc.(5)	Elastomeric parts, mid-sized composite structures, and composite tooling	5/2020	7.0%	77.5	77.5
Singer Sewing Company	Manufacturer of consumer sewing machines	6/2017	7.3%	190.0	184.3
Square Brands International, LLC	Franchisor and operator of specialty battery and light bulb retail stores	6/2021	6.7%	199.5	197.5

STATS Acquisition, LLC	Sports technology, data and content company	6/2020	7.0%	102.7	97.6
Strategic Partners, Inc.(5)	Supplier of medical uniforms, specialized medical	8/2018	7.3%	286.4	286.4
	footwear and accessories				
TA THI Buyer, Inc. and TA THI Parent, Inc.(5)	Collision repair company	7/2020	6.5%	343.4	343.4
The Linen Group	Provider of outsourced commercial linen and	8/2019	8.0%	96.2	95.2
	laundry services				
Towne Holdings, Inc.	Provider of contracted hospitality services and	12/2019	6.8%	166.1	166.1
	parking systems				
	76				

### Table of Contents

			Stated		
(dollar amounts in millions) Portfolio Company	<b>Business Description</b>	Maturity Date	Interest Rate(1)	Principal Amount	Fair Value(2)
U.S. Anesthesia Partners, Inc.(4)	Anesthesiology service provider	12/2019	6.0%	261.4	261.4
WCI-Quantum Holdings, Inc.(5)	Distributor of instructional products, services and resources	10/2020	5.8%	84.1	83.3
Woodstream Group, Inc.	Pet products manufacturer	5/2022	7.3%	281.6	276.0

\$ 8.138.5 \$ 8.060.3

- (1)

  Represents the weighted average annual stated interest rate as of December 31, 2015. All interest rates are payable in cash.
- (2)

  Represents the fair value in accordance with Accounting Standards Codification ("ASC") 820-10. The determination of such fair value is not included in our board of directors valuation process described elsewhere herein.
- (3)
  We also hold a portion of this company's first lien senior secured loan.
- (4)
  We also hold a portion of this company's second lien senior secured loan.
- (5) We hold an equity investment in this company.

The amortized cost and fair value of our SSLP Certificates were \$1.9 billion and \$1.9 billion, respectively, as of March 31, 2016, and \$1.9 billion, respectively, as of December 31, 2015. As described above, the SSLP Certificates pay a weighted average coupon of LIBOR plus approximately 8.0% and also entitle the holders thereof to receive a portion of the excess cash flow from the underlying loan portfolio, which may result in a return to the holders of the SSLP Certificates that is greater than both the coupon on the SSLP Certificates as well as the weighted average yield on the SSLP's portfolio of 6.8% and 6.7% as of March 31, 2016 and December 31, 2015, respectively. Our yield on our investment in the SSLP at amortized cost and fair value was 11.8% and 12.1%, respectively, as of March 31, 2016, and 12.0% and 12.3%, respectively, as of December 31, 2015. For the three months ended March 31, 2016 and 2015, we earned interest income of \$58.8 million and \$68.3 million, respectively, from our investment in the SSLP Certificates.

We are also entitled to certain fees in connection with the SSLP. For the three months ended March 31, 2016 and 2015, in connection with the SSLP, we earned capital structuring service, sourcing and other fees totaling \$5.8 million and \$14.7 million, respectively.

Selected financial information for the SSLP as of March 31, 2016 and December 31, 2015 and for the three months ended March 31, 2016 and 2015, was as follows:

	As of					
(in millions)	Mar	ch 31, 2016	Dec	ember 31, 2015		
Selected Balance Sheet Information:						
Investments in loans receivable, net	\$	7,442.6	\$	8,090.0		
Cash and other assets		132.5		437.4		
Total assets	\$	7,575.1	\$	8,527.4		
Senior notes	\$	5,305.2	\$	6,248.4		
Other liabilities		67.8		72.8		
Total liabilities		5,373.0		6,321.2		

Subordinated certificates and members' capital	ted certificates and members' capital		2,206.2
Total liabilities and members' capital	\$	7,575.1 \$	8,527.4

### Table of Contents

	For the Three Months Ended March 31,				
	2016 2015				
Selected Statement of Operations Information:					
Total interest and other income	\$	138.5	\$	165.2	
Interest expense		48.9		57.3	
Management and sourcing fees		15.0		18.0	
Other expenses		7.8		16.8	
Total expenses		71.7		92.1	
Net income	\$	66.8	\$	73.1	

### RESULTS OF OPERATIONS

## For the three months ended March 31, 2016 and 2015

Operating results for the three months ended March 31, 2016 and 2015 were as follows:

	For the Three Months Ended March 31,			
(in millions)		2016		2015
Total investment income	\$	248.0	\$	253.2
Total expenses		130.1		128.0
Net investment income before income taxes		117.9		125.2
Income tax expense, including excise tax		5.2		3.5
Net investment income		112.7		121.7
Net realized gains on investments and foreign currency transactions		27.3		31.7
Net unrealized losses on investments, foreign currency and other transactions		(8.5)		(49.0)
Realized losses on extinguishment of debt				(3.8)
Net increase in stockholders' equity resulting from operations	\$	131.5	\$	100.6

Net income can vary substantially from period to period due to various factors, including acquisitions, the level of new investment commitments, the recognition of realized gains and losses and unrealized appreciation and depreciation. As a result, comparisons of net increase in stockholders' equity resulting from operations may not be meaningful.

### **Investment Income**

	For the Three Months Ended March 31,				
(in millions)		2016		2015	
Interest income from investments	\$	207.1	\$	198.7	
Capital structuring service fees		15.7		20.2	
Dividend income		16.5		24.5	
Management and other fees		5.0		6.0	

Other income	3.7	3.5
Total investment income	\$ 248.0	\$ 253.

### Table of Contents

The increase in interest income from investments for the three months ended March 31, 2016 from the comparable period in 2015 was primarily due to an increase in the size of our portfolio, which increased from an average of \$8.6 billion at amortized cost for the three months ended March 31, 2015 to an average of \$9.2 billion at amortized cost for the comparable period in 2016. The decrease in capital structuring service fees for the three months ended March 31, 2016 from the comparable period in 2015 was primarily due to the decrease in the weighted average capital structuring fees received on new investment commitments, which decreased from 4.0% for the three months ended March 31, 2015 to 3.3% in the comparable period in 2016, as well as the decrease in new investment commitments, which decreased from \$500.2 million for the three months ended March 31, 2015 to \$470.6 million for the comparable period in 2016. Dividend income for the three months ended March 31, 2016 and 2015 included dividends received from IHAM, a wholly owned portfolio company, totaling \$10.0 million and \$20.0 million, respectively. The dividends received from IHAM for the three months ended March 31, 2015 included additional dividends of \$10.0 million that were paid in addition to the quarterly dividends generally paid by IHAM. IHAM paid the additional dividends out of accumulated earnings that had previously been retained by IHAM. Also during the three months ended March 31, 2016, we received \$1.4 million in other non-recurring dividends from non-income producing equity securities compared to \$1.5 million for the comparable period in 2015.

### **Operating Expenses**

	For the Three Months Ended March 31,					
(in millions)	- 2	2016		2015		
Interest and credit facility fees	\$	50.2	\$	58.6		
Base management fees		34.8		33.9		
Income based fees		29.1		29.4		
Capital gains incentive fees		3.8		(4.2)		
Administrative fees		3.4		3.4		
Other general and administrative		8.8		6.9		
Total operating expenses	\$	130.1	\$	128.0		

Interest and credit facility fees for the three months ended March 31, 2016 and 2015, were comprised of the following:

(in millions)	9	For the Months Marc 2016	Enc ch 31	led
Stated interest expense	\$	42.5	\$	47.2
·	φ		φ	
Facility fees		1.2		2.9
Amortization of debt issuance costs		3.9		4.4
Accretion of net discount on notes payable		2.6		4.1
Total interest and credit facility fees	\$	50.2	\$	58.6

Stated interest expense for the three months ended March 31, 2016 decreased from the comparable period in 2015 primarily due to the decrease in our weighted average stated interest rate of our debt outstanding, partially offset by an increase in the average principal amount of debt outstanding. The weighted average stated interest rate on our outstanding debt was 4.2% for the three months ended March 31, 2016 as compared to 5.2% for the comparable period in 2015 primarily as a result of the maturity of the higher cost \$575.0 million aggregate principal amount of unsecured

### Table of Contents

convertible notes (the "February 2016 Convertible Notes") and increased utilization of the Company's lower cost revolving facilities. For the three months ended March 31, 2016, our average principal debt outstanding increased to \$4.1 billion as compared to \$3.6 billion for the comparable period in 2015.

The increase in base management fees for the three months ended March 31, 2016 from the comparable period in 2015 was primarily due to the increase in the size of the portfolio. The decrease in income based fees for the three months ended March 31, 2016 from the comparable period in 2015 was primarily due to the decrease in net investment income excluding income based fees and capital gains incentive fees.

For the three months ended March 31, 2016, the capital gains incentive fees expense calculated in accordance with GAAP was \$3.8 million. For the three months ended March 31, 2015, the reduction in capital gains incentive fees calculated in accordance with GAAP was \$4.2 million. Capital gains incentive fee expense accrual for the three months ended March 31, 2016 increased from the comparable period in 2015 primarily due to net gains on investments, foreign currency and other transactions and the extinguishment of debt during the three months ended March 31, 2016 of \$18.8 million compared to net losses of \$21.1 million during the three months ended March 31, 2015. The capital gains incentive fee accrued under GAAP includes an accrual related to unrealized capital appreciation, whereas the capital gains incentive fee actually payable under our investment advisory and management agreement does not. There can be no assurance that such unrealized capital appreciation will be realized in the future. The accrual for any capital gains incentive fee under GAAP in a given period may result in an additional expense if such cumulative amount is greater than in the prior period or a reduction of previously recorded expense if such cumulative amount is less than in the prior period. If such cumulative amount is negative, then there is no accrual. As of March 31, 2016 and December 31, 2015, the total capital gains incentive fee accrual calculated in accordance with GAAP was \$46.0 million and \$42.3 million, respectively. As of March 31, 2016 and December 31, 2015, there was no capital gains incentive fee actually payable under our investment advisory and management agreement. See Note 3 to our consolidated financial statements for the three months ended March 31, 2016, for more information on the base management fees, income based fees and capital gains incentive fees.

Administrative fees represent fees paid to Ares Operations for our allocable portion of overhead and other expenses incurred by Ares Operations in performing its obligations under the administration agreement, including our allocable portion of the cost of certain of our executive officers and their respective staffs. Other general and administrative expenses include professional fees, rent, insurance, depreciation and director's fees, among other costs.

### **Income Tax Expense, Including Excise Tax**

We have elected to be treated as a RIC under the Code and operate in a manner so as to qualify for the tax treatment applicable to RICs. To qualify as a RIC, we must generally (among other requirements) timely distribute to our stockholders at least 90% of our investment company taxable income, as defined by the Code, for each year. In order to maintain our RIC status, we have made and intend to continue to make the requisite distributions to our stockholders which will generally relieve us from U.S. federal corporate-level income taxes.

Depending on the level of taxable income earned in a tax year, we may choose to carry forward such taxable income in excess of current year dividend distributions from such current year taxable income into the next tax year and pay a 4% excise tax on such income, as required. If we determine that our estimated current year taxable income will be in excess of estimated dividend distributions for the current year from such income, we accrue excise tax on estimated excess taxable income as such taxable income is earned. For the three months ended March 31, 2016 and 2015, we recorded a net expense of \$3.0 million and \$1.6 million, respectively, for U.S. federal excise tax.

### **Table of Contents**

Certain of our consolidated subsidiaries are subject to U.S. federal and state income taxes. For the three months ended March 31, 2016 and 2015, we recorded a tax expense of approximately \$2.2 million and \$1.9 million, respectively, for these subsidiaries.

### **Net Realized Gains/Losses**

During the three months ended March 31, 2016, we had \$504.4 million of sales, repayments or exits of investments resulting in \$25.5 million of net realized gains on investments. These sales, repayments or exits included \$65.4 million of investments sold to IHAM and certain vehicles managed by IHAM. A net realized gain of \$0.1 million was recorded on these transactions. See Note 4 to our consolidated financial statements for the three months ended March 31, 2016 for more detail on IHAM and its managed vehicles. During the three months ended March 31, 2016, net realized gains on investments of \$25.5 million were comprised of \$25.5 million of gross realized gains and no gross realized losses.

The net realized gains on investments during the three months ended March 31, 2016 consisted of the following:

(in millions) Portfolio Company	ealized (Losses)
Physiotherapy Associates Holdings, Inc.	\$ 8.1
AllBridge Financial, LLC	6.3
Lakeland Tours, LLC	4.6
MedAssets, Inc.	3.0
Other, net	3.5
Total	\$ 25.5

During the three months ended March 31, 2016, we also recognized net realized gains on foreign currency transactions of \$1.8 million.

During the three months ended March 31, 2015, we had \$1.1 billion of sales, repayments or exits of investments resulting in \$27.2 million of net realized gains on investments. These sales, repayments or exits included \$258.0 million of investments sold to IHAM and certain vehicles managed by IHAM. A net realized gain of \$0.1 million was recorded on these transactions. During the three months ended March 31, 2015, net realized gains on investments of \$27.2 million were comprised of \$28.7 million of gross realized gains and \$1.5 million of gross realized losses.

The net realized gains on investments during the three months ended March 31, 2015 consisted of the following:

(in millions) Portfolio Company	Net Realized Gains (Losses)		
Tripwire, Inc.	\$	13.8	
Protective Industries, Inc.		8.1	
Panda Temple Power, LLC		2.4	
Other, net		2.9	
Total	\$	27.2	

During the three months ended March 31, 2015, we also recognized net realized gains on foreign currency transactions of \$4.5 million. In addition, during the three months ended March 31, 2015, we redeemed the entire outstanding \$143.8 million principal amount of unsecured notes that were scheduled to mature on February 15, 2022. The total redemption price (including accrued and

### Table of Contents

unpaid interest) was \$144.6 million, which resulted in a realized loss on the extinguishment of debt of \$3.8 million.

### **Net Unrealized Gains/Losses**

We value our portfolio investments quarterly and the changes in value are recorded as unrealized gains or losses in our consolidated statement of operations. Net unrealized gains and losses for our portfolio for the three months ended March 31, 2016 and 2015, were comprised of the following:

	For the Three Months Ended						
(in millions)		Marc 2016		l, 2015			
(in millions)							
Unrealized appreciation	\$	72.5	\$	29.6			
Unrealized depreciation		(60.2)		(53.0)			
Net unrealized (appreciation) depreciation reversed related to net realized gains or losses(1)		(17.7)		(24.3)			
Total net unrealized losses	\$	(5.4)	\$	(47.7)			

(1)

The net unrealized (appreciation) depreciation reversed related to net realized gains or losses represents the unrealized appreciation or depreciation recorded on the related asset at the end of the prior period.

The changes in net unrealized appreciation and depreciation during the three months ended March 31, 2016 consisted of the following:

(in millions) Portfolio Company	Net Unrealized Appreciation (Depreciation)	
UL Holding Co., LLC	\$	9.4
The Step2 Company, LLC		8.4
ADF Restaurant Group, LLC		8.3
Community Education Centers, Inc.		4.9
Netsmart Technologies, Inc. and NS Holdings, Inc.		4.4
R3 Education, Inc.		3.5
Orion Foods, LLC		3.0
Napa Management Services Corporation		2.7
POS I Corp. (fka Vantage Oncology, Inc.)		2.3
Things Remembered, Inc.		(2.4)
Ivy Hill Asset Management, L.P.		(2.6)
Ciena Capital LLC		(3.1)
Primexx Energy Corporation		(3.8)
Infilaw Holding, LLC		(4.8)
Indra Holdings Corp.		(5.6)
Instituto de Banca y Comercio, Inc.		(9.2)
Other, net		(3.1)
Total	\$	12.3

During the three months ended March 31, 2016, we also recognized net unrealized losses on foreign currency and other transactions of \$3.1 million.

### Table of Contents

The changes in net unrealized appreciation and depreciation during the three months ended March 31, 2015 consisted of the following:

(in millions) Portfolio Company	Аррі	nrealized reciation reciation)
Cast & Crew Payroll, LLC and Centerstage Co-Investors, L.L.C.	\$	4.3
Ciena Capital LLC		3.7
Infilaw Holding, LLC		(2.0)
Instituto de Banca y Comercio, Inc. & Leeds IV Advisors, Inc.		(2.6)
ADF Capital, Inc. & ADF Restaurant Group, LLC		(3.5)
2329497 Ontario Inc.		(4.0)
Ivy Hill Asset Management, L.P.		(20.1)
Other, net		0.8
	_	
Total	\$	(23.4)

During the three months ended March 31, 2015, we also recognized net unrealized losses on foreign currency and other transactions of \$1.3 million.

### For the years ended December 31, 2015, 2014 and 2013

Operating results for the years ended December 31, 2015, 2014 and 2013 were as follows:

	For the Years Ended December 31,				
(in millions)	2015		2014		2013
Total investment income	\$ 1,025.4	\$	989.0	\$	881.7
Total expenses	499.8		532.9		437.2
Net investment income before income taxes	525.6		456.1		444.5
Income tax expense, including excise tax	17.8		18.3		14.1
Net investment income	507.8		437.8		430.4
Net realized gains on investments and foreign currency transactions	127.5		93.9		63.7
Net unrealized gains (losses) on investments, foreign currency and other transactions	(246.2)		59.4		(5.6)
Realized losses on extinguishment of debt	(10.4)		(0.1)		
Net increase in stockholders' equity resulting from operations	\$ 378.7	\$	591.0	\$	488.5

Net income can vary substantially from period to period due to various factors, including acquisitions, the level of new investment commitments, the recognition of realized gains and losses and unrealized appreciation and depreciation. As a result, comparisons of net increase in stockholders' equity resulting from operations may not be meaningful.

### **Table of Contents**

### **Investment Income**

	For the Years Ended					
	December 31,					
(in millions)		2015		2014		2013
Interest income from investments	\$	817.4	\$	741.4	\$	647.9
Capital structuring service fees		94.6		113.6		91.7
Dividend income		73.5		84.3		99.6
Management and other fees		23.9		24.6		20.2
Other income		16.0		25.1		22.3
Total investment income	\$	1,025.4	\$	989.0	\$	881.7

The increase in interest income from investments for the year ended December 31, 2015 from the comparable period in 2014 was primarily due to an increase in the size of our portfolio, which increased from an average of \$8.1 billion at amortized cost for the year ended December 31, 2014 to an average of \$8.6 billion at amortized cost for the comparable period in 2015. The decrease in capital structuring service fees for the year ended December 31, 2015 from the comparable period in 2014 was primarily due to the decrease in new investment commitments, which decreased from \$4.6 billion for the year ended December 31, 2014 to \$3.8 billion for the comparable period in 2015. Dividend income for the years ended December 31, 2015 and 2014 included dividends received from IHAM, a wholly owned portfolio company, totaling \$50.0 million and \$50.0 million, respectively. Also during the year ended December 31, 2015, we received \$8.9 million in other non-recurring dividends from non-income producing equity securities compared to \$19.0 million for the comparable period in 2014. The decrease in other income for the year ended December 31, 2015 from the comparable period in 2014 was primarily attributable to lower amendment fees.

The increase in interest income from investments for the year ended December 31, 2014 from the comparable period in 2013 was primarily due to an increase in the size of our portfolio, which increased from an average of \$6.7 billion at amortized cost for the year ended December 31, 2013 to an average of \$8.1 billion at amortized cost for the comparable period in 2014. The increase in capital structuring service fees for the year ended December 31, 2014 from the comparable period in 2013 was primarily due to the increase in new investment commitments, which increased from \$4.0 billion for the year ended December 31, 2013 to \$4.6 billion for the comparable period in 2014, as well as the increase in the weighted average capital structuring service fees received on new investment commitments, from 2.3% for the year ended December 31, 2013 to 2.5% in the comparable period in 2014. Dividend income for the years ended December 31, 2014 and 2013 included dividends received from IHAM totaling \$50.0 million and \$72.4 million, respectively. The dividends received from IHAM for the years ended December 31, 2014 and 2013 included additional dividends of \$10.0 million and \$32.4 million, respectively, that were paid in addition to the quarterly dividends generally paid by IHAM. IHAM paid the additional dividends out of accumulated earnings that had previously been retained by IHAM. Also during the year ended December 31, 2014, we received \$19.0 million in other non-recurring dividends from non-income producing equity securities compared to \$9.0 million for the comparable period in 2013. The increase in management and other fees for the year ended December 31, 2014 from the comparable period in 2013 was primarily attributable to higher sourcing and other fees received from the SSLP.

### **Table of Contents**

### **Operating Expenses**

	For the Years Ended					
	December 31,					
(in millions)		2015		2014		2013
Interest and credit facility fees	\$	227.0	\$	216.0	\$	171.5
Base management fees		134.3		128.0		104.9
Income based fees		121.4		118.3		110.5
Capital gains incentive fees		(26.7)		29.5		11.6
Administrative fees		14.2		13.7		12.3
Other general and administrative		29.6		27.4		26.4
Total operating expenses	\$	499.8	\$	532.9	\$	437.2

Interest and credit facility fees for the years ended December 31, 2015, 2014 and 2013, were comprised of the following:

	For the Years Ended					
	December 31,					
(in millions)	2015 2014 2					
Stated interest expense	\$ 183.2	\$	173.7	\$	136.3	
Facility fees	10.3		10.8		8.2	
Amortization of debt issuance costs	17.1		16.4		13.2	
Accretion of net discount on notes payable	16.4		15.1		13.8	
Total interest and credit facility fees	\$ 227.0	\$	216.0	\$	171.5	

Stated interest expense for the year ended December 31, 2015 increased from the comparable period in 2014 primarily due to the increase in the average principal amount of debt outstanding, partially offset by a decrease in our weighted average stated interest rate of our debt outstanding. For the year ended December 31, 2015, our average principal debt outstanding increased to \$3.7 billion as compared to \$3.3 billion for the comparable period in 2014, and the weighted average stated interest rate on our outstanding debt was 5.0% for the year ended December 31, 2015 as compared to 5.3% for the comparable period in 2014.

Stated interest expense for the year ended December 31, 2014 increased from the comparable period in 2013 primarily due to the increase in the average principal amount of debt outstanding, partially offset by a decrease in our weighted average stated interest rate of our debt outstanding. For the year ended December 31, 2014, our average principal debt outstanding increased to \$3.3 billion as compared to \$2.6 billion for the comparable period in 2013, and the weighted average stated interest rate on our outstanding debt was 5.3% for the year ended December 31, 2014 as compared to 5.3% for the comparable period in 2013.

The increase in base management fees and our income based fees for the year ended December 31, 2015 from the comparable period in 2014 and from the comparable period in 2013 were primarily due to the increases in the size of the portfolio in the case of base management fees and in the case of income based fees, the related increase in net investment income excluding income based fees and capital gains incentive fees.

For the year ended December 31, 2015, the reduction in capital gains incentive fees calculated in accordance with GAAP was \$26.7 million. For the years ended December 31, 2014 and 2013, the capital gains incentive fee expense accrual calculated in accordance with GAAP was \$29.5 million and \$11.6 million, respectively. Capital gains incentive fee expense accrual for the year ended December 31, 2015 decreased from the comparable period in 2014 primarily due to net losses on investments, foreign

### **Table of Contents**

currency and other transactions and the extinguishment of debt during the year ended December 31, 2015 of \$129.1 million compared to net gains of \$153.1 million during the year ended December 31, 2014. Capital gains incentive fee expense accrual for the year ended December 31, 2014 increased from the comparable period in 2013 primarily due to higher net gains on investments and foreign currency transactions, which increased from \$58.1 million during the year ended December 31, 2013 to \$153.1 million for the comparable period in 2014. The capital gains incentive fee accrued under GAAP includes an accrual related to unrealized capital appreciation, whereas the capital gains incentive fee actually payable under our investment advisory and management agreement does not. There can be no assurance that such unrealized capital appreciation will be realized in the future. The accrual for any capital gains incentive fee under GAAP in a given period may result in an additional expense if such cumulative amount is greater than in the prior period or a reduction of previously recorded expense if such cumulative amount is less than in the prior period. If such cumulative amount is negative, then there is no accrual. As of December 31, 2015, 2014 and 2013, the total capital gains incentive fee accrual calculated in accordance with GAAP was \$42.3 million, \$93.0 million and \$80.9 million, respectively. As of December 31, 2015, there was no capital gains incentive fee actually payable under our investment advisory and management agreement. As of December 31, 2014 and 2013, the capital gains incentive fee actually payable under our investment advisory and management agreement was \$24.0 million and \$17.4 million, respectively. See Note 3 to our consolidated financial statements for the year ended December 31, 2015, for more information on the base management fees, income based fees and capital gains incentive fees.

Administrative fees represent fees paid to Ares Operations for our allocable portion of overhead and other expenses incurred by Ares Operations in performing its obligations under the administration agreement, including our allocable portion of the cost of certain of our executive officers and their respective staffs. Other general and administrative expenses include professional fees, rent, insurance, depreciation and director's fees, among other costs.

### Income Tax Expense, Including Excise Tax

We have elected to be treated as a RIC under the Code and operate in a manner so as to qualify for the tax treatment applicable to RICs. To qualify as a RIC, we must generally (among other requirements) timely distribute to our stockholders at least 90% of our investment company taxable income, as defined by the Code, for each year. In order to maintain our RIC status, we have made and intend to continue to make the requisite distributions to our stockholders which will generally relieve us from U.S. federal corporate-level income taxes.

Depending on the level of taxable income earned in a tax year, we may choose to carry forward such taxable income in excess of current year dividend distributions from such current year taxable income into the next tax year and pay a 4% excise tax on such income, as required. If we determine that our estimated current year taxable income will be in excess of estimated dividend distributions for the current year from such income, we accrue excise tax on estimated excess taxable income as such taxable income is earned. For the years ended December 31, 2015, 2014 and 2013, we recorded a net expense of \$9.0 million, \$5.5 million and \$10.3 million, respectively, for U.S. federal excise tax. The net expense for the years ended December 31, 2015 and 2014 each included a reduction in expense related to the recording of a requested refund resulting from the overpayment of the prior year's excise tax of \$1.0 million and \$1.7 million, respectively.

Certain of our consolidated subsidiaries are subject to U.S. federal and state income taxes. For the years ended December 31, 2015, 2014 and 2013, we recorded a tax expense of approximately \$8.8 million, \$12.8 million and \$3.8 million, respectively, for these subsidiaries. The decrease in income tax expense for our taxable consolidated subsidiaries for the year ended December 31, 2015 from the comparable period in 2013 was primarily driven by lower realized gains from the exits of certain investments held by such subsidiaries during the year ended December 31, 2015. The increase in

### **Table of Contents**

income tax expense for our taxable consolidated subsidiaries for the year ended December 31, 2014 from the comparable period in 2013 was primarily driven by the realized gains from the exits of certain investments held by such subsidiaries during the year ended December 31, 2014.

### **Net Realized Gains/Losses**

During the year ended December 31, 2015, we had \$3.7 billion of sales, repayments or exits of investments resulting in \$121.3 million of net realized gains on investments. These sales, repayments or exits included \$538.1 million of investments sold to IHAM or certain vehicles managed by IHAM. A net realized gain of \$0.6 million was recorded on these transactions. See Note 4 to our consolidated financial statements for the year ended December 31, 2015 for more detail on IHAM and its managed vehicles. Net realized gains on investments of \$121.3 million were comprised of \$125.6 million of gross realized gains and \$4.3 million of gross realized losses.

The net realized gains on investments during the year ended December 31, 2015 consisted of the following:

(in millions) Portfolio Company	Net Realized Gains (Losses)		
Cast & Crew Payroll, LLC	\$	25.9	
Tripwire, Inc.		13.8	
TAP Holdings, LLC		11.2	
Global Healthcare Exchange, LLC		8.3	
Protective Industries, Inc.		8.2	
Hojeij Branded Foods, Inc.		8.0	
Wellspring Distribution Corp		5.6	
Driven Brands, Inc.		5.5	
Fulton Holdings Corp.		4.5	
Other, net		30.3	
Total	\$	121.3	

During the year ended December 31, 2015, we also recognized net realized gains on foreign currency transactions of \$6.2 million. In addition, during the year ended December 31, 2015, we redeemed the entire \$143.8 million aggregate principal amount outstanding of the unsecured notes that were scheduled to mature on February 15, 2022 (the "February 2022 Notes"). The February 2022 Notes were redeemed at par plus accrued and unpaid interest for a total redemption price of approximately \$144.6 million, which resulted in a realized loss on the extinguishment of debt of \$3.8 million. We also redeemed the entire \$200.0 million aggregate principal amount outstanding of the 2040 Notes (as defined below). The 2040 Notes were redeemed at par plus accrued and unpaid interest for a total redemption price of approximately \$200.6 million, which resulted in a realized loss on the extinguishment of debt of \$6.6 million.

During the year ended December 31, 2014, we had \$3.3 billion of sales, repayments or exits of investments resulting in \$91.7 million of net realized gains on investments. These sales, repayments or exits included \$219.6 million of investments sold to IHAM or certain vehicles managed by IHAM. A net realized loss of \$0.1 million was recorded on these transactions. Net realized gains on investments of \$91.7 million were comprised of \$153.8 million of gross realized gains and \$62.1 million of gross realized losses.

### **Table of Contents**

The net realized gains on investments during the year ended December 31, 2014 consisted of the following:

(in millions)	Net Realized		
Portfolio Company	Gains (Losses)		
Insight Pharmaceuticals Corporation	\$	33.1	
The Dwyer Group		21.1	
Waste Pro USA, Inc.		18.4	
Service King Paint & Body, LLC		10.4	
The Thymes, LLC		9.8	
CT Technologies Intermediate Holdings, Inc.		6.7	
ELC Acquisition Corp.		5.9	
VSS-Tranzact Holdings, LLC		5.1	
Platform Acquisition, Inc.		4.7	
Apple & Eve, LLC		4.3	
Pillar Processing LLC		(6.6)	
CitiPostal Inc.		(20.8)	
MVL Group, Inc.		(27.7)	
Other, net		27.3	
Total	\$	91.7	
Service King Paint & Body, LLC The Thymes, LLC CT Technologies Intermediate Holdings, Inc. ELC Acquisition Corp. VSS-Tranzact Holdings, LLC Platform Acquisition, Inc. Apple & Eve, LLC Pillar Processing LLC CitiPostal Inc. MVL Group, Inc. Other, net	\$	10.4 9.8 6.7 5.9 5.1 4.7 4.3 (6.6) (20.8) (27.7) 27.3	

During the year ended December 31, 2014, we also recognized net realized gains on foreign currency transactions of \$2.2 million. In addition, during the year ended December 31, 2014, we purchased \$0.4 million aggregate principal amount of the 2047 Notes (as defined below) and as a result of these transactions, we recognized realized losses on extinguishment of debt of \$2.2 million.

During the year ended December 31, 2013, we had \$1.8 billion of sales, repayments or exits of investments resulting in \$63.7 million of net realized gains on investments. These sales, repayments or exits included \$442.3 million of investments sold to IHAM or certain vehicles managed by IHAM. A net realized loss of \$0.1 million was recorded on these transactions. Net realized gains on investments of \$63.7 million were comprised of \$112.9 million of gross realized gains and \$49.2 million of gross realized losses.

The net realized gains on investments during the year ended December 31, 2013 consisted of the following:

(in millions) Portfolio Company	Net Realized Gains (Losses)		
* *		` /	
Passport Health Communications, Inc.	\$	19.8	
Financial Pacific Company		17.7	
Component Hardware Group, Inc.		17.2	
Tradesmen International, Inc.		10.0	
AWTP, LLC		8.7	
Performant Financial Corporation		8.6	
Senior Secured Loan Fund LLC		7.1	
Performance Food Group, Inc.		4.1	
eInstruction Corporation		(40.3)	
Other, net		10.8	
Total	\$	63.7	

## Table of Contents

## **Net Unrealized Gains/Losses**

We value our portfolio investments quarterly and the changes in value are recorded as unrealized gains or losses in our consolidated statement of operations. Net unrealized gains and losses for our portfolio for the years ended December 31, 2015, 2014 and 2013, were comprised of the following:

	For the Years Ended December 31,											
(in millions)		2015		2014		2013						
Unrealized appreciation	\$	115.7	\$	176.6	\$	106.5						
Unrealized depreciation		(304.2)		(120.4)		(105.1)						
Net unrealized (appreciation) depreciation reversed related to net realized gains or losses(1)		(60.1)		1.6		(7.0)						
Total net unrealized gains (losses)	\$	(248.6)	\$	57.8	\$	(5.6)						

(1)

The net unrealized (appreciation) depreciation reversed related to net realized gains or losses represents the unrealized appreciation or depreciation recorded on the related asset at the end of the prior period.

The changes in net unrealized appreciation and depreciation during the year ended December 31, 2015 consisted of the following:

(in millions) Portfolio Company	App	Unrealized preciation preciation)
OTG Management, LLC	\$	27.6
Ciena Capital LLC		11.3
Physiotherapy Associates Holdings, Inc.		6.4
Napa Management Services Corporation		5.6
UL Holding Co., LLC		4.7
Lakeland Tours, LLC		4.5
Spin HoldCo Inc.		(5.6)
Things Remembered, Inc.		(5.7)
La Paloma Generating Company, LLC		(6.2)
10th Street, LLC		(6.4)
Indra Holdings Corp.		(7.4)
Green Energy Partners		(8.2)
Primexx Energy Corporation		(8.3)
Nodality, Inc.		(8.6)
Competitor Group, Inc.		(9.3)
2329497 Ontario Inc.		(9.8)
Instituto de Banca y Comercio, Inc.		(13.8)
CCS Intermediate Holdings, LLC		(14.2)
Infilaw Holding, LLC		(14.3)
Ivy Hill Asset Management, L.P.		(23.8)
Petroflow Energy Corporation		(26.4)
Senior Secured Loan Fund LLC		(77.1)
Other, net		(3.5)
Total	\$	(188.5)

## Table of Contents

During the year ended December 31, 2015, we also recognized net unrealized gains on foreign currency and other transactions of \$2.3 million.

The changes in net unrealized appreciation and depreciation during the year ended December 31, 2014 consisted of the following:

(in millions) Portfolio Company	Арг	Unrealized preciation preciation)
10th Street, LLC	\$	43.7
UL Holding Co., LLC		15.0
Cast & Crew Payroll, LLC		11.6
Imperial Capital Private Opportunities, LP		10.1
Ciena Capital LLC		9.8
Tripwire, Inc.		8.4
Senior Secured Loan Fund LLC		7.0
Campus Management Corp.		6.8
Global Healthcare Exchange, LLC		4.0
Eckler Industries, Inc.		(4.0)
OTG Management, LLC		(4.2)
Orion Foods, LLC		(4.6)
Community Education Centers, Inc.		(6.9)
2329497 Ontario Inc.		(7.4)
The Step2 Company, LLC		(17.1)
ADF Restaurant Group, LLC		(18.1)
Ivy Hill Asset Management, L.P.		(21.0)
Other, net		23.1
Total	\$	56.2

During the year ended December 31, 2014, we also recognized net unrealized gains on foreign currency transactions of \$1.6 million.

The changes in net unrealized appreciation and depreciation during the year ended December 31, 2013 consisted of the following:

(in millions)		nrealized eciation	
Portfolio Company	(Depreciation		
Senior Secured Loan Fund LLC	\$	9.8	
Orion Foods, LLC		7.0	
10th Street, LLC		6.8	
American Broadband Communications, LLC		6.6	
Imperial Capital Private Opportunities, LP		5.7	
OTG Management, LLC		4.5	
The Dwyer Group		4.2	
Ciena Capital LLC		(7.7)	
Competitor Group, Inc.		(9.5)	
Instituto de Banca y Comercio, Inc.		(12.6)	
UL Holding Co., LLC		(13.2)	
CitiPostal Inc.		(13.8)	
Ivy Hill Asset Management, L.P.		(13.9)	
Other, net		27.5	
Total	\$	1.4	

#### **Table of Contents**

## FINANCIAL CONDITION, LIQUIDITY AND CAPITAL RESOURCES

Our liquidity and capital resources are generated primarily from the net proceeds of public offerings of equity and debt securities, advances from the Revolving Credit Facility, the Revolving Funding Facility and the SMBC Funding Facility (each as defined below and together, the "Facilities"), net proceeds from the issuance of other securities, including unsecured notes and SBA-guaranteed debentures (the "SBA Debentures"), as well as cash flows from operations.

As of March 31, 2016, we had \$77.2 million in cash and cash equivalents and \$4.1 billion in total aggregate principal amount of debt outstanding (\$4.0 billion at carrying value). Subject to leverage, borrowing base and other restrictions, we had approximately \$0.9 billion available for additional borrowings under the Facilities and the SBA Debentures as of March 31, 2016.

We may from time to time seek to retire or repurchase our common stock through cash purchases, as well as retire, cancel or purchase our outstanding debt through cash purchases and/or exchanges, in open market purchases, privately negotiated transactions or otherwise. Such purchases or exchanges, if any, will depend on prevailing market conditions, our liquidity requirements, contractual and regulatory restrictions and other factors. The amounts involved may be material. In addition, we may from time to time enter into additional debt facilities, increase the size of existing facilities or issue additional debt securities, including unsecured debt and/or debt securities convertible into common stock. Any such incurrence or issuance would be subject to prevailing market conditions, our liquidity requirements, contractual and regulatory restrictions and other factors. In accordance with the Investment Company Act, with certain limited exceptions, we are only allowed to borrow amounts such that our asset coverage, calculated pursuant to the Investment Company Act, is at least 200% after such borrowing. As of March 31, 2016, our asset coverage was 226%.

#### **Equity Capital Activities**

The following table summarizes the total shares issued and proceeds received in public offerings of our common stock net of underwriting discounts and offering costs for the years ended December 31, 2014 and 2013.

(in millions, except per share data)	Shares issued	pı	offering rice per hare(1)	u d	roceeds net of inderwriting liscounts and iffering costs
2014					
July 2014 public offering	15.5	\$	16.63	\$	257.7
Total for the year ended December 31, 2014	15.5			\$	257.7
2013					
December 2013 public offering	16.4	\$	17.47	\$	286.0
October 2013 public offering	12.7	\$	16.98	\$	214.3
April 2013 public offering	19.1	\$	17.43	\$	333.2
Total for the year ended December 31, 2013	48.2			\$	833.5
Total for the jear ended December 51, 2015	10.2			Ψ	055.5

(1)

The shares were sold to the underwriters for a price equal to the offering price per share, which the underwriters were then permitted to sell at variable prices to the public.

As of March 31, 2016 and December 31, 2015, our total equity market capitalization was \$4.7 billion and \$4.5 billion, respectively. There were no sales of our equity securities during the three months ended March 31, 2016 or during the year ended December 31, 2015.

In September 2015, our board of directors approved a stock repurchase program authorizing us to repurchase up to \$100 million in the aggregate of our outstanding common stock in the open market

#### **Table of Contents**

at certain thresholds below our net asset value per share, in accordance with the guidelines specified in Rule 10b-18 under the Exchange Act of. The timing, manner, price and amount of any share repurchases will be determined by us, in our discretion, based upon the evaluation of economic and market conditions, stock price, applicable legal and regulatory requirements and other factors. The program will be in effect until September 30, 2016, unless extended or until the approved dollar amount has been used to repurchase shares. The program does not require us to repurchase any specific number of shares and we cannot assure stockholders that any shares will be repurchased under the program. The program may be suspended, extended, modified or discontinued at any time.

In connection with our stock repurchase program, in March 2016, we entered into a Rule 10b5-1 plan to repurchase shares of our common stock in accordance with certain parameters set forth in such plan.

See "Recent Developments," as well as Note 15 to our consolidated financial statements for the three months ended March 31, 2016 for more information on the stock repurchase program.

During the quarter ended March 31, 2016, we repurchased a total of 393,056 shares of our common stock in the open market for \$5.5 million under the stock repurchase program. The shares were repurchased at an average price of \$13.92 per share, including commissions paid.

#### **Debt Capital Activities**

(1)

Our debt obligations consisted of the following as of March 31, 2016 and December 31, 2015:

						As	of					
	March 31, 2016 December 31, 2015											
	1	Total						Total				
	_	gregate						ggregate				
		rincipal						Principal				
		mount /ailable/	Dwi	ncipal	•	Carrying	_	Amount .vailable/	D	rincipal	•	arrying
(in millions)		tanding(1)		nount	•	Value		standing(1)		Amount		Value
Revolving Credit		<b>g</b> (-)						~·····g(-)				
Facility	\$	1,290.0(2)\$	\$ :	1,170.0	\$	1,170.0	\$	1,290.0(2)	\$	515.0	\$	515.0
Revolving Funding												
Facility		540.0(3)		118.0		118.0		540.0		250.0		250.0
SMBC Funding Facility		400.0		25.0		25.0		400.0		110.0		110.0
SBA Debentures		75.0		25.0		24.4		75.0		22.0		21.4
February 2016												
Convertible Notes							(4)	575.0		575.0		573.9(5)
June 2016 Convertible												
Notes		230.0		230.0		229.2(5	5)	230.0		230.0		228.0(5)
2017 Convertible Notes		162.5		162.5		160.5(5	5)	162.5		162.5		160.0(5)
2018 Convertible Notes		270.0		270.0		265.0(5	5)	270.0		270.0		264.4(5)
2019 Convertible Notes		300.0		300.0		294.9(5	5)	300.0		300.0		294.5(5)
2018 Notes		750.0		750.0		743.5(6	5)	750.0		750.0		743.0(6)
2020 Notes		600.0		600.0		594.5(7	7)	600.0		600.0		594.2(7)
October 2022 Notes		182.5		182.5		178.0(8	3)	182.5		182.5		177.9(8)
2047 Notes		229.6		229.6		181.7(9	9)	229.6		229.6		181.6(9)
Total	\$	5,029.6	\$ 4	4,062.6	\$	3,984.7	\$	5,604.6	\$	4,196.6	\$	4,113.9

Subject to borrowing base, leverage and other restrictions. Represents the total aggregate amount committed or outstanding, as applicable, under such instrument.

Provides for a feature that allows us, under certain circumstances, to increase the size of the Revolving Credit Facility to a maximum of \$1,935.0 million. See "Recent Developments," as well

92

#### **Table of Contents**

as Note 15 to our consolidated financial statements for the three months ended March 31, 2016 for more information on an amendment to the Revolving Credit Facility.

- Provides for a feature that allows us and our consolidated subsidiary, Ares Capital CP Funding LLC ("Ares Capital CP"), under certain circumstances, to increase the size of the Revolving Funding Facility to a maximum of \$865.0 million.
- (4) See below for more information on the repayment of the February 2016 Convertible Notes.
- Represents the aggregate principal amount outstanding of the Convertible Unsecured Notes (as defined below) and the February 2016 Convertible Unsecured Notes less unamortized debt issuance costs and the unaccreted discount recorded upon the issuances of such notes. As of March 31, 2016, the total of the unamortized debt issuance costs and the unaccreted discount for the June 2016 Convertible Notes, the 2017 Convertible Notes, the 2018 Convertible Notes and the 2019 Convertible Notes (each as defined below) were \$0.8 million, \$2.0 million, \$5.0 million and \$5.1 million, respectively. As of December 31, 2015, the total of the unamortized debt issuance costs and the unaccreted discount for the February 2016 Convertible Notes, the June 2016 Convertible Notes, the 2017 Convertible Notes, the 2018 Convertible Notes and the 2019 Convertible Notes were \$1.1 million, \$2.0 million, \$2.5 million, \$5.6 million and \$5.5 million, respectively.
- (6)

  Represents the aggregate principal amount outstanding of the 2018 Notes (as defined below) less unamortized debt issuance costs plus the net unamortized premium that was recorded upon the issuances of the 2018 Notes. As of March 31, 2016 and December 31, 2015, the total unamortized debt issuance costs less the net unamortized premium were \$6.5 million and \$7.0 million, respectively.
- (7)
  Represents the aggregate principal amount outstanding of the 2020 Notes (as defined below) less unamortized debt issuance costs and the net unaccreted discount recorded upon the issuances of the 2020 Notes. As of March 31, 2016, and December 31, 2015, the total of the unamortized debt issuance costs and the net unaccreted discount were \$5.5 million and \$5.8 million, respectively.
- (8) Represents the aggregate principal amount outstanding of the October 2022 Notes (as defined below) less unamortized debt issuance costs. As of March 31, 2016 and December 31, 2015, the unamortized debt issuance costs were \$4.5 million and \$4.6 million, respectively.
- (9)

  Represents the aggregate principal amount outstanding of the 2047 Notes (as defined below) less the unaccreted purchased discount recorded as part of the acquisition of Allied Capital Corporation in April 2010 (the "Allied Acquisition"). As of March 31, 2016 and December 31, 2015, the total unaccreted purchased discount was \$47.9 million and \$48.0 million, respectively.

The weighted average stated interest rate and weighted average maturity, both on aggregate principal amount, of all our debt outstanding as of March 31, 2016 were 4.0% and 4.8 years, respectively, and as of December 31, 2015 were 4.4% and 4.5 years, respectively.

The ratio of total principal amount of debt outstanding to stockholders' equity as of March 31, 2016 was 0.78:1.00 compared to 0.81:1.00 as of December 31, 2015. The ratio of total carrying value of debt outstanding to stockholders' equity as of March 31, 2016 was 0.77:1.00 compared to 0.80:1.00 as of December 31, 2015.

## Revolving Credit Facility

We are party to a senior secured revolving credit facility (as amended and restated, the "Revolving Credit Facility"), which as of March 31, 2016 allowed us to borrow up to \$1,290.0 million at any one time outstanding. As of March 31, 2016, the end of the revolving period and the stated maturity date for the Revolving Credit Facility were May 4, 2019 and May 4, 2020, respectively. The

#### **Table of Contents**

Revolving Credit Facility also provides for a feature that allowed us as of March 31, 2016, under certain circumstances, to increase the size of the Revolving Credit Facility to a maximum of \$1,935.0 million. The interest rate charged on the Revolving Credit Facility is based on an applicable spread of either 1.75% or 2.00% over LIBOR or 0.75% or 1.00% over an "alternate base rate" (as defined in the agreements governing the Revolving Credit Facility), in each case, determined monthly based on the total amount of the borrowing base relative to the total commitments of the Revolving Credit Facility and other debt, if any, secured by the same collateral as the Revolving Credit Facility. As of March 31, 2016, the interest rate in effect was LIBOR plus 1.75%. We are also required to pay a letter of credit fee of either 2.00% or 2.25% per annum on letters of credit issued, determined monthly based on the total amount of the borrowing base relative to the total commitments of the Revolving Credit Facility and other debt, if any, secured by the same collateral as the Revolving Credit Facility. Additionally, we are required to pay a commitment fee of 0.375% per annum on any unused portion of the Revolving Credit Facility. As of March 31, 2016, there was \$1,170.0 million outstanding under the Revolving Credit Facility and we were in compliance in all material respects with the terms of the Revolving Credit Facility. See "Recent Developments," as well as Note 15 to our consolidated financial statements for the three months ended March 31, 2016 for more information on the Revolving Credit Facility.

#### Revolving Funding Facility

Our consolidated subsidiary, Ares Capital CP, is party to a revolving funding facility (as amended, the "Revolving Funding Facility"), which allows Ares Capital CP to borrow up to \$540.0 million at any one time outstanding. The Revolving Funding Facility is secured by all of the assets held by, and the membership interest in, Ares Capital CP. The end of the reinvestment period and the stated maturity date for the Revolving Funding Facility is May 14, 2017 and May 14, 2019, respectively. The Revolving Funding Facility also provides for a feature that allows, under certain circumstances, for an increase in the size of the Revolving Funding Facility to a maximum of \$865.0 million. The interest rate charged on the Revolving Funding Facility is based on an applicable spread ranging from 2.25% to 2.50% over LIBOR or ranging from 1.25% to 1.50% over a "base rate" (as defined in the agreements governing the Revolving Funding Facility) in each case, determined monthly based on the composition of the borrowing base relative to outstanding borrowings under the Revolving Funding Facility. As of March 31, 2016, the interest rate in effect was LIBOR plus 2.25%. Additionally, Ares Capital CP is required to pay a commitment fee of between 0.50% and 1.50% per annum depending on the size of the unused portion of the Revolving Funding Facility. As of March 31, 2016, there was \$118.0 million outstanding under the Revolving Funding Facility and we and Ares Capital CP were in compliance in all material respects with the terms of the Revolving Funding Facility.

## **SMBC** Funding Facility

Our consolidated subsidiary, Ares Capital JB Funding LLC ("ACJB"), is party to a revolving funding facility (as amended, the "SMBC Funding Facility"), which allows ACJB to borrow up to \$400.0 million at any one time outstanding. The SMBC Funding Facility is secured by all of the assets held by ACJB. As of March 31, 2016, the end of the reinvestment period and the stated maturity date for the SMBC Funding Facility were September 14, 2017 and September 14, 2022, respectively. The reinvestment period and the stated maturity date are both subject to two one-year extensions by mutual agreement. The interest rate charged on the SMBC Funding Facility is based on an applicable spread of either 1.75% or 2.00% over LIBOR or 0.75% or 1.00% over a "base rate" (as defined in the agreements governing the SMBC Funding Facility), in each case, determined monthly based on the amount of the average borrowings outstanding under the SMBC Funding Facility. As of March 31, 2016, the interest rate in effect was LIBOR plus 1.75%. Additionally, ACJB is required to pay a commitment fee of between 0.35% and 0.875% per annum depending on the size of the unused portion of the SMBC Funding Facility. As of March 31, 2016, there was \$25.0 million outstanding

#### Table of Contents

under the SMBC Funding Facility and we and ACJB were in compliance in all material respects with the terms of the SMBC Funding Facility.

#### SBA Debentures

In April 2015, our wholly owned subsidiary, AVF LP, received a license from the SBA to operate as a SBIC under the provisions of Section 301(c) of the Small Business Investment Act. The SBA places certain limitations on the financing of investments by SBICs in portfolio companies, including regulating the types of financings, restricting investments to only include small businesses with certain characteristics or in certain industries, and requiring capitalization thresholds that may limit distributions to us.

The license from the SBA allows AVF LP to obtain leverage by issuing the SBA Debentures, subject to issuance of a capital commitment by the SBA and other customary procedures. Leverage through the SBA Debentures is subject to required capitalization thresholds. Current SBA regulations limit the amount that any SBIC may borrow to \$150.0 million and as of March 31, 2016, the amount of the SBA Debentures committed to AVF LP by the SBA was \$75.0 million. The SBA Debentures are non-recourse to us, have interest payable semi-annually, have a ten-year maturity and may be prepaid at any time without penalty. As of March 31, 2016, AVF LP had \$25.0 million of the SBA Debentures issued and outstanding, which mature between September 2025 and March 2026. AVF LP is subject to an annual periodic examination by an SBA examiner to determine AVF LP's compliance with the relevant SBA regulations and an annual financial audit of its financial statements that are prepared on a basis of accounting other than GAAP (such as ASC 820) by an independent auditor. As of March 31, 2016, AVF LP was in compliance in all material respects with SBA regulatory requirements.

The interest rate for the SBA Debentures is fixed at the time the SBA Debentures and other applicable issued SBA- guaranteed debentures can be pooled and sold to the public and is based on a spread over U.S. treasury notes with ten-year maturities. The pooling of newly issued SBA-guaranteed debentures occurs twice per year. The spread includes an annual charge as determined by the SBA (the "Annual Charge") as well as a market-driven component. Prior to the ten-year fixed interest rate being determined, the interest rate charged for the SBA Debentures is based on LIBOR plus an applicable spread of 0.30% and the Annual Charge. As of March 31, 2016, the weighted average interest rate in effect for the SBA Debentures was 3.48%.

#### Convertible Unsecured Notes

In February 2016, we repaid in full the \$575.0 million aggregate principal amount of the February 2016 Convertible Notes.

We have issued \$230.0 million aggregate principal amount of unsecured convertible notes that mature on June 1, 2016 (the "June 2016 Convertible Notes"), \$162.5 million aggregate principal amount of unsecured convertible notes that mature on March 15, 2017 (the "2017 Convertible Notes"), \$270.0 million aggregate principal amount of unsecured convertible notes that mature on January 15, 2018 (the "2018 Convertible Notes") and \$300.0 million aggregate principal amount of unsecured convertible notes that mature on January 15, 2019 (the "2019 Convertible Notes" and together with the June 2016 Convertible Notes, the 2017 Convertible Notes and the 2018 Convertible Notes, the "Convertible Unsecured Notes"). The Convertible Notes mature upon their respective maturity dates unless previously converted or repurchased in accordance with their terms. We do not have the right to redeem the Convertible Unsecured Notes prior to maturity. The June 2016 Convertible Notes, the 2017 Convertible Notes, the 2017 Convertible Notes, the 2018 Convertible Notes and the 2019 Convertible Notes bear interest at a rate of 5.125%, 4.875%, 4.750% and 4.375%, respectively, per year, payable semi-annually.

In certain circumstances, the Convertible Unsecured Notes will be convertible into cash, shares of our common stock or a combination of cash and shares of our common stock, at our election, at

#### **Table of Contents**

(1)

their respective conversion rates (listed below as of March 31, 2016) subject to customary anti-dilution adjustments and the requirements of their respective indenture (the "Convertible Unsecured Notes Indentures"). To the extent the June 2016 Convertible Unsecured Notes are converted, we have elected to settle with a combination of cash and shares of our common stock. Prior to the close of business on the business day immediately preceding their respective conversion date (listed below), holders may convert their Convertible Unsecured Notes only under certain circumstances set forth in the respective Convertible Unsecured Notes Indenture. On or after their respective conversion dates until the close of business on the scheduled trading day immediately preceding their respective maturity date, holders may convert their Convertible Unsecured Notes at any time. In addition, if we engage in certain corporate events as described in their respective Convertible Unsecured Notes Indenture, holders of the Convertible Unsecured Notes may require us to repurchase for cash all or part of the Convertible Unsecured Notes at a repurchase price equal to 100% of the principal amount of the Convertible Unsecured Notes to be repurchased, plus accrued and unpaid interest through, but excluding, the required repurchase date.

Certain key terms related to the convertible features for each of the Convertible Unsecured Notes as of March 31, 2016 are listed below.

	June 2016 Convertible Notes	2017 Convertible Notes	2018 Convertible Notes	2019 Convertible Notes
Conversion premium	17.5%	17.5%	17.5%	15.0%
Closing stock price at issuance	\$16.20	\$16.46	\$16.91	\$17.53
Closing stock price date	March 22, 2011	March 8, 2012	October 3, 2012	July 15, 2013
Conversion price(1)	\$18.20	\$18.89	\$19.64	\$19.99
Conversion rate (shares per one thousand dollar principal				
amount)(1)	54.9549	52.9303	50.9054	50.0292
Conversion dates	December 15, 2015	September 15, 2016	July 15, 2017	July 15, 2018

Represents conversion price and conversion rate, as applicable, as of March 31, 2016, taking into account certain de minimis adjustments that will be made on the conversion date.

#### **Unsecured Notes**

#### 2018 Notes

We have issued \$750.0 million in aggregate principal amount of unsecured notes, which bear interest at a rate of 4.875% per year and mature on November 30, 2018 (the "2018 Notes"). The 2018 Notes require payment of interest semi-annually, and all principal is due upon maturity. These notes are redeemable in whole or in part at any time at our option at a redemption price equal to par plus a "make whole" premium, as determined pursuant to the indenture governing the 2018 Notes, and any accrued and unpaid interest. \$600.0 million in aggregate principal amount of the 2018 Notes were issued at a discount to the principal amount and \$150.0 million in aggregate principal amount of the 2018 Notes were issued at a premium of 102.7% of their principal amount.

#### 2020 Notes

We have issued \$600.0 million in aggregate principal amount of unsecured notes, which bear interest at a rate of 3.875% per year and mature on January 15, 2020 (the "2020 Notes"). The 2020 Notes require payment of interest semi-annually, and all principal is due upon maturity. These notes are redeemable in whole or in part at any time at our option at a redemption price equal to par plus a "make whole" premium, if applicable, as determined pursuant to the indenture governing the 2020 Notes, and any accrued and unpaid interest. \$400.0 million in aggregate principal amount of the 2020 Notes were issued at a discount to the principal amount and \$200.0 million in aggregate principal amount of the 2020 Notes were issued at a premium of 100.2% of their principal amount.

#### Table of Contents

#### October 2022 Notes

We have issued \$182.5 million in aggregate principal amount of unsecured notes, which bear interest at a rate of 5.875% per year and mature on October 1, 2022 (the "October 2022 Notes"). The October 2022 Notes require payment of interest quarterly and all principal is due upon maturity. These notes are redeemable in whole or in part at any time or from time to time at our option, at a par redemption price of \$25.00 per security plus accrued and unpaid interest.

#### 2047 Notes

As part of the Allied Acquisition, we assumed \$230.0 million aggregate principal amount of unsecured notes which bear interest at a rate of 6.875% and mature on April 15, 2047 (the "2047 Notes" and together with the 2018 Notes, the 2020 Notes and the October 2022 Notes, the "Unsecured Notes"). The 2047 Notes require payment of interest quarterly, and all principal is due upon maturity. These notes are redeemable in whole or in part at any time or from time to time at our option, at a par redemption price of \$25.00 per security plus accrued and unpaid interest.

As of March 31, 2016, we were in compliance in all material respects with the terms of the Convertible Unsecured Notes Indentures and the indentures governing the Unsecured Notes.

The Convertible Unsecured Notes and the Unsecured Notes are our senior unsecured obligations and rank senior in right of payment to any future indebtedness that is expressly subordinated in right of payment to the Convertible Unsecured Notes and the Unsecured Notes; equal in right of payment to our existing and future unsecured indebtedness that is not expressly subordinated; effectively junior in right of payment to any of our secured indebtedness (including existing unsecured indebtedness that we later secure) to the extent of the value of the assets securing such indebtedness; and structurally junior to all existing and future indebtedness (including trade payables) incurred by our subsidiaries, financing vehicles or similar facilities.

See Note 5 to our consolidated financial statements for the three months ended March 31, 2016 for more detail on our debt obligations.

#### CONTRACTUAL OBLIGATIONS

A summary of the maturities of our principal amounts of debt and other contractual payment obligations as of December 31, 2015 are as follows:

	Payments Due by Period											
		Less than										
(in millions)		Total	1 y	1 year		1-3 years		3-5 years		years		
Revolving Credit Facility	\$	515.0	\$		\$		\$	515.0	\$			
Revolving Funding Facility		250.0						250.0				
SMBC Funding Facility		110.0								110.0		
SBA Debentures		22.0								22.0		
February 2016 Convertible Notes		575.0		575.0								
June 2016 Convertible Notes		230.0		230.0								
2017 Convertible Notes		162.5				162.5						
2018 Convertible Notes		270.0				270.0						
2019 Convertible Notes		300.0						300.0				
2018 Notes		750.0				750.0						
2020 Notes		600.0						600.0				
October 2022 Notes		182.5								182.5		
2047 Notes		229.6								229.6		
Operating lease obligations		94.1		9.2		18.4		18.0		48.5		
	Ф	4.200.7	ф	0140	Φ.	1.200.0	Φ.	1 (02.0	ф	500 (		
	\$	4,290.7	\$	814.2	\$	1,200.9	\$	1,683.0	\$	592.6		

#### **Table of Contents**

#### OFF BALANCE SHEET ARRANGEMENTS

We have various commitments to fund investments in our portfolio, as described below.

As of March 31, 2016 and December 31, 2015, we had the following commitments to fund various revolving and delayed draw senior secured and subordinated loans, including commitments to fund which are at (or substantially at) our discretion:

	As of				
(in millions)		arch 31, 2016	December 31, 2015		
Total revolving and delayed draw loan commitments	\$	355.4	418.9		
Less: drawn commitments		(70.8)	(122.9)		
Total undrawn commitments		284.6	296.0		
Less: commitments substantially at our discretion		(6.8)	(6.0)		
Less: unavailable commitments due to borrowing base or other covenant restrictions					
Total net adjusted undrawn revolving and delayed draw loan commitments	\$	277.8	\$ 290.0		

Included within the total revolving and delayed draw loan commitments as of March 31, 2016 and December 31, 2015 were delayed draw loan commitments totaling \$137.5 million and \$148.6 million, respectively. Our commitment to fund delayed draw loans is triggered upon the satisfaction of certain pre-negotiated terms and conditions. Generally, the most significant and uncertain term requires the borrower to satisfy a specific use of proceeds covenant. The use of proceeds covenant typically requires the borrower to use the additional loans for the specific purpose of a permitted acquisition or permitted investment, for example. In addition to the use of proceeds covenant, the borrower is generally required to satisfy additional negotiated covenants (including specified leverage levels).

Also included within the total revolving and delayed draw loan commitments as of March 31, 2016 were commitments to issue up to \$45.2 million in letters of credit through a financial intermediary on behalf of certain portfolio companies. As of March 31, 2016, we had \$13.8 million in letters of credit issued and outstanding under these commitments on behalf of the portfolio companies. For all these letters of credit issued and outstanding, we would be required to make payments to third parties if the portfolio companies were to default on their related payment obligations. None of these letters of credit issued and outstanding are recorded as a liability on our balance sheet as such letters of credit are considered in the valuation of the investments in the portfolio company. Of these letters of credit, \$12.8 million expire in 2016 and \$1.0 million expire in 2017.

We also have commitments to co-invest in the SSLP for our portion of the SSLP's commitments to fund delayed draw loans to certain portfolio companies of the SSLP. See "Senior Secured Loan Program" above and Note 4 to our consolidated financial statements for the three months ended March 31, 2016 for more information.

#### **Table of Contents**

As of March 31, 2016 and December 31, 2015, we were party to subscription agreements to fund equity investments in private equity investment partnerships as follows:

		arch 31,	Dec	ember 31,
(in millions)		2016		2015
Total private equity commitments	\$	107.0	\$	107.0
Less: funded private equity commitments		(21.1)		(20.9)
Total unfunded private equity commitments		85.9		86.1
Less: private equity commitments substantially at our discretion		(84.5)		(84.6)
Total net adjusted unfunded private equity commitments	\$	1.4	\$	1.5

In the ordinary course of business, we may sell certain of our investments to third party purchasers. In particular, in connection with the sale of certain controlled portfolio company equity investments (as well as certain other sales), we have, and may continue to do so in the future, agreed to indemnify such purchasers for future liabilities arising from the investments and the related sale transaction. Such indemnification provisions have given rise to liabilities in the past and may do so in the future.

#### RECENT DEVELOPMENTS

#### **American Capital Acquisition**

On May 23, 2016, we entered into a definitive agreement to acquire American Capital in a cash and stock transaction. American Capital is an internally managed closed-end, non-diversified management investment company that has elected to be regulated as a BDC under the Investment Company Act.

While there can be no assurances as to the exact timing, or that the American Capital Acquisition will be completed at all, we expect to complete the American Capital Acquisition as early as the fourth quarter of 2016. The consummation of the American Capital Acquisition is subject to certain conditions, including, among others, American Capital stockholder approval, Ares Capital stockholder approval, required regulatory approvals (including expiration of the waiting period under the HSR Act), receipt of certain third party consents, and other customary closing conditions.

We cannot assure you that the American Capital Acquisition will be consummated as scheduled, or at all. See "Pending American Capital Acquisition" for a more detailed description of the terms of the American Capital Acquisition, "Risk Factors Risks Relating to Our Business We may fail to consummate the American Capital Acquisition" for a description of the risks associated with a failure to consummate the American Capital Acquisition and "Risk Factors Risks Relating to the American Capital Acquisition" for a description of the risks that the combined company may face if the American Capital Acquisition is consummated.

In connection with the American Capital Acquisition, we entered into an agreement with our investment adviser, dated May 23, 2016, pursuant to which our investment adviser will (i) provide \$275 million of cash consideration payable to American Capital stockholders in accordance with the terms and conditions set forth in the Merger Agreement at closing and (ii) waive, for each of the first ten calendar quarters beginning with the first full calendar quarter after the closing of the American Capital Acquisition, the lesser of (x) \$10 million of income based fees and (y) the amount of income based fees for such quarter, to the extent earned and payable by us in such quarter pursuant to and as calculated under our investment advisory and management agreement, in each case, subject to the consummation of the American Capital Acquisition.

#### **Table of Contents**

#### **Other Recent Developments**

In April 2016, we entered into an agreement to amend and restate the Revolving Credit Facility that, among other things, (a) extended the expiration of the revolving period for certain lenders electing to extend their commitments in an amount equal to \$1.195 billion from May 4, 2019 to May 4, 2020, during which period we, subject to certain conditions, may make borrowings under the Revolving Credit Facility, (b) extended the stated maturity date for certain lenders electing to extend their commitments in an amount equal to \$1.195 billion from May 4, 2020 to May 4, 2021, (c) permitted certain lenders electing not to extend their commitments in an amount equal to \$70 million to remain subject to the existing revolving period and stated maturity in respect of their non-extending commitments, and (d) modified the debt and lien provisions of the Revolving Credit Facility to, among other things, (i) expand the types of additional debt that may be secured by certain assets of ours on a *pari passu* basis with the Revolving Credit Facility, subject to certain limitations, and (ii) increase the amount of additional secured debt permitted to be incurred by us, subject to certain conditions. The size of the Revolving Credit Facility is \$1.265 billion following the amendment and restatement thereof. The Revolving Credit Facility includes an "accordion" feature that allows us, under certain circumstances, to increase the size of the facility by an amount up to \$632.5 million.

In April 2016, our board of directors authorized an extension of our stock repurchase program through February 28, 2017. Our stock repurchase program was set to expire on September 30, 2016. Under the stock repurchase program, we may repurchase up to \$100 million in the aggregate of our outstanding common stock in the open market at a price per share that meets certain thresholds below its net asset value per share, in accordance with the guidelines specified in Rule 10b-18 of the Securities Exchange Act of 1934, as amended. The timing, manner, price and amount of any share repurchases will be determined by us, in our discretion, based upon the evaluation of economic and market conditions, stock price, applicable legal and regulatory requirements and other factors. As of March 31, 2016, we had repurchased a total of 514,677 shares of our common stock in the open market under the stock repurchase program since its inception in September 2015, at an average price of \$13.92 per share, including commissions paid, leaving approximately \$92.8 million available for additional repurchases under the program.

In May 2016, in connection with the American Capital Acquisition, we suspended our stock repurchase program pending the consummation of the Merger Agreement.

In June 2016, we repaid in full the \$230 million aggregate principal amount outstanding of the June 2016 Convertible Notes upon their maturity. We used amounts available under our revolving credit facilities to repay the June 2016 Convertible Notes.

## CRITICAL ACCOUNTING POLICIES

## Basis of Presentation

The accompanying consolidated financial statements have been prepared on the accrual basis of accounting in conformity with GAAP, and include the accounts of ours and our consolidated subsidiaries. We are an investment company following accounting and reporting guidance in ASC 946. The consolidated financial statements reflect all adjustments and reclassifications that, in the opinion of management, are necessary for the fair presentation of the results of the operations and financial condition as of and for the periods presented. All significant intercompany balances and transactions have been eliminated.

Interim financial statements are prepared in accordance with GAAP for interim financial information and pursuant to the requirements for reporting on Form 10-Q and Articles 6 or 10 of Regulation S-X. In the opinion of management, all adjustments, consisting solely of normal recurring accruals considered necessary for the fair presentation of financial statements for the interim period

100

#### **Table of Contents**

presented, have been included. The current period's results of operations will not necessarily be indicative of results that ultimately may be achieved for the fiscal year ending December 31, 2016.

#### Cash and Cash Equivalents

Cash and cash equivalents include funds from time to time deposited with financial institutions and short-term, liquid investments in a money market account. Cash and cash equivalents are carried at cost which approximates fair value.

#### Concentration of Credit Risk

We place our cash and cash equivalents with financial institutions and, at times, cash held in money market accounts may exceed the Federal Deposit Insurance Corporation insured limit.

#### Investments

Investment transactions are recorded on the trade date. Realized gains or losses are measured by the difference between the net proceeds from the repayment or sale and the amortized cost basis of the investment using the specific identification method without regard to unrealized gains or losses previously recognized, and include investments charged off during the period, net of recoveries. Unrealized gains or losses primarily reflect the change in investment values, including the reversal of previously recorded unrealized gains or losses when gains or losses are realized.

Investments for which market quotations are readily available are typically valued at such market quotations. In order to validate market quotations, we look at a number of factors to determine if the quotations are representative of fair value, including the source and nature of the quotations. Debt and equity securities that are not publicly traded or whose market prices are not readily available (i.e., substantially all of our investments) are valued at fair value as determined in good faith by our board of directors, based on, among other things, the input of our investment adviser, audit committee and independent third-party valuation firms that have been engaged at the direction of our board of directors to assist in the valuation of each portfolio investment without a readily available market quotation at least once during a trailing 12-month period (with certain de minimis exceptions) and under a valuation policy and a consistently applied valuation process. The valuation process is conducted at the end of each fiscal quarter, and a minimum of 55% of our portfolio at fair value is subject to review by an independent valuation firm each quarter. In addition, our independent registered public accounting firm obtains an understanding of, and performs select procedures relating to, our investment valuation process within the context of performing the integrated audit.

As part of the valuation process, we may take into account the following types of factors, if relevant, in determining the fair value of our investments: the enterprise value of a portfolio company (the entire value of the portfolio company to a market participant, including the sum of the values of debt and equity securities used to capitalize the enterprise at a point in time), the nature and realizable value of any collateral, the portfolio company's ability to make payments and its earnings and discounted cash flow, the markets in which the portfolio company does business, a comparison of the portfolio company's securities to any similar publicly traded securities, changes in the interest rate environment and the credit markets, which may affect the price at which similar investments would trade in their principal markets and other relevant factors. When an external event such as a purchase transaction, public offering or subsequent equity sale occurs, we consider the pricing indicated by the external event to corroborate our valuation.

Because there is not a readily available market value for most of the investments in our portfolio, we value substantially all of our portfolio investments at fair value as determined in good faith by our board of directors, as described herein. Due to the inherent uncertainty of determining the fair value of investments that do not have a readily available market value, the fair value of our

#### **Table of Contents**

investments may fluctuate from period to period. Additionally, the fair value of our investments may differ significantly from the values that would have been used had a ready market existed for such investments and may differ materially from the values that we may ultimately realize. Further, such investments are generally subject to legal and other restrictions on resale or otherwise are less liquid than publicly traded securities. If we were required to liquidate a portfolio investment in a forced or liquidation sale, we could realize significantly less than the value at which we have recorded it.

In addition, changes in the market environment and other events that may occur over the life of the investments may cause the gains or losses ultimately realized on these investments to be different than the unrealized gains or losses reflected in the valuations currently assigned.

Our board of directors undertakes a multi-step valuation process each quarter, as described below:

Our quarterly valuation process begins with each portfolio company or investment being initially valued by the investment professionals responsible for the portfolio investment in conjunction with our portfolio management team.

Preliminary valuations are reviewed and discussed with our investment adviser's management and investment professionals, and then valuation recommendations are presented to our board of directors.

The audit committee of our board of directors reviews these valuations, as well as the input of third parties, including independent third-party valuation firms, who review a minimum of 55% of our portfolio at fair value.

Our board of directors discusses valuations and ultimately determines the fair value of each investment in our portfolio without a readily available market quotation in good faith based on, among other things, the input of our investment adviser, audit committee and, where applicable, independent third-party valuation firms.

See Note 8 to our consolidated financial statements for the year ended December 31, 2015 and Note 8 to our consolidated financial statements for the three months ended March 31, 2016 for more information on our valuation process.

#### Interest and Dividend Income Recognition

Interest income is recorded on an accrual basis and includes the accretion of discounts and amortization of premiums. Discounts from and premiums to par value on securities purchased are accreted/amortized into interest income over the life of the respective security using the effective yield method. The amortized cost of investments represents the original cost adjusted for the accretion of discounts and amortization of premiums, if any.

Loans are generally placed on non-accrual status when principal or interest payments are past due 30 days or more or when there is reasonable doubt that principal or interest will be collected in full. Accrued and unpaid interest is generally reversed when a loan is placed on non-accrual status. Interest payments received on non-accrual loans may be recognized as income or applied to principal depending upon management's judgment regarding collectability. Non-accrual loans are restored to accrual status when past due principal and interest is paid and, in management's judgment, are likely to remain current. We may make exceptions to this policy if the loan has sufficient collateral value and is in the process of collection.

#### Table of Contents

Dividend income on preferred equity securities is recorded as dividend income on an accrual basis to the extent that such amounts are payable by the portfolio company and are expected to be collected. Dividend income on common equity securities is recorded on the record date for private portfolio companies or on the ex-dividend date for publicly traded portfolio companies.

#### Payment-in-Kind Interest

We have loans in our portfolio that contain PIK provisions. The PIK interest, computed at the contractual rate specified in each loan agreement, is added to the principal balance of the loan and recorded as interest income. To maintain our status as a RIC, this non-cash source of income must be paid out to stockholders in the form of dividends, even though we have not yet collected the cash.

#### Capital Structuring Service Fees and Other Income

Our investment adviser seeks to provide assistance to our portfolio companies and in return we may receive fees for capital structuring services. These fees are generally only available to us as a result of our underlying investments, are normally paid at the closing of the investments, are generally non-recurring and are recognized as revenue when earned upon closing of the investment. The services that our investment adviser provides vary by investment, but generally include reviewing existing credit facilities, arranging bank financing, arranging equity financing, structuring financing from multiple lenders, structuring financing from multiple equity investors, restructuring existing loans, raising equity and debt capital, and providing general financial advice, which concludes upon closing of the investment. Any services of the above nature subsequent to the closing would generally generate a separate fee payable to us. In certain instances where we are invited to participate as a co-lender in a transaction and do not provide significant services in connection with the investment, a portion of loan fees paid to us in such situations will be deferred and amortized over the estimated life of the loan.

Other income includes fees for management and consulting services, loan guarantees, commitments, amendments and other services rendered by us to portfolio companies. Such fees are recognized as income when earned or the services are rendered.

#### Foreign Currency Translation

Our books and records are maintained in U.S. dollars. Any foreign currency amounts are translated into U.S. dollars on the following basis:

- (1) Fair value of investment securities, other assets and liabilities at the exchange rates prevailing at the end of the period.
- Purchases and sales of investment securities, income and expenses at the exchange rates prevailing on the respective dates of such transactions, income or expenses.

Results of operations based on changes in foreign exchange rates are separately disclosed in the statement of operations, if any. Foreign security and currency translations may involve certain considerations and risks not typically associated with investing in U.S. companies and U.S. government securities. These risks include, but are not limited to, currency fluctuations and revaluations and future adverse political, social and economic developments, which could cause investments in foreign markets to be less liquid and prices more volatile than those of comparable U.S. companies or U.S. government securities.

#### **Derivative Instruments**

We do not utilize hedge accounting and as such we value our derivatives at fair value with the unrealized gains or losses recorded in "net unrealized gains (losses) from foreign currency and other transactions" in our consolidated statement of operations.

#### **Table of Contents**

## **Equity Offering Expenses**

Our offering costs, excluding underwriters' fees, are charged against the proceeds from equity offerings when received.

#### **Debt Issuance Costs**

Debt issuance costs are amortized over the life of the related debt instrument using the straight line method or the effective yield method, depending on the type of debt instrument.

#### **Income Taxes**

We have elected to be treated as a RIC under the Code and operate in a manner so as to qualify for the tax treatment applicable to RICs. To qualify as a RIC, we must (among other requirements) meet certain source-of- income and asset diversification requirements and timely distribute to our stockholders at least 90% of our investment company taxable income, as defined by the Code, for each year. We (among other requirements) have made and intend to continue to make the requisite distributions to our stockholders, which will generally relieve us from U.S. federal corporate-level income taxes.

Depending on the level of taxable income earned in a tax year, we may choose to carry forward taxable income in excess of current year dividend distributions from such current year taxable income into the next tax year and pay a 4% excise tax on such income, as required. To the extent that we determine that our estimated current year taxable income will be in excess of estimated dividend distributions for the current year, we accrue excise tax, if any, on estimated excess taxable income as such taxable income is earned.

Certain of our consolidated subsidiaries are subject to U.S. federal and state corporate-level income taxes.

#### Dividends to Common Stockholders

Dividends and distributions to common stockholders are recorded on the ex-dividend date. The amount to be paid out as a dividend is determined by our board of directors each quarter and is generally based upon the earnings estimated by management. Net realized capital gains, if any, are generally distributed, although we may decide to retain such capital gains for investment.

We have adopted a dividend reinvestment plan that provides for reinvestment of any distributions we declare in cash on behalf of our stockholders, unless a stockholder elects to receive cash. As a result, if our board of directors authorizes, and we declare, a cash dividend, then our stockholders who have not "opted out" of our dividend reinvestment plan will have their cash dividends automatically reinvested in additional shares of our common stock, rather than receiving the cash dividend. We intend to use primarily newly issued shares to implement the dividend reinvestment plan (so long as we are trading at a premium to net asset value). If our shares are trading at a discount to net asset value and we are otherwise permitted under applicable law to purchase such shares, we may purchase shares in the open market in connection with our obligations under our dividend reinvestment plan. However, we reserve the right to issue new shares of our common stock in connection with our obligations under the dividend reinvestment plan even if our shares are trading below net asset value.

#### Use of Estimates in the Preparation of Financial Statements

The preparation of financial statements in conformity with GAAP requires management to make estimates and assumptions that affect the reported amounts of actual and contingent assets and liabilities at the date of the financial statements and the reported amounts of income or loss and

#### **Table of Contents**

expenses during the reporting period. Actual results could differ from those estimates. Significant estimates include the valuation of investments.

#### Recent Accounting Pronouncements

In February 2015, the Financial Accounting Standards Board (the "FASB") issued ASU No. 2015-02, Consolidation (Topic 810): Amendments to the Consolidation Analysis. The new guidance modifies the consolidation analysis for limited partnerships and similar type entities as well as variable interests in a variable interest entity, particularly those that have fee arrangements and related party relationships. Additionally, it provides a scope exception to the consolidation guidance for certain entities. The amendments in ASU No. 2015-02 are effective for annual reporting periods beginning after December 15, 2015. The Company adopted ASU No. 2015-02 as of March 31, 2016 and there was no material impact of adopting this ASU on the Company's consolidated financial statements.

In April 2015, the FASB issued ASU No. 2015-03, Interest-Imputation of Interest (Subtopic 835-30): Simplifying the Presentation of Debt Issuance Costs. The new guidance modifies the requirements for reporting debt issuance costs. Under the amendments in ASU No. 2015-03, debt issuance costs related to a recognized debt liability will no longer be recorded as a separate asset, but will be presented in the balance sheet as a direct deduction from the carrying amount of that debt liability, consistent with debt discounts. The recognition and measurement guidance for debt issuance costs are not affected by ASU No. 2015-03. In addition, in August 2015, the FASB issued ASU No. 2015-15, Interest-Imputation of Interest (Subtopic 835-30). The additional guidance reiterates that the SEC would not object to an entity deferring and presenting debt issuance costs related to a line of credit arrangement as an asset and subsequently amortizing the deferred debt issuance costs ratably over the term of the line of credit arrangement, regardless of whether there are any outstanding borrowings. ASU No. 2015-03 and ASU No. 2015-15 are required to be applied retrospectively for periods beginning after December 15, 2015. The Company adopted ASU No. 2015-03 as of March 31, 2016. Prior to ASU No. 2015-03, deferred debt issuance costs related to term debt were reported on the balance sheet as other assets and amortized as interest expense. The consolidated balance sheet as of December 31, 2015 has been adjusted to apply the change in accounting principle retrospectively. There is no effect on the statement of operations as a result of the change in accounting principle. Debt issuance costs related to term debt of \$24.5 million previously reported within other assets on the consolidated balance sheet as of December 31, 2015 have been reclassified as a direct deduction from the carrying amount of the related debt liability. ASU No. 2015-03 had no impact on the presentation or amortization of the debt issuance costs related to the Company'

In May 2015, the FASB issued ASU No. 2015-07, Fair Value Measurement (Topic 820): Disclosures for Investments in Certain Entities that Calculate Net Asset Value per Share (or Its Equivalent). The new guidance removed the requirement that investments for which net asset value is determined based on practical expedient reliance be reported utilizing the fair value hierarchy. ASU No. 2015-07 is required to be applied retrospectively for periods beginning after December 15, 2015. The Company adopted ASU No. 2015-07 as of March 31, 2016, and thereby removed any investments valued in this manner from the fair value disclosures. See Note 8 to our consolidated financial statements for the year ended December 31, 2015 and Note 8 to our consolidated financial statements for the three months ended March 31, 2016 for more information regarding the impact on the fair value disclosures.

In May 2014, the FASB issued ASU No. 2014-09, "Revenue from Contracts with Customers (Topic 606)." The guidance in this ASU supersedes the revenue recognition requirements in Topic 605, "Revenue Recognition." Under the new guidance, an entity should recognize revenue to depict the transfer of promised goods or services to customers in an amount that reflects the consideration to which the entity expects to be entitled in exchange for those goods or services. The amendments in ASU No. 2014-09 are effective for annual reporting periods beginning after December 15, 2017,

#### **Table of Contents**

including interim periods within that reporting period. In March 2016, the FASB issued ASU No. 2016-08, "Revenue from Contracts with Customers (Topic 606): Principal versus Agent Considerations", which clarifies the guidance in ASU No. 2014-09 and has the same effective date as the original standard. Earlier application is permitted only as of annual reporting periods beginning after December 15, 2016, including interim reporting periods within that reporting period. The Company is currently evaluating the impact of adopting this ASU on its consolidated financial statements.

In February 2016, the FASB issued ASU No. 2016-02, "Leases (Topic 842)." The guidance in this ASU supersedes the leasing guidance in Topic 840, "Leases." Under the new guidance, lessees are required to recognize lease assets and lease liabilities on the balance sheet for those leases previously classified as operating leases. The amendments in ASU No. 2016-02 are effective for annual reporting periods beginning after December 15, 2018, including interim periods within that reporting period, with early adoption permitted. The Company is currently evaluating the impact of adopting this ASU on its consolidated financial statements.

#### **QUANTITATIVE AND QUALITATIVE DISCLOSURES ABOUT MARKET RISK**

We are subject to financial market risks, including changes in interest rates and the valuations of our investment portfolio.

#### Interest Rate Risk

Interest rate sensitivity refers to the change in our earnings that may result from changes in the level of interest rates. Because we fund a portion of our investments with borrowings, our net investment income is affected by the difference between the rate at which we invest and the rate at which we borrow. As a result, there can be no assurance that a significant change in market interest rates will not have a material adverse effect on our net investment income.

As of March 31, 2016, 80% of the investments at fair value in our portfolio bore interest at variable rates, 10% bore interest at fixed rates, 9% were non-interest earning and 1% were on non-accrual status. Additionally, for the variable rate investments, 73% of these investments contained interest rate floors (representing 59% of total investments at fair value). Also, as of March 31, 2016, all the loans made through the SSLP contained interest rate floors. The Facilities all bear interest at variable rates with no interest rate floors, while the SBA Debentures, the Unsecured Notes and the Convertible Unsecured Notes bear interest at fixed rates.

We regularly measure our exposure to interest rate risk. We assess interest rate risk and manage our interest rate exposure on an ongoing basis by comparing our interest rate sensitive assets to our interest rate sensitive liabilities. Based on that review, we determine whether or not any hedging transactions are necessary to mitigate exposure to changes in interest rates.

While hedging activities may mitigate our exposure to adverse fluctuations in interest rates, certain hedging transactions that we may enter into in the future, such as interest rate swap agreements, may also limit our ability to participate in the benefits of lower interest rates with respect to our portfolio investments. In addition, there can be no assurance that we will be able to effectively hedge our interest rate risk.

106

## Table of Contents

Based on our March 31, 2016, balance sheet, the following table shows the annual impact on net income of base rate changes in interest rates (considering interest rate floors for variable rate instruments) assuming no changes in our investment and borrowing structure:

(in millions) Basis Point Change			 terest pense	Ir	Net ncome(1)
Up 300 basis points	\$	189.3	\$ 39.1	\$	150.2
Up 200 basis points	\$	114.8	\$ 26.0	\$	88.8
Up 100 basis points	\$	40.3	\$ 12.9	\$	27.4
Down 100 basis points	\$	11.5	\$ (6.0)	\$	17.5
Down 200 basis points	\$	11.4	\$ (6.0)	\$	17.4
Down 300 basis points	\$	11.4	\$ (6.0)	\$	17.4

(1) Excludes the impact of income based fees. See Note 3 to our consolidated financial statements for the three months ended March 31, 2016 for more information on the income based fees.

Based on our December 31, 2015, balance sheet, the following table shows the annual impact on net income of base rate changes in interest rates (considering interest rate floors for variable rate instruments) assuming no changes in our investment and borrowing structure:

(in millions) Basis Point Change	Interest Income		 terest pense	Iı	Net ncome(1)
Up 300 basis points	\$	177.0	\$ 26.6	\$	150.4
Up 200 basis points	\$	105.4	\$ 17.9	\$	87.5
Up 100 basis points	\$	33.9	\$ 9.1	\$	24.8
Down 100 basis points	\$	14.2	\$ (3.4)	\$	17.6
Down 200 basis points	\$	14.0	\$ (3.4)	\$	17.4
Down 300 basis points	\$	14.0	\$ (3.4)	\$	17.4

(1) Excludes the impact of income based fees. See Note 3 to our consolidated financial statements for the three months ended March 31, 2016 for more information on the income based fees.

107

## Table of Contents

# SENIOR SECURITIES (dollar amounts in thousands, except per unit data)

Information about our senior securities (including preferred stock, debt securities and other indebtedness) is shown in the following tables as of the end of the last ten fiscal years and as of March 31, 2016. The report of our independent registered public accounting firm, KPMG LLP, on the senior securities table as of December 31, 2015, is attached as an exhibit to the registration statement of which this prospectus and the accompanying prospectus supplement is a part. The " " indicates information that the SEC expressly does not require to be disclosed for certain types of senior securities.

Class and Year	Total Amount Outstanding Exclusive of Treasury Securities(1)		Asset Coverage Per Unit(2)		Involuntary Liquidating Preference Per Unit(3)	Average Market Value Per Unit(4)	
Revolving Credit Facility							
Fiscal 2016 (as of March 31, 2016, unaudited)	\$	1,170,000	\$	2,256	\$	N/A	
Fiscal 2015	\$	515,000	\$	2,213	\$	N/A	
Fiscal 2014	\$	170,000	\$	2,292	\$	N/A	
Fiscal 2013	\$		\$		\$	N/A	
Fiscal 2012	\$		\$		\$	N/A	
Fiscal 2011	\$	395,000	\$	2,393	\$	N/A	
Fiscal 2010	\$	146,000	\$	3,079	\$	N/A	
Fiscal 2009	\$	474,144	\$	2,294	\$	N/A	
Fiscal 2008	\$	480,486	\$	2,201	\$	N/A	
Fiscal 2007	\$	282,528	\$	2,644	\$	N/A	
Fiscal 2006	\$	193,000	\$	2,628	\$	N/A	
Revolving Funding Facility							
Fiscal 2016 (as of March 31, 2016, unaudited)	\$	118,000	\$	2,256	\$	N/A	
Fiscal 2015	\$	250,000	\$	2,213	\$	N/A	
Fiscal 2014	\$	324,000	\$	2,292	\$	N/A	
Fiscal 2013	\$	185,000	\$	2,547	\$	N/A	
Fiscal 2012	\$	300,000	\$	2,721	\$	N/A	
Fiscal 2011	\$	463,000	\$	2,393	\$	N/A	
Fiscal 2010	\$	242,050	\$	3,079	\$	N/A	
Fiscal 2009	\$	221,569	\$	2,294	\$	N/A	
Fiscal 2008	\$	114,300	\$	2,201	\$	N/A	
Fiscal 2007	\$	85,000	\$	2,644	\$	N/A	
Fiscal 2006	\$	15,000	\$	2,628	\$	N/A	
Revolving Funding II Facility		ĺ		,			
Fiscal 2009	\$		\$		\$	N/A	
SMBC Revolving Funding Facility							
Fiscal 2016 (as of March 31, 2016, unaudited)	\$	25,000	\$	2,256	\$	N/A	
Fiscal 2015	\$	110,000	\$	2,213	\$	N/A	
Fiscal 2014	\$	62,000	\$	2,292	\$	N/A	
Fiscal 2013	\$	,	\$	_,	\$	N/A	
Fiscal 2012	\$		\$		\$	N/A	
SBA Debentures	Ψ		Ψ		Ť	1.771	
Fiscal 2016 (as of March 31, 2016, unaudited)	\$	25,000	\$	2,256	\$	N/A	
Fiscal 2015	\$	22,000	\$	2,213	\$	N/A	
Debt Securitization	Ψ		Ψ	_,_13	+	1 1/11	
Fiscal 2011	\$	77,531	\$	2,393	\$	N/A	
110001 2011	Ψ	77,551	108	2,373	Ψ	17/1	
			100				

## Table of Contents

Class and Year	Total Amount Outstanding Exclusive of Treasury Securities(1)		Asset Coverage Per Unit(2)		Involuntary Liquidating Preference Per Unit(3)	Average Market Value Per Unit(4)	
Fiscal 2010	\$	155,297	\$	3,079	\$		N/A
Fiscal 2009	\$	273,752	\$	2,294	\$		N/A
Fiscal 2008	\$	314,000	\$	2,201	\$		N/A
Fiscal 2007	\$	314,000	\$	2,644	\$		N/A
Fiscal 2006	\$	274,000	\$	2,628	\$		N/A
February 2016 Convertible Notes							
Fiscal 2015	\$	575,000	\$	2,213	\$		N/A
Fiscal 2014	\$	575,000	\$	2,292	\$		N/A
Fiscal 2013	\$	575,000	\$	2,547	\$		N/A
Fiscal 2012	\$	575,000	\$	2,721	\$		N/A
Fiscal 2011	\$	575,000	\$	2,393	\$		N/A
June 2016 Convertible Notes							
Fiscal 2016 (as of March 31, 2016, unaudited)	\$	230,000	\$	2,256	\$		N/A
Fiscal 2015	\$	230,000	\$	2,213	\$		N/A
Fiscal 2014	\$	230,000	\$	2,292	\$		N/A
Fiscal 2013	\$	230,000	\$	2,547	\$		N/A
Fiscal 2012	\$	230,000	\$	2,721	\$		N/A
Fiscal 2011	\$	230,000	\$	2,393	\$		N/A
2017 Convertible Notes							
Fiscal 2016 (as of March 31, 2016, unaudited)	\$	162,500	\$	2,256	\$		N/A
Fiscal 2015	\$	162,500	\$	2,213	\$		N/A
Fiscal 2014	\$	162,500	\$	2,292	\$		N/A
Fiscal 2013	\$	162,500	\$	2,547	\$		N/A
Fiscal 2012	\$	162,500	\$	2,721	\$		N/A
2018 Convertible Notes							
Fiscal 2016 (as of March 31, 2016, unaudited)	\$	270,000	\$	2,256	\$		N/A
Fiscal 2015	\$	270,000	\$	2,213	\$		N/A
Fiscal 2014	\$	270,000	\$	2,292	\$		N/A
Fiscal 2013	\$	270,000	\$	2,547	\$		N/A
Fiscal 2012	\$	270,000	\$	2,721	\$		N/A
2019 Convertible Notes							
Fiscal 2016 (as of March 31, 2016, unaudited)	\$	300,000	\$	2,256	\$		N/A
Fiscal 2015	\$	300,000	\$	2,213	\$		N/A
Fiscal 2014	\$	300,000	\$	2,292	\$		N/A
Fiscal 2013	\$	300,000	\$	2,547	\$		N/A
<b>2011 Notes</b>							
Fiscal 2010	\$	300,584	\$	3,079	\$	\$	1,018
2012 Notes							
Fiscal 2010	\$	161,210	\$	3,079	\$	\$	1,018
2018 Notes							
Fiscal 2016 (as of March 31, 2016, unaudited)	\$	750,000	\$	2,256	\$		N/A
Fiscal 2015	\$	750,000	\$	2,213	\$		N/A
Fiscal 2014	\$	750,000	\$	2,292	\$		N/A
Fiscal 2013	\$	600,000	\$	2,547	\$		N/A
2020 Notes							
Fiscal 2016 (as of March 31, 2016, unaudited)	\$	600,000	\$	2,256	\$		N/A
Fiscal 2015	\$	600,000	\$	2,213	\$		N/A
			109				

#### **Table of Contents**

Class and Year	Total Amount Outstanding Exclusive of Treasury Securities(1)		Asset Coverage Per Unit(2)		Involuntary Liquidating Preference Per Unit(3)	Mai	Average Market Value Per Unit(4)	
Fiscal 2014	\$	400,000	\$	2,292	\$		N/A	
February 2022 Notes								
Fiscal 2014	\$	143,750	\$	2,292	\$	\$	1,024	
Fiscal 2013	\$	143,750	\$	2,547	\$	\$	1,043	
Fiscal 2012	\$	143,750	\$	2,721	\$	\$	1,035	
October 2022 Notes								
Fiscal 2016 (as of March 31, 2016, unaudited)	\$	182,500	\$	2,256	\$	\$	1,009	
Fiscal 2015	\$	182,500	\$	2,213	\$	\$	1,011	
Fiscal 2014	\$	182,500	\$	2,292	\$	\$	1,013	
Fiscal 2013	\$	182,500	\$	2,547	\$	\$	993	
Fiscal 2012	\$	182,500	\$	2,721	\$	\$	986	
2040 Notes								
Fiscal 2014	\$	200,000	\$	2,292	\$	\$	1,040	
Fiscal 2013	\$	200,000	\$	2,547	\$	\$	1,038	
Fiscal 2012	\$	200,000	\$	2,721	\$	\$	1,041	
Fiscal 2011	\$	200,000	\$	2,393	\$	\$	984	
Fiscal 2010	\$	200,000	\$	3,079	\$	\$	952	
<b>2047 Notes</b>								
Fiscal 2016 (as of March 31, 2016, unaudited)	\$	229,557	\$	2,256	\$	\$	1,006	
Fiscal 2015	\$	229,557	\$	2,213	\$	\$	1,011	
Fiscal 2014	\$	229,557	\$	2,292	\$	\$	985	
Fiscal 2013	\$	230,000	\$	2,547	\$	\$	972	
Fiscal 2012	\$	230,000	\$	2,721	\$	\$	978	
Fiscal 2011	\$	230,000	\$	2,393	\$	\$	917	
Fiscal 2010	\$	230,000	\$	3,079	\$	\$	847	

- (1) Total amount of each class of senior securities outstanding at principal value at the end of the period presented.
- The asset coverage ratio for a class of senior securities representing indebtedness is calculated as our consolidated total assets, less all liabilities and indebtedness not represented by senior securities, divided by total senior securities representing indebtedness. This asset coverage ratio is multiplied by \$1,000 to determine the "Asset Coverage Per Unit" (including for the February 2022 Notes, the October 2022 Notes, the 2040 Notes and the 2047 Notes, which were issued in \$25 increments). Certain prior year amounts have been reclassified to conform to the 2016 presentation. In particular, unamortized debt issuance costs were previously included in other assets and were reclassified to long-term debt as a result of the adoption of Accounting Standards Update ASU 2015-03, Interest-Imputation of Interest (Topic 835): Simplifying the Presentation of Debt Issuance Costs during the first quarter of 2016.
- (3)

  The amount to which such class of senior security would be entitled upon our involuntary liquidation in preference to any security junior to it.
- Not applicable, except for with respect to the 2011 Notes, the 2012 Notes, the February 2022 Notes, the October 2022 Notes, the 2040 Notes and the 2047 Notes, as other senior securities are not registered for public trading on a stock exchange. The average market value per unit for each of the 2011 Notes, the 2012 Notes, the February 2022 Notes, the October 2022 Notes, the 2040 Notes and the 2047 Notes is based on the average daily prices of such notes and is expressed per \$1,000 of indebtedness (including for the February 2022 Notes, the October 2022 Notes, the 2040 Notes and the 2047 Notes, which were issued in \$25 increments).

#### Table of Contents

#### **BUSINESS**

#### **Ares Capital**

Ares Capital, a Maryland corporation, is a specialty finance company that is a closed-end, non-diversified management investment company. We have elected to be regulated as a BDC under the Investment Company Act. We were founded on April 16, 2004, were initially funded on June 23, 2004 and completed our initial public offering on October 8, 2004. We are one of the largest BDCs with approximately \$9.4 billion of total assets as of March 31, 2016.

We are externally managed by our investment adviser, Ares Capital Management, a subsidiary of Ares Management, a publicly traded, leading global alternative asset manager. Our administrator, Ares Operations, a subsidiary of Ares Management, provides certain administrative and other services necessary for us to operate.

Our investment objective is to generate both current income and capital appreciation through debt and equity investments. We invest primarily in U.S. middle-market companies, where we believe the supply of primary capital is limited and the investment opportunities are most attractive. However, we may from time to time invest in larger or smaller (in particular, for investments in early-stage and/or venture capital-backed) companies. We generally use the term "middle-market" to refer to companies with annual EBITDA between \$10 million and \$250 million. As used herein, EBITDA represents net income before net interest expense, income tax expense, depreciation and amortization.

We invest primarily in first lien senior secured loans (including "unitranche" loans, which are loans that combine both senior and mezzanine debt, generally in a first lien position), second lien senior secured loans and mezzanine debt, which in some cases includes an equity component. First and second lien senior secured loans generally are senior debt instruments that rank ahead of subordinated debt of a given portfolio company. Mezzanine debt is subordinated to senior loans and is generally unsecured. Our investments in corporate borrowers generally range between \$30 million and \$500 million each, investments in project finance/power generation projects generally range between \$10 million and \$200 million each and investments in early-stage and/or venture capital-backed companies generally range between \$1 million and \$25 million each. However, the investment sizes may be more or less than these ranges and may vary based on, among other things, our capital availability, the composition of our portfolio and general micro- and macro-economic factors.

To a lesser extent, we also make preferred and/or common equity investments, which have generally been non-control equity investments of less than \$20 million (usually in conjunction with a concurrent debt investment). However, we may increase the size or change the nature of these investments.

The proportion of these types of investments will change over time given our views on, among other things, the economic and credit environment in which we are operating. In connection with our investing activities, we may make commitments with respect to indebtedness or securities of a potential portfolio company substantially in excess of our final investment. In such situations, while we may initially agree to fund up to a certain dollar amount of an investment, we may subsequently syndicate or sell a portion of such amount (including, without limitation, to vehicles managed by our portfolio company, IHAM), such that we are left with a smaller investment than what was reflected in our original commitment. In addition to originating investments, we may also acquire investments in the secondary market (including purchases of a portfolio of investments).

The first and second lien senior secured loans in which we invest generally have stated terms of three to 10 years and the mezzanine debt investments in which we invest generally have stated terms of up to 10 years, but the expected average life of such first and second lien loans and mezzanine debt is generally between three and seven years. However, we may invest in loans and securities with any maturity or duration. The instruments in which we invest typically are not rated by any rating agency,

#### **Table of Contents**

but we believe that if such instruments were rated, they would be below investment grade (rated lower than "Baa3" by Moody's Investors Service, lower than "BBB" by Fitch Ratings or lower than "BBB" by Standard & Poor's Ratings Services), which, under the guidelines established by these entities, is an indication of having predominantly speculative characteristics with respect to the issuer's capacity to pay interest and repay principal. Bonds that are rated below investment grade are sometimes referred to as "high yield bonds" or "junk bonds." We may invest without limit in debt or other securities of any rating, as well as debt or other securities that have not been rated by any nationally recognized statistical rating organization.

We believe that our investment adviser, Ares Capital Management, is able to leverage the current investment platform, resources and existing relationships of Ares Management with financial sponsors, financial institutions, hedge funds and other investment firms to provide us with attractive investment opportunities. In addition to deal flow, the Ares investment platform assists our investment adviser in analyzing, structuring and monitoring investments. Ares has been in existence for over 15 years and its partners have an average of over 24 years of experience in leveraged finance, private equity, distressed debt, commercial real estate finance, investment banking and capital markets. We have access to Ares' investment professionals and administrative professionals, who provide assistance in accounting, finance, legal, compliance, operations, information technology and investor relations. As of March 31, 2016, Ares had approximately 340 investment professionals and approximately 525 administrative professionals.

#### Ares Management, L.P.

Ares is a publicly traded, leading global alternative asset manager. As of March 31, 2016, Ares had approximately 870 employees in over 15 principal and originating offices across the United States, Europe and Asia. Since its inception in 1997, Ares has adhered to a disciplined investment philosophy that focuses on delivering strong risk-adjusted investment returns throughout market cycles. Ares believes each of its three distinct but complementary investment groups in Credit, Private Equity and Real Estate is a market leader based on investment performance. Ares was built upon the fundamental principle that each group benefits from being part of the greater whole.

## **Ares Capital Management LLC**

Ares Capital Management, our investment adviser, is served by an origination, investment and portfolio management team of approximately 80 U.S.-based investment professionals as of March 31, 2016 and led by certain partners of the Ares Credit Group: Michael Arougheti, Kipp deVeer, Mitchell Goldstein and Michael Smith. Ares Capital Management leverages off of Ares' investment platform and benefits from the significant capital markets, trading and research expertise of Ares' investment professionals. Ares Capital Management's investment committee has 12 members comprised of certain of the U.S.-based partners of the Ares Credit Group and certain partners in the Ares Private Equity Group.

#### MARKET OPPORTUNITY

We believe that current market conditions present attractive opportunities for us to invest in middle-market companies, specifically:

We believe that many commercial and investment banks have, in recent years, de-emphasized their service and product offerings to middle-market businesses in favor of lending to large corporate clients and managing capital markets transactions. In addition, these lenders may be constrained in their ability to underwrite and hold bank loans and high yield securities for middle-market issuers as they seek to meet existing and future regulatory capital requirements. These factors may result in opportunities for alternative

#### Table of Contents

funding sources to middle-market companies and therefore more new-issue market opportunities for us.

We believe that the disruption and volatility in the credit markets between 2008 and 2009 reduced capital available to certain specialty finance companies and other capital providers, causing a reduction in competition. While market conditions have largely recovered from the events of 2008 and 2009, there have been continuing periods of volatility, some lasting longer than others. These market conditions may continue to create opportunities to achieve attractive risk-adjusted returns.

We believe that there is a lack of market participants that are willing to hold meaningful amounts of certain middle-market loans. As a result, we believe our ability to minimize syndication risk for a company seeking financing by being able to hold our loans without having to syndicate them is a competitive advantage.

We believe that middle-market companies have faced difficulty in raising debt through the capital markets. This approach to financing may become more difficult to the extent institutional investors seek to invest in larger, more liquid offerings, leaving less competition and fewer financing alternatives for middle-market companies.

We believe there is a large pool of un-invested private equity capital for middle-market businesses. We expect private equity firms will seek to leverage their investments by combining equity capital with senior secured loans and mezzanine debt from other sources such as us.

#### **COMPETITIVE ADVANTAGES**

We believe that we have the following competitive advantages over other capital providers to middle-market companies:

#### The Ares Platform

Ares operates three distinct but complementary investment groups, including the Ares Credit Group, the Ares Private Equity Group and the Ares Real Estate Group. We believe Ares' current investment platform provides a competitive advantage in terms of access to origination and marketing activities and diligence for us. In particular, we believe that the Ares platform provides us with an advantage through its deal flow generation and investment evaluation process. Ares' asset management platform also provides additional market information, company knowledge and industry insight that benefit our investment and due diligence process. Ares' professionals maintain extensive financial sponsor and intermediary relationships, which provide valuable insight and access to transactions and information.

#### **Seasoned Management Team**

The investment professionals in the Ares Credit Group and members of our investment adviser's investment committee also have significant experience investing across market cycles. This experience also provides us with a competitive advantage in identifying, originating, investing in and managing a portfolio of investments in middle-market companies.

### **Broad Origination Strategy**

We focus on self-originating most of our investments by pursuing a broad array of investment opportunities in middle-market companies, venture capital backed businesses and power generation projects across multiple channels. We also leverage off of the extensive relationships of the broader Ares platform, including relationships with the portfolio companies in the IHAM Vehicles, to identify

#### **Table of Contents**

investment opportunities. We believe that this allows for asset selectivity and that there is a significant relationship between proprietary deal origination and credit performance. We believe that our focus on generating proprietary deal flow and lead investing also gives us greater control over capital structure, deal terms, pricing and documentation and enables us to actively manage our portfolio investments. Moreover, by leading the investment process, we are often able to secure controlling positions in credit tranches, thereby providing additional control in investment outcomes. We also have originated substantial proprietary deal flow from middle-market intermediaries, which often allows us to act as the sole or principal source of institutional capital to the borrower.

#### Scale and Flexible Transaction Structuring

We believe that being one of the largest BDCs makes us a more desirable and flexible capital provider, especially in competitive markets. We are flexible with the types of investments we make and the terms associated with those investments. We believe this approach and experience enables our investment adviser to identify attractive investment opportunities throughout economic cycles and across a company's capital structure so we can make investments consistent with our stated investment objective and preserve principal while seeking appropriate risk adjusted returns. In addition, we have the flexibility to provide "one stop" financing with the ability to invest capital across the balance sheet and syndicate and hold larger investments than many of our competitors. We believe that the ability to underwrite, syndicate and hold larger investments benefits our stockholders by (a) potentially increasing net income and earnings through syndication, (b) increasing originated deal flow flexibility, (c) broadening market relationships and deal flow, (d) allowing us to optimize our portfolio composition and (e) allowing us to provide capital to a broader spectrum of middle-market companies, which we believe currently have limited access to capital from traditional lending sources. In addition, we believe that the ability to provide capital at every level of the balance sheet provides a strong value proposition to middle-market borrowers and our senior debt capabilities provide superior deal origination and relative value analysis capabilities compared to traditional "mezzanine only" lenders.

#### **Experience with and Focus on Middle-Market Companies**

Ares has historically focused on investments in middle-market companies and we benefit from this experience. In sourcing and analyzing deals, our investment adviser benefits from Ares' extensive network of relationships focused on middle-market companies, including management teams, members of the investment banking community, private equity groups and other investment firms with whom Ares has had long-term relationships. We believe this network enables us to identify well-positioned prospective portfolio company investments. The Ares Credit Group works closely with Ares' other investment professionals. As of March 31, 2016, Ares oversaw a portfolio of investments in approximately 1,000 companies, approximately 495 structured assets and approximately 155 properties across over 50 industries, which provides access to an extensive network of relationships and insights into industry trends and the state of the capital markets.

#### **Disciplined Investment Philosophy**

In making its investment decisions, our investment adviser has adopted Ares' long-standing, consistent, credit-based investment approach that was developed over 15 years ago by its founders. Specifically, our investment adviser's investment philosophy, portfolio construction and portfolio management involve an assessment of the overall macroeconomic environment and financial markets and company-specific research and analysis. Its investment approach emphasizes capital preservation, low volatility and minimization of downside risk. In addition to engaging in extensive due diligence from the perspective of a long-term investor, our investment adviser's approach seeks to reduce risk in investments by focusing on:

businesses with strong franchises and sustainable competitive advantages;

#### Table of Contents

industries with positive long-term dynamics;

businesses and industries with cash flows that are dependable and predictable;

management teams with demonstrated track records and appropriate economic incentives;

rates of return commensurate with the perceived risks;

securities or investments that are structured with appropriate terms and covenants; and

businesses backed by experienced private equity sponsors.

#### **Extensive Industry Focus**

We seek to concentrate our investing activities in industries with a history of predictable and dependable cash flows and in which the Ares investment professionals have had extensive investment experience. Ares investment professionals have developed long-term relationships with management teams and management consultants in over 50 industries, and have accumulated substantial information and identified potential trends within these industries. In turn, we benefit from these relationships, information and identification of potential trends in making investments.

#### OPERATING AND REGULATORY STRUCTURE

Our investment activities are managed by our investment adviser, Ares Capital Management, which is a subsidiary of Ares, and supervised by our board of directors, a majority of whom are independent of Ares and its affiliates. Ares Capital Management is registered under the Advisers Act. Under our investment advisory and management agreement, we have agreed to pay Ares Capital Management base management fees, income based fees and capital gains incentive fees. See "Management Investment Advisory and Management Agreement." Ares Operations provides us with certain administrative and other services necessary for us to operate pursuant to our administration agreement. See "Management Administration Agreement."

As a BDC, we are required to comply with certain regulatory requirements. For example, we are not generally permitted to invest in any portfolio company in which a fund managed by Ares or any of its downstream affiliates (other than us and our downstream affiliates) currently has an investment. However, we may co-invest with funds managed by Ares or any of its downstream affiliates, subject to compliance with existing regulatory guidance, applicable regulations and our allocation procedures. Certain types of co-investment transactions would only be permitted pursuant to an exemptive order from the SEC, for which we have applied. Any such order will be subject to certain terms and conditions. Further there is no assurance that this application for exemptive relief will be granted by the SEC.

Also, while we may borrow funds to make investments, our ability to use debt is limited in certain significant aspects. In particular, BDCs must have at least 200% asset coverage calculated pursuant to the Investment Company Act (i.e., we are permitted to borrow one dollar for every dollar we have in assets less all liabilities and indebtedness not represented by senior securities issued by us) in order to issue senior securities, which requires us to finance our investments with at least as much equity as senior securities in the aggregate. Certain of our credit facilities also require that we maintain asset coverage of at least 200%.

In addition, as a consequence of us being a RIC under the Code for U.S. federal income tax purposes, our asset growth is dependent on our ability to raise equity capital through the issuance of common stock. RICs generally must distribute substantially all of their investment company taxable income (as defined under the Code) to stockholders as dividends in order to preserve their status as a RIC and not to be subject to additional U.S. federal corporate-level taxes. This requirement, in turn,

#### **Table of Contents**

generally prevents us from using our earnings to support our operations, including making new investments.

#### **INVESTMENTS**

#### **Ares Capital Corporation Portfolio**

We have built an investment portfolio of primarily first and second lien senior secured loans, mezzanine debt and, to a lesser extent, equity investments in private middle-market companies. Our portfolio is well diversified by industry sector and its concentration to any single issuer is limited.

Our debt investments in corporate borrowers generally range between \$30 million and \$500 million each, investments in project finance/power generation projects generally range between \$10 million and \$200 million each and investments in early-stage and/or venture capital-backed companies generally range between \$1 million and \$25 million each. However, the sizes of our investments may be more or less than these ranges and may vary based on, among other things, our capital availability, the composition of our portfolio and general micro- and macro-economic factors.

Our preferred and/or common equity investments have generally been non-control equity investments of less than \$20 million (usually in conjunction with a concurrent debt investment). However, we may increase the size or change the nature of these investments.

In addition, the proportion of these types of investments will change over time given our views on, among other things, the economic and credit environment in which we are operating. In connection with our investing activities, we may make commitments with respect to indebtedness or securities of a potential portfolio company substantially in excess of our expected final hold size. In such situations, while we may initially agree to fund up to a certain dollar amount of an investment, we may subsequently syndicate a portion of such amount such that we are left with a smaller investment than what was reflected in our original commitment. We may also syndicate a "first out" loan to an investor and retain a "last out" loan, in which case the "first out" loan will generally receive priority with respect to payments of principal, interest and any other amounts due thereunder. In addition to originating investments, we may also acquire investments in the secondary market (including purchases of a portfolio of investments).

We make senior secured loans primarily in the form of first lien loans (including unitranche loans) and second lien loans. Our senior secured loans generally have terms of three to 10 years. In connection with our senior secured loans we generally receive a security interest in certain of the assets of the borrower and consequently such assets serve as collateral in support of the repayment of such senior secured loans. Senior secured loans are generally exposed to the least amount of credit risk because they typically hold a senior position with respect to scheduled interest and principal payments and security interests in assets of the borrower. However, unlike mezzanine debt, senior secured loans typically do not receive any stock, warrants to purchase stock or other yield enhancements. Senior secured loans may include both revolving lines of credit and term loans.

Structurally, mezzanine debt usually ranks subordinate in priority of payment to senior secured loans and is often unsecured. However, mezzanine debt ranks senior to preferred and common equity in a borrower's capital structure. Mezzanine debt investments generally offer lenders fixed returns in the form of interest payments and will often provide lenders an opportunity to participate in the capital appreciation of a borrower, if any, through an equity interest. This equity interest typically takes the form of an equity co-investment and/or warrants. Due to its higher risk profile and often less restrictive covenants as compared to senior secured loans, mezzanine debt generally bears a higher stated interest rate than senior secured loans. The equity co-investment and warrants (if any) associated with a mezzanine debt investment typically allow lenders to receive repayment of their principal on an agreed amortization schedule while retaining their equity interest in the borrower. Equity issued in connection

#### **Table of Contents**

with mezzanine debt also may include a "put" feature, which permits the holder to sell its equity interest back to the borrower at a price determined through an agreed formula.

In making an equity investment, in addition to considering the factors discussed under " Investment Selection" below, we also consider the anticipated timing of a liquidity event, such as a public offering, sale of the company or redemption of our equity securities.

While our primary focus is to generate current income and capital appreciation through investments in first and second lien senior secured loans and mezzanine debt and, to a lesser extent, equity securities of eligible portfolio companies, we also may invest up to 30% of our portfolio in non-qualifying assets, as permitted by the Investment Company Act. See "Regulation" below. Specifically, as part of this 30% basket, we may invest in entities that are not considered "eligible portfolio companies" (as defined in the Investment Company Act), including companies located outside of the United States, entities that are operating pursuant to certain exceptions under the Investment Company Act, and publicly traded entities whose public equity market capitalization exceeds the levels provided for under the Investment Company Act.

In the first quarter of 2011, the Staff informally communicated to certain BDCs the Staff's belief that certain entities, which would be classified as an "investment company" under the Investment Company Act but for the exception from the definition of "investment company" set forth in Rule 3a-7 promulgated under the Investment Company Act, could not be treated as eligible portfolio companies (as defined in Section 2(a)(46) under the Investment Company Act) (i.e., not eligible to be included in a BDC's 70% "qualifying assets" basket). Subsequently, in August 2011 the SEC issued the Concept Release which stated that "[a]s a general matter, the Commission presently does not believe that Rule 3a-7 issuers are the type of small, developing and financially troubled businesses in which the U.S. Congress intended BDCs primarily to invest" and requested comment on whether or not a 3a-7 issuer should be considered an "eligible portfolio company." We provided a comment letter in respect of the Concept Release and continue to believe that the language of Section 2(a)(46) of the Investment Company Act permits a BDC to treat as "eligible portfolio companies" entities that rely on the 3a-7 exception. However, given the current uncertainty in this area (including the language in the Concept Release) and subsequent discussions with the Staff, we have, solely for purposes of calculating the composition of our portfolio pursuant to Section 55(a) of the Investment Company Act, identified such entities, which include the SDLP and the SSLP, as "non-qualifying assets" should the Staff ultimately disagree with our position.

### **Co-Investment Programs**

## Senior Direct Lending Program

In December 2015, we established a co-investment program with Varagon to make certain first lien senior secured loans, including certain stretch senior and unitranche loans, to U.S. middle-market companies. Varagon was formed in 2013 as a lending platform by American International Group, Inc. (NYSE:AIG) and other partners. The co-investment program is called the SDLP. It is expected that the SDLP will commit and hold individual loans of up to \$300 million. We may directly co-invest with the SDLP to accommodate larger transactions. We will provide capital to the SDLP in the form of the SDLP Certificates, and Varagon and its clients will provide capital to the SDLP in the form of senior notes, intermediate funding notes and SDLP Certificates. It is expected that we and Varagon will own 87.5% and 12.5%, respectively, of any outstanding SDLP Certificates.

As of March 31, 2016, we and Varagon had agreed to make capital available to the SDLP of \$2.9 billion in the aggregate, of which no amounts were funded. The SDLP will be capitalized as transactions are completed. All portfolio decisions and generally all other decisions in respect of the SDLP must be approved by an investment committee of the SDLP consisting of representatives of ours and Varagon (with approval from a representative of each required). As of March 31, 2016, we had

#### **Table of Contents**

agreed to make available to the SDLP (subject to the approval of the investment committee of the SDLP as described above) approximately \$591 million, of which no amounts were committed or funded. The SDLP Certificates will pay a coupon of LIBOR plus a stated spread and also entitle the holders thereof to receive a portion of the excess cash flow from the loan portfolio, which may result in a return to the holders of the SDLP Certificates that is greater than the stated coupon. The SDLP Certificates are junior in right of payment to the senior notes and intermediate funding notes.

#### Senior Secured Loan Program

We and GE have co-invested in first lien senior secured loans of middle market companies through the SSLP. The SSLP has been capitalized as transactions are completed. All portfolio decisions and generally all other decisions in respect of the SSLP must be approved by an investment committee of the SSLP consisting of representatives of ours and GE (with approval from a representative of each required). We have provided capital to the SSLP in the form the SSLP Certificates.

In August 2015, GE completed the sale of its U.S. Sponsor Finance business, through which GE had participated with us in the SSLP, to CPPIB. This sale excluded GE's interest in the SSLP, and we and GE continue to operate the SSLP. We and GE no longer have an obligation to present senior secured lending investment opportunities to the SSLP and since June 30, 2015, the SSLP has not made any investments related to new portfolio companies; however, we and GE may provide capital to support the SSLP's funding of existing commitments (see below) and other amounts to its portfolio companies. On August 24, 2015, we were advised that GECC, as the holder of the Senior Notes, directed State Street Bank and Trust Company, as trustee of the Senior Notes and the SSLP Certificates, pursuant to the terms of the indenture governing the Senior Notes and the SSLP Certificates, to apply all principal proceeds received by the SSLP from its investments to the repayment of the outstanding principal amount of the Senior Notes until paid in full (prior to the distribution of any such principal proceeds to the holders of the SSLP Certificates, which includes us), GECC had previously elected to waive its right to receive priority repayments on the Senior Notes from principal proceeds in most circumstances. Prior to closing the sale to CPPIB, GE had announced its intention to provide us and CPPIB the opportunity to work together on the SSLP on a go-forward basis. GECC has also stated that if a mutual agreement between us and CPPIB to partner on the SSLP is not reached, it intends to retain its interest in the SSLP and the SSLP would be wound down in an orderly manner. We have been in dialogue with GE and CPPIB to determine if there is an opportunity to work together; however, to date there has been no agreement in respect of the SSLP as a result of these discussions and there can be no assurance that such discussions will continue or any such agreement will be reached. In addition to discussions with CPPIB and GECC, we are also exploring other options with respect to the SSLP's portfolio, although there can be no assurance that we will pursue any of them.

As of March 31, 2016, we and GE had funded approximately \$7.6 billion in aggregate principal amount to the SSLP. As discussed above, we anticipate that no new investments will be made by the SSLP and that we and GE will only provide additional capital to support the SSLP's funding of existing commitments and other amounts to its portfolio companies. As of March 31, 2016, the SSLP had commitments to fund delayed draw loans to certain of its portfolio companies of \$145.4 million, which had been approved by the investment committee of the SSLP as described above. As of March 31, 2016, we had funded approximately \$2.0 billion in aggregate principal amount to the SSLP. Additionally, as of March 31, 2016, we had commitments to co-invest in the SSLP for our portion of the SSLP's commitments to fund delayed draw loans to portfolio companies of up to \$23.6 million. As of March 31, 2016, the fair value of the SSLP Certificates held by us was \$1.9 billion at fair value (including unrealized depreciation of \$48.7 million), which represented approximately 21% of our total portfolio at fair value. As of March 31, 2016, the SSLP had 38 different underlying borrowers. For

#### **Table of Contents**

more information on the SSLP, see "Management's Discussion and Analysis of Financial Condition and Results of Operations Portfolio and Investment Activity Senior Secured Loan Program."

#### Ivy Hill Asset Management, L.P.

As of March 31, 2016, our portfolio company, IHAM, an SEC registered investment adviser, managed 16 vehicles and served as the sub-manager/sub-servicer for three other vehicles. As of March 31, 2016, IHAM had assets under management of approximately \$3.6 billion. As of March 31, 2016, the amortized cost and fair value of our investment in IHAM was \$171.0 million and \$232.9 million, respectively. In connection with IHAM's registration as a registered investment adviser, on March 30, 2012, we received exemptive relief from the SEC allowing us to, subject to certain conditions, own directly or indirectly up to 100% of IHAM's outstanding equity interests and make additional investments in IHAM. From time to time, IHAM or certain IHAM Vehicles may purchase investments from us or sell investments to us, in each case for a price equal to the fair market value of such investments determined at the time of such transactions. See Note 4 to our consolidated financial statements for the three months ended March 31, 2016 and for the year ended December 31, 2015 for more information about IHAM.

## **Industry Composition**

We generally seek to invest in companies in the industries in which Ares' investment professionals have direct expertise. The following is a representative list of the industries in which we have invested:

Aerospace and Defense
Automotive Services
Business Services
Consumer Products
Containers and Packaging
Education
Environmental Services
Financial Services
Food and Beverage
Healthcare Services
Investment Funds and Vehicles
Manufacturing

C	Dil and Gas
C	Other Services
P	Power Generation
R	Restaurant and Food Services
R	Retail
Т	Celecommunications
However, we	e may invest in other industries if we are presented with attractive opportunities.

## **Table of Contents**

The industrial and geographic compositions of the Company's portfolio at fair value as of March 31, 2016 and December 31, 2015 were as follows:

	As of		
Industry	March 31, 2016	December 31, 2015	
Investment Funds and Vehicles(1)	21.2%	21.2%	
Healthcare Services	14.7	14.6	
Other Services	9.2	9.0	
Consumer Products	7.7	7.7	
Power Generation	6.6	6.3	
Business Services	6.2	5.3	
Manufacturing	5.8	6.0	
Financial Services	4.3	4.6	
Education	3.8	4.6	
Restaurants and Food Services	3.6	3.5	
Oil and Gas	3.0	2.9	
Containers and Packaging	2.8	2.8	
Food and Beverage	2.4	2.5	
Automotive Services	2.4	2.3	
Commercial Real Estate Finance	1.1	1.1	
Other	5.2	5.6	
Total	100.0%	100.0%	

(1) Includes the Company's investment in the SSLP, which had made first lien senior secured loans to 38 and 41 different borrowers as of March 31, 2016 and December 31, 2015, respectively. The portfolio companies in the SSLP are in industries similar to the companies in the Company's portfolio.

	As of				
	March 31,	December 31,			
Geographic Region	2016	2015			
West(1)	38.1%	37.9%			
Midwest	24.0	23.8			
Southeast	20.5	20.3			
Mid Atlantic	13.1	13.7			
Northeast	2.4	2.3			
International	1.9	2.0			
Total	100.0%	100.0%			

(1)

Includes the Company's investment in the SSLP, which represented 20.8% and 20.8% of the total investment portfolio at fair value as of March 31, 2016 and December 31, 2015, respectively.

As of March 31, 2016, 1.3% of total investments at amortized cost (or 0.6% of total investments at fair value) were on non-accrual status. As of December 31, 2015, 2.6% of total investments at amortized cost (or 1.7% of total investments at fair value) were on non-accrual

status.

Since our IPO on October 8, 2004 through March 31, 2016, our exited investments resulted in an aggregate cash flow realized internal rate of return to us of approximately 13% (based on original cash invested, net of syndications, of approximately \$12.5 billion and total proceeds from such exited

120

#### Table of Contents

investments of approximately \$15.3 billion). Approximately 69% of these exited investments resulted in an aggregate cash flow realized internal rate of return to us of 10% or greater.

The aggregate cash flow realized internal rate of return, original cash invested, net of syndications, and total proceeds, in each case from exited investments, are listed below from our initial public offering on October 8, 2004 through the end of each period shown below.

# Exited Investments IPO through

(dollar amounts	March 31J	)ecer	mber 3 <b>I</b>	),ece	mber 31	lece	mber <b>B</b>	le,ce	mber <b>B</b>	<b>l</b> e,ce	ember <b>B</b>	le,ce	ember <b>B</b>	le,ce	ember <b>D</b>	e,ce	mber <b>D</b> e	<b>1</b> çeı	nbeÐí	<b>Be</b> er	nbeÐ	<b>B</b> tei	mbeDo	3de,n	nber 31,
in millions)	2016	2	2015	2	2014		2013		2012		2011		2010		2009		2008	2	2007	2	006	2	2005	2	004
Realized internal																									
rate of return(1)	139	6	13%	'o	139	6	139	6	139	6	149	6	159	6	14%	,	19%	6	219	6	269	%	419	%	17%
Original cash																									
invested, net of																									
syndications	\$ 12,457	\$	12,170	\$	9,883	\$	7,717	\$	6,817	\$	4,638	\$	2,696	\$	1,220	\$	923	\$	684	\$	424	\$	119	\$	28
Total proceeds	\$ 15,273	\$	14,903	\$	12,121	\$	9,445	\$	8,264	\$	5,627	\$	3,256	\$	1,405	\$	1,104	\$	818	\$	511	\$	140	\$	32
=																									

Internal rate of return is the discount rate that makes the net present value of all cash flows related to a particular investment equal to zero. Internal rate of return is gross of expenses related to investments as these expenses are not allocable to specific investments. Investments are considered to be exited when the original investment objective has been achieved through the receipt of cash and/or non-cash consideration upon the repayment of a debt investment or sale of an investment or through the determination that no further consideration was collectible and, thus, a loss may have been realized.

Additionally, since our IPO on October 8, 2004 through March 31, 2016, our realized gains have exceeded our realized losses by approximately \$506 million (excluding a one-time gain on the acquisition of Allied Capital and realized gains/losses from the extinguishment of debt and other assets). For this same time period, our average annualized net realized gain rate was approximately 1.1% (excluding a one-time gain on the acquisition of Allied Capital and realized gains/losses from the extinguishment of debt and other assets). Net realized gain/loss rates for a particular period are the amount of net realized gains/losses during such period divided by the average quarterly investments at amortized cost in such period.

Information included herein regarding internal rates of return, realized gains and losses and annualized net realized gain rates are historical results relating to our past performance and are not necessarily indicative of future results, the achievement of which cannot be assured.

#### INVESTMENT SELECTION

Ares' investment philosophy was developed over 15 years ago and has remained consistent and relevant throughout a number of economic cycles. We are managed using a similar investment philosophy used by the investment professionals of Ares in respect of its other investment funds.

This investment philosophy involves, among other things:

an assessment of the overall macroeconomic environment and financial markets and how such assessment may impact industry and asset selection;

company-specific research and analysis; and

with respect to each individual company, an emphasis on capital preservation, low volatility and minimization of downside risk.

The foundation of Ares' investment philosophy is intensive credit investment analysis, a portfolio management discipline based on both market technicals and fundamental value-oriented research, and diversification strategy. We follow a rigorous investment process based on:

a comprehensive analysis of issuer creditworthiness, including a quantitative and qualitative assessment of the issuer's business;

an evaluation of management and its economic incentives;

an analysis of business strategy and industry trends; and

an in-depth examination of capital structure, financial results and projections.

121

#### Table of Contents

We seek to identify those companies exhibiting superior fundamental risk-reward profiles and strong defensible business franchises while focusing on the relative value of the investment across the industry as well as for the specific company.

#### **Intensive Due Diligence**

The process through which an investment decision is made involves extensive research into the target company, its industry, its growth prospects and its ability to withstand adverse conditions. If the senior investment professional responsible for the potential transaction determines that an investment opportunity should be pursued, we will engage in an intensive due diligence process. Approximately 30-40% of the investments initially reviewed by us proceed to this phase. Though each transaction will involve a somewhat different approach, the regular due diligence steps generally undertaken include:

meeting with the target company's management team to get a detailed review of the business, and to probe for potential weaknesses in business prospects;

checking management's backgrounds and references;

performing a detailed review of historical financial performance, including performance through various economic cycles, and the quality of earnings;

reviewing both short and long term projections of the business, and sensitizing them for both upside and downside risk;

visiting headquarters and company operations and meeting with top and middle-level executives;

contacting customers and vendors to assess both business prospects and standard practices;

conducting a competitive analysis, and comparing the issuer to its main competitors on an operating, financial, market share and valuation basis:

researching the industry for historic growth trends and future prospects as well as to identify future exit alternatives (including available Wall Street research, industry association literature and general news);

assessing asset value and the ability of physical infrastructure and information systems to handle anticipated growth; and

investigating legal risks and financial and accounting systems.

#### **Selective Investment Process**

After an investment has been identified and preliminary diligence has been completed, a credit research and analysis report is prepared. This report is reviewed by the senior investment professional in charge of the potential investment. If such senior and other investment professionals are in favor of the potential investment, then it is first presented to an underwriting committee, which is comprised of certain senior members of the Ares Credit Group.

After the investment is approved by the underwriting committee, a more extensive due diligence process is employed by the transaction team. Additional due diligence with respect to any investment may be conducted on our behalf by attorneys, independent accountants, and other third party consultants and research firms prior to the closing of the investment, as appropriate on a case-by-case basis. Approximately 7-10% of all investments initially reviewed by us will be presented to the investment committee. Approval of an investment for funding requires the approval of the majority of the investment committee of our investment adviser, although unanimous consent is sought.

#### Table of Contents

#### **Issuance of Formal Commitment**

Once we have determined that a prospective portfolio company is suitable for investment, we work with the management and/or sponsor of that company and its other capital providers, including senior, junior and equity capital providers, if any, to finalize the structure of the investment. Approximately 5-7% of the investments initially reviewed by us eventually result in the issuance of formal commitments and the closing of such transactions.

#### **Debt Investments**

We invest in portfolio companies primarily in the form of first lien senior secured loans (including unitranche loans), second lien senior secured loans and mezzanine debt. The first and second lien senior secured loans generally have terms of three to 10 years. In connection with our first and second lien senior secured loans we generally receive security interests in certain assets of our portfolio companies that could serve as collateral in support of the repayment of such loans. First and second lien senior secured loans generally have floating interest rates, which may have LIBOR floors, and also may provide for some amortization of principal and excess cash flow payments, with the remaining principal balance due at maturity.

We structure our mezzanine investments primarily as unsecured subordinated loans that provide for relatively higher fixed interest rates. The mezzanine debt investments generally have terms of up to 10 years. These loans typically have interest-only payments, with amortization of principal, if any, deferred to the later years of the mezzanine investment. In some cases, we may enter into loans that, by their terms, convert into equity or additional debt or defer payments of interest (or at least cash interest) for the first few years after our investment. Also, in some cases our mezzanine debt will be secured by a subordinated lien on some or all of the assets of the borrower.

In some cases, our debt investments may provide for a portion of the interest payable to be PIK interest. To the extent interest is PIK, it will be payable through the increase of the principal amount of the loan by the amount of interest due on the then-outstanding aggregate principal amount of such loan.

In the case of our first and second lien senior secured loans and mezzanine debt, we tailor the terms of the investment to the facts and circumstances of the transaction and the prospective portfolio company, negotiating a structure that aims to protect our rights and manage our risk while creating incentives for the portfolio company to achieve its business plan and improve its profitability. For example, in addition to seeking a senior position in the capital structure of our portfolio companies, we will seek, where appropriate, to limit the downside potential of our investments by:

targeting a total return on our investments (including both interest and potential equity appreciation) that compensates us for credit risk;

incorporating "put" rights, call protection and LIBOR floors for floating rate loans, into the investment structure; and

negotiating covenants in connection with our investments that afford our portfolio companies as much flexibility in managing their businesses as possible, consistent with preservation of our capital. Such restrictions may include affirmative and negative covenants, default penalties, lien protection, change of control provisions and board rights, including either observation or participation rights.

We generally require financial covenants and terms that require an issuer to reduce leverage, thereby enhancing credit quality. These methods include: (a) maintenance leverage covenants requiring a decreasing ratio of indebtedness to cash flow over time, (b) maintenance cash flow covenants requiring an increasing ratio of cash flow to the sum of interest expense and capital expenditures and

#### Table of Contents

(c) indebtedness incurrence prohibitions, limiting a company's ability to take on additional indebtedness. In addition, by including limitations on asset sales and capital expenditures we may be able to prevent a borrower from changing the nature of its business or capitalization without our consent.

Our debt investments may include equity features, such as warrants or options to buy a minority interest in the portfolio company. Warrants we receive with our debt investments may require only a nominal cost to exercise, and thus, as a portfolio company appreciates in value, we may achieve additional investment return from this equity interest. We may structure the warrants to provide provisions protecting our rights as a minority-interest holder, as well as puts, or rights to sell such securities back to the portfolio company, upon the occurrence of specified events. In many cases, we also obtain registration rights in connection with these equity interests, which may include demand and "piggyback" registration rights.

#### **Equity Investments**

To a lesser extent, we also make preferred and/or common equity investments, which have generally been non-control equity investments of less than \$20 million (usually in conjunction with a concurrent debt investment). However, we may increase the size or change the nature of these investments.

### **ACQUISITION OPPORTUNITIES**

We believe the recent volatility in the credit markets has increased the likelihood of further consolidation in our industry. To that end, we are evaluating (and expect to continue to evaluate in the future) a number of potential strategic opportunities, including acquisitions of:

asset portfolios;

other private and public finance companies, business development companies and asset managers; and

selected secondary market assets.

In this regard, on May 23, 2016 we entered into a definitive agreement to acquire American Capital in a cash and stock transaction. See "Pending American Capital Acquisition" for more information.

We have been in, and from time to time may engage in, discussions with counterparties in respect of various potential strategic acquisition and investment transactions, including potential acquisitions of other finance companies, business development companies and asset managers. Some of these transactions could be material to our business and, if consummated, could be difficult to integrate, result in increased leverage or dilution and/or subject us to unexpected liabilities. However, other than in connection with the American Capital Acquisition, none of these discussions has progressed to the point at which the consummation of any such transaction could be deemed to be probable or reasonably certain as of the date of this prospectus. Consummation of any such transaction would be subject to completion of due diligence, finalization of key business and financial terms (including price) and negotiation of final definitive documentation as well as a number of other factors and conditions including, without limitation, the approval of our board of directors, any required third party consents and, in certain cases, the approval of our stockholders. We cannot predict how quickly the terms of any such transaction could be finalized, if at all.

Accordingly, there can be no assurance that such transaction would be consummated. In connection with evaluating potential strategic acquisition and investment transactions, we have, and may in the future, incur significant expenses for the evaluation and due diligence investigation of these potential transactions.

#### Table of Contents

#### ON-GOING RELATIONSHIPS WITH AND MONITORING OF PORTFOLIO COMPANIES

We closely monitor each investment we make, maintain a regular dialogue with both the management team and other stakeholders and seek specifically tailored financial reporting. In addition, senior investment professionals may take board seats or obtain board observation rights in connection with our portfolio companies. As of March 31, 2016, of our 220 portfolio companies, we were entitled to board seats or board observation rights on 37% of these companies and these companies represented approximately 63% of our portfolio at fair value.

We seek to exert significant influence post-investment, in addition to covenants and other contractual rights and through board participation, when appropriate, by actively working with management on strategic initiatives. We often introduce managers of companies in which we have invested to other portfolio companies to capitalize on complementary business activities and best practices.

Our investment adviser employs an investment rating system to categorize our investments. In addition to various risk management and monitoring tools, our investment adviser grades the credit risk of all investments on a scale of 1 to 4 no less frequently than quarterly. This system is intended primarily to reflect the underlying risk of a portfolio investment relative to our initial cost basis in respect of such portfolio investment (i.e., at the time of origination or acquisition), although it may also take into account under certain circumstances the performance of the portfolio company's business, the collateral coverage of the investment and other relevant factors. Under this system, investments with a grade of 4 involve the least amount of risk to our initial cost basis. The trends and risk factors for this investment since origination or acquisition are generally favorable, which may include the performance of the portfolio company or a potential exit. Investments graded 3 involve a level of risk to our initial cost basis that is similar to the risk to our initial cost basis at the time of origination or acquisition. This portfolio company is generally performing as expected and the risk factors to our ability to ultimately recoup the cost of our investment are neutral to favorable. All investments or acquired investments in new portfolio companies are initially assessed a grade of 3. Investments graded 2 indicate that the risk to our ability to recoup the initial cost basis of such investment has increased materially since origination or acquisition, including as a result of factors such as declining performance and non-compliance with debt covenants; however, payments are generally not more than 120 days past due. An investment grade of 1 indicates that the risk to our ability to recoup the initial cost basis of such investment has substantially increased since origination or acquisition, and the portfolio company likely has materially declining performance. For debt investments with an investment grade of 1, most or all of the debt covenants are out of compliance and payments are substantially delinquent. For investments graded 1, it is anticipated that we will not recoup our initial cost basis and may realize a substantial loss of our initial cost basis upon exit. For investments graded 1 or 2, our investment adviser enhances its level of scrutiny over the monitoring of such portfolio company. The grade of a portfolio investment may be reduced or increased over time.

As of March 31, 2016, the weighted average grade of our portfolio at fair value was 3.0. For more information, see "Management's Discussion and Analysis of Financial Condition and Results of Operations Portfolio and Investment Activity."

#### MANAGERIAL ASSISTANCE

As a BDC, we must offer, and must provide upon request, significant managerial assistance to certain of our portfolio companies. This assistance could involve, among other things, monitoring the operations of our portfolio companies, participating in board and management meetings, consulting with and advising officers of portfolio companies and providing other organizational and financial guidance. Ares Operations may provide all or a portion of this assistance pursuant to our

#### **Table of Contents**

administration agreement, the costs of which will be reimbursed by us. We may receive fees for these services.

#### **COMPETITION**

Our primary competitors include public and private funds, commercial and investment banks, commercial finance companies, other BDCs and private equity funds, each of which we compete with for financing opportunities. Many of our competitors are substantially larger and have considerably greater financial and marketing resources than we do. For example, some competitors may have access to funding sources that are not available to us. In addition, some of our competitors may have higher risk tolerances or different risk assessments, which could allow them to consider more investments and establish more relationships than we do. Furthermore, many of our competitors are not subject to the regulatory restrictions that the Investment Company Act imposes on us as a BDC. For additional information concerning the competitive risks we face, see "Risk Factors Risks Relating to Our Business We operate in a highly competitive market for investment opportunities".

We believe that the relationships of the members of our investment adviser's investment committee and of the partners of Ares enable us to learn about, and compete effectively for, financing opportunities with attractive middle-market companies in the industries in which we seek to invest. We believe that Ares' professionals' deep and long-standing direct sponsor relationships and the resulting proprietary transaction opportunities that these relationships often present, provide valuable insight and access to transactions and information. We use the industry information of Ares' investment professionals to which we have access to assess investment risks and determine appropriate pricing for our investments in portfolio companies.

#### **STAFFING**

We do not currently have any employees and do not expect to have any employees. Services necessary for our business are provided by individuals who are employees or affiliates of our investment adviser, Ares Capital Management, and our administrator, Ares Operations, each of which is a subsidiary of Ares Management, pursuant to the terms of our investment advisory and management agreement and our administration agreement, respectively, each as described below. Each of our executive officers is an employee or affiliate of our investment adviser or our administrator. Our day-to-day investment activities are managed by our investment adviser. Most of the services necessary for the origination of our investment portfolio are provided by investment professionals employed by Ares Capital Management. Ares Capital Management had approximately 90 U.S.-based investment professionals as of March 31, 2016 who focus on origination, transaction development, investment and the ongoing monitoring of our investments. See "Management Investment Advisory and Management Agreement" below. We reimburse both our investment adviser and our administrator for a certain portion of expenses incurred in connection with such staffing, as described in more detail below. Because we have no employees, Ares Capital does not have a formal employee relations policy.

#### **PROPERTIES**

We do not own any real estate or other physical properties materially important to our operation. Our headquarters are currently located at 245 Park Avenue, 44th Floor, New York, New York 10167. We are party to office leases pursuant to which we are leasing office facilities from third parties. For certain of these office leases, we have also entered into separate subleases with Ares Management LLC and IHAM, pursuant to which Ares Management LLC, the sole member of Ares Capital Management, and IHAM sublease a portion of these leases. Ares Management LLC has also entered into separate subleases with us, pursuant to which we sublease certain office spaces from Ares Management LLC.

126

#### **Table of Contents**

#### LEGAL PROCEEDINGS

We are party to certain lawsuits in the normal course of business. In addition, Allied Capital was involved in various legal proceedings that we assumed in connection with the Allied Acquisition. Furthermore, third parties may try to seek to impose liability on us in connection with our activities or the activities of our portfolio companies. While the outcome of any such legal proceedings cannot at this time be predicted with certainty, we do not expect that these legal proceedings will materially affect our business, financial condition or results of operations.

On May 20, 2013, we were named as one of several defendants in an action (the "Action") filed in the United States District Court for the Eastern District of Pennsylvania (the "Pennsylvania Court") by the bankruptcy trustee of DSI Renal Holdings LLC and two related companies. On March 17, 2014, the Action was transferred to the United States District Court for the District of Delaware (the "Delaware Court") pursuant to a motion filed by the defendants and granted by the Pennsylvania Court. On May 6, 2014, the Delaware Court referred the Action to the United States Bankruptcy Court for the District of Delaware. The complaint in the Action alleges, among other things, that each of the named defendants participated in a purported "fraudulent transfer" involving the restructuring of a subsidiary of DSI Renal Holdings LLC. Among other things, the complaint seeks, jointly and severally from all defendants, (1) damages of approximately \$425 million, of which the complaint states our individual share is approximately \$117 million, and (2) punitive damages. We are currently unable to assess with any certainty whether we may have any exposure in the Action. We believe the plaintiff's claims are without merit and intend to vigorously defend ourselves in the Action.

#### Table of Contents

#### PENDING AMERICAN CAPITAL ACQUISITION

On May 23, 2016, we entered into a definitive agreement to acquire American Capital in a cash and stock transaction valued at approximately \$3.43 billion, or \$14.95 per fully diluted share of American Capital Common Stock. American Capital is an internally managed closed-end, non-diversified management investment company that has elected to be regulated as a BDC under the Investment Company Act.

Upon consummation of the American Capital Acquisition, each share of American Capital Common Stock issued and outstanding immediately prior to the effective time of the American Capital Acquisition will be converted into the right to receive, in accordance with the Merger Agreement, (i) \$6.41 per share in cash from us, (ii) \$1.20 per share in cash from our investment adviser, acting solely on its own behalf, (iii) the Exchange Ratio and (iv) (A) if the closing occurs after the record date with respect to our dividend payable with respect to the fourth quarter of 2016, 37.5% of the Exchange Ratio times our dividend for such quarter, plus (B) if the closing occurs after the record date with respect to our dividend payable with respect to the first quarter of 2017, 75% of the Exchange Ratio times our dividend for such quarter, plus (C) if the closing occurs after the record date with respect to our dividend for any subsequent quarter, 100% of the Exchange Ratio times our dividend for such quarter. Based on the number of shares of American Capital Common Stock outstanding on the date of the Merger Agreement, this would result in approximately 110.8 million of our shares being exchanged for approximately 229.3 million outstanding shares of American Capital Common Stock, subject to adjustment in certain limited circumstances. Following consummation of the American Capital Acquisition, the directors of our board of directors will continue as directors of the Company.

In connection with the American Capital Acquisition, American Capital Asset Management, LLC, a wholly owned subsidiary of American Capital, will merge with and into IHAM, with IHAM as the surviving entity.

Separately, after the consummation of the transactions contemplated by a definitive agreement entered into by American Capital and American Capital Asset Management, LLC to sell American Capital Mortgage Management, LLC ("ACMM"), a wholly owned subsidiary of American Capital Asset Management, LLC, to American Capital Agency Corp. (the "Mortgage Manager Sale"), and upon consummation of the American Capital Acquisition, each share of American Capital Common Stock will also be entitled to receive \$2.45 per share in cash, which amount represents the per share cash consideration to be paid to American Capital pursuant to the Mortgage Manager Sale, minus the per share cost of an insurance premium to be purchased by American Capital to cover potential liability under a transition services agreement to be entered into in connection with the Mortgage Manager Sale.

The Merger Agreement contains (a) customary representations and warranties of American Capital and the Company, including representations and warranties relating to, among others: corporate organization, capitalization, corporate authority and absence of conflicts, third party and governmental consents and approvals, reports and regulatory matters, financial statements, compliance with law and legal proceedings, absence of certain changes, taxes, employee matters, intellectual property, insurance and certain contracts, (b) limited representations and warranties from IHAM and American Capital Asset Management, LLC ("ACAM"), including representations and warranties relating to, among others: corporate organization, capitalization, corporate authority and absence of conflicts, (c) limited representations and warranties from our investment adviser, including representations and warranties relating to, among others: corporate organization, capitalization, corporate authority, absence of conflicts and regulatory matters, (d) covenants of American Capital and the Company to conduct our respective businesses in the ordinary course until the American Capital Acquisition is completed and (e) covenants of American Capital and the Company not to take certain

#### **Table of Contents**

actions during this interim period. The consummation of the American Capital Acquisition is also conditioned on the successful completion of the Mortgage Manager Sale.

Among other things, American Capital and we have agreed to, and will cause our respective affiliates, consolidated subsidiaries, and each of their respective officers, directors, managers, employees and other advisors, representatives and agents to, immediately cease and cause to be terminated all discussions and negotiations with respect to a "Competing Proposal" (as defined in the Merger Agreement) from a third party and not to directly or indirectly solicit or take any other action (including providing information) with the intent to solicit any inquiry, discussion, proposal or offer with respect to a Competing Proposal.

However, if either American Capital or the Company receives a Competing Proposal from a third party, and the board of directors of American Capital or the Company, as applicable, determines in good faith after consultation with its outside legal counsel and independent financial advisers that (i) failure to consider such proposal would reasonably be expected to be inconsistent with the fiduciary duties of the directors under applicable law and (ii) the Competing Proposal constitutes or is reasonably expected to result in a "Superior Proposal" (as defined in the Merger Agreement), then the party receiving such proposal may engage in discussions and negotiations with such third party so long as certain notice and other procedural requirements are satisfied. American Capital or the Company may terminate the Merger Agreement and enter into an agreement with a third party who makes a Superior Proposal, subject to certain procedural requirements and the payment of a \$140 million termination fee.

The representations and warranties of each party set forth in the Merger Agreement (a) have been qualified by confidential disclosures made to the other party in connection with the Merger Agreement, (b) will not survive consummation of the American Capital Acquisition and cannot be the basis for any claims under the Merger Agreement by the other party after the American Capital Acquisition is consummated, (c) are qualified in certain circumstances by a materiality standard which may differ from what may be viewed as material by investors, (d) were made only as of the date of the Merger Agreement or such other date as is specified in the Merger Agreement and (e) may have been included in the Merger Agreement for the purpose of allocating risk between American Capital and the Company rather than establishing matters as facts.

While there can be no assurances as to the exact timing, or that the American Capital Acquisition will be completed at all, we expect to complete the American Capital Acquisition as early as the fourth quarter of 2016. The consummation of the American Capital Acquisition is subject to certain conditions, including, among others, American Capital stockholder approval, our stockholder approval, required regulatory approvals (including expiration of the waiting period under the HSR Act), receipt of certain third party consents, including consents from regulatory authorities in the United Kingdom and Guernsey and consents from investment funds and products representing 75% of the assets under management from such investment funds and products as of March 31, 2016, consummation of the Mortgage Manager Sale and other customary closing conditions.

The Merger Agreement also contains certain termination rights for us and American Capital and provides that, in connection with the termination of the Merger Agreement under specified circumstances (including as more specifically described above), American Capital or the Company may be required to pay the other party a termination fee of \$140 million.

We cannot assure you that the American Capital Acquisition will be consummated as scheduled, or at all. See "Risk Factors Risks Relating to Our Business" We may fail to consummate the American Capital Acquisition" for a description of the risks associated with a failure to consummate the American Capital Acquisition and "Risk Factors" Risks Relating to the American Capital Acquisition" for a description of the risks that the combined company may face if the American Capital Acquisition is consummated.

### Table of Contents

Additionally, on May 23, 2016, we entered into an agreement with our investment adviser (the "Transaction Support Agreement") in connection with the American Capital Acquisition. Under the terms of the Transaction Support Agreement, our investment adviser will (i) provide \$275 million of cash consideration, or \$1.20 per share of American Capital Common Stock, payable to American Capital stockholders in accordance with the terms and conditions set forth in the Merger Agreement at closing and (ii) waive, for each of the first ten calendar quarters beginning with the first full calendar quarter after the closing of the American Capital Acquisition, the lesser of (x) \$10 million of income based fees and (y) the amount of income based fees for such quarter, to the extent earned and payable by us in such quarter pursuant to and as calculated under our investment advisory and management agreement. The financial support contemplated by the Transaction Support Agreement is conditioned upon completion of the American Capital Acquisition, which is subject to the closing conditions described above.

130

#### **Table of Contents**

#### PORTFOLIO COMPANIES

The following table describes each of the businesses included in our portfolio and reflects data as of March 31, 2016. Percentages shown for class of investment securities held by us represent percentage of the class owned and do not necessarily represent voting ownership. Percentages shown for equity securities, other than warrants or options, represent the actual percentage of the class of security held before dilution. Percentages shown for warrants and options held represent the percentage of class of security we may own assuming we exercise our warrants or options before dilution.

We have indicated by footnote portfolio companies (a) where we directly or indirectly own more than 25% of the outstanding voting securities of such portfolio company and, therefore, are presumed to be "controlled" by us under the Investment Company Act and (b) where we directly or indirectly own 5% to 25% of the outstanding voting securities of such portfolio company or where we hold one or more seats on the portfolio company's board of directors and, therefore, are deemed to be an "affiliated person" under the Investment Company Act. We directly or indirectly own less than 5% of the outstanding voting securities of all other portfolio companies (or have no other affiliations with such portfolio companies) listed on the table. We offer to make significant managerial assistance to certain of our portfolio companies. Where we do not hold a seat on the portfolio company's board of directors, we may receive rights to observe such board meetings.

Where we have indicated by footnote the amount of undrawn commitments to portfolio companies to fund various revolving and delayed draw senior secured and subordinated loans, such undrawn commitments are presented net of (i) standby letters of credit treated as drawn commitments because they are issued and outstanding, (ii) commitments substantially at the Company's discretion and (iii) commitments that are unavailable due to borrowing base or other covenant restrictions.

## Table of Contents

### ARES CAPITAL AND SUBSIDIARIES PORTFOLIO COMPANIES As of March 31, 2016

(dollar amounts in thousands)

Company 10th Street, LLC and	Business Description Real estate holding company	Investment First lien senior secured loan	Interest(1) 12.00% Cash, 1.00% PIK	Maturity Date 11/2/2019		r Value 25,384	
New 10th Street, LLC(4)	company	Senior subordinated loan	12.00% Cash, 1.00% PIK	11/2/2019	:	\$ 27,303	
5 North 11th Street Brooklyn, NY 11211		Member interest Option			10.00% 5 40.10% 5	44,502 25	
2329497 Ontario Inc.	Outsourced data center	Second lien senior secured	10.50% (Libor + 9.25%/Q)	6/30/2019	:	\$ 27,738	
77 King Street West, Suite 4400 PO Box 235	infrastructure and related services provider	loan	(2000 ) 7.22 (				
Toronto, ON M5K 1J3 Canada	provider						
Absolute Dental Management LLC and ADM	Dental services provider	First lien senior secured loan	9.27% (Libor + 8.27%/Q)	1/5/2022	:	\$ 23,750	
Equity, LLC 526 South Tonopah Dr. Suite #200 Las Vegas, NV 89106		Class A preferred units Class A common units			9.30% s 9.30% s	4,000	
Adaptive Mobile Security	Developer of security	First lien senior	10.00%	7/1/2018	:	\$ 3,099	
Limited Ferry House	software for mobile	secured loan First lien senior	(Libor + 9.00%/Q) 10.00%	10/1/2018	:	\$ 792	
48-52 Lower Mount Street	communications networks	secured loan	(Libor + 9.00%/Q)				
Dublin 2, Ireland							
ADF Capital, Inc., ADF Restaurant	Restaurant owner and	First lien senior secured loan	9.25% (Libor + 8.25%/Q)	12/18/2018	:	\$ 36,340	
Group, LLC, and ARG Restaurant	operator	Promissory note		12/18/2023	:	\$ 8,390	
Holdings, Inc. 165 Passaic Avenue Fairfield, NJ 07004		Warrant			95.00%	\$	(2)
AEP Holdings, Inc.	Distributor of	First lien senior	7.25% (Libor + 6.25%/Q)	8/31/2021	:	\$ 44,439	
and Arrowhead Holdco Company	non-discretionary,	secured loan First lien senior secured loan	8.75%(Base Rate + 5.25%/Q)	8/31/2021	:	\$ 772	
3787 95th Ave. N.E.	mission-critical aftermarket	First lien senior secured loan	8.25% (Libor + 7.25%/Q)	8/31/2021	:	\$ 10,000	
Blaine, MN 55014	replacement parts	Common stock			1.13%	\$ 2,677	
Aimbridge Hospitality, LLC	Hotel operator	First lien senior secured loan		10/8/2018	:	\$	(5)
5851 Legacy Circle, Suite 400		First lien senior secured loan	8.25% (Libor + 7.00%/Q)	10/8/2018	:	\$ 2,885	
Plano, TX 75024		First lien senior secured loan	8.25% (Libor + 7.00%/Q)	10/8/2018	:	\$ 18,305	

Alegeus Technologies Holdings	Benefits administration	Preferred stock			0.79% \$	1,782
Corp. 1601 Trapelo Road South Building, 2nd Floor Waltham, MA 02451	and transaction processing provider	Common stock			0.00% \$	
AllBridge Financial, LLC(4)	Asset management services	Equity interests			100.00% \$	534
13760 Noel Road, Suite 1100 Dallas, TX 75240	SCIVICCS					
Alphabet Energy, Inc.	Technology developer to	First lien senior secured loan	12.50% (Libor + 11.50%/M)	8/1/2017	\$	3,549
26225 Eden Landing Road, Suite D	convert waste-heat into	Series B preferred stock	(Bleef Fille Overlie)		2.01% \$	127
Hayward, CA 94545	electricity	Warrant			1.61% \$	101(2)
American Academy Holdings, LLC	Provider of education,	First lien senior secured loan	7.00% (Libor + 6.00%/Q)	6/27/2019	\$	60,849
2480 South 3850 West, Suite B	training, certification,	First lien senior secured loan	4.00% (Libor + 3.00%/Q)	6/27/2019	\$	2,801
Salt Lake City, UT 84120	networking, and consulting services to medical coders and other healthcare professionals	secured four				
American Broadband	Broadband	Warrant			20.76% \$	7,204(2)
Communications, LLC, American Broadband Holding Company, and Cameron Holdings of NC, Inc. 401 N. Tryon Street, 10th Floor Charlotte, NC 28202	communication services	Warrant			20.00% \$	6,927(2)
American Residential Services L.L.C.	Heating, ventilation and	Second lien senior secured	8.50% (Libor + 7.50%/Q)	12/31/2021	\$	50,000
965 Ridge Lake Blvd.	air conditioning services	loan				
Memphis, TN 38120	provider					
American Seafoods Group LLC	Harvester and processor	First lien senior secured	7.50%(Base Rate + 4.00%/Q)	8/19/2021	\$	998(6)
and American Seafoods Partners LLC	of seafood	revolving loan	ruic 1 4.00 /6/Q)			
2025 First Avenue, Suite 900		First lien senior secured loan	6.00% (Libor + 5.00%/Q)	8/19/2021	\$	19,062
Seattle, WA 98121		Second lien senior secured loan	10.00% (Libor + 9.00%/Q)	2/19/2022	\$	53,350
		Class A units Warrant	(21001   7.00 (0) (2)		0.24% \$ 3.36% \$	86 8,163(2)
		132				

Company Argon Medical Devices, Inc. 5151 Headquarters Drive,	Business Description Manufacturer and marketer of single-use	Investment Second lien senior secured loan	Interest(1) 10.50% (Libor + 9.50%/Q)	Maturity Date 6/23/2022		Fair Value \$ 9,000
Suite 210 Plano, TX 75024	specialty medical devices					
Athletic Club Holdings, Inc. 5201 East Tudor Road Anchorage, AL 99507	Premier health club operator	First lien senior secured loan First lien senior secured loan	9.50% (Libor + 8.50%/Q)	10/31/2020 10/31/2020		\$ (7) \$ 41,000
AwarePoint Corporation 600 W. Broadway, Suite 250 San Diego, CA 92101	Healthcare technology platform developer	First lien senior secured loan Warrant	9.50%	6/1/2018	8.83%	\$ 9,474 \$ 609(2)
Batanga, Inc. 2121 Ponce de Leon Blvd., Suite 800 Coral Gables, FL 33134	Independent digital media company	First lien senior secured loan	12.00% (Libor + 11.00%/M)	12/31/2016	;	\$ 9,975
Benihana, Inc.  8685 Northwest 53rd Terrace Miami, FL 33166	Restaurant owner and operator	First lien senior secured revolving loan First lien senior	8.25%(Base Rate + 4.75%/Q) 7.25% (Libor + 6.00%/Q)	7/17/2018		\$ 460(8) \$ 4,573
Bicent (California) Holdings LLC c/o Beowolf Energy LLC 100 N. West Street Easton, MD 21601	Gas turbine power generation facilities operator	Senior subordinated loan	8.25% (Libor + 7.25%/Q)	2/6/2021	;	\$ 49,507
Brandtone Holdings Limited	Mobile communications	First lien senior secured loan	9.50% (Libor + 8.50%/M)	11/1/2018	:	\$ 5,340
51-54 Pearse Street  Dublin 2, Ireland	and marketing services provider	First lien senior secured loan Warrant	9.50% (Libor + 8.50%/M)	1/1/2019	1.99%	\$ 3,296 \$ 1(2)
Brush Power, LLC	Gas turbine power	First lien senior secured loan	6.25% (Libor + 5.25%/Q)	8/1/2020	;	\$ 56,699
1150 West Century Ave. Bismarck ND, 58503	generation facilities operator	First lien senior secured loan	7.75%(Base Rate + 4.25%/Q)	8/1/2020	:	\$ 157
Cadence Aerospace, LLC	Aerospace precision	First lien senior secured loan	6.50% (Libor + 5.25%/Q)	5/9/2018	:	\$ 4,074
2600 94th Street SW, Suite 150 Everett, WA 98204	components manufacturer	Second lien senior secured loan	10.50% (Libor + 9.25%/Q)	5/9/2019	;	\$ 77,267
Callidus Capital Corporation(4) 2000 Avenue of the Stars, 12th Floor Los Angeles, CA 90067	Asset management services	Common stock			100.00%	\$ 1,662
CallMiner, Inc.	Provider of cloud-based	First lien senior secured loan	10.00%	5/1/2018	:	\$ 3,152
200 West Street	conversational analytics		10.00%	9/1/2018	:	\$ 1,758

First lien senior secured loan Waltham, MA 02452 solutions Warrant 1.83% \$ (2) Cambrios Technologies Manufacturer of Warrant 4.88% \$ (2) Corporation 930 East Arques Ave. nanotechnology-based Sunnyvale, CA 94085 solutions for electronic devices and computers Education software Preferred stock 16.75% \$ 10,730 Campus Management Corp. developer and Campus Management Acquisition Corp.(3) 350 Park Avenue, 23rd Floor New York, NY 10022 5.50% (Libor + 4.50%/Q) 5,925 Castle Management Hotel operator First lien senior 9/18/2020 Borrower LLC secured loan 545 East John Carpenter Second lien senior 11.00% 3/18/2021 10,000 Freeway, Suite 1400 (Libor + 10.00%/Q)secured Irving, TX 75062 loan Second lien senior 3/18/2021 55,000 secured loan (Libor + 10.00%/Q)CCS Intermediate Correctional facility First lien senior 5.00% (Libor + 4.00%/Q) 7/23/2019 3,487(9) Holdings, LLC secured and CCS Group Holdings, LLC healthcare operator revolving loan 3343 Perimeter Hill Drive, First lien senior 6.50%(Base 7/23/2019 1,395(9) Suite 300 secured Rate + 3.00%/Q) Nashville, TN 37211 revolving loan First lien senior 5.00% (Libor + 4.00%/Q) 7/23/2021 6,170 secured loan Second lien senior 9.38% (Libor + 8.38%/Q) 7/23/2022 121,500 secured loan Class A units 1.24% \$ 661 CEI Kings Mountain 11.00% PIK 3/11/2017 \$ 30,024 Gas turbine power Senior subordinated Investor, LP loan 8800 N. Gainey Drive, generation facilities Suite 250 Scottsdale, AZ 85258 operator Health club franchisor Limited partnership CFW Co-Invest, L.P., 12.24% \$ 6,585 interest NCP Curves, L.P. and 12.25% \$ Limited partnership interest Curves International Common stock 7.41% \$ Holdings, Inc. 100 Ritchie Road Waco, TX 76712 CH Hold Corp. Collision repair First lien senior 6.25% (Libor + 5.25%/Q) 11/20/2019 1,185(10) company secured revolving loan 401 E. Corporate Drive, Suite 150 Lewisville, TX 75057

133

Company	Business Description	Investment	Interest(1)	Maturity Date	% of Class Held at 3/31/2016	Foir '	Value
ChargePoint, Inc.	Developer and operator	First lien senior secured loan	9.75% (Libor + 8.75%/M)	7/1/2019	3/31/2010		0,000
1692 Dell Avenue	of electric vehicle	First lien senior secured loan	9.75% (Libor + 8.75%/M)	1/1/2019			0,000
Campbell, CA 95008	charging stations	Warrant			2.12%		327(2)
Chariot Acquisition, LLC	Manufacturer, distributor and	First lien senior secured		9/30/2021		\$	(11)
3510 Port Jacksonville Pkwy Jacksonville, Florida 32226	designer of aftermarket golf cart parts and accessories	revolving loan First lien senior secured loan	7.25% (Libor + 6.25%/Q)	9/30/2021		\$ 5	55,711
Charter NEX US Holdings, Inc. 1264 E High St. Milton, WI 53563	Producer of high-performance specialty films used in flexible packaging	Second lien senior secured loan	9.25% (Libor + 8.25%/Q)	2/6/2023		\$ 1	5,680
CIBT Holdings, Inc.	Expedited travel document	First lien senior secured loan		12/15/2018		\$	(12)
and CIBT Investment Holdings, LLC 111 Huntington Ave., 30th Floor Boston, MA 02199	processing services	Class A shares			1.97%	\$	4,759
Ciena Capital LLC(4) 1633 Broadway, 39th Floor	Real estate and small business loan	First lien senior secured revolving loan	6.00%	12/31/2016		\$ 1	4,000(13)
New York, NY 10019	servicer	First lien senior secured loan	12.00%	12/31/2016		\$	500
		First lien senior secured loan	12.00%	12/31/2016			5,000
		First lien senior secured loan	12.00%	12/31/2016	100.00%		2,500 .7,784
CMW Parent LLC	Multiplatform media	Equity interests Series A units			0.00%		. 1,104
(fka Black Arrow, Inc.) 65 North San Pedro San Jose, CA 95110	firm	Series A units			0.00%	φ	
Command Alkon, Incorporated	Software solutions	Second lien senior secured	9.25% (Libor + 8.25%/Q)	8/8/2020		\$ 1	0,000
and CA Note Issuer, LLC	provider to the ready-mix	loan					
1800 International Park Dr., Suite 400 Birmingham, AL 35243	concrete industry	Second lien senior secured loan	9.25% (Libor + 8.25%/Q)	8/8/2020		\$ 1	1,500
		Second lien senior secured loan	9.25% (Libor + 8.25%/Q)	8/8/2020		\$ 2	26,500
		Senior subordinated loan	14.00% PIK	8/8/2021		\$ 2	21,028
Commercial Credit Group, Inc.	Commercial equipment	Senior subordinated loan	12.75%	5/10/2018		\$ 2	28,000
121 West Trade Street, Suite 2100 Charlotte, NC 28202	finance and leasing company						
Community Education Centers, Inc.	Offender re-entry and	First lien senior secured loan	6.25% (Libor + 5.25%/Q)	12/13/2017		\$ 1	3,612
and CEC Parent Holdings LLC(4)	in-prison treatment services	First lien senior secured loan	7.75%(Base Rate + 4.25%/Q)	12/13/2017		\$	673

	Lagariiii	19:711 LEO 0711 117	LE COTTI I OTTI IV	_		
35 Fairfield Place	provider	Second lien senior secured	15.62% (Libor + 15.00%/Q)	6/13/2018	\$	21,895
West Caldwell, NJ 07006		loan Class A senior			0.90% \$	10,150
		preferred units Class A junior			30.77% \$	16,310
		preferred units Class A common units			30.77% \$	
Competitor Group, Inc.,	Endurance sports media and	First lien senior secured	5.00% (Libor + 3.75%/Q)	11/30/2018	\$	4,476(14)
Calera XVI, LLC and Champion Parent Corporation	event operator	revolving loan First lien senior secured	5.00% (Libor + 3.75%/Q)	11/30/2018	\$	38,063
9401 Waples Street, Suite 150 San Diego, CA 92121		loan Preferred shares Membership units Common shares			50.00% \$ 7.88% \$ 32.96% \$	508
Component Hardware Group, Inc.	Manufacturer of	First lien senior secured	5.50% (Libor + 4.50%/Q)	7/1/2019	\$	2,196(15)
1890 Swarthmore Avenue Lakewood, NJ 08701	commercial equipment	revolving loan First lien senior secured loan	5.50% (Libor + 4.50%/Q)	7/1/2019	\$	7,881
Compuware Parent, LLC	Web and mobile cloud	Class A-1 common stock			0.41% \$	1,834
777 Mariners Island Blvd.	performance testing and	Class B-1 common stock			0.41% \$	367
San Mateo, CA 94404	monitoring services provider	Class C-1 common stock			0.41% \$	245
		Class A-2 common stock			0.41% \$	
		Class B-2 common stock Class C-2 common			0.41% \$ 0.41% \$	
		stock		0.000.0004		40
Correctional Medical	Correctional facility	First lien senior secured loan		9/29/2021	\$	(16)
Group Companies, Inc.	healthcare operator	First lien senior secured loan	9.59% (Libor + 8.59%/Q)	9/29/2021	\$	3,088
2511 Garden Road, Suite A160		First lien senior secured loan	9.59% (Libor + 8.59%/Q)	9/29/2021	\$	48,800
Monterey, CA 93940						
Covestia Capital Partners, LP	Investment partnership	Limited partnership interest			47.00% \$	\$1,863
11111 Santa Monica Blvd, Suite 1620 Los Angeles, CA 90025						
CPV Maryland Holding	Gas turbine power	Senior subordinated	10.00%	12/31/2020	\$	41,570
Company II, LLC	generation facilities operator	loan Warrant			4.00% \$	(2)
c/o Competitive Power Ventures, Inc. 8403 Colesville Road, Suite 915 Silver Spring, MD 20910	-1					
		134				

Company	Business Description	Investment	Interest(1)	Maturity Date		Fair Value
Crescent Hotels &	Hotel operator	Senior subordinated loan	15.00%	9/8/2011		\$ 3,244
Resorts, LLC and affiliates(4)		Common equity interest			90.00%	\$
2000 Avenue of the Stars, 12th Floor Los Angeles, CA 90067						
Crown Health Care Laundry Services, Inc. and	Provider of outsourced healthcare linen	First lien senior secured revolving loan	7.25% (Libor + 6.00%/Q)	3/13/2019		\$ 1,700(17)
Crown Laundry Holdings, LLC(3)	management solutions	First lien senior secured loan	7.25% (Libor + 6.00%/Q)	3/13/2019		\$ 18,323
1501 North Guillemard Street Pensacola, FL 32501		Class A preferred units Class B common units			11.76% 11.76%	
DCA Investment Holding, LLC	Multi-branded dental	First lien senior secured	7.75%(Base Rate + 4.25%/Q)	7/2/2021		\$ 1,572(18)
6240 Lake Osprey Drive Sarasota, FL 34240	practice management	revolving loan First lien senior secured loan	6.25% (Libor + 5.25%/Q)	7/2/2021		\$ 18,660
Dent Wizard International	Automotive reconditioning	Second lien senior secured	10.25% (Libor + 9.25%/Q)	10/7/2020		\$ 50,000
Corporation and DWH Equity Investors, L.P. 4710 Earth City Expressway Bridgeton, MO 63044	services	loan Class A common stock Class B common stock	(E1001 + 7.23 Tel Q)		0.44% 0.37%	
DESRI VI Management	Wind power generation	Senior subordinated	9.75%	12/24/2021		\$ 25,000
Holdings, LLC c/o D.E. Shaw & Co., L.P. 1166 Avenue of the Americas, 9th Floor New York, NY 10036	facility operator	loan Non-controlling units			10.00%	\$ 1,652
DineInFresh, Inc.	Meal-delivery provider	First lien senior secured	9.75% (Libor + 8.75%/M)	7/1/2018		\$ 7,000
22 West 19th Street, 5th Floor New York, NY 10011		loan Warrant			1.48%	\$ 4(2)
Directworks, Inc.	Provider of cloud-based	First lien senior secured loan	10.25% (Libor + 9.25%/M)	4/1/2018		\$ 2,082
and Co-Exprise Holdings, Inc. 6021 Wallace Road, Suite 300	software solutions for direct materials	Warrant	(		4.76%	\$ (2)
Wexford, PA 15090	sourcing and supplier management for manufacturers					
DNAnexus, Inc.	Bioinformatics company	First lien senior secured loan	9.25% (Libor + 8.25%/M)	10/1/2018		\$ 10,500
1975 W. El Camino Real, Suite 101 Mountain View, CA 94040	company	Warrant			1.60%	\$ 250(2)
DTI Holdco, Inc.	Provider of legal	First lien senior secured	5.75% (Libor + 4.75%/Q)	8/19/2020		\$ 927
and OPE DTI Holdings, Inc. Two Ravinia Drive, Suite 850 Atlanta, GA 30346	process outsourcing and managed services	loan Class A common stock Class B common stock			1.65% 1.65%	
Dwyer Acquisition Parent, Inc.	Operator of multiple	Senior subordinated loan	11.00%	2/15/2020		\$ 31,500

and TDG Group Holding Company 1020 N University Park Drive Waco, TX 76707	franchise concepts primarily related to home maintenance or repairs	Senior subordinated loan Common stock	11.00%	2/15/2020	\$ 1.87% \$	52,670 4,403
Eagle Family Foods Group LLC 1 Strawberry Lane Orrville, OH 44667	Manufacturer and producer of milk products	First lien senior secured loan	10.05% (Libor + 9.05%/Q)	12/31/2021	\$	54,775
Earthcolor Group, LLC 249 Pomeroy Road Parsippany, NJ 07054	Printing management services	Limited liability company interests			9.30% \$	
Eckler Industries, Inc.	Restoration parts and	First lien senior secured	8.50%(Base Rate + 5.00%/Q)	7/12/2017	\$	1,880(19)
5200 S. Washington Ave. Titusville, FL 32780	accessories provider for classic automobiles	revolving loan First lien senior secured loan	7.25% (Libor + 6.00%/Q)	7/12/2017	\$	6,584
		First lien senior secured loan	7.25% (Libor + 6.00%/Q)	7/12/2017	\$	24,834
		Series A preferred stock			5.41% \$	
		Common stock			5.41% \$	
EcoMotors, Inc.	Engine developer	First lien senior secured loan	11.00%	3/1/2018	\$	11,480
17000 Federal Drive, Suite 200 Allen Park, MI 48101		Warrant Warrant			2.10% \$ 0.46% \$	286(2) 62(2)
EN Engineering, L.L.C.	National utility services	First lien senior secured loan		6/30/2021	\$	(20)
28100 Torch Parkway, Suite 400	firm providing	First lien senior secured loan	8.50%(Base Rate + 5.00%/Q)	6/30/2021	\$	2,561
Warrenville, Illinois 60555	engineering and consulting services	First lien senior secured loan	7.00% (Libor + 6.00%/Q)	6/30/2021	\$	22,311
	to natural gas, electric power and other energy and industrial end markets					
Everspin Technologies, Inc.	Designer and manufacturer	First lien senior secured	7.25%(Base Rate + 3.75%/M)	6/5/2017	\$	1,485(21)
1347 N. Alma School Road,	of computer memory	revolving loan	Nate + 5.75 /0/191)			
Suite 220 Chandler, AZ 85224	solutions	First lien senior secured loan	8.75% (Libor + 7.75%/M)	6/1/2019	\$	7,920
		Warrant			1.61% \$	355(2)
		135				

Company Faction Holdings, Inc.	Business Description Wholesaler of	<b>Investment</b> First lien senior secured	Interest(1)	Maturity Date 11/30/2017		Fair Value
and The Faction Group LLC (fka PeakColo Holdings, Inc.)	cloud-based software applications and services	revolving loan First lien senior secured	9.75% (Libor + 8.75%/Q)	12/1/2019	S	3,000
303 E. 17th Avenue, Suite 1000		loan First lien senior secured loan	9.75% (Libor + 8.75%/Q)	5/1/2019	5	4,000
Denver, CO 80203		Warrant Warrant			1.97% S 2.71% S	. ,
Feradyne Outdoors, LLC	Provider of branded	First lien senior secured loan	4.00% (Libor + 3.00%/Q)	3/31/2019	5	4,365
and Bowhunter Holdings, LLC	archery and bowhunting	First lien senior secured loan	6.55% (Libor + 5.55%/Q)	3/31/2019	5	9,120
110 Beasley Rd.	accessories	First lien senior secured loan	4.00% (Libor + 3.00%/Q)	3/31/2019	5	6,508
Cartersville, GA 30120		First lien senior secured loan Common units	6.55% (Libor + 5.55%/Q)	3/31/2019	3.57% 5	•
First Insight, Inc. 1606 Carmody Court, Suite 106 Sewickley, PA 15143	Software company providing merchandising and pricing solutions to companies worldwide	Warrant			13.17% \$	
Flow Solutions Holdings, Inc.	Distributor of high	Second lien senior secured	10.00% (Libor + 9.00%/Q)	10/30/2018	5	5,700
22908 NE Alder Crest Drive, Suite 100	value fluid handling,	loan				
Redmond, WA 98053	filtration and flow control products	Second lien senior secured loan	10.00% (Libor + 9.00%/Q)	10/30/2018	\$	8 28,025
Garden Fresh Restaurant Corp.	Restaurant owner and	First lien senior secured	10.50% (Libor + 9.00%/Q)	7/3/2018	9	5 1,100(23)
15822 Bernardo Center Drive, Suite A	operator	revolving loan				
San Diego, CA 92127		First lien senior secured loan	10.50% (Libor + 9.00%/Q)	7/3/2018	5	8 40,141
GCN Storage Solutions, LLC	Energy storage and	First lien senior secured loan		12/31/2021	5	(24)
4151 Burton Drive	power efficiency solutions	First lien senior secured loan	9.75%	12/31/2021	5	8,443(24)
Santa Clara, CA 95054	provider for commercial and industrial businesses					
Genomatica, Inc.	Developer of a biotechnology	Warrant			2.46% 5	6(2)
Cambridge Discovery Park, 5th Floor 100 Acorn Park Drive	platform for the					
Cambridge, MA 02140	chemical products					
GF Parent LLC 4757 Nexus Center Drive San Diego, CA 92121	Producer of low-acid, aseptic food and beverage products	Class A preferred units Class A common units			2.58% S 2.20% S	
Global Franchise Group, LLC	Worldwide franchisor	First lien senior secured loan	10.51% (Libor + 9.51%/Q)	12/18/2019	\$	62,500

	9-	.9		_			
and GFG Intermediate	of quick service						
Holding, Inc. 1346 Oakbrook Drive, Suite 170	restaurants						
Norcross, GA 30093							
Global Healthcare Exchange, LLC	On-demand supply	Class A common stock			1.03% \$	2,991	
and GHX Ultimate Parent Corp.	chain automation	Class B common stock			0.93% \$	4,735	
1315 W Century Drive Louisville, CO 80027	solutions provider						
Gordian Acquisition Corp. 950 Third Avenue, 17th Floor New York, NY 10022	Financial services firm	Common stock			5.00% \$		
Grant Wind Holdings II, LLC	Wind power generation	Senior subordinated loan	10.00%	7/15/2016	\$	24,195	
615 South DuPont Highway Dover, DE 19901	facility						
Green Energy Partners, Stonewall LLC	Gas turbine power generation	First lien senior secured loan	6.50% (Libor + 5.50%/Q)	11/13/2021	\$	23,125	
and Panda Stonewall	facilities operator	Senior subordinated loan	8.00% Cash, 5.25% PIK	12/31/2021	\$	17,722	
Intermediate Holdings II LLC		Senior subordinated loan	8.00% Cash, 5.25% PIK	12/31/2021	\$	82,845	
12 Paoli Pike Suite 5 Paoli, PA 19301							
Greenphire, Inc. and RMCF III CIV XXIX, L.P	Software provider for clinical	First lien senior secured		12/19/2018	\$	(	(25)
640 Freedom Business Center	trial management	revolving loan					
Drive, Suite 201 King of Prussia, PA 19406		First lien senior secured		12/19/2018	\$	(	(26)
		loan First lien senior secured	9.00% (Libor + 8.00%/M)	12/19/2018	\$	4,000	
		loan Limited partnership interest			99.90% \$	999	
GS Pretium Holdings, Inc.	Manufacturer and supplier of	Common stock			0.41% \$	405	
15450 South Outer Forty Drive, Suite 120	high performance plastic						
Chesterfield, MO 63017	containers						
Harvey Tool Company, LLC and Harvey Tool Holding, LLC	Manufacturer and provider of cutting tools to the	First lien senior secured revolving loan		3/28/2019	\$	•	(27)
428 Newburyport Turnpike	metalworking industry	Senior subordinated	11.00%	9/28/2020	\$	27,925	
Rowley, MA 01969		loan Class A membership units			1.09% \$	1,460	
HCI Equity, LLC(4) 2000 Avenue of the Stars, 12th Floor Los Angeles, CA 90067	Investment company	Member interest			100.00% \$	127	
		136					

Company Heritage Food Service Group, Inc. and WCI-HFG	Business Description Distributor of repair and replacement parts for	Investment Second lien senior secured loan	Interest(1) 9.50% (Libor + 8.50%/Q)	Maturity Date 10/20/2022		Fair Value \$ 30,696
Holdings, LLC 5130 Executive Boulevard Fort Wayne, IN 46808	commercial kitchen equipment	Preferred units			2.50%	\$ 2,706
iControl Networks, Inc. and uControl Acquisition, LLC	Software and services company for the connected	Second lien senior secured loan	9.50% (Libor + 8.50%/Q)	3/1/2019	;	\$ 20,075
555 Twin Dolphin Drive, Suite 280 Redwood City, CA 94065	home market	Warrant			0.55%	\$ 173(2)
ICSH, Inc.	Industrial container	First lien senior secured	8.25%(Base Rate + 4.75%/Q)	12/31/2018	:	\$ 1,000(28)
1540 Greenwood Avenue	manufacturer, reconditioner	revolving loan	Kate + 4.75 707Q)			
Montebello, CA 90640	and servicer	Second lien senior secured loan	10.00% (Libor + 9.00%/Q)	12/31/2019	:	\$ 66,000
IfByPhone Inc. 300 W. Adams Street, Suite 900 Chicago, IL 60606	Voice-based marketing automation software provider	Warrant			4.76%	\$ 71(2)
Imperial Capital Group LLC 2000 Avenue of the Stars, 9th Floor S	Investment services	Class A common units 2006 Class B common units			2.80% s 2.80% s	
Los Angeles, CA 90067		2007 Class B common units			2.80%	\$
Imperial Capital Private Opportunities, LP 2000 Avenue of the Stars, 9th Floor S Los Angeles, CA 90067	Investment partnership	Limited partnership interest			80.00%	\$ 15,343
INC Research Mezzanine Co-Invest, LLC	Pharmaceutical and	Common units			15.07%	\$ 2,796
3201 Beechleaf Court, Suite 600 Raleigh, NC 27604	biotechnology consulting services					
Indra Holdings Corp.	Designer, marketer, and	Second lien senior secured	8.50% (Libor + 7.50%/Q)	11/1/2021	:	\$ 66,400
9655 International Blvd.	distributor of rain and cold	loan				
Cincinnati, OH 45246	weather products					
Infilaw Holding, LLC	Operator of for-profit law	First lien senior secured		1/31/2017	:	\$ (29)
1100 5th Avenue South, Suite 301	schools	revolving loan				
Naples, FL 34102		First lien senior secured loan	11.50% (Libor + 8.50% Cash, 2.00% PIK/Q)	1/31/2017	:	\$ 3,410
		Series A preferred units	11.50% (Libor + 8.50% Cash, 2.00% PIK/Q)			\$ 113,650
		Series B preferred units			6.67%	
Instituto de Banca y Comercio, Inc. & Leeds IV Advisors, Inc.	Private school operator	First lien senior secured loan Senior preferred series A-1	10.50% PIK (Libor + 9.00%/Q)	12/31/2018	83.50%	\$ 1,714 \$ 90,279

Calle Santa Ana 1660 Santurce, Puerto Rico 00909		shares Series B preferred stock Series C preferred stock Common stock			5.00% \$ 3.98% \$ 4.02% \$	
Interactions Corporation	Developer of a speech	Second lien senior secured	9.85% (Libor + 8.85%/Q)	7/1/2019	\$	25,000
31 Hayward Street, Suite E	recognition software based	loan				
Franklin, MA 02038	customer interaction system	Warrant			0.30% \$	290(2)
Intermedix Corporation	Revenue cycle management	Second lien senior secured	9.25% (Libor + 8.25%/Q)	6/27/2020	\$	107,520
6451 N. Federal Highway, Suite 1000 Fort Lauderdale, FL 33308	provider to the emergency healthcare industry	loan				
Ioxus, Inc	Manufacturer of energy		10.00% Cash, 2.00% PIK	6/1/2018	\$	8,687
18 Stadium Circle Oneonta, NY 13820	storage devices	loan Warrant Warrant			3.61% \$ 8.06% \$	216(2) (2)
iPipeline, Inc., Internet Pipeline, Inc. and iPipeline Holdings, Inc.	Provider of SaaS-based software solutions to the	First lien senior secured revolving loan		8/4/2022	\$	(30)
222 Valley Creek Blvd, Suite 300	insurance and financial	First lien senior secured loan	8.25% (Libor + 7.25%/Q)	8/4/2022	\$	71,640
Exton, PA 19341	services industry	Preferred stock Common stock			0.73% \$ 0.64% \$	2,179 22
IronPlanet, Inc. 3825 Hopyard Road, Suite 250 Pleasanton, CA 94588	Online auction platform provider for used heavy equipment	Warrant			7.60% \$	203(2)
ISS Compressors Industries, Inc., ISS Valves	Provider of repairs,	First lien senior secured loan		6/5/2018	\$	(31)
Industries, Inc., ISS Motors Industries, Inc., ISS	refurbishments and services	First lien senior secured loan	7.00% (Libor + 6.00%/Q)	6/5/2018	\$	2,369
Machining Industries, Inc., and ISS Specialty Services Industries, Inc. 875 North Michigan Avenue Suite 4020 Chicago, Illinois 60611	to the broader industrial end user markets	First lien senior secured loan	7.00% (Libor + 6.00%/Q)	6/5/2018	\$	32,627
Itel Laboratories, Inc.	Data services provider	First lien senior secured		6/29/2018	\$	(32)
6745 Phillips Industrial	for building materials to	revolving loan				
Boulevard Jacksonville, FL 32256	property insurance industry	Preferred units			1.80% \$	1,181

Company Ivy Hill Asset Management, L.P.(4) 2000 Avenue of the Stars, 12th Floor Los Angeles, CA 90067	Business Description Asset management services	<b>Investment</b> Member interest	Interest(1)	Maturity Date	% of Class Held at 3/31/2016 F: 100.00% \$	air Value 232,937
Javlin Three LLC, Javlin Four LLC, and Javlin Five LLC 1414 Harney Street Suite 440 Omaha, NE 68102	Asset-backed financial services company	First lien senior secured revolving loan	10.43% (Libor + 10.00%/Q)	6/24/2017	\$	40,832
Joule Unlimited Technologies, Inc. and Stichting Joule Global Foundation 18 Crosby Drive Bedford, MA 01730	Renewable fuel and chemical production developer	First lien senior secured loan Warrant	10.00% (Libor + 9.00%/M)	10/1/2018	\$ 2.17% \$	7,985
K2 Pure Solutions Nocal, L.P. 260 Queen Street West, 4th Floor	Chemical producer	First lien senior secured revolving loan		2/19/2021	\$	(33)
Toronto, ON M5V 1Z8  Canada		First lien senior secured loan	7.00% (Libor + 6.00%/Q)	2/19/2021	\$	52,975
Kettle Cuisine, LLC	Manufacturer of fresh	Second lien senior	10.75%	2/21/2022	\$	28,500
	refrigerated and frozen	secured loan	(Libor + $9.75\%/Q$ )	2/21/2022	Ψ	26,300
330 Lynnway Lynn, MA 01901	food products	ioan				
KeyImpact Holdings, Inc. and	Foodservice sales and	First lien senior secured		11/16/2021	\$	(34)
JWC/KI Holdings, LLC	marketing agency		7.13% (Libor + 6.13%/Q)	11/16/2021	\$	46,134
1701 Crossroads Dr. Odenton, MD 21113		loan Membership units			5.13% \$	5,727
Kinestral Technologies, Inc.	Designer of adaptive,	First lien senior secured loan	8.75% (Libor + 7.75%/M)	10/1/2018	\$	10,000
400 East Jamie Court, Suite 201	dynamic glass for the	Warrant			1.17% \$	151(2)
South San Francisco, CA 94080	commercial and residential markets.	Warrant			0.61% \$	(2)
KPS Global LLC	Manufacturer of		9.61% (Libor + 8.61%/Q)	12/4/2020	\$	40,000
4201 N Beach St	walk-in cooler and freezer	loan				
Fort Worth, TX 76137	systems					
La Paloma Generating Company, LLC 24 Waterway Avenue, Suite 800 Houston, TX 77380	Natural gas fired, combined cycle plant operator	Second lien senior secured loan		2/20/2020	\$	2,100
Lakeland Tours, LLC	Educational travel	First lien senior secured		2/10/2022	\$	(35)
218 West Water Street, Suite 400	provider	revolving loan				

	9	9				
Charlottesville, VA 22902			5.75% (Libor + 4.75%/Q)	2/10/2022	\$	19,083
		loan First lien senior secured loan	10.45% (Libor + 9.45%/Q)	2/10/2022	\$	43,707
LBP Intermediate Holdings LLC	Manufacturer of paper and	First lien senior secured		7/10/2020	\$	(36)
1325 S. Cicero Ave. Cicero, IL 60804	corrugated foodservice packaging	revolving loan First lien senior secured loan	6.50% (Libor + 5.50%/Q)	7/10/2020	\$	24,555
Liquid Light, Inc.	Developer and licensor of	First lien senior secured loan	10.00% (Libor + 9.00%/M)	11/1/2017	\$	2,444
11 Deer Park Drive, Suite 121	process technology for	Warrant	(21001 : 5100767111)		1.00% \$	74(2)
Monmouth Junction, NJ 08852	conversion of carbon dioxide into major chemicals					
Liquid Robotics, Inc.	Ocean data services provider	First lien senior secured loan	9.00% (Libor + 8.00%/M)	5/1/2019	\$	4,950
1329 Moffett Park Drive Sunnyvale, CA 94089	utilizing long duration, autonomous surface vehicles	Warrant			0.17% \$	72(2)
LM Acquisition Holdings, LLC	Developer and	Class A units			0.89% \$	1,725
6415 Northwest Drive, Unit 11 Mississauga, ON L4V 1X1 Canada	manufacturer of medical equipment					
Lonestar Prospects, Ltd.	Sand proppant producer and	First lien senior secured loan	8.50% (Libor + 6.50% Cash,	9/18/2018	\$	69,827
4413 Carey Street Fort Worth, TX 76119	distributor to the oil and natural gas industry		1.00% PIK/Q)			
LSQ Funding Group, L.C. and LM LSQ	Asset based lender	Senior subordinated loan		6/25/2021	\$	(37)
Investors LLC		Senior subordinated loan	10.50%	6/25/2021	\$	30,000
2600 Lucien Way, Suite 100 Maitland, Florida 32751		Membership units			2.57% \$	2,999
MacLean-Fogg Company and MacLean-Fogg	Manufacturer and supplier	Senior subordinated loan	10.50% Cash, 3.00% PIK	10/9/2025	\$	97,716
Holdings, L.L.C. 1000 Allanson Road Mundelein, IL 60060	1.1	Preferred units	4.50% Cash, 9.25% PIK		93.58% \$	72,410
Market Track Holdings, LLC	Business media	Preferred stock			1.50% \$	2,418
10 S. Wacker Drive, Suite 2550 Chicago, IL 60606	consulting services company	Common stock			1.50% \$	2,247
		138				

Company Massage Envy, LLC	Business Description Franchisor in the	<b>Investment</b> First lien senior secured	Interest(1)	Maturity Date 9/26/2018		Fair Valu	e (38)
14350 N. 87th Street Suites 200, 205 and 230	massage industry	revolving loan First lien senior secured loan	8.50% (Libor + 7.25%/Q)	9/26/2018		\$ 73,912	2
Scottsdale, AZ 85260		Common stock			2.00%	\$ 5,378	8
Matrixx Initiatives, Inc. and Wonder	Developer and marketer of	Warrant			4.56%	\$ 1,369	9(2)
Holdings Acquisition Corp.	OTC healthcare products	Warrant			5.00%	\$ 613	3(2)
8515 E. Anderson Dr. Scottsdale, AZ 85255							
Maximus Holdings, LLC 4675 MacArthur Court	Provider of software simulation tools and related	Warrant			15.00%	\$	(2)
Newport Beach, CA 92660	Services	Class A units			0.59%	¢ 1.25′	<b>1</b>
MC Acquisition Holdings I, LLC 825 East Gate Blvd. Garden City, NY 11530	Healthcare professional provider	Class A units			0.39%	\$ 1,352	2
McKenzie Sports	Designer, manufacturer	First lien senior secured		9/18/2020		\$	(39)
Products, LLC 1910 Saint Luke's Church Road	and distributor of	revolving loan		)/10/2020		Ψ	(37)
Salisbury, NC 28146	hunting-related supplies	First lien senior secured loan		9/18/2020		\$	(40)
		First lien senior secured loan	6.75% (Libor + 5.75%/Q)	9/18/2020		\$ 81,120	0
Microstar Logistics LLC, Microstar Global	Keg management solutions	Second lien senior secured	8.50% (Libor + 7.50%/Q)	12/14/2018		\$ 142,500	0
Asset Management LLC, and MStar Holding Corporation 5299 DTC Blvd., Suite 510 Greenwood Village, CO 80111	provider	loan Common stock			3.47%	\$ 7,433	5
Ministry Brands, LLC and MB Parent	Software and payment	First lien senior secured loan	10.37% (Libor + 9.37%/Q)	11/20/2021		\$ 49,19	1
Holdings, LLC	services provider to faith-	First lien senior secured loan	10.37% (Libor + 9.37%/Q)	11/20/2021		\$ 25,192	2
14488 Old Stage Rd Lenoir City, Tennessee 37772	based institutions	Class A common units	(Libbi 1 7.31 /0/Q)		0.78%	\$ 2,13	1
Moxie Liberty LLC	Gas turbine power generation	First lien senior secured loan	7.50% (Libor + 6.50%/Q)	8/21/2020		\$ 33,250	0
4100 Spring Valley, Suite 1001 Dallas, TX 75244	facilities operator						
Moxie Patriot LLC	Gas turbine power generation	First lien senior secured loan	6.75% (Libor + 5.75%/Q)	12/21/2020		\$ 32,37	5
4100 Spring Valley, Suite 1001 Dallas, TX 75244	facilities operator	ioan					
Multi-Ad Services, Inc.(3) 1720 W. Detweiller Drive Peoria, IL 61615	Marketing services and software provider	Preferred units Common units			13.95% 7.48%		2
MVL Group, Inc.(4)	Marketing research provider	Senior subordinated loan		7/8/2012		\$ 220	6

1061 E. Indiantown Road, Suite 300 Jupiter, FL 33477		Common stock			56.10% \$	
MW Dental Holding Corp. 680 Hehli Way	Dental services provider	First lien senior secured revolving loan	8.50% (Libor + 7.00%/Q)	4/12/2018	\$	2,000(41)
PO Box 69		First lien senior secured loan	8.50% (Libor + 7.00%/Q)	4/12/2018	\$	117,532
Mondovi, WI 54755						
MWI Holdings, Inc.	Manufacturer of engineered	First lien senior secured loan	7.38% (Libor + 6.13%/Q)	3/27/2019	\$	9,377
101 Godfrey Street	springs, fasteners, and	First lien senior secured	7.63%(Base	3/27/2019	\$	24
P.O. Box 7008	other precision components	loan First lien senior secured loan	Rate + 4.13%/Q) 9.38% (Libor + 8.13%/Q)	3/27/2019	\$	47,981
Logansport, IN 46947						
My Health Direct, Inc. 4322 Harding Pike	Healthcare scheduling exchange software solution	First lien senior secured revolving loan		9/18/2016	\$	(42)
Nashville, TN 37205	provider	First lien senior secured loan	10.75%	1/1/2018	\$	2,200
		Warrant			4.85% \$	40(2)
Napa Management Services	Anesthesia management		9.95% (Libor + 8.95%/Q)	2/28/2019	\$	70,000
Corporation 68 South Service Road, Suite 350 Melville, NY 11747	services provider	loan Common units			8.90% \$	20,035
NAS, LLC, Nationwide Marketing Group, LLC and Nationwide Administrative Services, Inc.	Buying and marketing services organization for	Second lien senior secured loan	9.75% (Libor + 8.75%/Q)	12/1/2021	\$	23,136
110 Oakwood Dr., Suite 200 Winston-Salem, NC 27103	appliance, furniture and consumer electronics dealers					
Netsmart Technologies, Inc. and NS Holdings, Inc.	Healthcare technology provider	Second lien senior secured loan	10.50% (Liber + 9.50%/O)	8/27/2019	\$	90,000
4950 College Boulevard Overland Park, KS 66211	provider	Common stock	(Libor + 9.50%/Q)		2.02% \$	8,891
New Trident Holdcorp, Inc.	Outsourced mobile	Second lien senior	10.25%	7/31/2020	\$	76,800
505 Hamilton Ave, Suite 200	diagnostic healthcare service provider	secured loan	(Libor + 9.00%/Q)			
Palo Alto, CA 94301	provider					
		139				

			T	Maturity	% of Class Held at		
Company Niagara Fiber Intermediate Corp.	Business Description Manufacturer of insoluble	Investment First lien senior secured	Interest(1) 6.75% (Libor + 5.50%/Q)	<b>Date</b> 5/27/2018	3/31/2016	Fai:	r Value 1,505(43)
50 Bridge Street North Tonawanda, NY 14120	fiber filler products	revolving loan First lien senior secured loan	6.75% (Libor + 5.50%/Q)	5/27/2018		\$	1,144
			6.75% (Libor + 5.50%/Q)	5/27/2018		\$	10,919
Nodality, Inc.	Biotechnology company	First lien senior secured loan		5/1/2016		\$	2,266
170 Harbor Way, Suite 200		First lien senior secured loan		5/1/2016		\$	1,555
South San Francisco, CA 94080		Warrant			0.57%	\$	(2)
Nordco Inc.	Manufacturer of railroad	First lien senior secured	8.75%(Base Rate + 5.25%/Q)	8/26/2020		\$	3,308(44)
245 West Forest Hill Avenue Oak Creek, WI 53154	maintenance-of-way machinery	revolving loan First lien senior secured loan	7.25% (Libor + 6.25%/Q)	8/26/2020		\$	68,684
		First lien senior secured loan	8.75%(Base Rate + 5.25%/Q)	8/26/2020		\$	173
Oak Parent, Inc.	Manufacturer of athletic	First lien senior secured loan	7.61% (Libor + 7.00%/Q)	4/1/2018		\$	10,430
425 Park 20 W Grovetown, GA 30813	apparel						
OmniSYS Acquisition Corporation, OmniSYS, LLC, and OSYS Holdings, LLC	Provider of technology-enabled solutions to	First lien senior secured revolving loan		11/21/2018		\$	(45)
15950 Dallas Parkway Suite 350	pharmacies	First lien senior secured loan	8.50% (Libor + 7.50%/Q)	11/21/2018		\$	19,062
Dallas, TX 75248		Limited liability company membership interest			1.57%	\$	1,051
OpenSky Project, Inc. and OSP Holdings, Inc.	Social commerce platform	First lien senior secured loan	10.00%	9/1/2017		\$	1,800
18 West 18th Street New York, NY 10011	operator	Warrant			3.00%	\$	(2)
Orion Foods, LLC(4)	Convenience food service	First lien senior secured loan		9/30/2015		\$	549
2930 W. Maple Street	retailer	Second lien senior secured		9/30/2015		\$	
Sioux Falls, SD 57118		loan Preferred units Class A common units Class B common units			93.53% 100.00% 25.00%	\$	
Osmose Holdings, Inc.	Provider of structural	Second lien senior secured	8.75% (Libor + 7.75%/Q)	8/21/2023		\$	24,250
635 Highway 74 S	integrity management services	loan					
Peachtree City, GA 30269	to transmission and distribution infrastructure						
OTG Management, LLC	Airport restaurant operator		8.75% (Libor + 7.25%/Q)	12/11/2017		\$	2,300(46)
352 Park Avenue South New York, NY 10010		revolving loan	8.75% (Libor + 7.25%/Q)	12/11/2017		\$	12,506

		loan First lien senior secured loan	8.75% (Libor + 7.25%/Q) 8.75% (Libor + 7.25%/Q)	12/11/2017 12/11/2017 12/11/2017	\$ \$ \$ 4.44% \$ 7.73% \$	22,101 (47) 24,688 11,517 22,975(2)
Panda Power Annex Fund Hummel Holdings II LLC	Gas turbine power generation facilities	Senior subordinated loan	12.00% PIK	10/27/2016	\$	75,820
5001 Spring Valley Road, Suite 1150 West Dallast, TX 72544	operator					
Panda Sherman Power, LLC	Gas turbine power generation	First lien senior secured loan	9.00% (Libor + 7.50%/Q)	9/14/2018	\$	28,180
4100 Spring Valley Road, Suite 1001 Dallas, TX 75244	facilities operator	Ioan				
Panda Temple Power II, LLC	Gas turbine power		7.25% (Libor + 6.00%/Q)	4/3/2019	\$	16,758
4100 Spring Valley Road, Suite 1001 Dallas, TX 75244	generation facilities operator	loan				
Panda Temple Power, LLC	Gas turbine power generation	First lien senior secured loan	7.25% (Libor + 6.25%/Q)	3/6/2022	\$	20,295
4100 Spring Valley Road, Suite 1001 Dallas, TX 75244	facilities operator	Ioan				
Paper Source, Inc. and Pine Holdings, Inc.	Retailer of fine and artisanal paper products	First lien senior secured		9/23/2018	\$	(48)
410 N. Milwaukee Chicago, IL 60654		revolving loan First lien senior secured loan	7.25% (Libor + 6.25%/Q)	9/23/2018	\$	9,774
		Class A common stock			3.64% \$	8,021
Partnership Capital Growth Fund I, L.P. 1 Embarcadero Center, Suite 3810 San Francisco, CA 94111	Investment partnership	Limited partnership interest			25.00% \$	692
Partnership Capital Growth Investors III, L.P. 1 Embarcadero Center, Suite 3810 San Francisco, CA 94111	Investment partnership	Limited partnership interest			2.50% \$	3,289
Patterson Medical Supply, Inc.	Distributor of rehabilitation	Second lien senior secured	8.75% (Libor + 7.75%/Q)	8/28/2023	\$	18,430
28100 Torch Parkway, Suite 700 Warrenville, IL 60555	supplies and equipment	loan				
		140				

<b>Company</b> PayNearMe, Inc.	Business Description Electronic cash	<b>Investment</b> First lien senior secured	Interest(1) 9.50% (Libor + 8.50%/M)	Maturity Date 9/1/2019	% of Class Held at 3/31/2016 Fa	nir Value 9,800
292 Gibralter Drive, Suite 104 Sunnyvale, CA 94089	payment system provider	loan Warrant			1.23% \$	206(2)
PCG-Ares Sidecar Investment II, L.P. 1 Embarcadero Center, Suite 3810 San Francisco, CA 94111	Investment partnership	Limited partnership interest			100.00% \$	8,316
PCG-Ares Sidecar Investment, L.P. 1 Embarcadero Center, Suite 3810 San Francisco, CA 94111	Investment partnership	Limited partnership interest			100.00% \$	215
Pelican Products, Inc. 23215 Early Avenue Torrance, CA 90505	Manufacturer of flashlights	Second lien senior secured loan	9.25% (Libor + 8.25%/Q)	4/9/2021	\$	37,200
PERC Holdings 1 LLC 2215 So. York Road Suite 202 Oak Brook, IL 60523	Operator of recycled energy, combined heat and power, and energy efficiency facilities	Class B common units			18.83% \$	21,654
PerfectServe, Inc.	Communications	First lien senior secured		3/1/2020	\$	(49)
1225 East Weisgarber Road,	software platform provider for	loan First lien senior secured	9.00% (Libor + 8.00%/M)	3/1/2020	\$	9,000
Suite 300 Knoxville, TN 37909	hospitals and physician	loan First lien senior secured	9.00% (Libor + 8.00%/M)	7/1/2020	\$	2,000
	practices	loan First lien senior secured loan Warrant	9.00% (Libor + 8.00%/M)	6/1/2021	\$ 4.77% \$	1,000 464(2)
Petroflow Energy Corporation	Oil and gas exploration and	First lien senior secured loan		7/31/2017	\$	18,389
525 S. Main, Suite 1120 Tulsa, OK 74103	production company					
PG-ACP Co-Invest, LLC	Supplier of medical uniforms,	Class A membership units			99.99% \$	2,151
9800 De Soto Avenue	specialized medical footwear	umes				
Chatsworth, CA 91311	and accessories					
PHL Investors, Inc., and PHL Holding Co.(4) 50 Weston Street Hartford, CT 06120	Mortgage services	Class A common stock			100.00% \$	
PhyMED Management LLC	Provider of anesthesia	Second lien senior	9.75% (Libor + 8.75%/Q)	5/18/2021	\$	44,877
110 29th Avenue North, Suite 301 Nashville, TN 37203	services	secured loan				
PIH Corporation	Franchisor of education-based	First lien senior secured	7.00% (Libor + 6.00%/Q)	12/15/2018	\$	621(50)

	3	9				
3660 Cedarcrest Road Acworth, GA 30101	early childhood centers	revolving loan				
Piper Jaffray Merchant Banking Fund I, L.P. 800 Nicollet Mall, Suite 800 Minneapolis, MN 55402	Investment partnership	Limited partnership interest			2.00% \$	1,639
Plantation Products, LLC, Seed Holdings, Inc. and Flora Parent, Inc.	Provider of branded lawn and garden products	Second lien senior secured loan	9.54% (Libor + 8.54%/Q)	6/23/2021	\$	66,000
202 South Washington Street Norton, MA, 02766	products	Common stock			2.56% \$	4,623
PODS, LLC	Storage and warehousing	Second lien senior secured	9.25% (Libor + 8.25%/Q)	2/2/2023	\$	17,500
5585 Rio Vista Drive Clearwater, FL 33760		loan				
Poplicus Incorporated	Business intelligence and	First lien senior secured loan	8.50% (Libor + 7.50%/M)	7/1/2019	\$	4,950
1061 Market Street, Floor 6	market analytics platform for	Warrant			3.23% \$	125(2)
San Francisco, CA 94103	companies that sell to the public sector					
POS I Corp. (fka Vantage Oncology, Inc.)	Radiation oncology care	Common stock			5.08% \$	3,254
1500 Rosecrans Ave, Suite 400 Manhattan Beach, CA 90266	provider					
PowerPlan, Inc. and Project Torque Ultimate Parent	Fixed asset financial management software	Second lien senior secured loan	10.75% (Libor + 9.75%/Q)	2/23/2023	\$	80,000
Corporation 300 Galleria Parkway, Suite 2100	provider	Class A common stock			1.10% \$	6
Atlanta, GA 30339		Class B common stock			1.10% \$	3,039
Powersport Auctioneer Holdings, LLC 13175 Gregg Street Poway, CA 92064	Powersport vehicle auction operator	Common units			2.38% \$	1,232
Primexx Energy Corporation	Privately-held oil and gas	Second lien senior secured	10.00% (Libor + 9.00%/Q)	1/7/2020	\$	112,500
4849 Greenville Ave #1600	exploration and production	loan				
Dallas, TX 75206	company					
R2 Acquisition Corp. 207 NW Park Ave Portland, OR 97209	Marketing services	Common stock			0.33% \$	242
		141				

Company R3 Education, Inc. and EIC	Business Description Medical school operator	<b>Investment</b> Preferred stock	Interest(1)	Maturity Date	% of Class Held at 3/31/2016 F 18.94% \$	air Value 494
Acquisitions Corp. 1750 W. Broadway St. #222 Oviedo, FL 32765		Common membership interest			15.76% \$	29,393
		Warrant			10.00% \$	(2)
RE Community Holdings II, Inc., Pegasus	Operator of municipal	Preferred stock			21.43% \$	
Community Energy, LLC., and MPH Energy Holdings, LP 809 West Hill Street Charlotte, NC 28208	recycling facilities	Limited partnership interest			3.13% \$	
Regent Education, Inc.	Provider of software	First lien senior secured	12.00%	1/1/2018	\$	3,933
12 West Church Street	solutions designed to optimize	loan Warrant	(Libor + 10.00%/M)		5.88% \$	62(2)
Frederick, MD 21701	the financial aid and enrollment processes					
Respicardia, Inc.	Developer of implantable	Warrant			0.19% \$	28(2)
12400 Whitewater Drive, Suite 150 Minnetonka, MN 55343	therapies to improve cardiovascular health					
Restaurant Holding Company, LLC Carretera 165 Km 6.2 Zona Industrial Cataño Cataño, Puerto Rico 00962	Fast food restaurant operator	First lien senior secured loan	8.75% (Libor + 7.75%/Q)	2/28/2019	\$	35,128
Rocket Fuel Inc. 1900 Seaport Blvd.	Provider of open and integrated software for digital	Common stock			0.03% \$	18
Pacific Shores Center Redwood City, CA 94063	marketing optimization					
RuffaloCODY, LLC 1025 Kirkwood Parkway SW	Provider of student fundraising and enrollment	First lien senior secured revolving loan		5/29/2019	\$	(51)
Cedar Rapids, IA 52404	management services					
Sage Products Holdings III, LLC 3909 Three Oaks Road	Patient infection control and preventive care	Second lien senior secured loan	9.25% (Libor + 8.00%/Q)	6/13/2020	\$	108,679
Cary, IL 60013	solutions provider					
Sarnova HC, LLC, Tri-Anim Health Services, Inc., and BEMS Holdings, LLC 333 W. Wacker, Suite 2800 Chicago, IL 60606	Distributor of emergency medical service and respiratory products	Second lien senior secured loan	10.50% (Libor + 9.50%/Q)	7/28/2022	\$	54,000
Saw Mill PCG Partners LLC 8751 Old State Road 60 Sellersburg, IN 47172	Manufacturer of metal precision engineered components	Common units			66.67% \$	
Senior Secured Loan Fund LLC(4)	Co-investment vehicle	Subordinated certificates	8.63% (LIBOR + 8.00%/M)	12/20/2024	\$	1,889,734

	9	9				
2000 Avenue of the Stars, 12th Floor Los Angeles, CA 90067		Member interest			87.50% \$	
Severin Acquisition, LLC 150 Parkshore Drive	Provider of student information system software	First lien senior secured revolving loan		7/31/2021	\$	(52)
Folsom, CA 95630	solutions to the K-12 education market	Second lien senior secured loan	9.75% (Libor + 8.75%/Q)	7/31/2022	\$	4,112
		Second lien senior secured loan	10.25% (Libor + 9.25%/Q)	7/29/2022	\$	3,273
		Second lien senior secured loan	9.75% (Libor + 8.75%/Q)	7/31/2022	\$	14,850
SHO Holding I Corporation	Manufacturer and distributor	Second lien senior secured	9.50% (Libor + 8.50%/Q)	4/27/2023	\$	98,000
250 S. Australian Avenue	of slip resistant footwear	loan				
West Palm Beach, FL 33401						
Shock Doctor, Inc. and Shock Doctor	Developer, marketer and	Second lien senior secured	11.50% (Libor + 10.50%/Q)	10/22/2021	\$	89,425
Holdings, LLC(3) 110 Cheshire Lane, Suite 120	distributor of sports protection equipment	loan Class A preferred units			3.74% \$	5,245
Minnetonka, MN 55305	and accessories.	Class C preferred units			12.20% \$	5,245
SI Holdings, Inc.	Manufacturer of elastomeric	Common stock			1.83% \$	1,757
3701 Conant St.	parts, mid-sized composite					
Long Beach, CA 90808	structures, and composite tooling					
Simpson Performance	Provider of motorsports		9.80% (Libor + 8.80%/Q)	2/20/2020	\$	24,506
Products, Inc. 328 FM 306 New Braunels, TX 78130	safety equipment	loan				
SK SPV IV, LLC	Collision repair site	Series A common stock			76.92% \$	2,663
600 N. Central Expressway, Suite #4000 Richardson, TX 75080	operators	Series B common stock			76.92% \$	2,663
SocialFlow, Inc.	Social media	First lien senior secured	9.50% (Libor + 8.50%/M)	8/1/2019	\$	4,000
52 Vanderbilt Avenue, 12th Floor	optimization platform provider	loan Warrant			1.95% \$	25(2)
New York, NY 10017						
		142				

### Table of Contents

Company Sonian Inc.	Business Description Cloud-based email	<b>Investment</b> First lien senior secured	Interest(1) 9.00% (Libor + 8.00%/M)	Maturity Date 9/1/2019		Fair Value \$ 7,500
201 Jones Road Waltham, MA 02451	archiving platform	loan Warrant			1.14%	\$ 93(2)
Spin HoldCo Inc.	Laundry service and	Second lien senior secured	8.00% (Libor + 7.00%/Q)	5/14/2020	:	\$ 133,000
303 Sunnyside Blvd., Suite 70 Plainview, NY 11803	equipment provider	loan				
Startec Equity, LLC(4)	Communication services	Member interest			100.00%	\$
2000 Avenue of the Stars, 12th Floor Los Angeles, CA 90067						
Surface Dive, Inc.	SCUBA diver training and	Second lien senior secured	9.00% (Libor + 8.00%/Q)	1/29/2022	:	\$ 53,686
30151 Tomas St. Rancho Santa Margarita, CA 92688	certification provider	loan Second lien senior secured loan	10.25% (Libor + 9.25%/Q)	1/29/2022	;	\$ 72,000
TA THI Buyer, Inc. and TA THI Parent, Inc. 1901 East Ellsworth Road Ann Arbor, MI 48108	Collision repair company	Series A preferred stock			2.24%	\$ 9,852
Talari Networks, Inc.	Networking equipment	First lien senior secured loan	9.75% (Libor + 8.75%/M)	12/1/2018	:	\$ 6,000
1 Almaden Blvd, Suite 200 San Jose, CA 95113	provider	Warrant			1.42%	\$ 50(2)
The Greeley Company, Inc. and HCP	Healthcare compliance	Senior subordinated loan		5/17/2015	:	\$
Acquisition Holdings, LLC(4) 600 Fifth Avenue, 17th Floor New York, NY 10020	advisory services	Class A units			28.83%	\$
The Hygenic Corporation	Designer, manufacturer and	Second lien senior secured	9.75% (Libor + 8.75%/Q)	4/11/2021	:	\$ 67,900
1245 Home Avenue	marketer of branded wellness	loan				
Akron, OH 44310	products					
The Step2 Company, LLC(4)	Toy manufacturer	Second lien senior secured	10.00%	9/30/2019	:	\$ 27,583
10010 Aurora-Hudson Road Streetsboro, OH 44241		loan Second lien senior secured loan	10.00%	9/30/2019	:	\$ 4,500
		Second lien senior secured loan		9/30/2019	:	\$ 20,892
		Common units Class B common units Warrant			1.77% : 100.00% : 5.00% :	\$
The Teaching Company, LLC and The Teaching	Education publications	Preferred stock			1.77%	\$ 4,116
Company Holdings, Inc. 4151 Lafayette Center Drive, No. 100 Chantilly, VA 20151	provider	Common stock			3.64%	\$ 11
				5/24/2017	:	\$ 1,792(53)

	· ·	· ·				
Things Remembered, Inc. and TRM Holdings Corporati 5500 Avion Park Drive	Personalized gifts retailer	First lien senior secured revolving loan First lien senior secured loan		5/24/2018	\$	5,538
Highland Heights, OH 44143						
TPTM Merger Corp. 116 American Road	Manufacturer of time temperature indicator	First lien senior secured revolving loan	7.25% (Libor + 6.25%/Q)	9/12/2018	\$	742(54)
Morris Plains, NJ 07950	products	First lien senior secured loan	9.42% (Libor + 8.42%/Q)	9/12/2018	\$	31,680
TraceLink, Inc.	Supply chain management	First lien senior secured	7.50%(Base Rate + 4.00%/M)	12/31/2016	\$	4,400(55)
200 Quannapowitt Parkway	software provider for the	revolving loan				
Wakefield, MA 01880	pharmaceutical industry	First lien senior secured loan	8.50% (Libor + 7.00%/M)	1/1/2019	\$	4,500
		Warrant			12.37% \$	1,041(2)
Transaction Data Systems, Inc.	Pharmacy management	Second lien senior secured	9.25% (Libor + 8.25%/Q)	6/15/2022	\$	26,950
788 Montgomery Avenue Ocoee, FL 34761	software provider	loan				
TWH Water Treatment Industries, Inc., TWH	Wastewater infrastructure	First lien senior secured loan	10.25% (Libor + 9.25%/Q)	10/10/2019	\$	5,370
Filtration Industries, Inc. and TWH	repair, treatment and	First lien senior secured loan		10/10/2019	\$	(56)
Infrastructure Industries, Inc.	filtration holding company	First lien senior secured loan	10.25% (Libor + 9.25%/Q)	10/10/2019	\$	36,400
100 S. Saunders Road, Suite 150 Lake Forest, IL 60045						
U.S. Anesthesia Partners, Inc.	Anesthesiology service	Second lien senior secured	10.25% (Libor + 9.25%/Q)	9/24/2020	\$	23,500
2411 Fountain View Dr., Suite 200	provider	loan				
Houston, TX 77057		Second lien senior secured loan	10.25% (Libor + 9.25%/Q)	9/24/2020	\$	50,000
U.S. Security Associates Holdings, Inc	Security guard service	Second lien senior secured	11.00%	7/28/2018	\$	25,000
200 Mansell Court East, Suite 500 Roswell, GA 30076	provider	loan				
		143				

### Table of Contents

				Maturity	% of Class Held at		
Company UL Holding Co., LLC and Universal Lubricants, LLC(3)	Business Description Manufacturer and distributor of re-refined oil products	Investment Second lien senior secured loan	Interest(1) 3.56%	<b>Date</b> 12/31/2016	3/31/2016	Fai \$	ir <b>Value</b> 11,620
2824 N Ohio	on products	Second lien senior secured	3.56%	12/31/2016		\$	49,283
Wichita, KS 67201		loan Second lien senior secured loan Class A common units Class B-5 common units Class C common units	3.56%	12/31/2016	8.85% 40.50% 8.65%	\$	5,734
		Warrant Warrant Warrant Warrant Warrant Warrant Warrant			8.35% 8.35% 8.35% 8.35% 8.35% 8.35%	\$ \$ \$ \$	(2) (2) (2) (2) (2) (2) (2) (2)
Urgent Cares of America Holdings I, LLC and	Operator of urgent care	First lien senior secured loan	7.00% (Libor + 6.00%/Q)	12/1/2022		\$	13,685(57)
FastMed Holdings I, LLC  935 Shotwell Road, Suite 108	clinics		7.00% (Libor + 6.00%/Q)	12/1/2022	20.00%	\$	53,496 7,907
Clayton, NC 27520		Series A common units Series C common units			1.24% 20.00%	\$	1,262 516
Varsity Brands Holding Co., Inc., Hercules Achievement, Inc., Hercules Achievement	Leading manufacturer and distributor of textiles,	Second lien senior secured loan	9.75% (Libor + 8.75%/Q)	12/11/2022		\$	55,576
Holdings, Inc. and Hercules VB Holdings, Inc. 6745 Lenox Center Court Memphis, TN 38115	apparel & luxury goods	Second lien senior secured loan Common stock	9.75% (Libor + 8.75%/Q)	12/11/2022	1.72%	\$	91,697 4,816
Wempins, 11V 30113		Common stock			1.72%		5,955
Velocity Holdings Corp. 13432 Wards Rd Lynchburg, VA 24501	Hosted enterprise resource planning application management services provider	Common units			6.75%	\$	3,259
VistaPharm, Inc. and Vertice Pharma UK Parent Limited	Manufacturer and distributor of generic	First lien senior secured loan Preferred shares	6.50% (Libor + 5.50%/Q)	12/21/2021	0.35%	\$	5,137 418
630 Central Avenue New Providence, NJ 07974	pharmaceutical products						
VSC Investors LLC 401 Vance Street Los Angeles, CA 90272	Investment company	Membership interest			1.95%	\$	1,158
WASH Multifamily Acquisition Inc. and Coinamatic Canada Inc.	Laundry service and equipment provider	Second lien senior secured loan	8.00% (Libor + 7.00%/Q)	5/14/2023		\$	3,539
3690 Redondo Beach Ave.  Redondo Beach, CA 90278		Second lien senior secured loan	8.00% (Libor + 7.00%/Q)	5/14/2023		\$	20,210
Waste Pro USA, Inc			8.50% (Libor + 7.50%/Q)	10/15/2020		\$	76,531

	•					
2101 West State Road 434, Suite 315 Longwood, FL 32779	Waste management services	Second lien senior secured loan				
WCI-Quantum Holdings, Inc. 770 N. Raddant Rd Batavia, IL 60510	Distributor of instructional products, services and resources	Series A preferred stock			1.27% \$	1,121
Wilcon Holdings LLC 624 South Grand Ave., Suite 1200 Los Angeles, CA 90017	Communications infrastructure provider	Class A common stock			4.72% \$	2,927
WorldPay Group PLC	Payment processing company	C2 shares			0.13% \$	43
The Walbrook Building, 25 Walbrook London EC4N 8AF United Kingdom	Company	Ordinary shares			0.07% \$	5,179
Wrench Group LLC 280 Park Avenue, 36th Floor New York, NY 10017	Provider of essential home services to residential customers	First lien senior secured loan	7.75%(Base Rate + 4.25%/Q)	3/2/2022	\$	10,000
Wyle Laboratories, Inc. and	Provider of specialized	Senior preferred stock	8.00% PIK		0.77% \$	131
Wyle Holdings, Inc. 1960 E. Grand Ave., Suite 900	engineering, scientific	Common stock			0.66% \$	2,598
El Segundo, CA 90245	technical services					
Young Innovations, Inc.	Dental supplies and	Second lien senior secured	9.00% (Libor + 8.00%/Q)	7/30/2019	\$	45,000
13705 Shoreline Court East Earth City, MO 63045	equipment manufacturer	loan				
Zemax, LLC 22908 NE Alder Crest Drive, Suite 100 Redmond, WA 98053	Provider of optical illumination design software to design engineers	First lien senior secured revolving loan		10/23/2019	\$	(58)

All interest is payable in cash unless otherwise indicated. A majority of the variable rate loans to our portfolio companies bear interest at a rate that may be determined by reference to either LIBOR or an alternate Base Rate (commonly based on the Federal Funds Rate or the Prime Rate), at the borrower's option, which resets daily (D), monthly (M), bimonthly (B), quarterly (Q) or semiannually (S). For each such loan, we have provided the current interest rate in effect as of March 31, 2016.

(1)

#### Table of Contents

(21)

(22)

(2) Percentages shown for warrants or convertible preferred stock held represents the percentages of common stock we may own on a fully diluted basis, assuming we exercise our warrants or convert our preferred stock to common stock. (3) As defined in the Investment Company Act, we are an "Affiliate" of this portfolio company because we own 5% or more of the portfolio company's outstanding voting securities. (4) As defined in the Investment Company Act, we are an "Affiliate" of this portfolio company because we own 5% or more of the portfolio company's outstanding voting securities or we have the power to exercise control over the management or policies of such portfolio company (including through a management agreement). In addition, as defined in the Investment Company Act, we "Control" this portfolio company because we own more than 25% of the portfolio company's outstanding voting securities or we have the power to exercise control over the management or policies of such portfolio company (including through a management agreement). (5) Total commitment of \$2,466 remains undrawn as of March 31, 2016. (6) \$21,096 of total commitment of \$22,125 remains undrawn as of March 31, 2016. (7) Total commitment of \$10,000 remains undrawn as of March 31, 2016. (8) \$2,746 of total commitment of \$3,231 remains undrawn as of March 31, 2016. (9) \$2,250 of total commitment of \$7,500 remains undrawn as of March 31, 2016. (10)\$3,815 of total commitment of \$5,000 remains undrawn as of March 31, 2016. (11)Total commitment of \$1,000 remains undrawn as of March 31, 2016. (12)Total commitment of \$26,440 remains undrawn as of March 31, 2016. (13)\$6,000 of total commitment of \$20,000 remains undrawn as of March 31, 2016. (14)\$0 of total commitment of \$4,476 remains undrawn as of March 31, 2016. (15)\$1,493 of total commitment of \$3,734 remains undrawn as of March 31, 2016. (16)Total commitment of \$163 remains undrawn as of March 31, 2016. (17)\$3,300 of total commitment of \$5,000 remains undrawn as of March 31, 2016. (18)\$4,195 of total commitment of \$5,800 remains undrawn as of March 31, 2016. (19)\$2,000 of total commitment of \$4,000 remains undrawn as of March 31, 2016. (20)Total commitment of \$4,932 remains undrawn as of March 31, 2016.

\$2,500 of total commitment of \$4,000 remains undrawn as of March 31, 2016.

Total commitment of \$2,000 remains undrawn as of March 31, 2016. (23)\$3,900 of total commitment of \$5,000 remains undrawn as of March 31, 2016. (24) Total commitment of \$11,515 remains undrawn as of March 31, 2016. (25) Total commitment of \$2,000 remains undrawn as of March 31, 2016. (26)Total commitment of \$6,000 remains undrawn as of March 31, 2016. (27) Total commitment of \$752 remains undrawn as of March 31, 2016. (28) \$4,000 of total commitment of \$5,000 remains undrawn as of March 31, 2016. (29)Total commitment of \$20,000 remains undrawn as of March 31, 2016. (30)Total commitment of \$4,000 remains undrawn as of March 31, 2016. (31) Total commitment of \$5,005 remains undrawn as of March 31, 2016. (32)Total commitment of \$2,500 remains undrawn as of March 31, 2016. (33) Total commitment of \$5,000 remains undrawn as of March 31, 2016. (34) Total commitment of \$12,500 remains undrawn as of March 31, 2016. (35) Total commitment of \$11,910 remains undrawn as of March 31, 2016. (36) Total commitment of \$850 remains undrawn as of March 31, 2016. (37)Total commitment of \$10,000 remains undrawn as of March 31, 2016. (38)Total commitment of \$5,000 remains undrawn as of March 31, 2016. (39)Total commitment of \$4,500 remains undrawn as of March 31, 2016. (40)Total commitment of \$7,500 remains undrawn as of March 31, 2016. (41)\$8,000 of total commitment of \$10,000 remains undrawn as of March 31, 2016. (42)Total commitment of \$1,000 remains undrawn as of March 31, 2016.

\$0 of total commitment of \$1,881 remains undrawn as of March 31, 2016.

\$7,875 of total commitment of \$11,250 remains undrawn as of March 31, 2016.

(43)

(44)

(45)


Total commitment of \$2,500 remains undrawn as of March 31, 2016.

(46)

\$200 of total commitment of \$2,500 remains undrawn as of March 31, 2016.

145

#### **Table of Contents**



Set forth below is a brief description of each portfolio company in which we have made an investment that represents greater than 5% of our total assets as of March 31, 2016.

### Senior Secured Loan Fund LLC

The Senior Secured Loan Fund LLC, or SSLP, was formed in December 2007. We and GE co-invest through the SSLP in first lien senior secured loans of middle-market companies. The SSLP has been capitalized as transactions are completed. All portfolio decisions and generally all other decisions in respect of the SSLP must be approved by an investment committee of the SSLP consisting of representatives of the Company and GE (with approval from a representative of each required). The Company has provided capital to the SSLP in the form of the SSLP Certificates.

In August 2015, GE completed the sale of its U.S. Sponsor Finance business, through which GE had participated with us in the SSLP, to CPPIB. This sale excluded GE's interest in the SSLP, and we and GE continue to operate the SSLP. We and GE no longer have an obligation to present senior secured lending investment opportunities to the SSLP and since June 30, 2015, the SSLP has not made any investments related to new portfolio companies; however, we and GE may provide capital to support the SSLP's funding of existing commitments and other amounts to its portfolio companies. On August 24, 2015, we were advised that GECC, as the holder of the Senior Notes of the SSLP, directed State Street Bank and Trust Company, as trustee of the Senior Notes and the SSLP Certificates, pursuant to the terms of the indenture governing the Senior Notes and the SSLP Certificates, to apply all principal proceeds received by the SSLP from its investments to the repayment of the outstanding principal amount of the Senior Notes until paid in full (prior to the distribution of any such principal proceeds to the holders of the SSLP Certificates, which includes us). GECC had previously elected to waive its right to receive priority repayments on the Senior Notes from principal proceeds in most circumstances. Prior to closing the sale to CPPIB, GE had announced its intention to provide us and CPPIB the opportunity to work together on the SSLP on a go-forward basis. GECC has also stated that if a mutual agreement between us and CPPIB to partner on the SSLP is not reached, it intends to retain its interest in the SSLP and the SSLP would be wound down in an orderly manner. We have been in dialogue with GE and CPPIB to determine if there is an opportunity to work together; however, to date there has been no agreement in respect of the SSLP as a result of these discussions and there can be no assurance that such discussions will continue or any such agreement will be reached. In addition to discussions with CPPIB and GECC, we are also exploring other options with respect to the SSLP's portfolio, although there can be no assurance that we will pursue any of them.

As of March 31, 2016, we and GE had outstanding amounts funded of approximately \$7.6 billion in aggregate principal amount to the SSLP. As discussed above, we anticipate that no new investments will be made by the SSLP and that we and GE will only provide additional capital to support the SSLP's funding of existing commitments and other amounts to its portfolio companies. As of March 31, 2016, the SSLP had

### Table of Contents

commitments to fund delayed draw loans to certain of its portfolio companies of \$145.4 million, which had been approved by the investment committee of the SSLP as described above.

As of March 31, 2016, we had outstanding amounts funded of approximately \$2.0 billion in aggregate principal amount to the SSLP. Additionally, as of March 31, 2016, we had commitments to co-invest in the SSLP for our portion of the SSLP's commitments to fund delayed draw loans to portfolio companies of up to \$23.6 million. As discussed above, it is not anticipated that we will make new investments through the SSLP.

For more information on the SSLP, see "Management's Discussion and Analysis of Financial Condition and Results of Operations Portfolio and Investment Activity Senior Secured Loan Program."

147

### Table of Contents

#### MANAGEMENT

Our business and affairs are managed under the direction of our board of directors. The responsibilities of the board of directors include, among other things, the quarterly valuation of our investments. The size of our board of directors is set at nine members and currently consists of four directors who are "interested persons" of Ares Capital as defined in Section 2(a)(19) of the Investment Company Act and five directors who are not such "interested persons." We refer to the directors who are non-interested persons as our "independent directors." We refer to our directors who are "interested persons" as our "interested directors." Our board of directors elects our officers, who serve at the discretion of the board of directors. The board of directors maintains an audit committee and nominating and governance committee, and may establish additional committees from time to time as necessary.

Under our charter and bylaws, our directors are divided into three classes. Directors are elected for staggered terms of three years each, with the term of office of only one of these three classes of directors expiring each year. Each director will hold office for the term to which he or she is elected and until his or her successor is duly elected and qualifies.

### BOARD OF DIRECTORS, EXECUTIVE OFFICERS AND CERTAIN OTHER OFFICERS

Name, Address and Age(1) Independent Directors	Position(s) Held with Fund	Term of Office and Length of Time Served	Principal Occupation(s) During Past 5 Years	Number of Portfolios in Fund Complex Overseen by Director	Other Directorships of Public or Registered Investment Companies Held by Director During Past 5 Years
Steve Bartlett, 68	Director	Class II Director since 2012 (term expires in 2018)(7)	Since 2012, Mr. Bartlett has been providing strategic independent consulting services to several U.S. corporations. From 1999 to 2012, Mr. Bartlett served as President and Chief Executive Officer of the Financial Services Roundtable.	One(2)	Intersections Inc.
Ann Torre Bates, 57	Director	Class I Director since 2010 (term expires in 2017)	Ms. Bates currently dedicates her time serving on boards of directors of several companies in the financial sector. From 1997 to 2012, Ms. Bates was a strategic and financial consultant, principally with respect to corporate finance matters.	One(2)	Navient Corporation, SLM Corporation, United Natural Foods, Inc., 19 investment companies in the Franklin Templeton Group of Mutual Funds
Daniel G. Kelly, Jr., 64	Director	Class III Director since 2016 (term expires in 2019)	Since 2016, Mr. Kelly has been retired. From 1999 to 2015, Mr. Kelly was a Partner of the law firm of Davis Polk & Wardwell LLP.	One(2)	
Steven B. McKeever, 56	Director	Class I Director since 2012 (term expires in 2017)	Since 1997, Mr. McKeever has been CEO of Hidden Beach Recordings, an independent record label based in Los Angeles, California.	One(2)	
Eric B. Siegel, 58	Director	Class III Director since 2004 (term expires in 2019)	Since 1995, Mr. Siegel has been an independent business consultant providing advice through a limited liability company owned by Mr. Siegel, principally with respect to acquisition strategy and structuring, and the subsequent management of acquired entities.  148	One(2)	El Paso Electric Company

### Table of Contents

Name, Address and Age(1) Interested Directors	Position(s) Held with Fund	Term of Office and Length of Time Served	Principal Occupation(s) During Past 5 Years	Number of Portfolios in Fund Complex Overseen by Director	Other Directorships of Public or Registered Investment Companies Held by Director During Past 5 Years
Michael J Arougheti, 43(3)	Co-Chairman and Director; Executive Vice President	Class I Director since February 2009 (term expires in 2017); Executive Vice President since October 2014 (indefinite term)	Since October 2014, Mr. Arougheti has served as an Executive Vice President of the Company, since July 2014, he has served as Co-Chairman of the board of directors and since February 2009, he has served as a director of the Company. Mr. Arougheti previously served as Chief Executive Officer of the Company from May 2013 to July 2014 and President of the Company from May 2004 to May 2013. Mr. Arougheti is a Co-Founder and President of Ares. He is a Partner of the Ares Credit Group and a member of the Ares Board of Directors and Management Committee. In addition, Mr. Arougheti serves as a member of the Investment Committee of Ares Capital Management, the Ares Credit Group's U.S. and European Direct Lending Investment Committees, the Ares Equity Income Opportunity Strategy Portfolio Review Committee and the Ares Operations Management Group.	One(2)	Ares Management, L.P., Ares Commercial Real Estate Corporation
R. Kipp deVeer, 43(4)	Director and Chief Executive Officer	Class III Director since 2015 (term expires in 2019); Chief Executive Officer since July 2014 (indefinite term)	Since July 2014, Mr. deVeer has served as Chief Executive Officer of the Company. Mr. deVeer previously served as President of the Company from May 2013 to July 2014. Mr. deVeer has served as an officer of Ares Capital Management since 2004. Mr. deVeer joined Ares in May 2004 and currently serves as Co-Head and a Partner of the Ares Credit Group and a member of the Management Committee of Ares. Mr. deVeer is a member of the Investment Committees of Ares Capital Management and the Ares Credit Group's U.S. and European Direct Lending Investment Committees. Mr. deVeer is also a director of Ares Management Limited.	One(2)	
Robert L. Rosen, 69(5)	Director	Class II Director since 2004 (term expires in 2018)(7)	Since February 2016, Mr. Rosen has been a Partner in the Ares Real Estate Group. Mr. Rosen additionally serves as Interim Co-Chief Executive Officer and a director of Ares Commercial Real Estate Corporation. Since August 2005, Mr. Rosen is the managing partner of RLR Capital Partners, which invests principally in the securities of publicly traded North American companies. From 1987 to the present, Mr. Rosen has been CEO of RLR Partners, LLC, a private investment firm with interests in financial services, healthcare, media and multi-industry companies.	One(2)	Ares Commercial Real Estate Corporation, Sapient Corporation
Bennett Rosenthal, 52(6)	Co-Chairman and Director	Class II Director since 2004 (term expires in 2018)(7)	Since July 2014, Mr. Rosenthal has served as Co-Chairman of the board of directors, and previously as Chairman of the board of directors since 2004. Mr. Rosenthal is a Co-Founder of Ares and currently serves as a Partner of Ares, Co-Head of and a Partner in the Ares Private Equity Group and a member of the Ares Board of Directors and Management Committee. Mr. Rosenthal is also a member of the Investment Committees of Ares Capital Management, certain funds managed by the Ares Credit Group, and certain funds managed by the Ares Private Equity Group.	One(2)	Ares Management, L.P., Nortek, Inc., Hanger, Inc.

Number

of Portfolios in

Fund

Overseen by Director Other Directorships of Public or

Registered

Investment

by
Director During
Past 5 Years

Complex Companies Held

### Table of Contents

Name, Address and Age(1) Executive Officers and Certa	Position(s) Held with Fund ain Other Offic	Term of Office and Length of Time Served ers Who Are Not D	Principal Occupation(s) During Past 5 Years irectors
Joshua M. Bloomstein, 42	General Counsel, Vice President and Secretary	General Counsel since January 2010; Secretary since December 2010; Vice President since November 2006 (indefinite terms)	Since January 2010, Mr. Bloomstein has served as General Counsel of the Company, since December 2010, Mr. Bloomstein has served as Secretary of the Company and since November 2006, Mr. Bloomstein has served as Vice President of the Company. He joined Ares in November 2006 and currently serves as a Partner and Co-General Counsel (Credit) and Deputy General Counsel (Corporate) of Ares Management.
Mitchell Goldstein, 49	Co-President	Since July 2014 (indefinite term)	Since July 2014, Mr. Goldstein has served as a Co-President of the Company. Mr. Goldstein previously served as an Executive Vice President of the Company from May 2013 to July 2014. Mr. Goldstein has served as an officer of Ares Capital Management since 2005. Mr. Goldstein joined Ares in May 2005 and currently serves as a Partner of the Ares Credit Group and a member of the Management Committee of Ares. Mr. Goldstein is a member of the Investment Committees of Ares Capital Management, the Ares Credit Group's U.S. Direct Lending Investment Committee and the Ivy Hill Asset Management Investment Committee.
Miriam Krieger, 40	Chief Compliance Officer	Since July 2011 (indefinite term)	Since July 2011, Ms. Krieger has served as Chief Compliance Officer of the Company, and currently serves as a Managing Director and Deputy Chief Compliance Officer within the Ares Compliance Group.
Scott C. Lem, 38	Chief Accounting Officer, Vice President and Treasurer	Chief Accounting Officer since December 2013; Vice President and Treasurer since May 2013 (indefinite terms)	Since December 2013, Mr. Lem has served as Chief Accounting Officer of the Company and since May 2013, Mr. Lem has served as Vice President and Treasurer of the Company. Mr. Lem previously served as Assistant Treasurer of the Company from May 2009 to May 2013. Mr. Lem is a Managing Director and Chief Accounting Officer, Credit (Direct Lending) in the Ares Finance Department.
Michael McFerran, 44	Vice President and Assistant Treasurer	Since March 2015 (indefinite terms)	Since April 2015, Mr. McFerran has served as Vice President and Assistant Treasurer of the Company. Mr. McFerran joined Ares in March 2015 and serves as a member of the Ares Operations Management Group and the Ares Enterprise Risk Committee. Prior to joining Ares, Mr. McFerran was a Managing Director at KKR where he was Chief Financial Officer of KKR's credit business and Chief Operating Officer and Chief Financial Officer of KKR Financial Holdings LLC.
Daniel F. Nguyen, 44	Vice President and Assistant Treasurer	Vice President since January 2011 and Assistant Treasurer since May 2013 (indefinite terms)	Since January 2011, Mr. Nguyen has served as Vice President of the Company and since May 2013, Mr. Nguyen has served as Assistant Treasurer of the Company. From September 2012 to May 2013, Mr. Nguyen served as Treasurer of the Company. Mr. Nguyen joined Ares in August 2000 and currently serves as Executive Vice President, Chief Financial Officer and Treasurer of the Ares Private Equity Group. Mr. Nguyen also currently serves as Treasurer of Ares Commercial Real Estate Corporation.

#### **Table of Contents**

Name, Address and Age(1) Penni F. Roll, 50	Position(s) Held with Fund Chief Financial Officer	Term of Office and Length of Time Served Since December 2010 (indefinite term)	Principal Occupation(s) During Past 5 Years Since December 2010, Ms. Roll has served as Chief Financial Officer of the Company. Ms. Roll is the Chief Financial Officer of the Ares Credit Group and a member of the Ares Enterprise Risk Committee. Ms. Roll also currently serves as Chief Financial Officer of Ares Dynamic Credit Allocation Fund, Inc. and as Partner Finance of Ares Capital Management.	Number of Portfolios in Fund Complex Overseen by Director	Other Directorships of Public or Registered Investment Companies Held by Director During Past 5 Years
Michael L. Smith, 44	Co-President	Since July 2014 (indefinite term)	Since July 2014, Mr. Smith has served as a Co-President of the Company. Mr. Smith previously served as an Executive Vice President of the Company from May 2013 to July 2014. Mr. Smith has served as an officer of Ares Capital Management since 2004. Mr. Smith joined Ares in May 2004 and currently serves as a Partner of the Ares Credit Group and a member of the Management Committee of Ares. Mr. Smith is a member of the Investment Committees of Ares Capital Management, the Ares Credit Group's U.S. Direct Lending Investment Committee and the Ivy Hill Asset Management Investment Committee.		
Michael D. Weiner, 63	Vice President	Since September 2006 (indefinite term)	Since September 2006, Mr. Weiner has been Vice President of the Company. Mr. Weiner currently serves as Executive Vice President and Chief Legal Officer of Ares Management GP LLC, Ares' general partner, Partner and General Counsel in the Ares Legal Group and a member of the Ares Management Committee. He additionally is a member of the Ares Operations Management Group and the Ares Enterprise Risk Committee. Mr. Weiner has also served as Vice President and General Counsel of Ares Commercial Real Estate Corporation since March 2012 and Vice President and Assistant Secretary of Ares Dynamic Credit Allocation Fund, Inc. since October 2012.		

- (1)
  The business address of Messrs. Arougheti, Bloomstein, deVeer, Goldstein, Rosen and Smith and Ms. Roll is c/o Ares Capital Corporation, 245 Park Avenue, 44th Floor, New York, New York 10167. The business address of Ms. Krieger is c/o Ares Capital Corporation, 2200 Pennsylvania Avenue, NW, Suite 400 East, Washington, DC 20037. The business address of each other director, executive officer and listed officer is c/o Ares Capital Corporation, 2000 Avenue of the Stars, 12th Floor, Los Angeles, California 90067.
- (2) Including the Company.
- (3)

  Mr. Arougheti is an interested director because he is an Executive Vice President of the Company, is on the Investment Committee of our investment adviser, is a Co-Founder and President of Ares and serves on the Board of Directors and Management Committee of Ares.
- (4)

  Mr. deVeer is an interested director because he is the Chief Executive Officer of the Company, is an officer of and on the Investment Committee of our investment adviser, and serves on the Management Committee of Ares.
- (5)
  Mr. Rosen is an interested director because he is a Partner of Ares.
- (6)
  Mr. Rosenthal is an interested director because he is on the Investment Committee of our investment adviser, is a Co-Founder and Partner of Ares and serves on the Board of Directors and Management Committee of Ares.

(7)

Each of the Class II directors received the affirmative vote of over 95% of the shares voted at the 2015 Annual Meeting of Stockholders but did not receive the affirmative vote of holders of at least a majority of the shares outstanding and entitled to vote at such meeting. Accordingly, pursuant to Maryland law, they have continued and will continue to serve as directors of the Company until their successors are duly elected and qualify.

### Biographical Information and Discussion of Experience and Qualifications, etc.

#### Directors

As described below under "Committees of the Board of Directors Nominating and Governance Committee," the board of directors has identified certain desired attributes for director nominees. Each of our directors has demonstrated high character and integrity, superior credentials and recognition in his or her respective field and the relevant expertise and experience upon which to be able to offer advice and guidance to our management. Each of our directors also has sufficient time available to devote to the affairs of the Company, is able to work with the other members of the board

#### **Table of Contents**

of directors and contribute to the success of the Company and can represent the long-term interests of the Company's stockholders as a whole. Our directors have been selected such that the board of directors represents a range of backgrounds and experience. Set forth below is biographical information of each director, including a discussion of such director's particular experience, qualifications, attributes or skills that lead us and our board of directors to conclude, as of the date of this prospectus, that such individual should serve as a director, in light of the Company's business and structure.

#### **Independent Directors**

Steve Bartlett, 68, has served as a director of the Company since 2012 and currently serves on the audit committee. Mr. Bartlett has been a consultant since 2012, providing strategic independent consulting services to several U.S. corporations, From 1999 to 2012, Mr. Bartlett served as President and Chief Executive Officer of the Financial Services Roundtable. Mr. Bartlett currently sits on the board of directors of the Homeownership Preservation Foundation (HPF), In 2001, Mr. Bartlett served on the President's Commission on Excellence in Special Education, Mr. Bartlett previously served as the Mayor of Dallas, Texas from 1991 to 1995, a member of the United States Congress from 1983 to 1991, and a member of the Dallas City Council from 1977 to 1981. Mr. Bartlett also founded Meridian Products Corporation, a manufacturer of injection molded plastics in 1976. Mr. Bartlett previously served on the Board of Governors of the National YMCA, the board of directors of BIPAC and Easter Seals of Greater Washington, DC, and the board of directors for the following companies: Centene Corporation (NYSE), IMCO Recycling, Inc. (NYSE), KB Home Corporation (NYSE), Sun Coast Industries (NYSE), Dallas Can! and Grace Presbyterian Village. Mr. Bartlett also served as co-chair of Character Counts of Dallas and chair of the Trinity Trails. Mr. Bartlett also served on the Dallas-Fort Worth International Airport Board. Mr. Bartlett currently serves on the board of directors of Intersections Inc. (NASDAQ). Mr. Bartlett graduated from the University of Texas at Austin in 1971, later serving as a guest lecturer at the Lyndon B. Johnson School of Public Affairs. We believe that Mr. Bartlett's experience serving as President and Chief Executive Officer of the Financial Services Roundtable, his experience in politics (including serving as the Mayor of Dallas, Texas, a member of the United States Congress and a member of the Dallas City Council) and his service as a director of public and private companies provides the board of directors with key experience and insight to the Company, especially with respect to issues specific to boards of directors of public companies and companies in the financial services industry.

Ann Torre Bates, 57, has served as a director of the Company since 2010 and is currently the chairperson of the audit committee. Ms. Bates currently dedicates her time serving on the boards of directors of several companies primarily in the financial sector. From 1997 to 2012, Ms. Bates was a strategic and financial consultant, principally with respect to corporate finance matters. From 1995 to 1997, Ms. Bates served as Executive Vice President, Chief Financial Officer and Treasurer of NHP, Inc., a national real estate services firm. From 1991 to 1995, Ms. Bates was Vice President and Treasurer of US Airways, and held various finance positions from 1988 to 1991. She currently serves on the board of directors of Navient Corporation and United Natural Foods, Inc. and is a director or trustee of 19 investment companies in the Franklin Templeton Group of Mutual Funds. She previously served as a director of Allied Capital Corporation from 2003 to 2010 and SLM Corporation from 1997 to 2014. Ms. Bates holds a B.B.A. in Accountancy from the University of Notre Dame and an M.B.A. in Finance and Economics from Cornell University. We believe that Ms. Bates' experience serving as a director of other public companies in the financial sector, as well as her past experience as a chief financial officer, provides the board of directors and, specifically, the audit committee of the board of directors with valuable knowledge and insight in the financial services sector as well as experience in financial and accounting matters.

**Daniel G. Kelly, Jr.**, 64, has served as a director of the Company since May 2016. Mr. Kelly was a Partner of Davis Polk & Wardwell LLP, an international law firm, from 1999 to 2015, co-founding

#### **Table of Contents**

its Silicon Valley office in 1999. During his time at Davis Polk, Mr. Kelly had an extensive corporate practice representing companies, private equity funds and financial institutions in a broad array of complex transactions, and also acted as a senior advisor to boards and special committees on numerous sensitive matters. Prior to joining Davis Polk, Mr. Kelly was a senior officer of a major investment banking firm, the chief legal officer of a NYSE-listed corporation and a partner involved in management of two other law firms. Mr. Kelly graduated *magna cum laude* with a B.A. in History from Yale University and received his J.D. from Columbia University School of Law where he served as Notes and Comments Editor of the *Columbia Law Review*. We believe that Mr. Kelly's experience practicing as a corporate lawyer, including his substantial experience in providing advice and counsel on corporate governance and securities law matters to numerous public company clients in a wide variety of industries, provides the board of directors with unique insight on its duties and responsibilities.

Steven B. McKeever, 56, has served as a director of the Company since 2012 and is currently the chairperson of the nominating and governance committee. Mr. McKeever is the CEO of Hidden Beach Recordings, an independent record label based in Los Angeles, California, which Mr. McKeever founded in 1997. From 1991 to 1995, Mr. McKeever was with Motown Records, where he served as Executive Vice President of Talent and Creative Affairs from 1993 to 1995 and Senior Vice President of Artists and Repertoire from 1991 to 1993. In 1992, Mr. McKeever created MoJAZZ Records, a subsidiary of Motown Records and served as its President. In 1993, he was instrumental in the sale of Motown Records to PolyGram Records. Mr. McKeever eventually left Motown Records in 1995 to work on his own entrepreneurial projects. Mr. McKeever began his career at the law firm of Irell & Manella LLP in Los Angeles as an entertainment lawyer. In 2011, Mr. McKeever served as the Executive Producer of Entertainment for the dedication of the Martin Luther King, Jr. Memorial in Washington, D.C. Mr. McKeever currently serves as a director of several organizations, including College Bound (Chairman), African Ancestry.com and The Pacific Institute Spirit Board. He served as a Governor of the Los Angeles Chapter of The National Academy of Recording Arts and Sciences (a/k/a The GRAMMYs) from 2001 to 2003 and 2008 to 2010 and gives generous time to various charitable organizations such as The City of Hope. Mr. McKeever received his B.S. from the University of Illinois at Urbana Champaign and received his J.D. from Harvard Law School. We believe that Mr. McKeever's diversity of experiences, in particular his small business and entrepreneurial experience, provides the board of directors with unique insight and expertise into the management of small and middle-market companies.

Eric B. Siegel, 58, has served as a director of the Company since 2004 and has been the lead independent director of the board of directors since 2010. Mr. Siegel currently serves on the audit committee and the nominating and governance committee. Since 1995, Mr. Siegel has been an independent business consultant providing advice through a limited liability company owned by Mr. Siegel, principally with respect to acquisition strategy and structuring, and the subsequent management of acquired entities. Mr. Siegel is currently a member of the Advisory Board of and Special Advisor to the Chairman of the Milwaukee Brewers Baseball Club, to which he devotes the bulk of his time, and a director and Chairman of the Executive Committee and Nominating and Governance Committee and member of the Audit Committee of El Paso Electric Company, a NYSE publicly traded utility company. Mr. Siegel is also a past member of the boards of directors of a number of public and private companies, including Kerzner International Ltd. Mr. Siegel is a retired limited partner of Apollo Advisors, L.P. and Lion Advisors, L.P., private investment management firms. Mr. Siegel is a member of the board of directors of the Friends of the Los Angeles Saban Free Clinic and a past member of the Board of Trustees of the Marlborough School. Mr. Siegel holds his B.A. summa cum laude and Phi Beta Kappa and J.D. Order of the Coif from the University of California at Los Angeles. We believe that Mr. Siegel's experience practicing as a corporate lawyer provides valuable insight to the board of directors on regulatory and risk management issues and his experience as a partner in investment firms and over 20 years of experience serving as a director for both public and private companies provide industry-specific knowledge and expertise to the board of directors.

#### **Table of Contents**

Interested Directors

Michael J Arougheti, 43, has served as Co-Chairman of the board of directors since July 2014, as a director of the Company since 2009 and as an Executive Vice President of the Company since October 2014. Mr. Arougheti previously served as Chief Executive Officer of the Company from May 2013 to July 2014, and President of the Company from May 2004 to May 2013. Mr. Arougheti is a Co-Founder and President of Ares. He is a Partner of the Ares Credit Group and serves as a member of the Board of Directors and Management Committee of Ares. Mr. Arougheti also is a member of the Investment Committee of our investment adviser, and the Ares Credit Group's U.S. and European Direct Lending Investment Committees, the Ares Equity Income Opportunity Strategy Portfolio Review Committee and the Ares Operations Management Group. Mr. Arougheti may from time to time serve as an officer, director or principal of entities affiliated with Ares Management or of investment funds managed by Ares Management and its affiliates. From 2001 to 2004, Mr. Arougheti was employed by Royal Bank of Canada, where he was a Managing Partner of the Principal Finance Group of RBC Capital Partners and a member of the firm's Mezzanine Investment Committee. At RBC Capital Partners, Mr. Arougheti oversaw an investment team that originated, managed and monitored a diverse portfolio of middle-market leveraged loans, senior and junior subordinated debt, preferred equity and common stock and warrants on behalf of RBC and other third party institutional investors. Mr. Arougheti joined Royal Bank of Canada in October 2001 from Indosuez Capital, where he was a Principal, responsible for originating, structuring and executing leveraged transactions across a broad range of products and asset classes. Mr. Arougheti also sat on the firm's Investment Committee. Prior to joining Indosuez in 1994, Mr. Arougheti worked at Kidder, Peabody & Co., where he was a member of the firm's Mergers and Acquisitions Group. In addition to serving as chairman of the board of directors of Ares Commercial Real Estate Corporation, Mr. Arougheti also serves on the boards of directors of Investor Group Services, Riverspace Arts and Operation HOPE.Mr. Arougheti received a B.A. in Ethics, Politics and Economics, cum laude, from Yale University. We believe that Mr. Arougheti's depth of experience in investment management, leveraged finance and financial services, as well as his intimate knowledge of the Company's business and operations, not only gives the board of directors valuable industry-specific knowledge and expertise on these and other matters but also position him well to continue to serve as co-chairman of our board of directors. Mr. Arougheti is an interested director because he is an Executive Vice President of the Company, is on the Investment Committee of our investment adviser, is a Co-Founder and President of Ares and serves as a member of the Board of Directors and Management Committee of Ares.

R. Kipp deVeer, 43, has served as a director of the Company since 2015 and currently serves as Chief Executive Officer of the Company. Mr. deVeer previously served as President of the Company from May 2013 to July 2014. He joined Ares in May 2004 and currently serves as Co-Head and a Partner of the Ares Credit Group and a member of the Management Committee of Ares. Mr. deVeer may from time to time serve as an officer, director or principal of entities affiliated with Ares Management or of investment funds managed by Ares Management and its affiliates. Mr. deVeer is a member of the Investment Committees of our investment adviser and the Ares Credit Group's U.S. and European Direct Lending Investment Committees. Mr. deVeer is also a director of Ares Management Limited, a subsidiary of Ares Management, L.P. overseeing the European activities of Ares. Prior to joining Ares, Mr. deVeer was a partner at RBC Capital Partners, a division of Royal Bank of Canada, which led the firm's middle-market financing and principal investment business. Mr. deVeer joined RBC in October 2001 from Indosuez Capital, where he was Vice President in the Merchant Banking Group. Previously, Mr. deVeer worked at J.P. Morgan and Co., both in the Special Investment Group of J.P. Morgan Investment Management, Inc. and the Investment Banking Division of J.P. Morgan Securities Inc. Mr. deVeer received a B.A. from Yale University and an M.B.A. from Stanford University's Graduate School of Business. We believe that Mr. deVeer's depth of experience in investment management, leveraged finance and financial services, as well as his intimate knowledge of the Company's business and operations, gives the board of directors valuable industry-specific

#### **Table of Contents**

knowledge and expertise on these and other matters. Mr. deVeer is an interested director because he is the Chief Executive Officer of the Company, is an officer of and on the Investment Committee of our investment adviser, and serves on the Management Committee of Ares.

Robert L. Rosen, 69, has served as a director of the Company since 2004 and is a Partner in the Ares Real Estate Group. Mr. Rosen additionally serves as Interim Co-Chief Executive Officer of and a director of Ares Commercial Real Estate Corporation. Mr. Rosen is the managing partner of RLR Capital Partners, which invests principally in the securities of publicly traded North American companies. From 2005 to 2008, Mr. Rosen was a Managing Partner of RLR Focus Fund LP, an "active value" hedge fund. From 1995 to 2001, Mr. Rosen served as an exclusive consultant to Apollo Management, L.P. In 1998, Mr. Rosen founded National Financial Partners (NYSE: NFP), an independent provider of financial services to high net worth individuals and small to medium sized corporations. He served as NFP's CEO from 1998 to 2000 and as its Chairman until January 2002. From 1987 to 1993, Mr. Rosen was a Managing Partner of Ballantrae Partners, L.P., an investment partnership. From 1989 to 1993, Mr. Rosen was Chairman and CEO of Damon Corporation, a leading healthcare and laboratory testing company that was ultimately sold to Quest Diagnostics. From 1983 to 1987, Mr. Rosen was Vice Chairman of Maxxam Group. Prior to that, Mr. Rosen spent twelve years at Shearson American Express in positions in research, investment banking and senior management, and for two years was Assistant to Sanford Weill, the then Chairman and CEO of Shearson. Mr. Rosen is a member of the board of directors of Ares Commercial Real Estate Corporation and previously served on the board of directors of Sapient Corporation. Mr. Rosen is a member of the NYU Stern School of Business Board of Overseers and a member of the Council on Foreign Relations. Mr. Rosen holds a B.A. from the City University of New York in Economics and an M.B.A. from the New York University Leonard N. Stern School of Business in Finance. We believe that Mr. Rosen's over 35 years of experience as a senior executive of financial services, healthcare services and private equity funds brings broad financial industry and specific investment management insight and experience to the board of directors and that his expertise in finance provides valuable knowledge to the board of directors. Mr. Rosen is an interested director because he is a Partner of Ares.

Bennett Rosenthal, 52, has served as Co-Chairman of the board of directors since 2014, and previously as Chairman of the board of directors since 2004. Mr. Rosenthal is a Co-Founder and Partner of Ares. He is Co-Head of and a Partner in the Ares Private Equity Group and serves as a member of the Board of Directors and Management Committee of Ares. Mr. Rosenthal also is a member of the Investment Committees of our investment adviser, certain funds managed by the Ares Private Equity Group and certain funds managed by the Ares Credit Group. Mr. Rosenthal may from time to time serve as an officer, director or principal of entities affiliated with Ares Management or of investment funds managed by Ares Management and its affiliates. Mr. Rosenthal joined Ares in 1998 from Merrill Lynch & Co., where he served as a Managing Director in the Global Leveraged Finance Group. Mr. Rosenthal currently serves on the Board of Directors of City Ventures, LLC, Jacuzzi Brands Corporation, Nortek, Inc., True Oil Company LLC, the parent entities of CHG Healthcare Holdings L.P., CPG International Inc., National Veterinary Associates, Inc., Serta International Holdco LLC and Simmons Bedding Company, and several other private companies. Mr. Rosenthal's previous board of directors experience includes Maidenform Brands, Inc., Hanger, Inc. and Aspen Dental Management, Inc. Mr. Rosenthal also serves on the Board of Trustees of the Windward School in Los Angeles, and on the Graduate Executive Board of the Wharton School of Business. Mr. Rosenthal graduated summa cum laude with a B.S. in Economics from the University of Pennsylvania's Wharton School of Business where he also received his M.B.A. with distinction. We believe that Mr. Rosenthal's intimate knowledge of the business and operations of Ares, extensive experience in the financial industry as well as the management of private equity and debt investments in particular and experience as a director of other public and private companies not only give the board of directors valuable insight but also position him well to continue to serve as co-chairman of the board of directors. Mr. Rosenthal is an interested director because he is on the Investment Committee of our

### Table of Contents

investment adviser, is a Co-Founder and Partner of Ares and serves on the Board of Directors and Management Committee of Ares.

#### **Executive Officers and Certain Other Officers Who Are Not Directors**

Joshua M. Bloomstein, 42, serves as the General Counsel, Vice President and Secretary of the Company. He joined Ares in November 2006 and currently serves as a Partner and Co-General Counsel (Credit) and Deputy General Counsel (Corporate) of Ares Management, and may from time to time serve as an officer, director or principal of entities affiliated with Ares Management or of investment funds managed by Ares Management and its affiliates. He is also a member of the Ares Enterprise Risk Committee. Prior to joining Ares, Mr. Bloomstein was an attorney with Latham & Watkins LLP specializing in leveraged buyouts and private equity investments as well as general partnership and corporate matters. Mr. Bloomstein graduated magna cum laude with a B.A. in Political Science from the State University of New York at Albany and received a J.D. degree, magna cum laude, from the University of Miami, where he was elected to the Order of the Coif.

Mitchell Goldstein, 49, serves as a Co-President of the Company. Mr. Goldstein previously served as an Executive Vice President of the Company from May 2013 to July 2014. He joined Ares in May 2005 and currently serves as a Partner of the Ares Credit Group and a member of the Management Committee of Ares, and may from time to time serve as an officer, director or principal of entities affiliated with Ares Management or of investment funds managed by Ares Management and its affiliates. Mr. Goldstein is a member of the Investment Committees of our investment adviser, the Ares Credit Group's U.S. Direct Lending Investment Committee and the Ivy Hill Asset Management Investment Committee and the Ares Commercial Finance Investment Committee. Prior to joining Ares, Mr. Goldstein worked at Credit Suisse First Boston ("CSFB"), where he was a Managing Director in the Financial Sponsors Group. At CSFB, Mr. Goldstein was responsible for providing investment banking services to private equity funds and hedge funds with a focus on M&A and restructurings as well as capital raisings, including high yield, bank debt, mezzanine debt, and IPOs. Mr. Goldstein joined CSFB in 2000 at the completion of the merger with Donaldson, Lufkin & Jenrette. From 1998 to 2000, Mr. Goldstein was at Indosuez Capital, where he was a member of the Investment Committee and a Principal, responsible for originating, structuring and executing leveraged transactions across a broad range of products and asset classes. From 1993 to 1998, Mr. Goldstein worked at Bankers Trust. Mr. Goldstein graduated summa cum laude from the State University of New York at Binghamton with a B.S. in Accounting, received an M.B.A. from Columbia University's Graduate School of Business and is a Certified Public Accountant.

Miriam Krieger, 40, serves as Chief Compliance Officer of the Company. She joined Ares in April 2010 and is a Managing Director and Deputy Chief Compliance Officer within the Ares Compliance Group. She may from time to time serve as an officer, director or principal of entities affiliated with Ares Management or of investment funds managed by Ares Management and its affiliates. From March 2008 until joining Ares, Ms. Krieger was Chief Compliance Officer and Corporate Secretary of Allied Capital Corporation, where she also served as Executive Vice President from August 2008 until April 2010 and as Senior Vice President from March 2008 to August 2008. Ms. Krieger also served as Senior Vice President and Chief Compliance Officer at MCG Capital Corporation, a publicly traded business development company, from 2006 to 2008 and Vice President and Assistant General Counsel from 2004 to 2006. From 2001 to 2004, Ms. Krieger was an associate in the Financial Services Group of the law firm of Sutherland Asbill & Brennan LLP. Ms. Krieger graduated with a B.A. in Economics and Political Science from Wellesley College and received a J.D. and an M.A. in Economics from Duke University.

#### **Table of Contents**

Scott C. Lem, 38, serves as Chief Accounting Officer, Vice President and Treasurer of the Company. Mr. Lem previously served as Assistant Treasurer of the Company from May 2009 to May 2013. He is a Managing Director and Chief Accounting Officer, Credit (Direct Lending) in the Ares Finance Department. He may from time to time serve as an officer, director or principal of entities affiliated with Ares Management or of investment funds managed by Ares Management and its affiliates. From July 2003 to December 2008, Mr. Lem served as Controller of Ares Management. Prior to joining Ares in July 2003, Mr. Lem was with Ernst & Young LLP and Arthur Andersen LLP, most recently as a Senior Associate conducting audits for clients across several industries including entertainment, hospitality and real estate. Mr. Lem graduated summa cum laude with a B.S. in Accounting from the University of Southern California's Leventhal School of Accounting and summa cum laude with a B.S. in Business Administration from the University of Southern California's Marshall School of Business. Mr. Lem has also received an M.B.A. in Finance from UCLA's Anderson School of Management. Mr. Lem is a Certified Public Accountant (Inactive).

Michael McFerran, 44, serves as a Vice President and Assistant Treasurer of the Company. He is Executive Vice President, Chief Financial Officer and Treasurer of Ares and serves on the Management Committee of Ares Management. He additionally serves as a member of the Ares Operations Management Group and the Ares Enterprise Risk Committee. Prior to joining Ares in March 2015, Mr. McFerran was a Managing Director at KKR where he was Chief Financial Officer of KKR's credit business and Chief Operating Officer and Chief Financial Officer of KKR Financial Holdings LLC. Prior to joining KKR, Mr. McFerran spent the majority of his career at Ernst & Young LLP where he was a senior manager in their financial services industry practice. Mr. McFerran also held Vice President roles at XL Capital Ltd. and American Express. Mr. McFerran received an M.B.A. from the Haas School of Business at U.C. Berkeley and a B.S. in Business Administration from San Francisco State University.

Daniel F. Nguyen, 44, serves as a Vice President and Assistant Treasurer of the Company. He joined Ares in August 2000 and serves as a Partner in the Ares Finance Department, Chief Financial Officer of the Ares Private Equity Group, and may from time to time serve as an officer, director or principal of entities affiliated with Ares Management or of investment funds managed by Ares Management and its affiliates. Mr. Nguyen also serves as Treasurer of Ares Commercial Real Estate Corporation. From March 2007 to December 2010 and from September 2012 to May 2013, Mr. Nguyen served as Treasurer of the Company and from August 2004 to March 2007, as Chief Financial Officer of the Company. From 2002 to 2015, Mr. Nguyen served as Chief Financial Officer of Ares Management, L.P. and its predecessor. From 1996 to 2000, Mr. Nguyen was with Arthur Andersen LLP, where he was in charge of conducting business audits on financial clients, performing due diligence investigation of potential mergers and acquisitions and analyzing changes in accounting guidelines for derivatives. Mr. Nguyen graduated with a B.S. in Accounting from the University of Southern California's Leventhal School of Accounting and received an M.B.A. in Global Business from Pepperdine University's Graziadio School of Business and Management. Mr. Nguyen also studied European Business at Oxford University as part of the M.B.A. curriculum. Mr. Nguyen is a Chartered Financial Analyst® and a Certified Public Accountant.

Penni F. Roll, 50, serves as the Chief Financial Officer of the Company and of the Ares Credit Group and additionally serves as a member of the Ares Enterprise Risk Committee. She also serves as Chief Financial Officer of Ares Dynamic Credit Allocation Fund, Inc., a publicly traded closed end fund managed by an affiliate of Ares Management. Ms. Roll joined Ares in April 2010 and now serves as Partner Finance of Ares Capital Management and may from time to time serve as an officer, director or principal of entities affiliated with Ares Management or of investment funds managed by Ares Management and its affiliates. Ms. Roll served as Chief Financial Officer of Allied Capital Corporation from 1998 until April 2010. Ms. Roll joined Allied Capital Corporation in 1995 as its Controller after serving as a Manager in KPMG LLP's financial services practice. Ms. Roll graduated

#### **Table of Contents**

magna cum laude with a BSBA in Accounting from West Virginia University. Ms. Roll is a Certified Public Accountant (Inactive).

Michael L. Smith, 44, serves as a Co-President of the Company. Mr. Smith previously served as an Executive Vice President of the Company from May 2013 to July 2014. Mr. Smith joined Ares in May 2004 and currently serves as a Partner in the Ares Credit Group and a member of the Management Committee of Ares Management, and may from time to time serve as an officer, director or principal of entities affiliated with Ares Management or of investment funds managed by Ares Management and its affiliates. Mr. Smith is a member of the Investment Committees of our investment adviser, the Ares Credit Group's U.S. Direct Lending Investment Committee, the Ivy Hill Asset Management Investment Committee and the Ares Commercial Finance Investment Committee. Prior to joining Ares, Mr. Smith was a Partner at RBC Capital Partners, a division of Royal Bank of Canada, which led the firm's middle-market financing and principal investment business. Mr. Smith joined RBC in October 2001 from Indosuez Capital, where he was a Vice President in the Merchant Banking Group. Previously, Mr. Smith worked at Kenter, Glastris & Company, and at Salomon Brothers Inc., in their Debt Capital Markets Group and Financial Institutions Group. Mr. Smith received a B.S. in Business Administration, *cum laude*, from the University of Notre Dame and a Masters in Management from Northwestern University's Kellogg Graduate School of Management.

Michael D. Weiner, 63, serves as a Vice President of the Company. Mr. Weiner serves as Executive Vice President and Chief Legal Officer of Ares Management GP LLC, Ares' general partner, Partner and General Counsel in the Ares Legal Group and is a member of the Management Committee of Ares. He may from time to time serve as an officer, director or principal of entities affiliated with Ares Management or of investment funds managed by Ares Management and its affiliates. Mr. Weiner has also served as Vice President and General Counsel of Ares Commercial Real Estate Corporation since 2012, Vice President and Assistant Secretary of Ares Dynamic Credit Allocation Fund, Inc., a NYSE-listed, closed-end fund managed by an affiliate of Ares Management since 2012. From September 2006 to January 2010, Mr. Weiner served as General Counsel of the Company. He additionally is a member of the Ares Operations Management Group and the Ares Enterprise Risk Committee. Mr. Weiner joined Ares in September 2006. Previously, Mr. Weiner served as General Counsel to Apollo Management, L.P. and had been an officer of the corporate general partners of Apollo since 1992. Prior to joining Apollo, Mr. Weiner was a partner in the law firm of Morgan, Lewis & Bockius specializing in corporate and alternative financing transactions, securities law as well as general partnership, corporate and regulatory matters. Mr. Weiner has served on the boards of directors of several corporations. Mr. Weiner currently serves on the Board of Governors of the Cedars-Sinai Medical Center in Los Angeles. Mr. Weiner graduated with a B.S. in Business and Finance from the University of California at Berkeley and a J.D. from the University of Santa Clara.

#### **BOARD LEADERSHIP STRUCTURE**

Our board of directors monitors and performs an oversight role with respect to the business and affairs of the Company, including with respect to investment practices and performance, compliance with regulatory requirements and the services, expenses and performance of service providers to the Company. Among other things, our board of directors approves the appointment of our investment adviser, administrator and officers, reviews and monitors the services and activities performed by our investment adviser, administrator and officers and approves the engagement, and reviews the performance of, our independent registered public accounting firm.

Under the Company's bylaws, our board of directors may designate a chairman to preside over the meetings of the board of directors and meetings of the stockholders and to perform such other duties as may be assigned to him by the board of directors. We do not have a fixed policy as to whether the chairman of the board of directors should be an independent director and believe that our

#### **Table of Contents**

flexibility to select our chairman and reorganize our leadership structure from time to time is in the best interests of the Company and its stockholders.

Presently, Mr. Arougheti and Mr. Rosenthal serve as co-chairs of our board of directors. Mr. Arougheti is an interested director because he is an Executive Vice President of the Company, is on the Investment Committee of the investment adviser, is a Co-Founder and President of Ares and serves as a member of the Board of Directors and Management Committee of Ares. The Company believes that Mr. Arougheti's depth of experience in investment management, leveraged finance and financial services, as well as his intimate knowledge of the Company's business and operations, gives our board of directors valuable industry-specific knowledge and expertise on these and other matters. Mr. Rosenthal is an interested director because he is on the Investment Committee of our investment adviser, is a Co-Founder and Partner of Ares and serves on the Board of Directors and Management Committee of Ares. We believe that Mr. Rosenthal's history with the Company, familiarity with the Ares investment platform and extensive experience in the management of private equity and debt investments qualifies him to serve as co-chairman of our board of directors. Moreover, we believe that we are best served through our existing leadership structure with Mr. Arougheti and Mr. Rosenthal as co-chairs of our board of directors, as Mr. Arougheti and Mr. Rosenthal's relationships with our investment adviser provide an effective bridge between our board of directors and our investment adviser, thus ensuring an open dialogue between our board of directors and our investment adviser and that both groups act with a common purpose.

The independent directors have designated a lead independent director whose duties include, among other things, chairing executive sessions of the independent directors, acting as a liaison between the independent directors and the co-chairs of the board of directors and between the independent directors and officers of the Company and our investment adviser, facilitating communication among the independent directors and the Company's counsel, reviewing and commenting on board and committee meeting agendas and calling additional meetings of the independent directors as appropriate. In August 2010, the board of directors designated and appointed Mr. Siegel as the lead independent director and Mr. Siegel has served as lead independent director since that time.

We believe that board leadership structures must be evaluated on a case-by-case basis and that our existing board leadership structure is appropriate. However, we continually re-examine our corporate governance policies on an ongoing basis to ensure that they continue to meet the Company's needs.

#### BOARD'S ROLE IN RISK OVERSIGHT

Our board of directors performs its risk oversight function and fulfills its risk oversight responsibilities primarily (a) through its two standing committees, which report to the entire board of directors and are comprised solely of independent directors and (b) by working with our Chief Compliance Officer to monitor risk in accordance with our compliance policies and procedures.

As described below in more detail under "Committees of the Board of Directors," the audit committee and the nominating and governance committee assist the board of directors in performing its risk oversight function and fulfilling its risk oversight responsibilities. The audit committee's risk oversight responsibilities include overseeing the Company's accounting and financial reporting processes, assisting the board of directors in fulfilling its oversight responsibilities relating to the Company's systems of internal controls over financial reporting, audits of the Company's financial statements and disclosure controls and procedures, assisting the board of directors in determining the fair value of securities that are not publicly traded or for which current market values are not readily available, and discussing with management the Company's major financial risk exposures and the steps management has taken to monitor and control such exposures, including the Company's risk assessment

### Table of Contents

and risk management policies. The nominating and governance committee's risk oversight responsibilities include developing, reviewing and updating certain policies regarding the nomination of directors, identifying, evaluating and nominating directors to fill vacancies on the board of directors or to stand for election by our stockholders, reviewing the Company's policies relating to corporate governance, and overseeing the evaluation of our board of directors and its committees.

Our board of directors also performs its risk oversight function and fulfills its risk oversight responsibilities by working with our Chief Compliance Officer to monitor risk in accordance with the Company's policies and procedures. Our Chief Compliance Officer prepares a written report annually discussing the adequacy and effectiveness of the compliance policies and procedures of the Company and certain of its service providers. Our Chief Compliance Officer's report, which is reviewed by and discussed with our board of directors, addresses at a minimum (a) the operation of the compliance policies and procedures of the Company and certain of its service providers since the last report; (b) any material changes to such policies and procedures since the last report; (c) any recommendations for material changes to such policies and procedures as a result of our Chief Compliance Officer's annual review; and (d) any compliance matter that has occurred since the date of the last report about which our board of directors would reasonably need to know to oversee the Company's compliance activities and risks. In addition, our Chief Compliance Officer reports to our board of directors on a quarterly basis with respect to material compliance matters and meets separately in executive session with the independent directors periodically, but in no event less than once each year.

We believe that our board of directors' role in risk oversight is effective and appropriate given the extensive regulation to which we are already subject as a BDC. Specifically, as a BDC we must comply with certain regulatory requirements and restrictions that control the levels of risk in our business and operations. For example, our ability to incur indebtedness is limited such that our asset coverage must equal at least 200% immediately after each time we incur indebtedness, we generally have to invest at least 70% of our total assets in "qualifying assets" and, subject to certain exceptions, we are subject to restrictions on our ability to engage in transactions with Ares and its affiliates. See "Regulation." In addition, we have elected to be treated as a RIC under the Code. As a RIC we must, among other things, meet certain source of income and asset diversification requirements. See "Certain Material U.S. Federal Income Tax Considerations."

We believe that the extent of our board of directors' (and its committees') role in risk oversight complements our board of directors' leadership structure because it allows our independent directors, through the two fully independent board committees, a lead independent director, executive sessions with each of our Chief Compliance Officer, our independent registered public accounting firm and independent valuation providers and otherwise, to exercise oversight of risk without any conflict that might discourage critical review.

We believe that our board of directors' role in risk oversight must be evaluated on a case-by-case basis and that our board of directors' existing role in risk oversight is appropriate. However, our board of directors re-examines the manner in which it administers its risk oversight function on an ongoing basis to ensure that it continues to meet the Company's needs.

#### COMMITTEES OF THE BOARD OF DIRECTORS

Our board of directors has established an audit committee and a nominating and governance committee. We do not have a compensation committee because our executive officers do not receive any direct compensation from us. During 2015, the board of directors held 15 formal meetings, the audit committee held four formal meetings, and the nominating and governance committee held four formal meetings. We encourage, but do not require, the directors to attend our annual meeting of stockholders in person.

160

#### **Table of Contents**

#### **Audit Committee**

The members of the audit committee are Ms. Bates and Messrs. Bartlett and Siegel, each of whom is independent for purposes of the Investment Company Act and The NASDAQ Global Select Market's corporate governance regulations. Ms. Bates currently serves as chairperson of the audit committee.

The role of the audit committee is to assist our board of directors in fulfilling its oversight responsibilities by: (i) overseeing the Company's accounting and financial reporting processes and the audits of the Company's financial statements and internal control over financial reporting and (ii) reviewing the financial reports and other financial information provided by the Company to the public. The audit committee is also responsible for approving our independent registered public accounting firm and recommending them to our board of directors (including a majority of the independent directors) for approval and submission to our stockholders for ratification, reviewing with our independent registered public accounting firm the plans and results of the audit engagement, approving professional services provided by our independent registered public accounting firm, reviewing the independence of our independent registered public accounting firm and reviewing the adequacy of our internal controls and procedures.

The audit committee also assists our board of directors in determining the fair value of debt and equity securities that are not publicly traded or for which current market values are not readily available, and in connection therewith recommends valuation policies to the board of directors, considers valuation issues with respect to liquid securities and reviews valuations of illiquid securities proposed by the investment adviser. The audit committee also receives input from independent valuation firms that have been engaged at the direction of the board of directors to value certain portfolio investments. In addition, the audit committee is responsible for discussing with the Company's officers and management of our investment adviser the Company's major financial risk exposures and the steps that the Company has taken to monitor and control such exposures, including the Company's risk assessment and risk management policies. The audit committee also reviews and approves all transactions with related persons of the Company that are brought to the audit committee's attention, including each annual renewal of our investment advisory and management agreement and our administration agreement.

This description of the audit committee's role and responsibilities is summary in nature, is not exhaustive and is qualified in its entirety by reference to the charter of the audit committee, which can be accessed via the Company's website at *www.arescapitalcorp.com*. The contents of the Company's website are not intended to be incorporated by reference into this prospectus or the accompanying prospectus supplement, and any references to the Company's website are intended to be inactive textual references only.

Our board of directors has determined that Ms. Bates is an "audit committee financial expert" within the meaning of the rules of the SEC.

### **Nominating and Governance Committee**

The members of the nominating and governance committee are Messrs. McKeever and Siegel, each of whom is independent for purposes of the Investment Company Act and The NASDAQ Global Select Market's corporate governance regulations. Mr. McKeever currently serves as chairman of the nominating and governance committee. The nominating and governance committee is responsible for (i) developing, reviewing and, as appropriate, updating certain policies regarding the nomination of directors and recommending such policies or any changes in such policies to the board of directors for approval, (ii) identifying individuals qualified to become directors, (iii) evaluating and recommending to the board of directors nominees to fill vacancies on the board of directors or committees thereof or to stand for election by the stockholders of the Company, (iv) reviewing the Company's policies relating to

### Table of Contents

corporate governance and recommending any changes in such policies to the board of directors, and (v) overseeing the evaluation of the board of directors (including its leadership structure) and its committees.

In considering possible candidates for election as a director, the nominating and governance committee takes into account, in addition to such other factors as it deems relevant, the desirability of selecting directors who:

are of high character and integrity;

are accomplished in their respective fields, with superior credentials and recognition;

have relevant expertise and experience upon which to be able to offer advice and guidance to the Company's officers and management of the investment adviser and the administrator;

have sufficient time available to devote to the affairs of the Company;

are able to work with the other members of the board of directors and contribute to the success of the Company;

can represent the long-term interests of the Company's stockholders as a whole; and

are selected such that the board of directors represents a range of backgrounds and experience.

The nominating and governance committee also considers all applicable legal and regulatory requirements that govern the composition of the board of directors.

The nominating and governance committee may consider recommendations for nomination of directors from our stockholders. Nominations made by stockholders must be delivered to or mailed (setting forth the information required by our bylaws) and received at our principal executive offices not earlier than the 150th day and not later than 5:00 p.m., Eastern Time, on the 120th day prior to the first anniversary of the date on which we first mailed our proxy materials for the previous year's annual meeting of stockholders; *provided*, *however*, that if the date of the annual meeting has changed by more than 30 days from the prior year, the nomination must be received not earlier than the 150th day prior to the date of such annual meeting or later than 5:00 p.m., Eastern Time, on the later of (1) the 120th day prior to the date of such annual meeting or (2) the 10th day following the day on which public announcement of such meeting date is first made.

This description of the nominating and governance committee's role and responsibilities is summary in nature, is not exhaustive and is qualified in its entirety by reference to the charter of the nominating and governance committee, which can be accessed via the Company's website at <a href="https://www.arescapitalcorp.com">www.arescapitalcorp.com</a>. The contents of the Company's website are not intended to be incorporated by reference into this prospectus or the accompanying prospectus supplement, and any references to the Company's website are intended to be inactive textual references only.

### **Compensation Committee**

The role of the compensation committee is performed by the audit committee, which is comprised entirely of independent directors for purposes of the NASDAQ corporate governance requirements and rules and regulations of the SEC, including the compensation committee requirements of NASDAQ Marketplace Rule 5605(d) and Rule 5605(a)(2). The Company's executive officers do not receive any direct compensation from us. The audit committee charter contains all of the provisions that a compensation committee charter would be required to include under the NASDAQ corporate governance listing requirements and the rules and regulations of the SEC. In addition, pursuant to the audit committee charter, the amounts payable to our investment adviser and

### Table of Contents

our administrator pursuant to our investment advisory and management agreement and administration agreement, respectively, are separately approved by the audit committee. The compensation payable to our investment adviser pursuant to the investment advisory and management agreement is also separately approved by a majority of our independent directors in accordance with Section 15(c) of the Investment Company Act.

The specific responsibilities of the audit committee, including those related to compensation, are set forth in the charter of the audit committee, which can be accessed via the Company's website at <a href="https://www.arescapitalcorp.com">www.arescapitalcorp.com</a>. The contents of the Company's website are not intended to be incorporated by reference into this prospectus or the accompanying prospectus supplement, and any references to the Company's website are intended to be inactive textual references only.

#### BENEFICIAL OWNERSHIP OF OUR DIRECTORS

The following table sets forth the dollar range of our equity securities based on the closing price of our common stock on June 17, 2016 and the number of shares beneficially owned by each of our directors as of December 31, 2015. We are not part of a "family of investment companies," as that term is defined in the Investment Company Act.

Name of Director	Dollar Range of Equity Securities in the Company(1)(2)
Independent Directors(3)	2 3 <b>F</b> 3 <b>3</b> (C)(C)
Steve Bartlett(4)	\$50,001-\$100,000
Ann Torre Bates	Over \$100,000
Daniel G. Kelly, Jr(5)	None
Steven B. McKeever	Over \$100,000
Frank E. O'Bryan(6)	Over \$100,000
Eric B. Siegel	Over \$100,000
<b>Interested Directors</b>	
Michael J Arougheti	Over \$100,000
R. Kipp deVeer(7)	Over \$100,000
Robert L. Rosen	Over \$100,000
Bennett Rosenthal	Over \$100,000

- (1) The dollar ranges are as follows: none, \$1-\$10,000, \$10,001-\$50,000, \$50,001-\$100,000 or over \$100,000.
- (2) Beneficial ownership determined in accordance with Rule 16a-1(a)(2) under the Exchange Act.
- As of December 31, 2015, to the best of our knowledge, except as listed above, none of the independent directors, nor any of their immediate family members, had any interest in us, our investment adviser or any person or entity directly or indirectly controlling, controlled by or under common control with us or our investment adviser.
- (4) The shares of our common stock held by Mr. Bartlett have been pledged as security in connection with a line of credit with a third party financial institution unaffiliated with the Company.
- (5) Mr. Kelly became a director in May 2016.
- (6)
  Mr. O'Bryan's term expired at our 2016 annual meeting of stockholders.
- (7)

  The shares of the Company's common stock held by Mr. deVeer have been pledged as security in connection with a line of credit with a third party financial institution unaffiliated with the Company.

#### **Table of Contents**

#### COMPENSATION TABLE

The following table shows information regarding the compensation earned or actually received by our directors, none of whom is our employee, for services as a director for the fiscal year ended December 31, 2015. No compensation is paid by us to interested directors. No information has been provided with respect to our executive officers who are not directors, since our executive officers do not receive any direct compensation from us.

	Fees Earned or				
Name	Paid	in Cash(1)		Total	
Independent Directors					
Steve Bartlett	\$	175,250	\$	175,250	
Ann Torre Bates	\$	185,250	\$	185,250	
Daniel G. Kelly, Jr.(2)		None		None	
Steven B. McKeever	\$	176,250	\$	176,250	
Frank E. O'Bryan(3)	\$	170,750	\$	170,750	
Eric B. Siegel	\$	193,250	\$	193,250	
<b>Interested Directors</b>					
Michael J Arougheti		None		None	
R. Kipp deVeer(4)		None		None	
Antony P. Ressler(5)		None		None	
Robert L. Rosen(6)		None		None	
Bennett Rosenthal		None		None	

- (1) For a discussion of the independent directors' compensation, see below.
- (2) Mr. Kelly became a director in May 2016.
- (3) Mr. O'Bryan's term expired at our 2016 annual meeting of stockholders.
- (4) Mr. deVeer became a director in November 2015.
- (5)
  Mr. Ressler resigned from his position as a director in November 2015.
- (6)
  While Mr. Rosen did not receive any compensation from us for the fiscal year ended December 31, 2015, he did receive \$163,750 from Ares Management for his service as a director of the Company for such period in connection with his role as an Operating Advisor to Ares Management. In February 2016, Mr. Rosen became a Partner of Ares.

The independent directors receive an annual fee of \$160,000. They also receive \$2,500 plus reimbursement of reasonable out-of-pocket expenses incurred in connection with attending each board meeting and receive \$1,000 plus reimbursement of reasonable out-of-pocket expenses incurred in connection with attending each committee meeting. In addition, the chairperson of the audit committee receives an additional annual fee of \$10,000, the lead independent director receives an additional annual fee of \$15,000, and each chairperson of any other committee receives an additional annual fee of \$2,000 for his or her additional services in these capacities. In addition, we purchase directors' and officers' liability insurance on behalf of our directors and officers.

### Table of Contents

### PORTFOLIO MANAGERS

We consider the members of the Investment Committee of Ares Capital Management to be our portfolio managers. The following individuals function as portfolio managers with the most significant responsibility for the day-to-day management of our portfolio.

Name	Position	Length of Service with Ares (years)	Principal Occupation(s) During Past 5 Years
Michael J Arougheti	Co-Chairman of the	12	Since October 2014, Mr. Arougheti has served as an
Whender J / Woughett	board of directors of	12	Executive Vice President of the Company, since July 2014,
	the Company;		he has served as Co-Chairman of the Board and since
	Executive Vice		February 2009, he has served as a director of the
	President of the		Company. Mr. Arougheti previously served as Chief
	Company; Partner of		Executive Officer of the Company from May 2013 to July
	the Ares Credit		2014 and President of the Company from May 2004 to
	Group		May 2013. Mr. Arougheti is a Co-Founder and President of
			Ares. He is a Partner of the Ares Credit Group and a
			member of the Ares Board of Directors and Management
			Committee. In addition, Mr. Arougheti serves as a member
			of the Investment Committee of Ares Capital Management,
			the Ares Credit Group's U.S. and European Investment
			Committees, the Ares Equity Income Opportunity Strategy
			Portfolio Review Committee and the Ares Operations
D. II.	Cl. CE		Management Group.
R. Kipp deVeer	Chief Executive Officer of the	10	Since July 2014, Mr. deVeer has served as Chief Executive
		12	Officer of the Company. Mr. deVeer previously served as President of the Company from May 2013 to July 2014.
	Company; Co-Head and Partner of the		Mr. deVeer has served as an officer of Ares Capital
	Ares Credit Group		Management since 2004. Mr. deVeer joined Ares in May
	Ales Cledit Gloup		2004 and currently serves as Co-Head and a Partner of the
			Ares Credit Group and member of the Management
			Committee of Ares. Mr. deVeer is a member of the
			Investment Committees of Ares Capital Management and
			the Ares Credit Group's U.S. and European Investment
			Committees. Mr. deVeer is also a director of Ares
			Management Limited.
		165	-

### Table of Contents

Name	Position	Length of Service with Ares (years)	Principal Occupation(s) During Past 5 Years
Mitchell Goldstein	Co-President of the Company; Partner of the Ares Credit Group	11	Since July 2014, Mr. Goldstein has served as a Co-President of the Company. Mr. Goldstein previously served as an Executive Vice President of the Company from May 2013 to July 2014. Mr. Goldstein has served as an officer of Ares Capital Management since 2005. Mr. Goldstein joined Ares in May 2005 and currently serves as a Partner of the Ares Credit Group. Mr. Goldstein is a member of the Investment Committees of Ares Capital Management, the Ares Credit Group's U.S. Direct Lending Investment Committee and the Ivy Hill Asset Management Investment Committee.
John Kissick	Partner of Ares; Partner of the Ares Corporate Strategy and Relationship Management Group	18	Mr. Kissick is a Co-Founder of Ares and a director and Partner of Ares Management GP LLC, Ares' general partner. He serves as a member of Ares' Management Committee and is a Partner of Ares in the Corporate Strategy and Relationship Management Group.  Mr. Kissick is also a member of the Investment Committees of the Ares Credit Group and certain funds in the Ares Private Equity Group.
Bennett Rosenthal	Co-Chairman of the board of directors of the Company; Partner of Ares; Co-Head and Partner of the Ares Private Equity Group	18	Since July 2014, Mr. Rosenthal has served as Co-Chairman of the Board, and previously as Chairman of the Board since 2004. Mr. Rosenthal is a Co-Founder of Ares and currently serves as a Partner of Ares, Co-Head and a Partner of the Ares Private Equity Group and a member of the Ares Board of Directors and Management Committee. Mr. Rosenthal is also a member of the Investment Committees of Ares Capital Management, certain funds managed by the Ares Credit Group and certain funds managed by the Ares Private Equity Group.
		166	

### Table of Contents

Name	Position	Length of Service with Ares (years)	Principal Occupation(s) During Past 5 Years
David Sachs	Partner of the Ares Strategy and Relationship Management Group	18	Mr. Sachs is a Partner in the Ares Strategy and Relationship Management Group. Mr. Sachs serves as a member of the Ares Credit and Private Equity Group fund investment committees, as well as the Ares Real Estate Group's Real Estate Debt Investment Committee, the Ares Equity Income Opportunity Strategy Portfolio Review Committee and the Ivy Hill Asset Management Investment Committee.
Michael L. Smith	Co-President of the Company; Partner of the Ares Credit Group	12	Since July 2014, Mr. Smith has served as a Co-President of the Company. Mr. Smith previously served as an Executive Vice President of the Company from May 2013 to July 2014. Mr. Smith has served as an officer of Ares Capital Management since 2004. Mr. Smith joined Ares in May 2004 and currently serves as a Partner of the Ares Credit Group. Mr. Smith is a member of the Investment Committees of Ares Capital Management, the Ares Credit Group's U.S. Investment Committee and the Ivy Hill Asset Management Investment Committee.

None of the individuals listed above is primarily responsible for the day-to-day management of the portfolio of any other account, except that:

Messrs. Arougheti, deVeer, Goldstein and Smith are each Partners of, and Messrs. Kissick and Sachs are each members of certain committees of, the Ares Credit Group. All such individuals have responsibilities with respect to certain funds and managed accounts, which as of March 31, 2016 had approximately \$60.0 billion (including the Company) of assets under management, a portion of which is used to calculate Ares' advisory fees related to such funds and managed accounts; and

Mr. Rosenthal is a Partner of, and Mr. Kissick is a member of certain committees of, the Ares Private Equity Group. All such individuals have responsibilities for certain funds, which as of March 31, 2016 had approximately \$23.3 billion of assets under management, a portion of which is used to calculate Ares' advisory fees related to such funds.

See "Risk Factors Risks Relating to Our Business There are significant potential conflicts of interest that could impact our investment returns."

Each of Messrs. Arougheti, deVeer, Goldstein and Smith is responsible for deal origination, execution and portfolio management. In addition to their deal origination, execution and portfolio management responsibilities, (i) Mr. Arougheti also spends a portion of his time on corporate and administrative activities in his capacity as President of Ares Management and as a Partner of the Ares Credit Group, (ii) Mr. deVeer also spends a portion of his time on corporate and administrative activities in his capacity as the Company's Chief Executive Officer and as a Partner of the Ares Credit Group and (iii) Messrs. Goldstein and Smith also spend portions of their time on corporate and

#### **Table of Contents**

administrative activities in their capacities as Co-Presidents of the Company and as Partners of the Ares Credit Group. Each of Messrs. Arougheti, deVeer, Goldstein and Smith receives a compensation package that includes some combination of fixed draw and variable incentive compensation based primarily on our performance. None of the portfolio managers receives any direct compensation from us.

The following table sets forth the dollar range of our equity securities based on the closing price of our common stock on June 17, 2016 and the number of shares beneficially owned by each of the portfolio managers described above as of December 31, 2015 unless otherwise indicated below.

	Aggregate Dollar Range
	of Equity Securities in
Name	Ares Capital(1)
Michael J Arougheti	Over \$1,000,000
R. Kipp deVeer	Over \$1,000,000
Mitchell Goldstein	Over \$1,000,000
John Kissick	Over \$1,000,000
Bennett Rosenthal	Over \$1,000,000
David Sachs	Over \$1,000,000
Michael L. Smith	Over \$1,000,000

(1) Dollar ranges are as follows: none, \$1-\$10,000, \$10,001-\$50,000, \$50,001-\$100,000, \$100,001-\$500,000, \$500,001-\$1,000,000 or over \$1,000,000.

#### INVESTMENT ADVISORY AND MANAGEMENT AGREEMENT

#### **Management Services**

Ares Capital Management serves as our investment adviser and is registered as an investment adviser under the Advisers Act. Subject to the overall supervision of our board of directors, our investment adviser manages the day-to-day operations of, and provides investment advisory and management services to, Ares Capital. Under the terms of the investment advisory and management agreement, our investment adviser:

determines the composition of our portfolio, the nature and timing of the changes to our portfolio and the manner of implementing such changes;

identifies, evaluates and negotiates the structure of the investments we make (including performing due diligence on our prospective portfolio companies);

closes and monitors the investments we make;

determines the investments and other assets that we purchase, retain or sell; and

provides us with such other investment advisory and research and related services as we may from time to time reasonably require.

Ares Capital Management's services to us under the investment advisory and management agreement are not exclusive, and it is free to furnish similar services to other entities. Similarly, affiliates of our investment adviser may directly or indirectly manage funds or other investment vehicles with investment objectives similar to ours. Accordingly, we may compete with these Ares funds or other investment vehicles managed by our investment adviser and its affiliates for capital and investment opportunities. Ares Capital Management endeavors to allocate investment opportunities in a fair and equitable manner, and in any event consistent with any fiduciary duties owed to Ares Capital. Nevertheless, it is possible that we may not be given the opportunity to participate in certain

#### **Table of Contents**

investments made by investment funds or other investment vehicles managed by Ares Capital Management or its affiliates.

#### **Base Management Fee**

Pursuant to the investment advisory and management agreement and subject to the overall supervision of our board of directors, our investment adviser provides investment advisory and management services to us. For providing these services, our investment adviser receives fees from us consisting of a base management fee, an income based fee and a capital gains incentive fee.

The base management fee is calculated at an annual rate of 1.5% based on the average value of our total assets (other than cash or cash equivalents but including assets purchased with borrowed funds) at the end of the two most recently completed calendar quarters. The base management fee is payable quarterly in arrears.

#### **Income Based Fee**

The income based fee is calculated and payable quarterly in arrears based on our net investment income excluding income based fees and capital gains incentive fees ("pre-incentive fee net investment income") for the quarter. Pre- incentive fee net investment income means interest income, dividend income and any other income (including any other fees such as commitment, origination, structuring, diligence and consulting fees or other fees that we receive from portfolio companies but excluding fees for providing managerial assistance) accrued during the calendar quarter, minus operating expenses for the quarter (including the base management fee, any expenses payable under the administration agreement, and any interest expense and dividends paid on any outstanding preferred stock, but excluding the income based fee and capital gains incentive fee accrued under GAAP). Pre-incentive fee net investment income includes, in the case of investments with a deferred interest feature such as market discount, debt instruments with PIK interest, preferred stock with PIK dividends and zero coupon securities, accrued income that we have not yet received in cash. Our investment adviser is not under any obligation to reimburse us for any part of the income based fees it received that were based on accrued interest that we never actually received. See "Risk Factors Risks Relating to Our Business There are significant potential conflicts of interest that could impact our investment returns" and "Risk Factors Risks Relating to Our Business We may be obligated to pay our investment adviser certain fees even if we incur a loss."

Pre-incentive fee net investment income does not include any realized capital gains, realized capital losses, unrealized capital appreciation, unrealized capital depreciation or income tax expense related to realized gains and losses. Because of the structure of the income based fee, it is possible that we may pay such fees in a quarter where we incur a loss. For example, if we receive pre-incentive fee net investment income in excess of the hurdle rate (as defined below) for a quarter, we will pay the applicable income based fee even if we have incurred a loss in that quarter due to realized and/or unrealized capital losses.

Pre-incentive fee net investment income, expressed as a rate of return on the value of our net assets (defined as total assets less indebtedness and before taking into account any income based fees and capital gains incentive fees payable during the period) at the end of the immediately preceding calendar quarter, is compared to a fixed "hurdle rate" of 1.75% per quarter. If market credit spreads rise, we may be able to invest in debt instruments that provide for a higher return, which may increase our pre-incentive fee net investment income and make it easier for our investment adviser to surpass the fixed hurdle rate and receive an income based fee based on such net investment income. To the extent we have retained pre-incentive fee net investment income that has been used to calculate the income based fee, it is also included in the amount of our total assets (other than cash and cash

#### Table of Contents

equivalents but including assets purchased with borrowed funds) used to calculate the 1.5% base management fee.

We pay our investment adviser an income based fee with respect to our pre-incentive fee net investment income in each calendar quarter as follows:

no income based fee in any calendar quarter in which our pre-incentive fee net investment income does not exceed the hurdle rate:

100% of our pre-incentive fee net investment income with respect to that portion of such pre-incentive fee net investment income, if any, that exceeds the hurdle rate but is less than 2.1875% in any calendar quarter. We refer to this portion of our pre-incentive fee net investment income (which exceeds the hurdle rate but is less than 2.1875%) as the "catch-up" provision. The "catch-up" is meant to provide our investment adviser with 20% of the pre-incentive fee net investment income as if a hurdle rate did not apply if this net investment income exceeded 2.1875% in any calendar quarter; and

20% of the amount of our pre-incentive fee net investment income, if any, that exceeds 2.1875% in any calendar quarter.

The following is a graphical representation of the calculation of the income based fee:

#### **Quarterly Income Based Fee Based on Net Investment Income**

Pre-incentive fee net investment income return (expressed as a percentage of the value of net assets)

# Percentage of pre-incentive fee net investment income allocated to income based fee

These calculations are adjusted for any share issuances or repurchases during the quarter.

If the American Capital Acquisition is consummated, our investment adviser has agreed to waive, for each of the first ten calendar quarters beginning with the first full calendar quarter after the closing of the American Capital Acquisition, the lesser of (x) \$10 million of the income based fees and (y) the amount of income based fees for such quarter, to the extent earned and payable by us in such quarter pursuant to and as calculated under the investment advisory and management. We cannot assure you that the American Capital Acquisition will be consummated. See "Pending American Capital Acquisition" for a description of the terms of the American Capital Acquisition, "Risk Factors Risks Relating to Our Business We may fail to consummate the American Capital Acquisition" for a description of the risks associated with a failure to consummate the American Capital Acquisition and "Risk Factors Risks Relating to the American Capital Acquisition" for a description of the risks that the combined company may face if the American Capital Acquisition is consummated.

## **Capital Gains Incentive Fee**

The capital gains incentive fee is determined and payable in arrears as of the end of each calendar year (or, upon termination of our investment advisory and management agreement, as of the

#### **Table of Contents**

termination date) and is calculated at the end of each applicable year by subtracting (a) the sum of our cumulative aggregate realized capital losses and aggregate unrealized capital depreciation from (b) our cumulative aggregate realized capital gains, in each case calculated from October 8, 2004 (the date we completed our initial public offering). Realized capital gains and losses include gains and losses on investments and foreign currencies, gains and losses on extinguishment of debt and other assets, as well as any income tax expense related to realized gains and losses. If such amount is positive at the end of such year, then the capital gains incentive fee for such year is equal to 20% of such amount, less the aggregate amount of capital gains incentive fees paid in all prior years. If such amount is negative, then there is no capital gains incentive fee for such year.

The cumulative aggregate realized capital gains are calculated as the sum of the differences, if positive, between (a) the net sales price of each investment in our portfolio when sold and (b) the accreted or amortized cost basis of such investment.

The cumulative aggregate realized capital losses are calculated as the sum of the amounts by which (a) the net sales price of each investment in our portfolio when sold is less than (b) the accreted or amortized cost basis of such investment.

The aggregate unrealized capital depreciation is calculated as the sum of the differences, if negative, between (a) the valuation of each investment in our portfolio as of the applicable capital gains incentive fee calculation date and (b) the accreted or amortized cost basis of such investment.

Notwithstanding the foregoing, as a result of an amendment to the capital gains incentive fee under the investment advisory and management agreement that was adopted on June 6, 2011, if we are required by GAAP to record an investment at its fair value as of the time of acquisition instead of at the actual amount paid for such investment by us (including, for example, as a result of the application of the acquisition method of accounting), then solely for the purposes of calculating the capital gains incentive fee, the "accreted or amortized cost basis" of an investment shall be an amount (the "Contractual Cost Basis") equal to (1) (x) the actual amount paid by us for such investment plus (y) any amounts recorded in our financial statements as required by GAAP that are attributable to the accretion of such investment plus (z) any other adjustments made to the cost basis included in our financial statements, including PIK interest or additional amounts funded (net of repayments) minus (2) any amounts recorded in our financial statements as required by GAAP that are attributable to the amortization of such investment, whether such calculated Contractual Cost Basis is higher or lower than the fair value of such investment (as determined in accordance with GAAP) at the time of acquisition.

We defer cash payment of any income based fee and the capital gains incentive fee otherwise earned by our investment adviser if during the most recent four full calendar quarter period ending on or prior to the date such payment is to be made the sum of (a) the aggregate distributions to our stockholders and (b) the change in net assets (defined as total assets less indebtedness and before taking into account any income based fees or capital gains incentive fees accrued during the period) is less than 7.0% of our net assets (defined as total assets less indebtedness) at the beginning of such period. Any such deferred fees are carried over for payment in subsequent calculation periods to the extent such payment is payable under our investment advisory and management agreement.

## **Examples of Fee Calculation**

## **Example 1 Income Based Fee(1):**

Assumptions

Hurdle rate(2) = 1.75% Management fee(3) = 0.375% Other expenses (legal, accounting, custodian, transfer agent, etc.)(4) = 0.20%

#### **Table of Contents**

#### Alternative 1

Additional Assumptions

Investment income (including interest, dividends, fees, etc.) = 1.25%
Pre-incentive fee net investment income
(investment income
(management fee + other expenses)) = 0.675%
Pre-incentive fee net investment income does not exceed the hurdle rate, therefore there is no income

- The hypothetical amount of pre-incentive fee net investment income shown is based on a percentage of total net assets. In addition, the example assumes that during the most recent four full calendar quarter period ending on or prior to the date the payment set forth in the example is to be made, the sum of (a) our aggregate distributions to our stockholders and (b) our change in net assets (defined as total assets less indebtedness and before taking into account any income based fees or capital gains incentive fees accrued during the period) is at least 7% of our net assets (defined as total assets less indebtedness) at the beginning of such period (as adjusted for any share issuances or repurchases).
- (2) Represents a quarter of the 7.0% annualized hurdle rate.
- (3) Represents a quarter of the 1.5% annualized management fee.
- (4) Excludes offering expenses.

based fee.

## Alternative 2

Additional Assumptions

```
Investment income (including interest, dividends, fees, etc.) = 2.70%
```

Pre-incentive fee net investment income

(investment income (management fee + other expenses)) = 2.125%

Pre-incentive fee net investment income exceeds hurdle rate, therefore there is an income based fee.

Income Based =  $100\% \times \text{"Catch-Up"}$  + the greater of 0% **AND** ( $20\% \times \text{(pre-incentive fee net investment income } 2.1875\%)) = <math>(100\% \times (2.125\% - 1.75\%)) + 0\%$ 

100% (2.123% 1.73%))

 $= 100\% \times 0.375\%$ 

= 0.375%

#### Alternative 3

Additional Assumptions

Investment income (including interest, dividends, fees, etc.) = 3.50%

Pre-incentive fee net investment income

(investment income (management fee + other expenses)) = 2.925%

Pre-incentive fee net investment income exceeds hurdle rate, therefore there is an income based fee.

Income Based

= 100% × "Catch-Up" + the greater of 0% **AND** (20% × (pre-incentive fee net investment income 2.1875%))

Fee

 $(100\% \times (2.1875\% \quad 1.75\%)) + (20\% \times (2.925\% \quad 2.1875\%))$ 

 $= 0.4375\% + (20\% \times 0.7375\%)$ 

= 0.4375% + 0.1475%

= 0.585%

#### **Table of Contents**

### **Example 2 Capital Gains Incentive Fee:**

#### Alternative 1:

Assumptions

- Year 1: \$20 million investment made in Company A ("Investment A"), and \$30 million investment made in Company B ("Investment B")
- Year 2: Investment A is sold for \$50 million and fair value ("FV") of Investment B determined to be \$32 million
- Year 3: FV of Investment B determined to be \$25 million
- Year 4: Investment B sold for \$31 million

The capital gains incentive fee, if any, would be:

- Year 1: None (No sales transactions)
- Year 2: \$6 million (20% multiplied by \$30 million realized capital gains on sale of Investment A)
- Year 3: None; \$5 million (20% multiplied by (\$30 million realized cumulative capital gains less \$5 million cumulative capital depreciation)) less \$6 million (previous capital gains incentive fee paid in Year 2)
- Year 4: \$200,000; \$6.2 million (20% multiplied by \$31 million cumulative realized capital gains) less \$6 million (capital gains incentive fee paid in Year 2)

#### Alternative 2

Assumptions

- Year 1: \$20 million investment made in Company A ("Investment A"), \$30 million investment made in Company B ("Investment B") and \$25 million investment made in Company C ("Investment C")
- Year 2: Investment A sold for \$50 million, FV of Investment B determined to be \$25 million and FV of Investment C determined to be \$25 million
- Year 3: FV of Investment B determined to be \$27 million and Investment C sold for \$30 million
- Year 4: FV of Investment B determined to be \$35 million
- Year 5: Investment B sold for \$20 million

The capital gains incentive fee, if any, would be:

- Year 1: None (No sales transactions)
- Year 2: \$5 million (20% multiplied by \$25 million (\$30 million realized capital gains on Investment A less \$5 million unrealized capital depreciation on Investment B))
- Year 3: \$1.4 million (\$6.4 million (20% multiplied by \$32 million (\$35 million cumulative realized capital gains less \$3 million unrealized capital depreciation)) less \$5 million (capital gains incentive fee paid in Year 2))
- Year 4: None (No sales transactions)

Year 5: None (\$5 million (20% multiplied by \$25 million (cumulative realized capital gains of \$35 million less realized capital losses of \$10 million)) less \$6.4 million (cumulative capital gains incentive fee paid in Year 2 and Year 3))

For the three months ended March 31, 2016, we incurred \$34.8 million in base management fees, and \$29.1 million in income based fees. There was no capital gains incentive fee earned by our investment adviser as calculated under the investment advisory and management agreement for the three months ended March 31, 2016. However, in accordance with GAAP, the Company had cumulatively accrued a capital gains incentive fee of \$46.0 million as of March 31, 2016, all of which was not due under the investment advisory and management agreement.

For the year ended December 31, 2015, we incurred \$134.3 million in base management fees and \$121.4 million in income based fees. There was no capital gains incentive fee earned by our investment adviser as calculated under the investment advisory and management agreement for the year ended December 31, 2015. However, in accordance with GAAP, the Company had cumulatively

#### **Table of Contents**

accrued a capital gains incentive fee of \$42.3 million as of December 31, 2015, all of which was not due under the investment advisory and management agreement.

For the year ended December 31, 2014, we incurred \$128.0 million in base management fees and \$118.3 million in income based fees. The capital gains incentive fee as calculated and payable under the investment advisory and management agreement for the year ended December 31, 2014 was \$24.0 million. However, in accordance with GAAP, the Company had cumulatively accrued a capital gains incentive fee of \$93.0 million as of December 31, 2014, of which \$69.0 million was not due under the investment advisory and management agreement.

For the year ended December 31, 2013, we incurred \$104.9 million in base management fees and \$110.5 million in income based fees. In accordance with GAAP, the Company accrued a capital gains incentive fee of \$11.6 million for the year ended December 31, 2013. However, the capital gains incentive fee as calculated and payable under the investment advisory and management agreement for the year ended December 31, 2013 was \$17.4 million.

GAAP requires that the capital gains incentive fee accrual consider the cumulative aggregate unrealized capital appreciation in the calculation, as a capital gains incentive fee would be payable if such unrealized capital appreciation were realized, even though such unrealized capital appreciation is not permitted to be considered in calculating the fee actually payable under the investment advisory and management agreement. This GAAP accrual is calculated using the aggregate cumulative realized capital gains and losses and aggregate cumulative unrealized capital depreciation included in the calculation of the capital gains incentive fee actually payable under the investment advisory and management agreement plus the aggregate cumulative unrealized capital appreciation. If such amount is positive at the end of a period, then GAAP requires the Company to record a capital gains incentive fee equal to 20% of such cumulative amount, less the aggregate amount of actual capital gains incentive fees paid or capital gains incentive fees accrued under GAAP in all prior periods. As of March 31, 2016, the Company has paid capital gains incentive fees since inception totaling \$57.4 million. The resulting accrual for any capital gains incentive fee under GAAP in a given period may result in an additional expense if such cumulative amount is greater than in the prior period or a reversal of previously recorded expense if such cumulative amount is less than in the prior period. If such cumulative amount is negative, then there is no accrual. There can be no assurance that such unrealized capital appreciation will be realized in the future.

## **Payment of Our Expenses**

The services of all investment professionals and staff of our investment adviser, when and to the extent engaged in providing investment advisory and management services to us and routine overhead expenses of such personnel allocable to such services, are provided and paid for by our investment adviser. We bear all other costs and expenses of our operations and transactions, including, but not limited to, those relating to: rent; organization; calculation of our net asset value (including, but not limited to, the cost and expenses of any independent valuation firm); expenses incurred by our investment adviser payable to third parties, including agents, consultants or other advisers, in monitoring our financial and legal affairs and in monitoring our investments (including the cost of consultants hired to develop information technology systems designed to monitor our investments) and performing due diligence on our prospective portfolio companies; interest payable on indebtedness, if any, incurred to finance our investments (including payments to third party vendors for financial information services); offerings of our common stock and other securities; investment advisory and management fees; administration fees; fees payable to third parties, including agents, consultants or other advisers, relating to, or associated with, evaluating and making investments; transfer agent and custodial fees; registration fees; listing fees; taxes; independent directors' fees and expenses; costs of preparing and filing reports or other documents with the SEC; the costs of any reports, proxy statements or other notices to stockholders, including printing costs; to the extent we are covered by

#### **Table of Contents**

any joint insurance policies, our allocable portion of the insurance premiums for such policies; direct costs and expenses of administration, including auditor and legal costs; and all other expenses incurred by us or our administrator in connection with administering our business as described in more detail under "Administration Agreement" below.

#### **Duration, Termination and Amendment**

At an in-person meeting of our board of directors on March 16, 2011, the form of our current investment advisory and management agreement, including two proposed amendments to our then existing investment advisory and management agreement, was approved by our board of directors with the recommendation that our stockholders vote to approve the proposed amendments. On June 6, 2011, our stockholders approved the proposed amendments, and we entered into a restated investment advisory and management agreement, reflecting such amendments on June 6, 2011. At an in-person meeting of our board of directors on April 26, 2016, our board of directors, including a majority of the directors who are not "interested persons" of the Company as defined in the Investment Company Act, voted to approve the continuation of the investment advisory and management agreement to June 6, 2017. A discussion regarding the basis for our board of directors' approval of the 2011 adoption of the form of our current investment advisory and management agreement is available in our Annual Report on Form 10-K for the fiscal year ended December 31, 2011.

Unless terminated earlier, the investment advisory and management agreement will automatically renew for successive annual periods if approved annually by our board of directors or by the affirmative vote of the holders of a majority of our outstanding voting securities, including, in either case, approval by a majority of our directors who are not "interested persons" of the Company (as defined in the Investment Company Act). The investment advisory and management agreement will automatically terminate in the event of its assignment. The investment advisory and management agreement may be terminated by either party without penalty upon 60 days' written notice to the other party.

Conflicts of interest may arise if our investment adviser seeks to change the terms of our investment advisory and management agreement, including, for example, the amount of the base management fee, the income based fee, the capital gains incentive fee or other compensation terms. Material amendments to our investment advisory and management agreement must be approved by the affirmative vote of the holders of a majority of our outstanding voting securities and by a majority of our independent directors, and we may from time to time decide it is appropriate to seek the requisite approval to change the terms of the agreement.

#### Indemnification

The investment advisory and management agreement provides that, absent willful misfeasance, bad faith or gross negligence in the performance of its duties or by reason of the reckless disregard of its duties and obligations, our investment adviser, its members and their respective officers, managers, partners, agents, employees, controlling persons and members and any other person or entity affiliated with it are entitled to indemnification from us for any damages, liabilities, costs and expenses (including reasonable attorneys' fees and amounts reasonably paid in settlement) arising from the rendering of our investment adviser's services under the investment advisory and management agreement or otherwise as our investment adviser.

#### Organization of our Investment Adviser

Our investment adviser is a Delaware limited liability company that is registered as an investment adviser under the Advisers Act. The principal executive offices of Ares Capital Management are located at 2000 Avenue of the Stars, 12th Floor, Los Angeles, California 90067.

#### **Table of Contents**

#### ADMINISTRATION AGREEMENT

We are also party to an administration agreement with Ares Operations, an affiliate of our investment adviser and a subsidiary of Ares Management. Our board of directors approved the continuation of our administration agreement on April 26, 2016, which extended the term of the agreement until June 1, 2017. Pursuant to the administration agreement, Ares Operations furnishes us with office equipment and clerical, bookkeeping and record keeping services at our office facilities. Under the administration agreement, Ares Operations also performs, or oversees the performance of, our required administrative services, which include, among other things, providing assistance in accounting, legal, compliance, operations, investor relations and technology, being responsible for the financial records that we are required to maintain and preparing reports to our stockholders and reports filed with the SEC. In addition, Ares Operations assists us in determining and publishing our net asset value, assists us in providing managerial assistance to our portfolio companies, oversees the preparation and filing of our tax returns and the printing and dissemination of reports to our stockholders, and generally oversees the payment of our expenses and the performance of administrative and professional services rendered to us by others. Payments under the administration agreement are equal to an amount based upon our allocable portion of Ares Operations' overhead and other expenses (including travel expenses) incurred by Ares Operations in performing its obligations under the administration agreement, including our allocable portion of the compensation of certain of our officers (including our chief compliance officer, chief financial officer, chief accounting officer, general counsel, treasurer and assistant treasurer) and their respective staffs. The administration agreement may be terminated by either party without penalty upon 60 days' written notice to the other party.

For the three months ended March 31, 2016, the Company incurred \$3.4 million, in administrative fees. As of March 31, 2016, \$3.4 million of these fees were unpaid and included in "accounts payable and other liabilities" in the Company's March 31, 2016 consolidated balance sheet.

For the year ended December 31, 2015, the Company incurred \$14.2 million in administrative fees. As of December 31, 2015, \$3.7 million of these fees were unpaid and included in "accounts payable and other liabilities" in our December 31, 2015 consolidated balance sheet. For the years ended December 31, 2014 and 2013, we incurred \$13.7 million and \$12.3 million, respectively, in administrative fees.

#### Indemnification

The administration agreement provides that, absent willful misfeasance, bad faith or negligence in the performance of its duties or by reason of the reckless disregard of its duties and obligations, Ares Operations, its members and their respective officers, managers, partners, agents, employees, controlling persons and members and any other person or entity affiliated with it are entitled to indemnification from us for any damages, liabilities, costs and expenses (including reasonable attorneys' fees and amounts reasonably paid in settlement) arising from the rendering of Ares Operations' services under the administration agreement or otherwise as our administrator.

#### Table of Contents

#### CERTAIN RELATIONSHIPS AND RELATED TRANSACTIONS

We have procedures in place for the review, approval and monitoring of transactions involving the Company and certain persons related to it. For example, we have a code of conduct that generally prohibits any of our officers or directors from engaging in any transaction where there is a conflict between such individual's personal interest and our interests. Waivers to the code of conduct can generally only be obtained from the Chief Compliance Officer, the co-chairs of the board of directors or the chairperson of the audit committee and are publicly disclosed as required by applicable law and regulations. In addition, the audit committee is required to review and approve all related-party transactions (as defined in Item 404 of Regulation S-K).

As a BDC, we are also subject to certain regulatory requirements that restrict our ability to engage in certain related-party transactions. We have policies and procedures that have been adopted to ensure that we do not enter into any such prohibited transactions without seeking necessary approvals.

We are party to an investment advisory and management agreement with Ares Capital Management, a subsidiary of Ares Management, an entity in which certain of our directors and officers and members of the investment committee of our investment adviser may have indirect ownership and pecuniary interests. Certain of our directors and officers and members of the investment committee of our investment adviser also serve as officers or principals of other investment managers affiliated with Ares Management that currently, and may in the future, manage investment funds with investment objectives similar to our investment objective. In addition, certain of our directors and officers and members of the investment committee of our investment adviser serve or may serve as officers, directors or principals of entities that operate in the same or related line of business as we do or of investment funds managed by our affiliates. Accordingly, we may not be made aware of and/or be given the opportunity to participate in certain investments made by investment funds managed by advisers affiliated with Ares Management. However, our investment adviser intends to allocate investment opportunities in a fair and equitable manner in accordance with our investment adviser's investment allocation policy. See "Risk Factors Risks Relating to Our Business There are significant potential conflicts of interest that could impact our investment returns."

Our investment adviser, Ares Capital Management, has financial interests in the American Capital Acquisition that are different from, and/or in addition to, the interests of our stockholders. For example, our investment adviser's management fee is based on a percentage of our total assets (other than cash and cash equivalents). Because total assets under management is expected to increase if the American Capital Acquisition is consummated, the dollar amount of our investment adviser's management fee is expected to increase as a result of the consummation of the American Capital Acquisition. In addition, the income based fee and capital gains incentive fee payable by us to our investment adviser may increase as a result of the American Capital Acquisition. See "Unaudited Pro Forma Condensed Consolidated Financial Statements."

In connection with the American Capital Acquisition, our investment adviser has agreed to (i) provide \$275 million of cash consideration, or \$1.20 per share of American Capital Common Stock, payable to American Capital's stockholders in accordance with the terms and conditions set forth in the Merger Agreement at closing and (ii) waive, for each of the first ten calendar quarters beginning with the first full calendar quarter after the closing of the American Capital Acquisition, the lesser of (x) \$10 million of the income based fees and (y) the amount of income based fees for such quarter, to the extent earned and payable by us in such quarter pursuant to and as calculated under the investment advisory and management agreement.

Pursuant to the terms of the administration agreement between Ares Operations and us, Ares Operations, a subsidiary of Ares Management, currently provides us with certain administrative and other services necessary to conduct our day-to-day operations, and we reimburse Ares Operations, at

#### **Table of Contents**

cost, for our allocable portion of overhead and other expenses (including travel expenses) incurred by Ares Operations in performing its obligations under our administration agreement, including our allocable portion of the cost of certain of our officers (including our chief compliance officer, chief financial officer, chief accounting officer, general counsel, secretary and treasurer) and their respective staffs, but not investment professionals.

Our portfolio company, IHAM, is party to an administration agreement with Ares Operations, pursuant to which Ares Operations provides IHAM with, among other things, office facilities, equipment, clerical, bookkeeping and record keeping services, services relating to the marketing and sale of interests in vehicles managed by IHAM, services of, and oversight of, custodians, depositaries, accountants, attorneys, underwriters and such other persons in any other capacity deemed to be necessary. Under the IHAM administration agreement, IHAM reimburses Ares Operations for all of the actual costs associated with such services, including its allocable portion of Ares Operations' overhead and the cost of Ares Operations' officers and respective staff in performing its obligations under the IHAM administration agreement.

We are party to office leases pursuant to which we are leasing office facilities from third parties. For certain of these office leases, we have also entered into separate subleases with Ares Management LLC, the sole member of the investment adviser, and IHAM, pursuant to which Ares Management LLC and IHAM sublease a portion of these leases. For the year ended December 31, 2015, amounts payable by Ares Management LLC and IHAM to us under these subleases totaled \$4.7 million. Ares Management LLC has also entered into separate subleases with us, pursuant to which we sublease certain office leases from Ares Management LLC. For the year ended December 31, 2015, amounts payable to Ares Management LLC under these subleases totaled \$0.7 million.

We have entered into agreements with Ares Management LLC and IHAM, pursuant to which Ares Management LLC and IHAM are entitled to use our proprietary portfolio management software. For the fiscal year ended December 31, 2015, amounts payable by Ares Management LLC and IHAM to us under these agreements totaled \$0.1 million.

We have also entered into a license agreement with Ares Management LLC pursuant to which Ares Management LLC has agreed to grant us a non-exclusive, royalty-free license to use the name "Ares." Under this agreement, we will have a right to use the Ares name for so long as Ares Capital Management remains our investment adviser. Other than with respect to this limited license, we have no legal right to the "Ares" name.

#### **Table of Contents**

#### CONTROL PERSONS AND PRINCIPAL STOCKHOLDERS

To our knowledge, as of June 17, 2016, there were no persons that owned 25% or more of our outstanding voting securities and no person would be deemed to control us, as such term is defined in the Investment Company Act.

The following table sets forth, as of June 17, 2016 (unless otherwise noted), the number of shares of our common stock beneficially owned by each of our current directors and named executive officers, all directors, executive officers and certain other officers as a group and certain beneficial owners, according to information furnished to us by such persons or publicly available filings.

Beneficial ownership is determined in accordance with the rules of the SEC and includes voting or investment power with respect to the securities. Ownership information for those persons who beneficially own 5% or more of the outstanding shares of our common stock is based upon Schedule 13D, Schedule 13G, Form 13F or other filings by such persons with the SEC and other information obtained from such persons. To our knowledge, as of June 17, 2016, there were no persons that owned 5% or more of the outstanding shares of our common stock. Except as otherwise noted below, each person named in the following table has sole voting and investment power with respect to all shares of our common stock that he or she beneficially owns.

The address for Messrs. Arougheti, deVeer, Goldstein, Rosen and Smith, Ms. Roll and certain officers is c/o Ares Capital Corporation, 245 Park Avenue, 44th Floor, New York, New York 10167. The address for each of the other directors, executive officers and certain other officers is c/o Ares Capital Corporation, 2000 Avenue of the Stars, 12th Floor, Los Angeles, California 90067.

	Amount and Nature of	
	Beneficial	Percent of
Name of Beneficial Owner	Ownership	Class(1)
Directors and Named Executive Officers:		
Interested Directors		
Michael J Arougheti	806,842	*
R. Kipp deVeer	175,000(2)	*
Robert L. Rosen	37,398	*
Bennett Rosenthal	255,138(3)	*
Independent Directors		
Steve Bartlett	5,800(4)	*
Ann Torre Bates	13,275(5)	*
Daniel G. Kelly, Jr.	7,500	*
Steven B. McKeever	11,124	*
Eric B. Siegel	34,814(6)	*
Named Executive Officers Who Are Not Directors		
Mitchell Goldstein	185,738(7)	*
Michael L. Smith	151,012	*
Penni F. Roll	70,452(8)	*
All Directors, Executive Officers and Certain Other Officers as a Group (18 persons)	1,846,570(9)	*
* * *		

Represents less than 1%.

(1) Based on 313,954,008 shares of common stock outstanding as of June 17.

(2) The shares of our common stock held by Mr. deVeer have been pledged as security in connection with a line of credit with a third party financial institution unaffiliated with the Company.

#### **Table of Contents**

- (3)

  Consists of 255,138 shares of common stock indirectly beneficially owned by Mr. Rosenthal through BAR Holdings, LLC of which Mr. Rosenthal is the manager.
- (4)

  The shares of our common stock held by Mr. Bartlett have been pledged as security in connection with a line of credit with a third party financial institution unaffiliated with the Company.
- (5)
  Consists of (i) 11,000 shares of common stock owned directly; and (ii) 2,275 shares of common stock indirectly beneficially owned by Ms. Bates through her spouse.
- Consists of (i) 25,566 shares of common stock owned directly; (ii) 8,166 shares of common stock indirectly beneficially owned by Mr. Siegel through his spouse; and (iii) 1,082 shares of common stock indirectly beneficially owned by Mr. Siegel as a custodian for the accounts of his children. Mr. Siegel has shared voting and investment authority with respect to shares held by his spouse.
- (7) 127,010 shares of our common stock held by Mr. Goldstein have been pledged as security in connection with margin trading accounts.
- (8)

  Consists of (i) 8,147 shares of common stock owned directly; and (ii) 62,305 shares of common stock indirectly beneficially owned by Ms. Roll through a trust for the benefit of Ms. Roll, her spouse and her children.
- (9) Includes shares owned by officers of the Company that are not "Named Executive Officers," as defined in Item 402 of Regulation S-K, as promulgated under the Securities Act of 1933 ("Regulation S-K").

#### **Table of Contents**

#### DETERMINATION OF NET ASSET VALUE

The net asset value per share of our outstanding shares of common stock is determined quarterly by dividing the value of total assets minus liabilities by the total number of shares outstanding.

Investments for which market quotations are readily available are typically valued at such market quotations. In order to validate market quotations, we look at a number of factors to determine if the quotations are representative of fair value, including the source and nature of the quotations. Debt and equity securities that are not publicly traded or whose market prices are not readily available (*i.e.*, substantially all of our investments) are valued at fair value as determined in good faith by our board of directors, based on, among other things, the input of our investment adviser, audit committee and independent third-party valuation firms that have been engaged at the direction of our board of directors to assist in the valuation of each portfolio investment without a readily available market quotation at least once during a trailing 12-month period (with certain de minimis exceptions) and under a valuation policy and a consistently applied valuation process. We follow ASC 820-10, which expands the application of fair value accounting for investments (see Note 8 to the consolidated financial statements for the period ended December 31, 2015 and Note 8 to the consolidated financial statements for the period ended March 31, 2016). ASC 820-10 defines fair value, establishes a framework for measuring fair value in accordance with GAAP and expands disclosure of fair value measurements. ASC 820-10 determines fair value to be the price that would be received for an investment in a current sale, which assumes an orderly transaction between market participants on the measurement date. The valuation process is conducted at the end of each fiscal quarter, and a minimum of 55% of our portfolio at fair value is subject to review by an independent valuation firm each quarter. In addition, our independent registered public accounting firm obtains an understanding of, and performs select procedures relating to, our investment valuation process within the context of performing the integrated audit.

As part of the valuation process, we may take into account the following types of factors, if relevant, in determining the fair value of our investments: the enterprise value of a portfolio company (the entire value of the portfolio company to a market participant, including the sum of the values of debt and equity securities used to capitalize the enterprise at a point in time), the nature and realizable value of any collateral, the portfolio company's ability to make payments and its earnings and discounted cash flows, the markets in which the portfolio company does business, a comparison of the portfolio company's securities to similar publicly traded securities, changes in the interest rate environment and the credit markets generally that may affect the price at which similar investments would trade in their principal markets and other relevant factors. When an external event such as a purchase transaction, public offering or subsequent equity sale occurs, we consider the pricing indicated by the external event to corroborate our valuation.

Because there is not a readily available market value for most of the investments in our portfolio, we value substantially all of our portfolio investments at fair value as determined in good faith by our board of directors, as described herein. Due to the inherent uncertainty of determining the fair value of investments that do not have a readily available market value, the fair value of our investments may fluctuate from period to period. Additionally, the fair value of our investments may differ significantly from the values that would have been used had a ready market existed for such investments and may differ materially from the values that we may ultimately realize. Further, such investments are generally subject to legal and other restrictions on resale or otherwise are less liquid than publicly traded securities. If we were required to liquidate a portfolio investment in a forced or liquidation sale, we may realize significantly less than the value at which we have previously recorded it.

#### Table of Contents

In addition, changes in the market environment and other events that may occur over the life of the investments may cause the gains or losses ultimately realized on these investments to be different than the unrealized gains or losses reflected in the valuations currently assigned.

Our board of directors undertakes a multi-step valuation process each quarter, as described below:

Our quarterly valuation process begins with each portfolio company or investment being initially valued by the investment professionals responsible for the portfolio investment in conjunction with our portfolio management team.

Preliminary valuations are reviewed and discussed with our investment adviser's management and investment professionals, and then valuation recommendations are presented to the board of directors.

The audit committee of our board of directors reviews these valuations, as well as the input of third parties, including independent third-party valuation firms, who review a minimum of 55% of our portfolio at fair value.

The board of directors discusses valuations and ultimately determines the fair value of each investment in our portfolio without a readily available market quotation in good faith based on, among other things, the input of our investment adviser, audit committee and, where applicable, independent third- party valuation firms.

#### Table of Contents

#### DIVIDEND REINVESTMENT PLAN

We have adopted a dividend reinvestment plan that provides for reinvestment of any distributions we declare in cash on behalf of our stockholders, unless a stockholder elects to receive cash as provided below. As a result, if our board of directors authorizes, and we declare, a cash dividend, then our stockholders who have not "opted out" of our dividend reinvestment plan will have their cash dividends automatically reinvested in additional shares of our common stock, rather than receiving the cash dividends.

No action is required on the part of a registered stockholder to have their cash dividend reinvested in shares of our common stock. A registered stockholder may elect to receive an entire cash dividend in cash by notifying Computershare Shareowner Services LLC ("Computershare"), the plan administrator and our transfer agent and registrar, in writing so that such notice is received by the plan administrator no later than the record date fixed by the board of directors for dividends to stockholders. The plan administrator will set up an account for shares acquired through the dividend reinvestment plan for each stockholder who has not elected to receive dividends in cash and hold such shares in non-certificated form. Upon request by a stockholder participating in the dividend reinvestment plan, received in writing no later than 10 days prior to the record date, the plan administrator will, instead of crediting fractional shares to the participant's account, issue a check for any fractional share.

Those stockholders whose shares are held by a broker or other financial intermediary may receive dividends in cash by notifying their broker or another financial intermediary of their election.

We intend to use primarily newly issued shares to implement the dividend reinvestment plan (so long as our shares are trading at or at a premium to net asset value). If our shares are trading at a discount to net asset value and we are otherwise permitted under applicable law to purchase such shares, we intend to purchase shares in the open market in connection with our obligations under our dividend reinvestment plan. However, we reserve the right to issue new shares of our common stock in connection with our obligations under the dividend reinvestment plan even if our shares are trading below net asset value. If newly issued shares are used to implement the dividend reinvestment plan, the number of shares to be issued to a stockholder shall be determined by dividing the total dollar amount of the dividend payable to such stockholder by the market price per share of our common stock at the close of regular trading on The NASDAQ Global Select Market on the dividend payment date. Market price per share on that date shall be the closing price for such shares on The NASDAQ Global Select Market or, if no sale is reported for such day, at the average of their reported bid and asked prices. If shares are purchased in the open market to implement the dividend reinvestment plan, the number of shares to be issued to a stockholder shall be determined by dividing the dollar amount of the cash dividend payable to such stockholder by the weighted average price per share for all shares purchased by the plan administrator in the open market in connection with the dividend. The number of shares of our common stock to be outstanding after giving effect to payment of the dividend cannot be established until the value per share at which additional shares will be issued has been determined and elections of our stockholders have been tabulated.

There are no brokerage charges or other charges to stockholders who participate in the dividend reinvestment plan. The plan administrator's fees under the plan are paid by us. If a participant elects by notice to the plan administrator in advance of termination to have the plan administrator sell part or all of the shares held by the plan administrator in the participant's account and remit the proceeds to the participant, the plan administrator is authorized to deduct a transaction fee of up to \$15 plus a \$0.12 per share fee from the proceeds.

Stockholders whose cash dividends are reinvested in shares of our common stock are subject to the same U.S. federal, state and local tax consequences as are stockholders who elect to receive their dividends in cash. A stockholder's initial basis for determining gain or loss upon the sale of stock

#### Table of Contents

received in a dividend from us will be equal to the total dollar amount of the dividend payable to the stockholder. Any stock received on reinvestment of a cash dividend will have a new holding period for tax purposes commencing on the day following the day on which the shares are credited to the U.S. stockholder's account. See "Certain Material U.S. Federal Income Tax Considerations."

Participants may terminate their accounts under the dividend reinvestment plan by notifying the plan administrator via its website at *www.computershare.com/investor*, by filling out the transaction request form located at bottom of their statement and sending it to the plan administrator at P.O. Box 30170, College Station, TX 77842-3170 or by calling the plan administrator's hotline at 1-866-365-2497.

The dividend reinvestment plan may be terminated by us upon notice in writing mailed to each participant at least 30 days prior to any record date for the payment of any dividend by us. All correspondence concerning the dividend reinvestment plan should be directed to the plan administrator via the Internet at www.computershare.com/investor, by mail at P.O. Box 30170, College Station, TX 77842-3170 or by telephone at 1-866-365-2497.

Additional information about the dividend reinvestment plan may be obtained by contacting the plan administrator via the Internet at *www.computershare.com/investor*, by mail at P.O. Box 30170, College Station, TX 77842-3170 or by telephone at 1-866-365- 2497.

#### Table of Contents

#### CERTAIN MATERIAL U.S. FEDERAL INCOME TAX CONSIDERATIONS

The following discussion is a general summary of certain material U.S. federal income tax considerations applicable to us and to an investment in shares of our preferred stock or our common stock and our qualification and taxation as a RIC for U.S. federal income tax purposes. This discussion does not purport to be a complete description of all of the tax considerations relating thereto. In particular, we have not described certain considerations that may be relevant to certain types of holders subject to special treatment under U.S. federal income tax laws, including stockholders subject to the alternative minimum tax, tax-exempt organizations, insurance companies, dealers in securities, traders in securities that elect to use a mark-to-market method of accounting for securities holdings, pension plans and trusts, financial institutions, persons who hold our preferred stock and our common stock as part of a straddle or a hedging or conversion transaction, and U.S. stockholders (as defined below) whose functional currency is not the U.S. dollar. This discussion assumes that investors hold our preferred stock or common stock as capital assets (within the meaning of the Code). This discussion is based upon the Code, its legislative history, existing and proposed U.S. Treasury regulations, published rulings and court decisions, each as of the date of this prospectus and all of which are subject to change, possibly retroactively, which could affect the continuing validity of this discussion. We have not sought and will not seek any ruling from the Internal Revenue Service (the "IRS") regarding the offerings pursuant to this prospectus or pursuant to the accompanying prospectus supplement unless expressly stated therein. This discussion does not discuss any aspects of U.S. estate or gift tax or foreign, state or local tax. It does not discuss the special treatment under U.S. federal income tax laws that could result if we invested in tax-exempt securities being registered.

If we issue preferred stock that may be convertible into or exercisable or exchangeable for securities or other property or preferred stock with other terms that may have different U.S. federal income tax consequences than those described in this summary, the U.S. federal income tax consequences of such preferred stock will be described in the relevant prospectus supplement. This summary does not discuss the consequences of an investment in our subscription rights, debt securities or warrants representing rights to purchase shares of our preferred stock, common stock or debt securities or as units in combination with such securities. The U.S. federal income tax consequences of such an investment will be discussed in the relevant prospectus supplement.

A "U.S. stockholder" is a beneficial owner of shares of our preferred stock or common stock that is for U.S. federal income tax purposes:

a citizen or individual resident of the United States:

a corporation, or other entity treated as a corporation for U.S. federal income tax purposes, created or organized in or under the laws of the United States or any state thereof or the District of Columbia;

a trust, if a court within the United States has primary supervision over its administration and one or more U.S. persons have the authority to control all of its substantial decisions, or the trust has a valid election in effect under applicable U.S. Treasury regulations to be treated as a U.S. person; or

an estate, the income of which is subject to U.S. federal income taxation regardless of its source.

A "non-U.S. stockholder" is a beneficial owner of shares of our preferred stock or common stock that is neither a U.S. stockholder nor an entity treated as a partnership for U.S. federal income tax purposes.

#### **Table of Contents**

If a partnership (including an entity treated as a partnership for U.S. federal income tax purposes) holds shares of our preferred stock or common stock, the tax treatment of a partner in the partnership will generally depend upon the status of the partner and the activities of the partnership. Prospective beneficial owners of shares of our preferred or common stock that are partnerships or partners in such partnerships should consult their own tax advisers with respect to the purchase, ownership and disposition of shares of our preferred stock or common stock.

Tax matters are very complicated and the tax consequences to investors in our shares will depend on the facts of their particular situation. We encourage investors to consult their own tax advisers regarding the specific consequences of such an investment, including tax reporting requirements, the applicability of U.S. federal, state, local and foreign tax laws, eligibility for the benefits of any applicable tax treaty and the effect of any possible changes in the tax laws.

#### ELECTION TO BE TAXED AS A RIC

As a BDC, we have elected to be treated as a RIC under the Code. As a RIC, we generally will not pay corporate-level income taxes on our income and net capital gains that we distribute to our stockholders as dividends on a timely basis. We will be subject to U.S. federal corporate-level income tax on any undistributed income and/or gains. To qualify as a RIC, we must, among other things, meet certain source of income and asset diversification requirements (as described below). In addition, we must distribute to our stockholders, for each taxable year, generally an amount equal to at least 90% of our "investment company taxable income," as defined by the Code. See "Risk Factors Risks Relating to Our Business We may be subject to additional corporate-level income taxes if we fail to maintain our status as a RIC."

# TAXATION AS A RIC

If we:

qualify as a RIC; and

satisfy the Annual Distribution Requirement;

then we will not be subject to U.S. federal income tax on the portion of our investment company taxable income and net capital gain (generally, net long- term capital gain in excess of net short-term capital loss) we distribute (or are deemed to distribute) to stockholders. We will be subject to U.S. federal income tax at the regular corporate rates on any income or capital gain not distributed (or deemed distributed) to our stockholders.

We will be subject to a 4% nondeductible U.S. federal excise tax on certain undistributed income unless we distribute in a timely manner an amount at least equal to the sum of (1) 98% of our ordinary income for each calendar year, (2) 98.2% of our capital gain net income for the one-year period ending October 31 in that calendar year and (3) any income recognized, but not distributed, in preceding years (collectively, the "Excise Tax Requirement"). We have paid in the past, and can be expected to pay in the future, such excise tax on a portion of our income.

Moreover, our ability to dispose of assets to meet our distribution requirements may be limited by (1) the illiquid nature of our portfolio and (2) other requirements relating to our status as a RIC, including the Diversification Tests (as defined below). If we dispose of assets to meet the Annual Distribution Requirement, the Diversification Tests, or the Excise Tax Requirement, we may make such dispositions at times that, from an investment standpoint, are not advantageous.

To qualify as a RIC for U.S. federal income tax purposes, we generally must, among other things:

qualify to be treated as a BDC at all times during each taxable year;

#### Table of Contents

derive in each taxable year at least 90% of our gross income from (a) dividends, interest, payments with respect to certain securities loans, gains from the sale of stock or other securities or other income derived with respect to our business of investing in such stock or securities or (b) net income derived from an interest in a "qualified publicly traded partnership," or "QPTP" (collectively, the "90% Income Test"); and

diversify our holdings so that at the end of each quarter of the taxable year:

at least 50% of the value of our assets consists of cash, cash equivalents, U.S. Government securities, securities of other RICs and other securities that, with respect to any issuer, do not represent more than 5% of the value of our assets or more than 10% of the outstanding voting securities of that issuer; and

no more than 25% of the value of our assets is invested in the securities, other than U.S. Government securities or securities of other RICs, of (i) one issuer, (ii) two or more issuers that are controlled, as determined under applicable tax rules, by us and that are engaged in the same or similar or related trades or businesses or (iii) securities of one or more QPTPs (collectively, the "Diversification Tests").

We may be required to recognize taxable income in circumstances in which we do not receive cash, such as income from hedging or foreign currency transactions. For example, if we hold debt obligations that are treated under applicable tax rules as having original issue discount (such as debt instruments with PIK interest or, in certain cases, that have increasing interest rates or that are issued with warrants), we must include in income each year a portion of the original issue discount that accrues over the life of the obligation, regardless of whether cash representing such income is received by us in the same taxable year. Because any original issue discount or other amounts accrued will be included in our investment company taxable income for the year of accrual, we may be required to make a distribution to our stockholders in order to satisfy the Annual Distribution Requirement and/or the Excise Tax Requirement, even though we will not have received any corresponding cash amount.

Furthermore, a portfolio company in which we invest may face financial difficulty that requires us to work-out, modify or otherwise restructure our investment in the portfolio company. Any such restructuring could, depending on the specific terms of the restructuring, result in unusable capital losses and future non-cash income.

In addition, certain of our investment practices may be subject to special and complex U.S. federal income tax provisions that may, among other things, (a) disallow, suspend or otherwise limit the allowance of certain losses or deductions, (b) convert long-term capital gain (currently taxed at lower rates for non-corporate taxpayers) into higher taxed short-term capital gain or ordinary income, (c) convert an ordinary loss or a deduction into a capital loss (the deductibility of which is more limited), (d) adversely affect the time when a purchase or sale of stock or securities is deemed to occur or (e) adversely alter the characterization of certain complex financial transactions. We will monitor our transactions and may make certain tax elections in order to mitigate the effects of these provisions; however, no assurance can be given that we will be eligible for any such tax elections or that any elections we make will fully mitigate the effects of these provisions.

Gain or loss recognized by us from warrants acquired by us as well as any loss attributable to the lapse of such warrants generally will be treated as capital gain or loss. Such gain or loss generally will be long-term or short-term, depending on how long we held a particular warrant.

Our investment in non-U.S. securities may be subject to non-U.S. income, withholding and other taxes. In that case, our yield on those securities would be decreased. Stockholders will generally not be entitled to claim a U.S. foreign tax credit or deduction with respect to non-U.S. taxes paid by us.

#### **Table of Contents**

If we purchase shares in a "passive foreign investment company" (a "PFIC"), we may be subject to U.S. federal income tax on a portion of any "excess distribution" or gain from the disposition of such shares, even if such income is distributed as a taxable dividend by us to our stockholders. Additional charges in the nature of interest may be imposed on us in respect of deferred taxes arising from such distributions or gains. If we invest in a PFIC and elect to treat the PFIC as a "qualified electing fund" under the Code (a "QEF"), in lieu of the foregoing requirements, we will be required to include in income each year a portion of the ordinary earnings and net capital gain of the QEF, even if such income is not distributed to us. Alternatively, we may elect to mark-to-market at the end of each taxable year our shares in such PFIC; in this case, we will recognize as ordinary income any increase in the value of such shares, and as ordinary loss any decrease in such value to the extent it does not exceed prior increases included in income. Our ability to make either election will depend on factors beyond our control, and we are subject to limitations which may limit the availability or benefit of these elections. Under either election, we may be required to recognize in any year income in excess of our distributions from PFICs and our proceeds from dispositions of PFIC stock during that year, and such income will nevertheless be subject to the Annual Distribution Requirement and will be taken into account for purposes of determining whether we satisfy the Excise Tax Requirement.

Our functional currency is the U.S. dollar for U.S. federal income tax purposes. Under Section 988 of the Code, gains or losses attributable to fluctuations in exchange rates between the time we accrue income, expenses or other liabilities denominated in a foreign currency and the time we actually collect such income or pay such expenses or liabilities may be treated as ordinary income or loss. Similarly, gains or losses on foreign currency forward contracts, the disposition of debt denominated in a foreign currency and other financial transactions denominated in foreign currency, to the extent attributable to fluctuations in exchange rates between the acquisition and disposition dates, may also be treated as ordinary income or loss.

If we borrow money, we may be prevented by loan covenants from declaring and paying dividends in certain circumstances. Even if we are authorized to borrow funds and to sell assets in order to satisfy distribution requirements, under the Investment Company Act, we generally are not permitted to make distributions to our stockholders while our debt obligations and senior securities are outstanding unless certain "asset coverage" tests or other financial covenants are met. Limits on our payment of dividends may prevent us from meeting the Annual Distribution Requirement, and may, therefore, jeopardize our qualification for taxation as a RIC, or subject us to the 4% excise tax on undistributed income.

Some of the income and fees that we recognize, such as management fees, may not satisfy the 90% Income Test. In order to ensure that such income and fees do not disqualify us as a RIC for a failure to satisfy the 90% Income Test, we may be required to recognize such income or fees through one or more entities treated as U.S. corporations for U.S. federal income tax purposes. While we expect that recognizing such income through such corporations will assist us in satisfying the 90% Income Test, no assurance can be given that this structure will be respected for U.S. federal income tax purposes, which could result in such income not being counted towards satisfying the 90% Income Test. If the amount of such income were too great and we were otherwise unable to mitigate this effect, it could result in our disqualification as a RIC. If, as we expect, the structure is respected, such corporations will be required to pay U.S. corporate income tax on their earnings, which ultimately will reduce the yield on such income and fees.

If we fail to satisfy the 90% Income Test or the Diversification Tests in any taxable year, we may be eligible for relief provisions if the failures are due to reasonable cause and not willful neglect and if a penalty tax is paid with respect to each failure to satisfy the applicable requirements. Additionally, relief is provided for certain *de minimis* failures of the diversification requirements where we correct the failure within a specified period. If the applicable relief provisions are not available or cannot be met, all of our income would be subject to corporate-level income tax as described below.

#### **Table of Contents**

We cannot provide assurance that we would qualify for any such relief should we fail the 90% Income Test or the Diversification Test.

If we fail to satisfy the Annual Distribution Requirement or otherwise fail to qualify as a RIC in any taxable year, and are not eligible for relief as described above, we will be subject to tax in that year on all of our taxable income, regardless of whether we make any distributions to our stockholders. In that case, all of our income will be subject to corporate-level income tax, reducing the amount available to be distributed to our stockholders. In contrast, assuming we qualify as a RIC, our U.S. federal corporate-level income tax should be substantially reduced or eliminated. See "Election to Be Taxed as a RIC" above and "Risk Factors" Risks Relating to Our Business. We may be subject to additional corporate-level income taxes if we fail to maintain our status as a RIC."

#### **Capital Loss Carryforwards and Unrealized Losses**

As a RIC, we are permitted to carry forward a net capital loss realized in a taxable year beginning on or before January 1, 2011 to offset our capital gain, if any, realized during the eight years following the year of the loss. A capital loss carryforward realized in a taxable year beginning before January 1, 2011 is treated as a short-term capital loss in the year to which it is carried. We are permitted to carry forward a net capital loss realized in taxable years beginning on or after January 1, 2011 to offset capital gain indefinitely. For net capital losses realized in taxable years beginning on or after January 1, 2011, the excess of our net short-term capital loss over our net long-term capital gain is treated as a short- term capital loss arising on the first day of our next taxable year and the excess of our net long-term capital loss over our net short-term capital gain is treated as a long-term capital loss arising on the first day of our next taxable year. If future capital gain is offset by carried-forward capital losses, such future capital gain is not subject to fund-level U.S. federal income tax, regardless of whether distributed to stockholders. A RIC cannot carry back or carry forward any net operating losses.

It is believed that transactions we have undertaken, including the Allied Acquisition, have resulted in a limitation on our ability to use both our own and Allied Capital's capital loss carryforwards and, potentially, to use unrealized capital losses inherent in the tax basis of our own pre- acquisition assets and Allied Capital's assets we acquired. These limitations, imposed by Section 383 of the Code and based on the principles of Section 382 of the Code, are imposed on an annual basis. Losses in excess of the limitation may be carried forward, subject to the overall eight-year limitation. The Section 382 limitation applied to our and Allied Capital's losses generally will equal the product of the net asset value of each corporation immediately prior to the Allied Acquisition, respectively, and the "long-term tax-exempt rate," published by the IRS, in effect at such time. As of April 2010, the month during which the Allied Acquisition was consummated, the long-term tax-exempt rate was 4.03%. Additionally, under Section 384 of the Code, we may also be prohibited from using Allied Capital's loss carryforwards and unrealized losses against any of our unrealized gains at the time of the Allied Acquisition, to the extent such gains are realized within five years following the Allied Acquisition. While our ability to utilize losses in the future depends upon a variety of factors that cannot be known in advance, because capital loss carryforwards realized in taxable years beginning before January 1, 2011 generally expire eight taxable years following recognition, substantially all of our and Allied Capital's losses may become permanently unavailable. Future transactions we enter into may further limit our ability to utilize losses.

As of December 31, 2015, for U.S. federal income tax purposes, we had capital loss carryforwards of approximately \$0.1 billion and other losses limited under Sections 382 and 384 of the Code of approximately \$0.3 billion. These amounts are estimates and will not be finally determined until we file our 2015 income tax return in 2016.

#### **Table of Contents**

#### TAXATION OF U.S. STOCKHOLDERS

Whether an investment in the shares of our preferred stock or common stock is appropriate for a U.S. stockholder will depend upon that person's particular circumstances. An investment in the shares of our preferred stock or common stock by a U.S. stockholder may have adverse tax consequences. The following summary generally describes certain U.S. federal income tax consequences of an investment in shares of our preferred stock and common stock by taxable U.S. stockholders and not by U.S. stockholders that generally are exempt from U.S. federal income taxation. U.S. stockholders should consult their own tax advisors before investing in shares of our preferred stock or common stock.

#### Distributions on Our Preferred Stock and Common Stock

Distributions by us generally are taxable to U.S. stockholders as ordinary income or long-term capital gain. Distributions of our investment company taxable income (which is, generally, our ordinary income excluding net capital gain) will be taxable as ordinary income to U.S. stockholders to the extent of our current and accumulated earnings and profits, whether paid in cash or reinvested in additional shares of our common stock. Distributions of our net capital gain (which generally is the excess of our net long-term capital gain over our net short-term capital loss) properly reported by us as "capital gain dividends" will be taxable to U.S. stockholders as long-term capital gains (which, under current law, are taxed at preferential rates in the case of individuals, trusts or estates). This is true regardless of U.S. stockholders' holding periods for their preferred stock or common stock and regardless of whether the dividend is paid in cash or reinvested in additional common stock. Distributions in excess of our earnings and profits first will reduce a U.S. stockholder's adjusted tax basis in such stockholder's preferred stock or common stock and, after the adjusted tax basis is reduced to zero, will constitute capital gain to such U.S. stockholder. We have made distributions in excess of our earnings and profits and may continue to do so in the future. As a result, a U.S. stockholder will need to consider the effect of our distributions on such U.S. stockholder's adjusted tax basis in our preferred stock or common stock in their individual circumstances.

A portion of our ordinary income dividends, but not capital gain dividends, paid to corporate U.S. stockholders may, if certain conditions are met, qualify for the 70% dividends-received deduction to the extent that we have received dividends from certain corporations during the taxable year, but only to the extent such ordinary income dividends are treated as paid out of our earnings and profits. We expect only a small portion of our dividends to qualify for this deduction. A corporate U.S. stockholder may be required to reduce its basis on its preferred stock with respect to certain "extraordinary dividends," as provided under Section 1059 of the Code. Corporate U.S. stockholders should consult their own tax advisors in determining the application of these rules in their particular circumstances.

In general, "qualified dividend income" realized by non-corporate U.S. stockholders is taxable at the same rate as net capital gain. Generally, qualified dividend income is dividend income attributable to certain U.S. and foreign corporations, as long as certain holding period requirements are met. As long as certain requirements are met, our dividends paid to non-corporate U.S. stockholders attributable to qualified dividend income may be treated by such U.S. stockholders as qualified dividend income, but only to the extent such ordinary income dividends are treated as paid out of our earnings and profits. We expect only a small portion of our dividends to qualify as qualified dividend income.

Although we currently intend to distribute any of our net capital gain for each taxable year on a timely basis, we may in the future decide to retain some or all of our net capital gain, and may designate the retained amount as a "deemed distribution." In that case, among other consequences, we will pay tax on the retained amount, each U.S. stockholder will be required to include such

#### Table of Contents

stockholder's share of the deemed distribution in income as if it had been actually distributed to the U.S. stockholder, and the U.S. stockholder will be entitled to claim a credit equal to such stockholder's allocable share of the tax paid thereon by us. The amount of the deemed distribution net of such tax will be added to the U.S. stockholder's adjusted tax basis for such stockholder's preferred stock or common stock.

Because we expect to pay tax on any retained net capital gain at our regular corporate tax rate, and because that rate currently is in excess of the maximum rate currently payable by individuals on net capital gain, the amount of tax that individual stockholders will be treated as having paid and for which they will receive a credit would exceed the tax they owe on the retained net capital gain. Such excess generally may be claimed as a credit against a U.S. stockholder's other U.S. federal income tax obligations or may be refunded to the extent it exceeds the stockholder's liability for U.S. federal income tax. A U.S. stockholder that is not subject to U.S. federal income tax or otherwise is not required to file a U.S. federal income tax return on the appropriate form in order to claim a refund for the taxes we paid. In order to utilize the deemed distribution approach, we must provide a written statement to our stockholders reporting the deemed distribution after the close of the relevant taxable year. We cannot treat any of our investment company taxable income as a "deemed distribution."

We will be subject to the alternative minimum tax, also referred to as the "AMT," but any items that are treated differently for AMT purposes must be apportioned between us and our stockholders and this may affect U.S. stockholders' AMT liabilities. Although regulations explaining the precise method of apportionment have not yet been issued, such items generally will be apportioned in the same proportion that dividends paid to each stockholder bear to our taxable income (determined without regard to the dividends paid deduction), unless a different method for a particular item is warranted under the circumstances.

For purposes of determining (1) whether the Annual Distribution Requirement is satisfied for any year and (2) the amount of dividends paid for that year, we may, under certain circumstances, elect to treat a dividend that is paid during the following taxable year as if it had been paid during the taxable year in question. If we make such an election, the U.S. stockholder will still be treated as receiving the dividend in the taxable year in which the distribution is made. However, any dividend declared by us in October, November or December of any calendar year, payable to stockholders of record on a specified date in such a month and actually paid during January of the following year, will be treated as if it had been received by our U.S. stockholders on December 31 of the year in which the dividend was declared.

We have the ability to declare a large portion of a dividend in shares of our stock. As long as a portion of such dividend is paid in cash and certain requirements are met, the entire distribution will be treated as a dividend for U.S. federal income tax purposes. As a result, our stockholders will be taxed on 100% of the fair market value of the dividend on the date the dividend is received in the same manner as a cash dividend, even though most of the dividend was paid in shares of our stock, which may result in our U.S. stockholders having to pay tax on such dividends, even if no cash is received, and our non-U.S. stockholders may be subject to withholding tax in respect of amounts distributed in our common stock. In general, any dividend on shares of our preferred stock will be taxable as a dividend, regardless of whether any portion is paid in stock.

If investors purchase shares of our preferred stock or common stock shortly before the record date of a distribution, the price of the shares will include the value of the distribution and the investors will be subject to tax on the distribution even though it represents a return of their investment. We have built-up or have the potential to build up large amounts of unrealized gain which, when realized and distributed, could have the effect of a taxable return of capital to stockholders.

#### Table of Contents

Sale or Other Disposition of Our Preferred Stock or Common Stock

A U.S. stockholder generally will recognize taxable gain or loss if the U.S. stockholder sells or otherwise disposes of such stockholder's shares of our preferred stock or common stock. The amount of gain or loss will be measured by the difference between such stockholder's adjusted tax basis in the stock sold and the amount of the proceeds received in exchange. Any gain arising from such sale or disposition generally will be treated as long-term capital gain or loss if the stockholder has held such stockholder's shares for more than one year. Otherwise, such gain or loss will be classified as short-term capital gain or loss. However, any capital loss arising from the sale or disposition of shares of our preferred stock or common stock held for six months or less will be treated as long-term capital loss to the extent of the amount of capital gain dividends received, or undistributed capital gain deemed received, with respect to such shares. In addition, all or a portion of any loss recognized upon a disposition of shares of our preferred stock or common stock may be disallowed if substantially identical stock or securities are purchased (whether through reinvestment of distributions or otherwise) within 30 days before or after the disposition.

In general, U.S. stockholders that are individuals, trusts or estates are taxed at preferential rates on their net capital gain (generally, the excess of net long-term capital gain over net short-term capital loss for a taxable year, including long-term capital gain derived from an investment in our shares). Such rate is lower than the maximum rate on ordinary income currently payable by individuals. Corporate U.S. stockholders currently are subject to U.S. federal income tax on net capital gain at the maximum rate that also applies to ordinary income. Non-corporate U.S. stockholders with net capital losses for a year (i.e., capital loss in excess of capital gain) generally may deduct up to \$3,000 of such losses against their ordinary income each year; any net capital losses of a non-corporate U.S. stockholder in excess of \$3,000 generally may be carried forward and used in subsequent years as provided in the Code. Corporate U.S. stockholders generally may not deduct any net capital losses for a year, but may carry back such losses for three years or carry forward such losses for five years.

# Information Reporting and Backup Withholding

We will send to each of our U.S. stockholders, after the end of each calendar year, a notice providing, on a per share and per distribution basis, the amounts includible in such U.S. stockholder's taxable income for such year as ordinary income and as long-term capital gain. In addition, the U.S. federal tax status of each year's distributions generally will be reported to the IRS. Distributions may also be subject to additional state, local and foreign taxes depending on a U.S. stockholder's particular situation.

We may be required to withhold U.S. federal income tax ("backup withholding") from all taxable distributions to any non-corporate U.S. stockholder (1) who fails to furnish us with a correct taxpayer identification number or a certificate that such stockholder is exempt from backup withholding or (2) with respect to whom the IRS notifies us has failed to properly report certain interest and dividend income to the IRS and to respond to notices to that effect. An individual's taxpayer identification number is his or her social security number. Backup withholding is not an additional tax. Any amount withheld under backup withholding is allowed as a credit against the U.S. stockholder's U.S. federal income tax liability and may entitle such stockholder to a refund, provided that proper information is timely provided to the IRS.

#### Medicare Tax on Net Investment Income

An additional 3.8% tax is imposed on the "net investment income" of certain U.S. holders who are citizens and resident aliens, and on the undistributed "net investment income" of certain estates and trusts. Among other items, "net investment income" includes generally taxable distributions or

#### Table of Contents

deemed distributions of stock, such as our preferred stock and our common stock, as well as taxable gain on the disposition of stock, including our preferred stock or common stock.

Withholding and Information Reporting on Foreign Financial Accounts

Pursuant to Sections 1471 to 1474 of the Code and the U.S. Treasury regulations thereunder, the relevant withholding agent generally will be required to withhold 30% of any dividends on our preferred stock and common stock and, after December 31, 2018, 30% of the gross proceeds from a sale of our preferred stock and common stock to (i) a foreign financial institution (whether such financial institution is the beneficial owner or an intermediary) unless such foreign financial institution agrees to verify, report and disclose its U.S. accountholders and meets certain other specified requirements or (ii) a non-financial foreign entity (whether such entity is the beneficial owner or an intermediary) unless such entity certifies that it does not have any substantial U.S. owners or provides the name, address and taxpayer identification number of each substantial U.S. owner and such entity meets certain other specified requirements. In certain cases, the relevant foreign financial institution or non-financial foreign entity may qualify for an exemption from, or be deemed to be in compliance with, these rules. Certain jurisdictions have entered into agreements with the United States that may supplement or modify these rules. We will not pay any additional amounts in respect to any amounts withheld.

## Reportable Transactions

Under U.S. Treasury regulations, if a stockholder recognizes a loss with respect to shares of \$2 million or more for a non-corporate stockholder or \$10 million or more for a corporate stockholder in any single taxable year (or a greater loss over a combination of years), the stockholder must file with the IRS a disclosure statement on Form 8886. Direct stockholders of certain portfolio securities in many cases are excepted from this reporting requirement, but under current guidance, stockholders of a RIC are not excepted. Future guidance may extend the current exception from this reporting requirement to stockholders of most or all RICs. The fact that a loss is reportable under these regulations does not affect the legal determination of whether the taxpayer's treatment of the loss is proper. Significant monetary penalties apply to a failure to comply with this reporting requirement. States may also have a similar reporting requirement. Stockholders should consult their own tax advisors to determine the applicability of these regulations in light of their individual circumstances.

## TAXATION OF NON-U.S. STOCKHOLDERS

Whether an investment in shares of our preferred stock or common stock is appropriate for a non-U.S. stockholder will depend upon that person's particular circumstances. An investment in shares of our preferred stock or common stock by a non-U.S. stockholder may have adverse tax consequences and, accordingly, may not be appropriate for a non-U.S. stockholder. Non-U.S. stockholders should consult their own tax advisors before investing in our preferred stock or common stock.

Distributions on our Preferred Stock or Common Stock

Distributions of our investment company taxable income to non-U.S. stockholders will be subject to U.S. withholding tax (unless lowered or eliminated by an applicable income tax treaty) to the extent payable from our current and accumulated earnings and profits unless an exception applies.

If a non-U.S. stockholder receives distributions and such distributions are effectively connected with a U.S. trade or business of the non-U.S. stockholder and, if an income tax treaty applies, attributable to a permanent establishment in the United States of such non-U.S. stockholder, such distributions generally will be subject to U.S. federal income tax at the rates applicable to U.S. persons. In that case, we will not be required to withhold U.S. federal income tax if the non-U.S. stockholder

#### Table of Contents

complies with applicable certification and disclosure requirements. Special certification requirements apply to a non-U.S. stockholder that is a foreign trust and such entities are urged to consult their own tax advisors.

Actual or deemed distributions of our net capital gain (which generally is the excess of our net long-term capital gain over our net short-term capital loss) to a non-U.S. stockholder, and gains recognized by a non-U.S. stockholder upon the sale of our preferred stock or common stock, will not be subject to withholding of U.S. federal income tax and generally will not be subject to U.S. federal income tax unless (a) the distributions or gains, as the case may be, are effectively connected with a U.S. trade or business of the non-U.S. stockholder and, if an income tax treaty applies, are attributable to a permanent establishment maintained by the non-U.S. stockholder in the United States (as discussed above) or (b) the non-U.S. stockholder is an individual, has been present in the United States for 183 days or more during the taxable year, and certain other conditions are satisfied. For a corporate non-U.S. stockholder, distributions (both actual and deemed), and gains recognized upon the sale of our preferred stock or common stock that are effectively connected with a U.S. trade or business may, under certain circumstances, be subject to an additional "branch profits tax" (unless lowered or eliminated by an applicable income tax treaty). Non-U.S. stockholders of our preferred stock or common stock are encouraged to consult their own advisors as to the applicability of an income tax treaty in their individual circumstances.

In general, no U.S. source withholding taxes will be imposed on dividends paid by RICs to non-U.S. stockholders to the extent the dividends are designated as "interest- related dividends" or "short-term capital gain dividends." Under this exemption, interest-related dividends and short-term capital gain dividends generally represent distributions of interest or short-term capital gain that would not have been subject to U.S. withholding tax at the source if they had been received directly by a non-U.S. stockholder, and that satisfy certain other requirements. No assurance can be given that we will distribute any interest-related or short-term capital gain dividends.

If we distribute our net capital gain in the form of deemed rather than actual distributions (which we may do in the future), a non-U.S. stockholder will be entitled to a U.S. federal income tax credit or tax refund equal to the non-U.S. stockholder's allocable share of the tax we pay on the capital gain deemed to have been distributed. In order to obtain the refund, the non-U.S. stockholder must obtain a U.S. taxpayer identification number (if one has not been previously obtained) and file a U.S. federal income tax return even if the non-U.S. stockholder would not otherwise be required to obtain a U.S. taxpayer identification number or file a U.S. federal income tax return.

We have the ability to declare a large portion of a dividend in shares of our common stock. As long as a portion of such dividend is paid in cash (which portion could be as low as 20%) and certain requirements are met, the entire distribution will be treated as a dividend for U.S. federal income tax purposes. As a result, our non-U.S. stockholders will be taxed on 100% of the fair market value of the dividend on the date the dividend is received in the same manner as a cash dividend (including the application of withholding tax rules described above), even though most of the dividend was paid in shares of our common stock. In such a circumstance, we may be required to withhold all or substantially all of the cash we would otherwise distribute to a non-U.S. stockholder. In general, any dividend on shares of our preferred stock will be taxable as a dividend, regardless of whether any portion is paid in stock.

A non-U.S. stockholder who is otherwise subject to withholding of U.S. federal income tax may be subject to information reporting and backup withholding of U.S. federal income tax on dividends unless the non-U.S. stockholder provides us or the dividend paying agent with an IRS Form W-8BEN (or an acceptable substitute form) or otherwise meets documentary evidence requirements for establishing that it is a non-U.S. stockholder or otherwise establishes an exemption from backup withholding.

#### Table of Contents

Pursuant to Sections 1471 to 1474 of the Code and the U.S. Treasury regulations thereunder, the relevant withholding agent generally will be required to withhold 30% of any dividends paid on our preferred stock and common stock and, after December 31, 2018, 30% of the gross proceeds from a sale of our preferred stock and common stock to (i) a foreign financial institution unless such foreign financial institution agrees to verify, report and disclose its U.S. accountholders and meets certain other specified requirements or (ii) a non-financial foreign entity that is the beneficial owner of the payment unless such entity certifies that it does not have any substantial U.S. owners or provides the name, address and taxpayer identification number of each substantial U.S. owner and such entity meets certain other specified requirements. If payment of this withholding tax is made, non-U.S. stockholders that are otherwise eligible for an exemption from, or reduction of, U.S. federal withholding taxes with respect to such dividends or proceeds will be required to seek a credit or refund from the IRS to obtain the benefit of such exemption or reduction. In certain cases, the relevant foreign financial institution or non-financial foreign entity may qualify for an exemption from, or be deemed to be in compliance with, these rules. Certain jurisdictions have entered into agreements with the United States that may supplement or modify these rules. Non-U.S. stockholders should consult their own tax advisers regarding the particular consequences to them of this legislation and guidance. We will not pay any additional amounts in respect to any amounts withheld.

#### FAILURE TO QUALIFY AS A RIC

If we were unable to qualify for treatment as a RIC, and relief were not available as discussed above, we would be subject to tax on all of our taxable income at regular corporate rates. We would not be able to deduct distributions to stockholders and would not be required to make distributions for tax purposes. Distributions generally would be taxable to our stockholders as ordinary dividend income to the extent of our current and accumulated earnings and profits. Subject to certain limitations under the Code, corporate U.S. stockholders would be eligible for the dividends-received deduction. Distributions in excess of our current and accumulated earnings and profits would be treated first as a return of capital to the extent of the stockholder's tax basis, and any remaining distributions would be treated as a capital gain. If we were to fail to meet the RIC requirements for more than two consecutive years and then sought to requalify as a RIC, we would be subject to tax on any unrealized net built-in gains in the assets held by us during the period in which we failed to qualify as a RIC that are recognized within the subsequent 10 years, unless we make a special election to pay corporate-level tax on such built-in gains at the time of our requalification as a RIC.

#### POSSIBLE LEGISLATIVE OR OTHER ACTIONS AFFECTING TAX CONSIDERATIONS

Prospective investors should recognize that the present U.S. federal income tax treatment of an investment in shares of our preferred stock or common stock may be modified by legislative, judicial or administrative action at any time, and that any such action may affect investments and commitments previously made. The rules dealing with U.S. federal income taxation are constantly under review by persons involved in the legislative process and by the IRS and the U.S. Treasury Department, resulting in revisions of regulations and revised interpretations of established concepts as well as statutory changes. Revisions in U.S. federal tax laws and interpretations thereof could adversely affect the tax consequences of an investment in us.

# Table of Contents

# DESCRIPTION OF SECURITIES

This prospectus contains a summary of the common stock, preferred stock, subscription rights, debt securities, warrants and units. These summaries are not meant to be a complete description of each security. However, this prospectus and the accompanying prospectus supplement will contain the material terms and conditions for each security.

#### Table of Contents

#### DESCRIPTION OF OUR CAPITAL STOCK

The following description is based on relevant portions of the Maryland General Corporation Law and on our charter and bylaws. This summary is not necessarily complete, and we refer you to the Maryland General Corporation Law and our charter and bylaws for a more detailed description of the provisions summarized below.

#### STOCK

Our authorized stock consists of 500,000,000 shares of stock, par value \$0.001 per share, all of which are currently designated as common stock. Our common stock trades on The NASDAQ Global Select Market under the symbol "ARCC." On June 17, 2016, the last reported sales price of our common stock on The NASDAQ Global Select Market was \$14.02 per share. There are no outstanding options or warrants to purchase our stock. No stock has been authorized for issuance under any equity compensation plans. Under Maryland law, our stockholders generally are not personally liable for our indebtedness or obligations.

Under our charter, our board of directors is authorized to classify any unissued shares of stock and reclassify any previously classified but unissued shares of stock into one or more classes or series of stock and authorize the issuance of shares of stock without obtaining stockholder approval. As permitted by the Maryland General Corporation Law, our charter provides that a majority of the entire board of directors, without any action by our stockholders, may amend the charter from time to time to increase or decrease the aggregate number of shares of stock or the number of shares of stock of any class or series that we have authority to issue.

#### **Common Stock**

All shares of our common stock have equal rights as to earnings, assets, dividends and voting and, when they are issued, will be duly authorized, validly issued, fully paid and nonassessable. Distributions may be paid to the holders of our common stock if, as and when authorized by our board of directors and declared by us out of funds legally available therefor. Shares of our common stock have no preemptive, exchange, conversion or redemption rights and are freely transferable, except where their transfer is restricted by federal and state securities laws or by contract.

In the event of a liquidation, dissolution or winding up of the Company, each share of our common stock would be entitled to share ratably in all of our assets that are legally available for distribution after we pay off all indebtedness and other liabilities and subject to any preferential rights of holders of our preferred stock, if any preferred stock is outstanding at such time.

Each share of our common stock is entitled to one vote on all matters submitted to a vote of stockholders, including the election of directors. Except as provided with respect to any other class or series of stock, the holders of our common stock will possess exclusive voting power. There is no cumulative voting in the election of directors, which means that holders of a majority of the outstanding shares of common stock can elect all of our directors, and holders of less than a majority of such shares will be unable to elect any director.

The following are our outstanding classes of capital stock as of June 17, 2016:

		(3)	(4)
		Amount Held by	Amount Outstanding
		Registrant	Exclusive of Amount
(1)	(2)	or for its	Shown Under
Title of Class	<b>Amount Authorized</b>	Account	Column (3)
Common Stock	500,000,000		313,954,008
			197

#### Table of Contents

#### **Preferred Stock**

Our charter authorizes our board of directors to classify any unissued shares of stock and reclassify any previously classified but unissued shares of stock into other classes or series of stock, including preferred stock. Prior to issuance of shares of each class or series, the board of directors is required by Maryland law and by our charter to set the terms, preferences, conversion or other rights, voting powers, restrictions, limitations as to dividends or other distributions, qualifications and terms or conditions of redemption for each class or series. Thus, our board of directors could authorize the issuance of shares of our preferred stock with terms and conditions that could have the effect of delaying, deferring or preventing a transaction or a change in control that might involve a premium price for holders of our common stock or otherwise be in their best interest.

You should note, however, that any issuance of preferred stock must comply with the requirements of the Investment Company Act. The Investment Company Act requires, among other things, that (a) immediately after issuance and before any dividend or other distribution is made with respect to our common stock and before any purchase of common stock is made, such preferred stock together with all other indebtedness and senior securities must not exceed an amount equal to 50% of our total assets after deducting the amount of such dividend, distribution or purchase price, as the case may be and (b) the holders of shares of preferred stock, if any are issued, must be entitled as a class to elect two directors at all times and to elect a majority of the directors if dividends on such preferred stock are in arrears by two years or more. Certain matters under the Investment Company Act require the separate vote of the holders of any issued and outstanding preferred stock. For example, holders of preferred stock would vote separately from the holders of common stock on a proposal to cease operations as a BDC. We believe that the availability for issuance of preferred stock may provide us with increased flexibility in structuring future financings and acquisitions.

#### LIMITATION ON LIABILITY OF DIRECTORS AND OFFICERS; INDEMNIFICATION AND ADVANCE OF EXPENSES

Maryland law permits a Maryland corporation to include in its charter a provision limiting the liability of its directors and officers to the corporation and its stockholders for money damages except for liability resulting from (a) actual receipt of an improper benefit or profit in money, property or services or (b) active and deliberate dishonesty established by a final adjudication as being material to the cause of action. Our charter contains such a provision, which eliminates directors' and officers' liability to the maximum extent permitted by Maryland law, subject to the requirements of the Investment Company Act.

Our charter authorizes us to obligate ourselves, and our bylaws obligate us, to the maximum extent permitted by Maryland law and subject to the requirements of the Investment Company Act, to indemnify any present or former director or officer or any individual who, while a director or officer and at our request, serves or has served another corporation, real estate investment trust, partnership, joint venture, trust, employee benefit plan or other enterprise as a director, officer, partner or trustee, from and against any claim or liability to which that person may become subject or which that person may incur by reason of his or her service in that capacity and to pay or reimburse his or her reasonable expenses in advance of final disposition of a proceeding. The charter and bylaws also permit us to indemnify and advance expenses to any person who served a predecessor of us in any of the capacities described above and any of our employees or agents or any employees or agents of our predecessor. In accordance with the Investment Company Act, we will not indemnify any person for any liability to which such person would be subject by reason of such person's willful misfeasance, bad faith, gross negligence or reckless disregard of the duties involved in the conduct of his or her office.

In addition to the indemnification provided for in our bylaws, we have entered into indemnification agreements with each of our current directors and certain of our officers and with

#### Table of Contents

members of our investment adviser's investment committee and we intend to enter into indemnification agreements with each of our future directors, members of our investment committee and certain of our officers. The indemnification agreements attempt to provide these directors, officers and other persons the maximum indemnification permitted under Maryland law and the Investment Company Act. The agreements provide, among other things, for the advancement of expenses and indemnification for liabilities that such person may incur by reason of his or her status as a present or former director or officer or member of our investment adviser's investment committee in any action or proceeding arising out of the performance of such person's services as a present or former director or officer or member of our investment adviser's investment committee.

Maryland law requires a corporation (unless its charter provides otherwise, which our charter does not) to indemnify a director or officer who has been successful, on the merits or otherwise, in the defense of any proceeding to which he or she is made or threatened to be made a party by reason of his or her service in that capacity. Maryland law permits a corporation to indemnify its present and former directors and officers, among others, against judgments, penalties, fines, settlements and reasonable expenses actually incurred by them in connection with any proceeding to which they may be made or are threatened to be made a party by reason of their service in those or other capacities unless it is established that (a) the act or omission of the director or officer was material to the matter giving rise to the proceeding and (i) was committed in bad faith or (ii) was the result of active and deliberate dishonesty, (b) the director or officer actually received an improper personal benefit in money, property or services or (c) in the case of any criminal proceeding, the director or officer had reasonable cause to believe that the act or omission was unlawful. However, under Maryland law, a Maryland corporation may not indemnify for an adverse judgment in a suit by or in the right of the corporation or for a judgment of liability on the basis that a personal benefit was improperly received, unless in either case a court orders indemnification, and then only for expenses. In addition, Maryland law permits a corporation to advance reasonable expenses to a director or officer upon the corporation's receipt of (x) a written affirmation by the director or officer of his or her good faith belief that he or she has met the standard of conduct necessary for indemnification by the corporation and (y) a written undertaking by him or her or on his or her behalf to repay the amount paid or reimbursed by the corporation if it is ultimately determined that the standard of conduct was not met.

#### PROVISIONS OF THE MARYLAND GENERAL CORPORATION LAW AND OUR CHARTER AND BYLAWS

The Maryland General Corporation Law and our charter and bylaws contain provisions that could make it more difficult for a potential acquiror to acquire us by means of a tender offer, proxy contest or otherwise. These provisions are expected to discourage certain coercive takeover practices and inadequate takeover bids and to encourage persons seeking to acquire control of us to negotiate first with our board of directors. We believe that the benefits of these provisions outweigh the potential disadvantages of discouraging any such acquisition proposals because, among other things, the negotiation of such proposals may improve their terms.

### **Classified Board of Directors**

Our board of directors is divided into three classes of directors serving staggered three-year terms, with the term of office of only one of the three classes expiring each year. A classified board may render a change in control of us or removal of our incumbent management more difficult. We believe, however, that the longer time required to elect a majority of a classified board of directors helps to ensure the continuity and stability of our management and policies.

#### Table of Contents

#### **Election of Directors**

Our charter and bylaws provide that the affirmative vote of the holders of a majority of the outstanding shares of stock entitled to vote in the election of directors will be required to elect a director. Pursuant to the charter, our board of directors may amend the bylaws to alter the vote required to elect directors.

#### Number of Directors; Vacancies; Removal

Our charter provides that the number of directors will be set only by the board of directors in accordance with our bylaws. Our bylaws provide that a majority of our entire board of directors may at any time increase or decrease the number of directors. However, unless our bylaws are amended, the number of directors may never be less than four or more than eleven. Our charter sets forth our election, subject to certain requirements, to be subject to the provision of Subtitle 8 of Title 3 of the Maryland General Corporation Law regarding the filling of vacancies on the board of directors. Accordingly, except as may be provided by the board of directors in setting the terms of any class or series of preferred stock, any and all vacancies on the board of directors may be filled only by the affirmative vote of a majority of the remaining directors in office, even if the remaining directors do not constitute a quorum, and any director elected to fill a vacancy will serve for the remainder of the full term of the directorship in which the vacancy occurred and until a successor is elected and qualifies, subject to any applicable requirements of the Investment Company Act.

Our charter provides that a director may be removed only for cause, as defined in our charter, and then only by the affirmative vote of stockholders entitled to cast at least two-thirds of the votes entitled to be cast generally in the election of directors.

#### **Action by Stockholders**

Under the Maryland General Corporation Law and our charter, stockholder action can be taken only at an annual or special meeting of stockholders or by unanimous written or electronically transmitted consent instead of a meeting. These provisions, combined with the requirements of our bylaws regarding the calling of a stockholder-requested special meeting of stockholders discussed below, may have the effect of delaying consideration of a stockholder proposal until the next annual meeting.

### Advance Notice Provisions for Stockholder Nominations and Stockholder Proposals

Our bylaws provide that with respect to an annual meeting of stockholders, nominations of individuals for election to the board of directors and the proposal of business to be considered by stockholders may be made only (a) pursuant to our notice of the meeting, (b) by or at the direction of the board of directors or (c) by a stockholder who is a stockholder of record both at the time of giving the advance notice required by the bylaws and at the time of the meeting, who is entitled to vote at the meeting in the election of each individual so nominated or on any such other business and who has complied with the advance notice procedures of the bylaws. With respect to special meetings of stockholders, only the business specified in our notice of the meeting may be brought before the meeting. Nominations of individuals for election to the board of directors at a special meeting may be made only (a) by or at the direction of the board of directors or (b) provided that the special meeting has been called in accordance with the bylaws for the purpose of electing directors, by a stockholder who is a stockholder of record both at the time of giving the advance notice required by the bylaws and at the time of the meeting, who is entitled to vote at the meeting in the election of each individual so nominated and who has complied with the advance notice provisions of the bylaws.

The purpose of requiring stockholders to give us advance notice of nominations and other business is to afford our board of directors a meaningful opportunity to consider the qualifications of the proposed nominees and the advisability of any other proposed business and, to the extent deemed

#### Table of Contents

necessary or desirable by our board of directors, to inform stockholders and make recommendations about such qualifications or business, as well as to provide a more orderly procedure for conducting meetings of stockholders. Although our bylaws do not give our board of directors any power to disapprove stockholder nominations for the election of directors or proposals recommending certain action, they may have the effect of precluding a contest for the election of directors or the consideration of stockholder proposals if proper procedures are not followed and of discouraging or deterring a third party from conducting a solicitation of proxies to elect its own slate of directors or to approve its own proposal without regard to whether consideration of such nominees or proposals might be harmful or beneficial to us and our stockholders.

#### **Calling of Special Meetings of Stockholders**

Our bylaws provide that special meetings of stockholders may be called by our board of directors and certain of our officers. Additionally, our bylaws provide that, subject to the satisfaction of certain procedural and informational requirements by the stockholders requesting the meeting, a special meeting of stockholders must be called by the secretary of the corporation to act on any matter that may properly be considered at a meeting of stockholders upon the written request of stockholders entitled to cast not less than a majority of all the votes entitled to be cast at such meeting.

#### Approval of Extraordinary Corporate Action; Amendment of Charter and Bylaws

Under Maryland law, a Maryland corporation generally cannot dissolve, amend its charter, merge, convert, sell all or substantially all of its assets, engage in a share exchange or engage in similar transactions outside the ordinary course of business, unless approved by the affirmative vote of stockholders entitled to cast at least two-thirds of the votes entitled to be cast on the matter. See "Risk Factors Risks Relating to Offerings Pursuant to this Prospectus Provisions of the Maryland General Corporation Law and of our charter and bylaws could deter takeover attempts and have an adverse effect on the price of our common stock." However, a Maryland corporation may provide in its charter for approval of these matters by a lesser percentage, but not less than a majority of all of the votes entitled to be cast on the matter. Our charter generally provides for approval of charter amendments and extraordinary transactions by the stockholders entitled to cast at least a majority of the votes entitled to be cast on the matter. Our charter also provides that certain charter amendments and any proposal for our conversion, whether by merger or otherwise, from a closed-end company to an open-end company or any proposal for our liquidation or dissolution requires the approval of the stockholders entitled to cast at least 80 percent of the votes entitled to be cast on such matter. However, if such amendment or proposal is approved by at least two-thirds of our continuing directors (as defined below) (in addition to approval by our board of directors), such amendment or proposal may be approved by a majority of the votes entitled to be cast on such a matter. The "continuing directors" are defined in our charter as our current directors as well as those directors whose nomination for election by the stockholders or whose election by the directors to fill vacancies is approved by a majority of the continuing directors then on the board of directors.

Our charter and bylaws provide that the board of directors will have the exclusive power to adopt, alter or repeal any provision of our bylaws and to make new bylaws.

#### No Appraisal Rights

Except with respect to appraisal rights arising in connection with the Control Share Acquisition Act discussed below, as permitted by the Maryland General Corporation Law, our charter provides that stockholders will not be entitled to exercise appraisal rights unless a majority of our board of directors determines that such rights will apply, with respect to all or any classes or series of stock, to one or more transactions occurring after the date of such determination in connection with which stockholders would otherwise be entitled to exercise appraisal rights.

#### Table of Contents

### **Control Share Acquisitions**

The Control Share Acquisition Act provides that control shares of a Maryland corporation acquired in a control share acquisition have no voting rights except to the extent approved by a vote of at least two-thirds of the votes entitled to be cast on the matter. Shares owned by the acquiror, by officers or by employees who are directors of the corporation are excluded from shares entitled to vote on the matter. Control shares are voting shares of stock that, if aggregated with all other shares of stock owned by the acquiror or in respect of which the acquiror is able to exercise or direct the exercise of voting power (except solely by virtue of a revocable proxy), would entitle the acquiror to exercise voting power in electing directors within one of the following ranges of voting power:

one-tenth or more but less than one-third;

one-third or more but less than a majority; or

a majority or more of all voting power.

The requisite stockholder approval must be obtained each time an acquiror crosses one of the thresholds of voting power set forth above. Control shares do not include shares the acquiring person is then entitled to vote as a result of having previously obtained stockholder approval. A control share acquisition means the acquisition of issued and outstanding control shares, subject to certain exceptions.

A person who has made or proposes to make a control share acquisition may compel the board of directors of the corporation to call a special meeting of stockholders to be held within 50 days of demand to consider the voting rights of the shares. The right to compel the calling of a special meeting is subject to the satisfaction of certain conditions, including an undertaking to pay the expenses of the meeting. If no request for a meeting is made, the corporation may itself present the question at any stockholders meeting.

If voting rights are not approved at the meeting or if the acquiring person does not deliver an acquiring person statement as required by the statute, then the corporation may redeem for fair value any or all of the control shares, except those for which voting rights have previously been approved. The right of the corporation to redeem control shares is subject to certain conditions and limitations, including, as provided in our bylaws, compliance with the Investment Company Act, which will prohibit any such redemption other than in limited circumstances. Fair value is determined, without regard to the absence of voting rights for the control shares, as of the date of any meeting of stockholders at which the voting rights of the shares are considered and not approved or, if no such meeting is held, as of the date of the last control share acquisition by the acquiror. If voting rights for control shares are approved at a stockholders meeting and the acquiror becomes entitled to vote a majority of the shares entitled to vote, all other stockholders may exercise appraisal rights. The fair value of the shares as determined for purposes of appraisal rights may not be less than the highest price per share paid by the acquiror in the control share acquisition.

The Control Share Acquisition Act does not apply (a) to shares acquired in a merger, consolidation or share exchange if the corporation is a party to the transaction or (b) to acquisitions approved or exempted by the charter or bylaws of the corporation.

Our bylaws contain a provision exempting from the Control Share Acquisition Act any and all acquisitions by any person of our shares of stock and, as a result, any control shares of the Company will have the same voting rights as all of the other shares of the Company common stock. Such provision could be amended or eliminated at any time in the future. However, we will amend our bylaws to be subject to the Control Share Acquisition Act only if the board of directors determines that it would be in our best interests and we determine (after consultation with the SEC staff) that our being subject to the Control Share Acquisition Act does not conflict with the Investment Company Act.

#### Table of Contents

#### **Business Combinations**

Under Maryland law, "business combinations" between a Maryland corporation and an interested stockholder or an affiliate of an interested stockholder are prohibited for five years after the most recent date on which the interested stockholder becomes an interested stockholder. These business combinations include a merger, consolidation, share exchange or, in circumstances specified in the statute, an asset transfer or issuance or reclassification of equity securities. An interested stockholder is defined as:

any person who, directly or indirectly, beneficially owns 10% or more of the voting power of the corporation's outstanding voting stock; or

an affiliate or associate of the corporation who, at any time within the two-year period prior to the date in question, was the beneficial owner, directly or indirectly, of 10% or more of the voting power of the then outstanding stock of the corporation.

A person is not an interested stockholder under this statute if the board of directors approved in advance the transaction by which such person otherwise would have become an interested stockholder. However, in approving a transaction, the board of directors may provide that its approval is subject to compliance, at or after the time of approval, with any terms and conditions determined by the board.

After the five-year prohibition, any business combination between the corporation and an interested stockholder generally must be recommended by the board of directors of the corporation and approved by the affirmative vote of at least:

80% of the votes entitled to be cast by holders of outstanding shares of voting stock of the corporation; and

two-thirds of the votes entitled to be cast by holders of voting stock of the corporation other than shares held by the interested stockholder with whom or with whose affiliate the business combination is to be effected or held by an affiliate or associate of the interested stockholder.

These super-majority vote requirements do not apply if the corporation's common stockholders receive a minimum price, as defined under Maryland law, for their shares in the form of cash or other consideration in the same form as previously paid by the interested stockholder for its shares.

The statute permits various exemptions from its provisions, including business combinations that are exempted by the board of directors before the time that the interested stockholder becomes an interested stockholder. Our board of directors has adopted a resolution that any business combination between us and any other person is exempted from the provisions of the Business Combination Act, provided that the business combination is first approved by the board of directors, including a majority of the independent directors. This resolution, however, may be altered or repealed in whole or in part at any time. If this resolution is repealed, or the board of directors does not otherwise approve a business combination, the statute may discourage others from trying to acquire control of us and increase the difficulty of consummating any offer

## Conflict with the Investment Company Act

Our bylaws provide that, if and to the extent that any provision of the Maryland General Corporation Law, including the Control Share Acquisition Act (if we amend our bylaws to be subject to such act) and the Business Combination Act, or any provision of our charter or bylaws conflicts with any provision of the Investment Company Act, the applicable provision of the Investment Company Act will control.

#### Table of Contents

#### DESCRIPTION OF OUR PREFERRED STOCK

In addition to shares of common stock, our charter authorizes the issuance of preferred stock. If we offer preferred stock under this prospectus, we will issue an appropriate prospectus supplement. We may issue preferred stock from time to time in one or more classes or series, without stockholder approval. Prior to issuance of shares of each class or series, our board of directors is required by Maryland law and by our charter to set, subject to the express terms of any of our then outstanding classes or series of stock, the preferences, conversion or other rights, voting powers, restrictions, limitations as to dividends or other distributions, qualifications and terms or conditions of redemption for each class or series. Any such an issuance must adhere to the requirements of the Investment Company Act, Maryland law and any other limitations imposed by law.

The Investment Company Act currently requires, among other things, that (a) immediately after issuance and before any distribution is made with respect to common stock, the liquidation preference of the preferred stock, together with all other senior securities, must not exceed an amount equal to 50% of our total assets (taking into account such distribution), (b) the holders of shares of preferred stock, if any are issued, must be entitled as a class to elect two directors at all times and to elect a majority of the directors if dividends on the preferred stock are in arrears by two years or more and (c) such class of stock have complete priority over any other class of stock as to distribution of assets and payment of dividends, which dividends shall be cumulative.

For any class or series of preferred stock that we may issue, our board of directors will determine and the articles supplementary and the prospectus supplement relating to such class or series will describe:

the designation and number of shares of such class or series;

the rate and time at which, and the preferences and conditions under which, any dividends will be paid on shares of such class or series, as well as whether such dividends are participating or non-participating;

any provisions relating to convertibility or exchangeability of the shares of such class or series, including adjustments to the conversion price of such class or series;

the rights and preferences, if any, of holders of shares of such class or series upon our liquidation, dissolution or winding up of our affairs:

the voting powers, if any, of the holders of shares of such class or series;

any provisions relating to the redemption of the shares of such class or series;

any limitations on our ability to pay dividends or make distributions on, or acquire or redeem, other securities while shares of such class or series are outstanding;

any conditions or restrictions on our ability to issue additional shares of such class or series or other securities;

if applicable, a discussion of certain U.S. federal income tax considerations; and

any other relative powers, preferences and participating, optional or special rights of shares of such class or series, and the qualifications, limitations or restrictions thereof.

All shares of preferred stock that we may issue will be identical and of equal rank except as to the particular terms thereof that may be fixed by our board of directors, and all shares of each class or series of preferred stock will be identical and of equal rank except as to the dates from which dividends, if any, thereon will be cumulative.

#### Table of Contents

#### DESCRIPTION OF OUR SUBSCRIPTION RIGHTS

#### **GENERAL**

We may issue subscription rights to our stockholders to purchase common stock. Subscription rights may be issued independently or together with any other offered security and may or may not be transferable by the person purchasing or receiving the subscription rights. In connection with a subscription rights offering to our stockholders, we would distribute certificates evidencing the subscription rights and a prospectus supplement to our stockholders on the record date that we set for receiving subscription rights in such subscription rights offering.

The applicable prospectus supplement would describe the following terms of subscription rights in respect of which this prospectus is being delivered:

the period of time the offering would remain open (which shall be open a minimum number of days such that all record holders would be eligible to participate in the offering and shall not be open longer than 120 days);

the title of such subscription rights;

the exercise price for such subscription rights (or method of calculation thereof);

the ratio of the offering (which, in the case of transferable rights, will require a minimum of three shares to be held of record before a person is entitled to purchase an additional share);

the number of such subscription rights issued to each stockholder;

the extent to which such subscription rights are transferable and the market on which they may be traded if they are transferable:

if applicable, a discussion of certain U.S. federal income tax considerations applicable to the issuance or exercise of such subscription rights;

the date on which the right to exercise such subscription rights shall commence, and the date on which such right shall expire (subject to any extension);

the extent to which such subscription rights include an over-subscription privilege with respect to unsubscribed securities and the terms of such over-subscription privilege;

any termination right we may have in connection with such subscription rights offering; and

any other terms of such subscription rights, including exercise, settlement and other procedures and limitations relating to the transfer and exercise of such subscription rights.

We will not offer any subscription rights to purchase shares of our common stock under this prospectus or an accompanying prospectus supplement without first filing a new post-effective amendment to the registration statement.

#### EXERCISE OF SUBSCRIPTION RIGHTS

Each subscription right would entitle the holder of the subscription right to purchase for cash such amount of shares of common stock at such exercise price as shall in each case be set forth in, or be determinable as set forth in, the prospectus supplement relating to the subscription rights offered thereby. Subscription rights may be exercised at any time up to the close of business on the expiration date for such subscription rights set forth in the prospectus supplement. After the close of business on the expiration date, all unexercised subscription rights would become void.

### Table of Contents

Subscription rights may be exercised as set forth in the prospectus supplement relating to the subscription rights offered thereby. Upon receipt of payment and the subscription rights certificate properly completed and duly executed at the corporate trust office of the subscription rights agent or any other office indicated in the prospectus supplement we will forward, as soon as practicable, the shares of common stock purchasable upon such exercise. To the extent permissible under applicable law, we may determine to offer any unsubscribed offered securities directly to persons other than stockholders, to or through agents, underwriters or dealers or through a combination of such methods, as set forth in the applicable prospectus supplement.

#### Table of Contents

#### DESCRIPTION OF OUR WARRANTS

The following is a general description of the terms of the warrants we may issue from time to time. Particular terms of any warrants we offer will be described in the prospectus supplement relating to such warrants.

We may issue warrants to purchase shares of our common stock, preferred stock or debt securities. Such warrants may be issued independently or together with shares of common stock, preferred stock or debt securities and may be attached or separate from such securities. We will issue each series of warrants under a separate warrant agreement to be entered into between us and a warrant agent. The warrant agent will act solely as our agent and will not assume any obligation or relationship of agency for or with holders or beneficial owners of warrants.

A prospectus supplement will describe the particular terms of any series of warrants we may issue, including the following:

the title of such warrants;
the aggregate number of such warrants;
the price or prices at which such warrants will be issued;
the currency or currencies, including composite currencies, in which the price of such warrants may be payable;
if applicable, the designation and terms of the securities with which the warrants are issued and the number of warrants issued with each such security or each principal amount of such security;
in the case of warrants to purchase debt securities, the principal amount of debt securities purchasable upon exercise of one warrant and the price at which and the currency or currencies, including composite currencies, in which this principal amount of debt securities may be purchased upon such exercise;
in the case of warrants to purchase common stock or preferred stock, the number of shares of common stock or preferred stock, as the case may be, purchasable upon exercise of one warrant and the price at which and the currency or currencies, including composite currencies, in which these shares may be purchased upon such exercise;
the date on which the right to exercise such warrants shall commence and the date on which such right will expire;
whether such warrants will be issued in registered form or bearer form;
if applicable, the minimum or maximum amount of such warrants that may be exercised at any one time;
if applicable, the date on and after which such warrants and the related securities will be separately transferable;
information with respect to book-entry procedures, if any;

the terms of the securities issuable upon exercise of the warrants;

if applicable, a discussion of certain U.S. federal income tax considerations; and

any other terms of such warrants, including terms, procedures and limitations relating to the exchange and exercise of such warrants.

#### Table of Contents

We and the warrant agent may amend or supplement the warrant agreement for a series of warrants without the consent of the holders of the warrants issued thereunder to effect changes that are not inconsistent with the provisions of the warrants and that do not materially and adversely affect the interests of the holders of the warrants.

Prior to exercising their warrants, holders of warrants will not have any of the rights of holders of the securities purchasable upon such exercise, including, in the case of warrants to purchase debt securities, the right to receive principal, premium, if any, or interest payments, on the debt securities purchasable upon exercise or to enforce covenants in the applicable indenture or, in the case of warrants to purchase common stock or preferred stock, the right to receive dividends, if any, or payments upon our liquidation, dissolution or winding up or to exercise any voting rights.

Under the Investment Company Act, we may generally only offer warrants provided that (a) the warrants expire by their terms within ten years, (b) the exercise or conversion price is not less than the current market value at the date of issuance, (c) our stockholders authorize the proposal to issue such warrants, and our board of directors approves such issuance on the basis that the issuance is in the best interests of Ares Capital and its stockholders and (d) if the warrants are accompanied by other securities, the warrants are not separately transferable unless no class of such warrants and the securities accompanying them has been publicly distributed. The Investment Company Act also provides that the amount of our voting securities that would result from the exercise of all outstanding warrants, as well as options and rights, at the time of issuance may not exceed 25% of our outstanding voting securities.

#### Table of Contents

#### DESCRIPTION OF OUR DEBT SECURITIES

We may issue debt securities in one or more series. The specific terms of each series of debt securities will be described in the particular prospectus supplement relating to that series. The prospectus supplement may or may not modify the general terms found in this prospectus and will be filed with the SEC. For a complete description of the terms of a particular series of debt securities, you should read both this prospectus and the prospectus supplement relating to that particular series.

As required by federal law for all bonds and notes of companies that are publicly offered, the debt securities are governed by a document called an "indenture." An indenture is a contract between us and U.S. Bank National Association, a financial institution acting as trustee on your behalf, and is subject to and governed by the Trust Indenture Act of 1939, as amended. The trustee has two main roles. First, the trustee can enforce your rights against us if we default. There are some limitations on the extent to which the trustee acts on your behalf, described in the second paragraph under "Events of Default Remedies if an Event of Default Occurs." Second, the trustee performs certain administrative duties for us.

Because this section is a summary, it does not describe every aspect of the debt securities and the indenture. We urge you to read the indenture because it, and not this description, defines your rights as a holder of debt securities. For example, in this section, we use capitalized words to signify terms that are specifically defined in the indenture. Some of the definitions are repeated in this prospectus, but for the rest you will need to read the indenture. We have filed the form of the indenture with the SEC. See "Available Information" for information on how to obtain a copy of the indenture.

The prospectus supplement, which will accompany this prospectus, will describe the particular series of debt securities being offered, including, among other things:

the designation or title of the series of debt securities;

the total principal amount of the series of debt securities;

the percentage of the principal amount at which the series of debt securities will be offered;

the date or dates on which principal will be payable;

the rate or rates (which may be either fixed or variable) and/or the method of determining such rate or rates of interest, if any;

the date or dates from which any interest will accrue, or the method of determining such date or dates, and the date or dates on which any interest will be payable;

the terms for redemption, extension or early repayment, if any;

the currencies in which the series of debt securities are issued and payable;

whether the amount of payments of principal, premium or interest, if any, on a series of debt securities will be determined with reference to an index, formula or other method (which could be based on one or more currencies, commodities, equity indices or other indices) and how these amounts will be determined;

the place or places, if any, other than or in addition to the City of New York, of payment, transfer, conversion and/or exchange of the debt securities;

the denominations in which the offered debt securities will be issued;

the provision for any sinking fund;

#### Table of Contents

any restrictive covenants;
any Events of Default;
whether the series of debt securities is issuable in certificated form;
any provisions for defeasance or covenant defeasance;
if applicable, U.S. federal income tax considerations relating to original issue discount;
whether and under what circumstances we will pay additional amounts in respect of any tax, assessment or governmental charge and, if so, whether we will have the option to redeem the debt securities rather than pay the additional amounts (and the terms of this option);
any provisions for convertibility or exchangeability of the debt securities into or for any other securities;
whether the debt securities are subject to subordination and the terms of such subordination;
the listing, if any, on a securities exchange; and
any other terms.

The debt securities may be secured or unsecured obligations. Unless the prospectus supplement states otherwise, principal (and premium, if any) and interest, if any, will be paid by us in immediately available funds.

We are permitted, under specified conditions, to issue multiple classes of indebtedness if our asset coverage, calculated pursuant to the Investment Company Act, is at least equal to 200% immediately after each such issuance. In addition, while any indebtedness and senior securities remain outstanding, we must make provisions to prohibit the distribution to our stockholders or the repurchase of such securities or shares unless we meet the applicable asset coverage ratios at the time of the distribution or repurchase. Specifically, we may be precluded from declaring dividends or repurchasing shares of our common stock unless our asset coverage is at least 200%. We may also borrow amounts up to 5% of the value of our total assets for temporary or emergency purposes without regard to asset coverage. For a discussion of the risks associated with leverage, see "Risk Factors Risks Relating to Our Business Regulations governing our operation as a BDC affect our ability to, and the way in which we, raise additional capital."

#### **GENERAL**

The indenture provides that any debt securities proposed to be sold under this prospectus and the accompanying prospectus supplement ("offered debt securities") and any debt securities issuable upon the exercise of warrants or upon conversion or exchange of other offered securities ("underlying debt securities") may be issued under the indenture in one or more series.

For purposes of this prospectus, any reference to the payment of principal of or premium or interest, if any, on debt securities will include additional amounts if required by the terms of the debt securities.

The indenture does not limit the amount of debt securities that may be issued thereunder from time to time. Debt securities issued under the indenture, when a single trustee is acting for all debt securities issued under the indenture, are called the "indenture securities." The indenture also provides that there may be more than one trustee thereunder, each with respect to one or more different series of indenture securities. See "Resignation of Trustee" below. At a time when two or more trustees are acting under the indenture, each with respect to only certain series, the

#### Table of Contents

means the one or more series of debt securities with respect to which each respective trustee is acting. In the event that there is more than one trustee under the indenture, the powers and trust obligations of each trustee described in this prospectus will extend only to the one or more series of indenture securities for which it is trustee. If two or more trustees are acting under the indenture, then the indenture securities for which each trustee is acting would be treated as if issued under separate indentures.

The indenture does not contain any provisions that give you protection in the event we issue a large amount of debt or we are acquired by another entity.

We refer you to the prospectus supplement for information with respect to any deletions from, modifications of or additions to the Events of Default or our covenants that are described below, including any addition of a covenant or other provision providing event risk or similar protection.

We have the ability to issue indenture securities with terms different from those of indenture securities previously issued and, without the consent of the holders thereof, to reopen a previous issue of a series of indenture securities and issue additional indenture securities of that series unless the reopening was restricted when that series was created.

We expect that we will usually issue debt securities in book entry only form represented by global securities.

#### CONVERSION AND EXCHANGE

If any debt securities are convertible into or exchangeable for other securities, the prospectus supplement will explain the terms and conditions of the conversion or exchange, including the conversion price or exchange ratio (or the calculation method), the conversion or exchange period (or how the period will be determined), if conversion or exchange will be mandatory or at the option of the holder or us, provisions for adjusting the conversion price or the exchange ratio and provisions affecting conversion or exchange in the event of the redemption of the underlying debt securities. These terms may also include provisions under which the number or amount of other securities to be received by the holders of the debt securities upon conversion or exchange would be calculated according to the market price of the other securities as of a time stated in the prospectus supplement.

#### PAYMENT AND PAYING AGENTS

We will pay interest to the person listed in the applicable trustee's records as the owner of the debt security at the close of business on a particular day in advance of each due date for interest, even if that person no longer owns the debt security on the interest due date. That day, usually about two weeks in advance of the interest due date, is called the "record date." Because we will pay all the interest for an interest period to the holders on the record date, holders buying and selling debt securities must work out between themselves the appropriate purchase price. The most common manner is to adjust the sales price of the debt securities to prorate interest fairly between buyer and seller based on their respective ownership periods within the particular interest period. This prorated interest amount is called "accrued interest."

#### **Payments on Global Securities**

We will make payments on a global security in accordance with the applicable policies of the depositary as in effect from time to time. Under those policies, we will make payments directly to the depositary, or its nominee, and not to any indirect holders who own beneficial interests in the global security. An indirect holder's right to those payments will be governed by the rules and practices of the depositary and its participants.

#### Table of Contents

#### **Payments on Certificated Securities**

We will make payments on a certificated debt security as follows. We will pay interest that is due on an interest payment date by check mailed on the interest payment date to the holder at his or her address shown on the trustee's records as of the close of business on the regular record date. We will make all payments of principal and premium, if any, by check at the office of the applicable trustee in New York, NY and/or at other offices that may be specified in the prospectus supplement or in a notice to holders against surrender of the debt security.

Alternatively, if the holder asks us to do so, we will pay any amount that becomes due on the debt security by wire transfer of immediately available funds to an account at a bank in New York City, on the due date. To request payment by wire, the holder must give the applicable trustee or other paying agent appropriate transfer instructions at least 15 business days before the requested wire payment is due. In the case of any interest payment due on an interest payment date, the instructions must be given by the person who is the holder on the relevant regular record date. Any wire instructions, once properly given, will remain in effect unless and until new instructions are given in the manner described above.

#### **Payment When Offices Are Closed**

If any payment is due on a debt security on a day that is not a business day, we will make the payment on the next day that is a business day. Payments made on the next business day in this situation will be treated under the indenture as if they were made on the original due date, except as otherwise indicated in the accompanying prospectus supplement. Such payment will not result in a default under any debt security or the indenture, and no interest will accrue on the payment amount from the original due date to the next day that is a business day.

Book-entry and other indirect holders should consult their banks or brokers for information on how they will receive payments on their debt securities.

#### EVENTS OF DEFAULT

You will have rights if an Event of Default occurs in respect of the debt securities of your series and is not cured, as described later in this subsection.

The term "Event of Default" in respect of the debt securities of your series means any of the following (unless the prospectus supplement relating to such debt securities states otherwise):

We do not pay the principal of, or any premium on, a debt security of the series on its due date, and do not cure this default within 5 days.

We do not pay interest on a debt security of the series when due, and such default is not cured within 30 days.

We do not deposit any sinking fund payment in respect of debt securities of the series on its due date, and do not cure this default within 5 days.

We remain in breach of a covenant in respect of debt securities of the series for 60 days after we receive a written notice of default stating we are in breach. The notice must be sent by either the trustee or holders of at least 25% of the principal amount of debt securities of the series.

We file for bankruptcy or certain other events of bankruptcy, insolvency or reorganization occur and remain undischarged or unstayed for a period of 60 days.

On the last business day of each of twenty-four consecutive calendar months, we have an asset coverage of less than 100%.

#### Table of Contents

Any other Event of Default in respect of debt securities of the series described in the applicable prospectus supplement occurs.

An Event of Default for a particular series of debt securities does not necessarily constitute an Event of Default for any other series of debt securities issued under the same or any other indenture. The trustee may withhold notice to the holders of debt securities of any default, except in the payment of principal, premium or interest, if it considers the withholding of notice to be in the best interests of the holders.

#### Remedies if an Event of Default Occurs

If an Event of Default has occurred and has not been cured, the trustee or the holders of at least 25% in principal amount of the debt securities of the affected series may declare the entire principal amount of all the debt securities of that series to be due and immediately payable. This is called a declaration of acceleration of maturity. In certain circumstances, a declaration of acceleration of maturity may be canceled by the holders of a majority in principal amount of the debt securities of the affected series.

The trustee is not required to take any action under the indenture at the request of any holders unless the holders offer the trustee reasonable protection from expenses and liability (called an "indemnity") (Section 315 of the Trust Indenture Act of 1939). If reasonable indemnity is provided, the holders of a majority in principal amount of the outstanding debt securities of the relevant series may direct the time, method and place of conducting any lawsuit or other formal legal action seeking any remedy available to the trustee. The trustee may refuse to follow those directions in certain circumstances. No delay or omission in exercising any right or remedy will be treated as a waiver of that right, remedy or Event of Default.

Before you are allowed to bypass your trustee and bring your own lawsuit or other formal legal action or take other steps to enforce your rights or protect your interests relating to the debt securities, the following must occur:

You must give your trustee written notice that an Event of Default has occurred and remains uncured.

The holders of at least 25% in principal amount of all outstanding debt securities of the relevant series must make a written request that the trustee take action because of the default and must offer reasonable indemnity to the trustee against the cost and other liabilities of taking that action.

The trustee must not have taken action for 60 days after receipt of the above notice and offer of indemnity.

The holders of a majority in principal amount of the debt securities must not have given the trustee a direction inconsistent with the above notice during that 60 day period.

However, you are entitled at any time to bring a lawsuit for the payment of money due on your debt securities on or after the due date.

Holders of a majority in principal amount of the debt securities of the affected series may waive any past defaults other than:

the payment of principal, any premium or interest; or

in respect of a covenant that cannot be modified or amended without the consent of each holder.

#### Table of Contents

Book-entry and other indirect holders should consult their banks or brokers for information on how to give notice or direction to or make a request of the trustee and how to declare or cancel an acceleration of maturity.

Each year, we will furnish to each trustee a written statement of certain of our officers certifying that to their knowledge we are in compliance with the indenture and the debt securities, or else specifying any default.

#### MERGER OR CONSOLIDATION

Under the terms of the indenture, we are generally permitted to consolidate or merge with another entity. We are also permitted to sell all or substantially all of our assets to another entity. However, unless the prospectus supplement relating to certain debt securities states otherwise, we may not take any of these actions unless all the following conditions are met:

Where we merge out of existence or sell our assets, the resulting entity must agree to be legally responsible for our obligations under the debt securities.

Immediately after giving effect to such transaction, no Default or Event of Default shall have happened and be continuing.

Under the indenture, no merger or sale of assets may be made if as a result any of our property or assets or any property or assets of one of our subsidiaries, if any, would become subject to any mortgage, lien or other encumbrance unless either (a) the mortgage, lien or other encumbrance could be created pursuant to the limitation on liens covenant in the indenture without equally and ratably securing the indenture securities or (b) the indenture securities are secured equally and ratably with or prior to the debt secured by the mortgage, lien or other encumbrance.

We must deliver certain certificates and documents to the trustee.

We must satisfy any other requirements specified in the prospectus supplement relating to a particular series of debt securities.

# MODIFICATION OR WAIVER

There are three types of changes we can make to the indenture and the debt securities issued thereunder.

#### **Changes Requiring Your Approval**

First, there are changes that we cannot make to your debt securities without your specific approval. The following is a list of those types of changes:

change the stated maturity of the principal of or interest on a debt security;

reduce any amounts due on a debt security;

reduce the amount of principal payable upon acceleration of the maturity of a security following a default;

adversely affect any right of repayment at the holder's option;

change the place (except as otherwise described in the prospectus or prospectus supplement) or currency of payment on a debt security;

impair your right to sue for payment;

#### **Table of Contents**

adversely affect any right to convert or exchange a debt security in accordance with its terms;

modify the subordination provisions in the indenture in a manner that is adverse to holders of the debt securities;

reduce the percentage of holders of debt securities whose consent is needed to modify or amend the indenture;

reduce the percentage of holders of debt securities whose consent is needed to waive compliance with certain provisions of the indenture or to waive certain defaults;

modify any other aspect of the provisions of the indenture dealing with supplemental indentures, modification and waiver of past defaults, changes to the quorum or voting requirements or the waiver of certain covenants; and

change any obligation we have to pay additional amounts.

#### **Changes Not Requiring Approval**

The second type of change does not require any vote by the holders of the debt securities. This type is limited to clarifications and certain other changes that would not adversely affect holders of the outstanding debt securities in any material respect. We also do not need any approval to make any change that affects only debt securities to be issued under the indenture after the change takes effect.

#### **Changes Requiring Majority Approval**

Any other change to the indenture and the debt securities would require the following approval:

If the change affects only one series of debt securities, it must be approved by the holders of a majority in principal amount of that series.

If the change affects more than one series of debt securities issued under the same indenture, it must be approved by the holders of a majority in principal amount of all of the series affected by the change, with all affected series voting together as one class for this purpose.

The holders of a majority in principal amount of all of the series of debt securities issued under an indenture, voting together as one class for this purpose, may waive our compliance with some of our covenants in that indenture. However, we cannot obtain a waiver of a payment default or of any of the matters covered by the bullet points included above under " Changes Requiring Your Approval."

### **Further Details Concerning Voting**

When taking a vote, we will use the following rules to decide how much principal to attribute to a debt security:

For original issue discount securities, we will use the principal amount that would be due and payable on the voting date if the maturity of these debt securities were accelerated to that date because of a default.

For debt securities whose principal amount is not known (for example, because it is based on an index), we will use a special rule for that debt security described in the prospectus supplement.

For debt securities denominated in one or more foreign currencies, we will use the U.S. dollar equivalent.

#### **Table of Contents**

Debt securities will not be considered outstanding, and therefore not eligible to vote, if we have deposited or set aside in trust money for their payment or redemption. Debt securities will also not be eligible to vote if they have been fully defeased as described later under "Defeasance Full Defeasance."

We will generally be entitled to set any day as a record date for the purpose of determining the holders of outstanding indenture securities that are entitled to vote or take other action under the indenture. If we set a record date for a vote or other action to be taken by holders of one or more series, that vote or action may be taken only by persons who are holders of outstanding indenture securities of those series on the record date and must be taken within eleven months following the record date.

Book-entry and other indirect holders should consult their banks or brokers for information on how approval may be granted or denied if we seek to change the indenture or the debt securities or request a waiver.

#### **DEFEASANCE**

The following provisions will be applicable to each series of debt securities unless we state in the applicable prospectus supplement that the provisions of covenant defeasance and full defeasance will not be applicable to that series.

#### **Covenant Defeasance**

If certain conditions are satisfied, we can make the deposit described below and be released from some of the restrictive covenants in the indenture under which the particular series was issued. This is called "covenant defeasance." In that event, you would lose the protection of those restrictive covenants but would gain the protection of having money and government securities set aside in trust to repay your debt securities. If applicable, you also would be released from the subordination provisions described under "Indenture Provisions Subordination" below. In order to achieve covenant defeasance, we must do the following:

If the debt securities of the particular series are denominated in U.S. dollars, we must deposit in trust for the benefit of all holders of such debt securities a combination of money and U.S. government or U.S. government agency notes or bonds that will generate enough cash to make interest, principal and any other payments on the debt securities on their various due dates.

We must deliver to the trustee a legal opinion of our counsel confirming that, under current U.S. federal income tax law, we may make the above deposit without causing you to be taxed on the debt securities any differently than if we did not make the deposit and just repaid the debt securities ourselves at maturity.

We must deliver to the trustee a legal opinion of our counsel stating that the above deposit does not require registration by us under the Investment Company Act and a legal opinion and officers' certificate stating that all conditions precedent to covenant defeasance have been complied with.

If we accomplish covenant defeasance, you can still look to us for repayment of the debt securities if there were a shortfall in the trust deposit or the trustee is prevented from making payment. For example, if one of the remaining Events of Default occurred (such as our bankruptcy) and the debt securities became immediately due and payable, there might be a shortfall. Depending on the event causing the default, you may not be able to obtain payment of the shortfall.

#### Table of Contents

#### **Full Defeasance**

If there is a change in U.S. federal tax law, as described below, we can legally release ourselves from all payment and other obligations on the debt securities of a particular series (called "full defeasance") if we put in place the following other arrangements for you to be repaid:

If the debt securities of the particular series are denominated in U.S. dollars, we must deposit in trust for the benefit of all holders of such debt securities a combination of money and U.S. government or U.S. government agency notes or bonds that will generate enough cash to make interest, principal and any other payments on the debt securities on their various due dates.

We must deliver to the trustee a legal opinion confirming that there has been a change in current U.S. federal tax law or an IRS ruling that allows us to make the above deposit without causing you to be taxed on the debt securities any differently than if we did not make the deposit and just repaid the debt securities ourselves at maturity. Under current U.S. federal tax law, the deposit and our legal release from the debt securities would be treated as though we paid you your share of the cash and notes or bonds at the time the cash and notes or bonds were deposited in trust in exchange for your debt securities and you would recognize gain or loss on the debt securities at the time of the deposit.

We must deliver to the trustee a legal opinion of our counsel stating that the above deposit does not require registration by us under the Investment Company Act and a legal opinion and officers' certificate stating that all conditions precedent to defeasance have been complied with.

If we ever did accomplish full defeasance, as described above, you would have to rely solely on the trust deposit for repayment of the debt securities. You could not look to us for repayment in the unlikely event of any shortfall. Conversely, the trust deposit would most likely be protected from claims of our lenders and other creditors if we ever became bankrupt or insolvent. If applicable, you would also be released from the subordination provisions described later under "Indenture Provisions Subordination."

### FORM, EXCHANGE AND TRANSFER OF CERTIFICATED REGISTERED SECURITIES

Holders may exchange their certificated securities, if any, for debt securities of smaller denominations or combined into fewer debt securities of larger denominations, as long as the total principal amount is not changed.

Holders may exchange or transfer their certificated securities, if any, at the office of their trustee. We have appointed the trustee to act as our agent for registering debt securities in the names of holders transferring debt securities. We may appoint another entity to perform these functions or perform them ourselves.

Holders will not be required to pay a service charge to transfer or exchange their certificated securities, if any, but they may be required to pay any tax or other governmental charge associated with the transfer or exchange. The transfer or exchange will be made only if our transfer agent is satisfied with the holder's proof of legal ownership.

If we have designated additional transfer agents for your debt security, they will be named in your prospectus supplement. We may appoint additional transfer agents or cancel the appointment of any particular transfer agent. We may also approve a change in the office through which any transfer agent acts.

If any certificated securities of a particular series are redeemable and we redeem less than all the debt securities of that series, we may block the transfer or exchange of those debt securities during

#### **Table of Contents**

the period beginning 15 days before the day we mail the notice of redemption and ending on the day of that mailing, in order to freeze the list of holders to prepare the mailing. We may also refuse to register transfers or exchanges of any certificated securities selected for redemption, except that we will continue to permit transfers and exchanges of the unredeemed portion of any debt security that will be partially redeemed.

#### RESIGNATION OF TRUSTEE

Each trustee may resign or be removed with respect to one or more series of indenture securities provided that a successor trustee is appointed to act with respect to these series. In the event that two or more persons are acting as trustee with respect to different series of indenture securities under the indenture, each of the trustees will be a trustee of a trust separate and apart from the trust administered by any other trustee.

#### INDENTURE PROVISIONS SUBORDINATION

Upon any distribution of our assets upon our dissolution, winding up, liquidation or reorganization, the payment of the principal of (and premium, if any) and interest, if any, on any indenture securities denominated as subordinated debt securities is to be subordinated to the extent provided in the indenture in right of payment to the prior payment in full of all Senior Indebtedness (as defined below), but our obligation to you to make payment of the principal of (and premium, if any) and interest, if any, on such subordinated debt securities will not otherwise be affected. In addition, no payment on account of principal (or premium, if any), sinking fund or interest, if any, may be made on such subordinated debt securities at any time unless full payment of all amounts due in respect of the principal (and premium, if any), sinking fund and interest on Senior Indebtedness has been made or duly provided for in money or money's worth.

In the event that, notwithstanding the foregoing, any payment by us is received by the trustee in respect of subordinated debt securities or by the holders of any of such subordinated debt securities before all Senior Indebtedness is paid in full, the payment or distribution must be paid over to the holders of the Senior Indebtedness or on their behalf for application to the payment of all the Senior Indebtedness remaining unpaid until all the Senior Indebtedness has been paid in full, after giving effect to any concurrent payment or distribution to the holders of the Senior Indebtedness. Subject to the payment in full of all Senior Indebtedness upon this distribution by us, the holders of such subordinated debt securities will be subrogated to the rights of the holders of the Senior Indebtedness to the extent of payments made to the holders of the Senior Indebtedness out of the distributive share of such subordinated debt securities.

By reason of this subordination, in the event of a distribution of our assets upon our insolvency, certain of our senior creditors may recover more, ratably, than holders of any subordinated debt securities. The indenture provides that these subordination provisions will not apply to money and securities held in trust under the defeasance provisions of the indenture.

"Senior Indebtedness" is defined in the indenture as the principal of (and premium, if any) and unpaid interest on:

our indebtedness (including indebtedness of others guaranteed by us), whenever created, incurred, assumed or guaranteed, for money borrowed (other than indenture securities issued under the indenture and denominated as subordinated debt securities), unless in the instrument creating or evidencing the same or under which the same is outstanding it is provided that this indebtedness is not senior or prior in right of payment to the subordinated debt securities, and

renewals, extensions, modifications and refinancings of any of this indebtedness.

#### **Table of Contents**

If this prospectus is being delivered in connection with the offering of a series of indenture securities denominated as subordinated debt securities, the accompanying prospectus supplement will set forth the approximate amount of our Senior Indebtedness outstanding as of a recent date.

#### THE TRUSTEE UNDER THE INDENTURE

U.S. Bank National Association will serve as the trustee under the indenture.

#### CERTAIN CONSIDERATIONS RELATING TO FOREIGN CURRENCIES

Debt securities denominated or payable in foreign currencies may entail significant risks. These risks include the possibility of significant fluctuations in the foreign currency markets, the imposition or modification of foreign exchange controls and potential illiquidity in the secondary market. These risks will vary depending upon the currency or currencies involved and will be more fully described in the applicable prospectus supplement.

#### **BOOK-ENTRY DEBT SECURITIES**

The Depository Trust Company ("DTC"), New York, NY, will act as securities depository for the debt securities. The debt securities will be issued as fully- registered securities registered in the name of Cede & Co. (DTC's partnership nominee) or such other name as may be requested by an authorized representative of DTC. One fully-registered certificate will be issued for the debt securities, in the aggregate principal amount of such issue, and will be deposited with DTC. If, however, the aggregate principal amount of any issue exceeds \$500 million, one certificate will be issued with respect to each \$500 million of principal amount, and an additional certificate will be issued with respect to any remaining principal amount of such issue.

DTC, the world's largest securities depository, is a limited-purpose trust company organized under the New York Banking Law, a "banking organization" within the meaning of the New York Banking Law, a member of the Federal Reserve System, a "clearing corporation" within the meaning of the New York Uniform Commercial Code, and a "clearing agency" registered pursuant to the provisions of Section 17A of the Exchange Act. DTC holds and provides asset servicing for over 3.5 million issues of U.S. and non-U.S. equity, corporate and municipal debt issues, and money market instruments from over 100 countries that DTC's participants ("Direct Participants") deposit with DTC. DTC also facilitates the post-trade settlement among Direct Participants of sales and other securities transactions in deposited securities through electronic computerized book-entry transfers and pledges between Direct Participants' accounts. This eliminates the need for physical movement of securities certificates. Direct Participants include both U.S. and non-U.S. securities brokers and dealers, banks, trust companies, clearing corporations, and certain other organizations. DTC is a wholly owned subsidiary of The Depository Trust & Clearing Corporation ("DTCC").

DTCC is the holding company for DTC, National Securities Clearing Corporation and Fixed Income Clearing Corporation, all of which are registered clearing agencies. DTCC is owned by the users of its regulated subsidiaries. Access to the DTC system is also available to others such as both U.S. and non-U.S. securities brokers and dealers, banks, trust companies and clearing corporations that clear through or maintain a custodial relationship with a Direct Participant, either directly or indirectly ("Indirect Participants"). DTC has a Standard & Poor's rating of AA+. The DTC Rules applicable to its Participants are on file with the SEC. More information about DTC can be found at <a href="https://www.dtcc.com">www.dtcc.com</a>.

Purchases of debt securities under the DTC system must be made by or through Direct Participants, which will receive a credit for the debt securities on DTC's records. The ownership interest of each actual purchaser of each security ("Beneficial Owner") is in turn to be recorded on the Direct and Indirect Participants' records. Beneficial Owners will not receive written confirmation from DTC of their purchase. Beneficial Owners are, however, expected to receive written confirmations

#### **Table of Contents**

providing details of the transaction, as well as periodic statements of their holdings, from the Direct or Indirect Participant through which the Beneficial Owner entered into the transaction. Transfers of ownership interests in the debt securities are to be accomplished by entries made on the books of Direct and Indirect Participants acting on behalf of Beneficial Owners. Beneficial Owners will not receive certificates representing their ownership interests in debt securities, except in the event that use of the book-entry system for the debt securities is discontinued.

To facilitate subsequent transfers, all debt securities deposited by Direct Participants with DTC are registered in the name of DTC's partnership nominee, Cede & Co., or such other name as may be requested by an authorized representative of DTC. The deposit of debt securities with DTC and their registration in the name of Cede & Co. or such other DTC nominee do not effect any change in beneficial ownership. DTC has no knowledge of the actual Beneficial Owners of the debt securities; DTC's records reflect only the identity of the Direct Participants to whose accounts such debt securities are credited, which may or may not be the Beneficial Owners. The Direct and Indirect Participants will remain responsible for keeping account of their holdings on behalf of their customers.

Conveyance of notices and other communications by DTC to Direct Participants, by Direct Participants to Indirect Participants, and by Direct Participants and Indirect Participants to Beneficial Owners will be governed by arrangements among them, subject to any statutory or regulatory requirements as may be in effect from time to time.

Redemption notices shall be sent to DTC. If less than all of the debt securities within an issue are being redeemed, DTC's practice is to determine by lot the amount of the interest of each Direct Participant in such issue to be redeemed.

Neither DTC nor Cede & Co. (nor any other DTC nominee) will consent or vote with respect to the debt securities unless authorized by a Direct Participant in accordance with DTC's Procedures. Under its usual procedures, DTC mails an Omnibus Proxy to us as soon as possible after the record date. The Omnibus Proxy assigns Cede & Co.'s consenting or voting rights to those Direct Participants to whose accounts the debt securities are credited on the record date (identified in a listing attached to the Omnibus Proxy).

Redemption proceeds, distributions, and dividend payments on the debt securities will be made to Cede & Co., or such other nominee as may be requested by an authorized representative of DTC. DTC's practice is to credit Direct Participants' accounts upon DTC's receipt of funds and corresponding detail information from us or the trustee on the payment date in accordance with their respective holdings shown on DTC's records. Payments by Participants to Beneficial Owners will be governed by standing instructions and customary practices, as is the case with securities held for the accounts of customers in bearer form or registered in "street name," and will be the responsibility of such Participant and not of DTC or its nominee, the trustee, or us, subject to any statutory or regulatory requirements as may be in effect from time to time. Payment of redemption proceeds, distributions, and dividend payments to Cede & Co. (or such other nominee as may be requested by an authorized representative of DTC) is the responsibility of us or the trustee, but disbursement of such payments to Direct Participants will be the responsibility of DTC, and disbursement of such payments to the Beneficial Owners will be the responsibility of Direct and Indirect Participants.

DTC may discontinue providing its services as depository with respect to the debt securities at any time by giving reasonable notice to us or the trustee. Under such circumstances, in the event that a successor depository is not obtained, certificates are required to be printed and delivered. We may decide to discontinue use of the system of book-entry-only transfers through DTC (or a successor securities depository). In that event, certificates will be printed and delivered to DTC.

The information in this section concerning DTC and DTC's book-entry system has been obtained from sources that we believe to be reliable, but we take no responsibility for the accuracy thereof.

#### **Table of Contents**

#### **DESCRIPTION OF OUR UNITS**

The following is a general description of the terms of the units we may issue from time to time. Particular terms of any units we offer will be described in the prospectus supplement relating to such units. For a complete description of the terms of particular units, you should read both this prospectus and the prospectus supplement relating to those particular units.

We may issue units comprised of one or more of the other securities described in this prospectus in any combination. Each unit may also include debt obligations of third parties, such as U.S. Treasury securities. Each unit will be issued so that the holder of the unit is also the holder of each security included in the unit. Thus, the holder of a unit will have the rights and obligations of a holder of each included security.

A prospectus supplement will describe the particular terms of any series of units we may issue, including the following:

the designation and terms of the units and of the securities comprising the units, including whether and under what circumstances the securities comprising the units may be held or transferred separately;

a description of the terms of any unit agreement governing the units;

a description of the provisions for the payment, settlement, transfer or exchange of the units; and

whether the units will be issued in fully registered or global form.

We will not offer any units under this prospectus or an accompanying prospectus supplement without first filing a new post-effective amendment to the registration statement.

#### Table of Contents

#### SALES OF COMMON STOCK BELOW NET ASSET VALUE

Pursuant to approval granted at a special meeting of stockholders held on May 12, 2016, we currently are permitted to sell or otherwise issue shares of our common stock at a price below net asset value, subject to certain limitations and determinations that must be made by our board of directors. Such stockholder approval expires on May 12, 2017.

In order to sell shares of common stock pursuant to this authorization, no further authorization from our stockholders has to be solicited, but a majority of our directors who have no financial interest in the sale and a majority of our independent directors must (a) find that the sale is in our best interests and in the best interests of our stockholders and (b) in consultation with any underwriter or underwriters of the offering, make a good faith determination as of a time either immediately prior to the first solicitation by us or on our behalf of firm commitments to purchase such shares of common stock, or immediately prior to the issuance of such common stock, that the price at which such shares of common stock are to be sold is not less than a price that closely approximates the market value of those shares of common stock, less any distributing commission or discount.

In making a determination that an offering of common stock below its net asset value per share is in our and our stockholders' best interests, our board of directors will consider a variety of factors including:

the effect that an offering below net asset value per share would have on our stockholders, including the potential dilution to the net asset value per share of our common stock our stockholders would experience as a result of the offering;

the amount per share by which the offering price per share and the net proceeds per share are less than our most recently determined net asset value per share;

the relationship of recent market prices of par common stock to net asset value per share and the potential impact of the offering on the market price per share of our common stock;

whether the estimated offering price would closely approximate the market value of shares of our common stock;

the potential market impact of being able to raise capital during the current financial market difficulties;

the nature of any new investors anticipated to acquire shares of our common stock in the offering;

the anticipated rate of return on and quality, type and availability of investments; and

the leverage available to us.

Our board of directors will also consider the fact that sales of shares of common stock at a discount will benefit our investment adviser as our investment adviser will earn additional investment management fees on the proceeds of such offerings, as it would from the offering of any other of our securities or from the offering of common stock at premium to net asset value per share.

We will not sell shares of our common stock pursuant to stockholder approval (or any rights, warrants or units to purchase shares of our common stock) under this prospectus or an accompanying prospectus supplement without first filing a new post-effective amendment to the registration statement if the cumulative dilution to our net asset value per share from offerings under the registration statement, as amended by such post-effective amendment, exceeds 15%. This would be measured separately for each offering pursuant to the registration statement, as amended by this post-effective amendment, by calculating the percentage dilution or accretion to aggregate net asset value from that

#### **Table of Contents**

offering and then summing the percentage from each offering. For example, if our most recently determined net asset value per share at the time of the first offering is \$15.00 and we have 30 million shares of common stock outstanding, the sale of 6 million shares of common stock at net proceeds to us of \$7.50 per share (a 50% discount) would produce dilution of 8.33%. If we subsequently determined that our net asset value per share increased to \$15.75 on the then 36 million shares of common stock outstanding and then made an additional offering, we could, for example, sell approximately an additional 7.2 million shares of common stock at net proceeds to us of \$9.45 per share, which would produce dilution of 6.67%, before we would reach the aggregate 15% limit.

Sales by us of our common stock at a discount from net asset value per share pose potential risks for our existing stockholders whether or not they participate in the offering, as well as for new investors who participate in the offering. Any sale of common stock at a price below net asset value per share would result in an immediate dilution to existing common stockholders who do not participate in such sale on at least a pro rata basis. See "Risk Factors Risks Relating to Offerings Pursuant to this Prospectus The net asset value per share of our common stock may be diluted if we sell shares of our common stock in one or more offerings at prices below the then current net asset value per share of our common stock or securities to subscribe for or convertible into shares of our common stock."

The following three headings and accompanying tables explain and provide hypothetical examples on the impact of an offering of our common stock at a price less than net asset value per share on three different types of investors:

existing stockholders who do not purchase any shares in the offering;

existing stockholders who purchase a relatively small amount of shares in the offering or a relatively large amount of shares in the offering; and

new investors who become stockholders by purchasing shares in the offering.

#### Impact on Existing Stockholders Who Do Not Participate in the Offering

Our existing stockholders who do not participate in an offering below net asset value per share or who do not buy additional shares in the secondary market at the same or lower price as we obtain in the offering (after expenses and commissions) face the greatest potential risks. These stockholders will experience an immediate dilution in the net asset value of the shares of common stock they hold and their net asset value per share. These stockholders will also experience a disproportionately greater decrease in their participation in our earnings and assets and their voting power than the increase we will experience in our assets, potential earning power and voting interests due to such offering. These stockholders may also experience a decline in the market price of their shares, which often reflects to some degree announced or potential increases and decreases in net asset value per share. This decrease could be more pronounced as the size of the offering and level of discounts increases. Further, if current stockholders do not purchase any shares to maintain their percentage interest, regardless of whether such offering is above or below the then current net asset value, their voting power will be diluted.

The following chart illustrates the level of net asset value dilution that would be experienced by a nonparticipating stockholder in three different hypothetical offerings of different sizes and levels of discount from net asset value per share. It is not possible to predict the level of market price decline that may occur.

#### Table of Contents

The examples assume that the issuer has 30 million shares outstanding, \$600 million in total assets and \$150 million in total liabilities. The current net asset value and net asset value per share are thus \$450 million and \$15.00. The chart illustrates the dilutive effect on Stockholder A of (a) an offering of 1.5 million shares of common stock (5% of the outstanding shares) at \$14.25 per share after offering expenses and commissions (a 5% discount from net asset value), (b) an offering of 3 million shares of common stock (10% of the outstanding shares) at \$13.50 per share after offering expenses and commissions (a 10% discount from net asset value), (c) an offering of 6 million shares of common stock (20% of the outstanding shares) at \$12.00 per share after offering expenses and commissions (a 20% discount from net asset value) and (d) an offering of 7.5 million shares of common stock (25% of the outstanding shares) at \$11.25 per share after offering expenses and commissions (a 25% discount from net asset value). The prospectus supplement pursuant to which any discounted offering is made will include a chart based on the actual number of shares of common stock in such offering and the actual discount to the most recently determined net asset value. It is not possible to predict the level of market price decline that may occur.

				Example 1			Example	2	Example 3				Example 4			
				5% Offering at			% Offeri			20% Offeri		25% Offering at				
				5% Disco		10% Discount				20% Disco		25% Discount				
		rior to Sale	]	Following	%	Foll	lowing	%		Following	%	F	ollowing	%		
	Be	elow NAV		Sale	Change	S	Sale	Change		Sale	Change		Sale	Change		
Offering Price																
Price per Share to Public			\$	15.00	\$		14.21		\$	12.63		\$	11.84			
Net Proceeds per Share to Issuer			\$	14.25	\$	6	13.50		\$	12.00		\$	11.25			
Decrease to Net Asset Value																
Total Shares Outstanding		30,000,000		31,500,000	5.00%		,000,000	10.00%		36,000,000	20.00%		37,500,000	25.00%		
Net Asset Value per Share	\$	15.00	\$	14.96	(0.24)% \$	3	14.86	(0.91)%	6 <b>\$</b>	14.50	(3.33)%	\$	14.25	(5.00)%		
Dilution to Nonparticipating																
Stockholder																
Shares Held by Stockholder A		30,000		30,000	0.00%		30,000	0.00%		30,000	0.00%		30,000	0.00%		
Percentage Held by Stockholder A		0.109	6	0.10%	(4.76)%		0.09%	6 (9.09)%	o o	0.08%	(16.67)%		0.08%	(20.00)%		
Total Net Asset Value Held by																
Stockholder A	\$	450,000	\$	448,929	(0.24)% \$	6	445,909	(0.91)%	6 \$	435,000	(3.33)%	\$	427,500	(5.00)%		
Total Investment by Stockholder A																
(Assumed to Be \$15.00 per Share)	\$	450,000	\$	450,000	\$	6	450,000		\$	450,000		\$	450,000			
Total Dilution to Stockholder A																
(Total Net Asset Value Less Total																
Investment)			\$	(1,071)	\$	3	(4,091)		\$	(15,000)		\$	(22,500)			
Investment per Share Held by																
Stockholder A (Assumed to be																
\$15.00 per Share on Shares Held																
Prior to Sale)	\$	15.00	\$	15.00	0.00% \$	6	15.00	0.00%	\$	15.00	0.00%	\$	15.00	0.00%		
Net Asset Value per Share Held by																
Stockholder A			\$	14.96	\$	6	14.86		\$	14.50		\$	14.50			
Dilution per Share Held by																
Stockholder A (Net Asset Value																
per Share Less Investment per																
Share)			\$	(0.04)	\$	6	(0.14)		\$	(0.50)		\$	(0.75)			
Percentage Dilution to																
Stockholder A (Dilution per Share																
Divided by Investment per Share)					(0.24)%			(0.91)%	6		(3.33)%			(5.00)%		
Impact on Existing Stockhold	ers	Who Do P	art	ticipate in t	he Offering	g										

Our existing stockholders who participate in an offering below net asset value per share or who buy additional shares in the secondary market at the same or lower price as we obtain in the offering (after expenses and commissions) will experience the same types of net asset value dilution as the nonparticipating stockholders, although at a lower level, to the extent they purchase less than the same percentage of the discounted offering as their interest in shares of our common stock immediately prior to the offering. The level of net asset value dilution will decrease as the number of shares such

#### **Table of Contents**

stockholders purchase increases. Existing stockholders who buy more than such percentage will experience net asset value dilution but will, in contrast to existing stockholders who purchase less than their proportionate share of the offering, experience accretion in net asset value per share over their investment per share and will also experience a disproportionately greater increase in their participation in our earnings and assets and their voting power than our increase in assets, potential earning power and voting interests due to such offering. The level of accretion will increase as the excess number of shares such stockholder purchases increases. Even a stockholder who over-participates will, however, be subject to the risk that we may make additional discounted offerings in which such stockholder does not participate, in which case such a stockholder will experience net asset value dilution as described above in such subsequent offerings. These stockholders may also experience a decline in the market price of their shares, which often reflects to some degree announced or potential increases and decreases in net asset value per share. This decrease could be more pronounced as the size of the offering and level of discounts increases.

The following chart illustrates the level of dilution and accretion in the hypothetical 20% discount offering from the prior chart (Example 3) for a stockholder that acquires shares equal to (a) 50% of its proportionate share of the offering (i.e., 3,000 shares, which is 0.05% of an offering of 6 million shares) rather than its 0.10% proportionate share and (b) 150% of such percentage (i.e., 9,000 shares, which is 0.15% of an offering of 6 million shares rather than its 0.10% proportionate share). The prospectus supplement pursuant to which any discounted offering is made will include a chart for these examples based on the actual number of shares in such offering and the actual discount from the most recently determined net asset value per share. It is not possible to predict the level of market price decline that may occur.

				50% Particip	pation	150% Partici	pation	
	Prior to Sale			Following	%	Following	%	
	В	elow NAV		Sale	Change	Sale	Change	
Offering Price								
Price per Share to Public			\$	12.63		\$ 12.63		
Net Proceeds per Share to Issuer			\$	12.00	:	\$ 12.00		
Decrease/Increase to Net Asset Value								
Total Shares Outstanding		30,000,000		36,000,000	20%	36,000,000	20%	
Net Asset Value per Share	\$	15.00	\$	14.50	(3.33)%	\$ 14.50	(3.33)%	
Dilution/Accretion to Participating Stockholder Shares Held by								
Stockholder A		30,000		33,000	10%	39,000	30%	
Percentage Held by Stockholder A		0.10%	,	0.09%	(8.33)%	0.11%	8.33%	
Total Net Asset Value Held by Stockholder A	\$	450,000	\$	478,500	6.33%	\$ 565,500	25.67%	
Total Investment by Stockholder A (Assumed to be \$15.00 per Share on								
Shares Held Prior to Sale)			\$	487,895	:	563,684		
Total Dilution/Accretion to Stockholder A (Total Net Asset Value Less								
Total Investment)			\$	(9,395)	:	1,816		
Investment per Share Held by Stockholder A (Assumed to Be \$15.00 on								
Shares Held Prior to Sale)	\$	15.00	\$	14.78	(1.44)%	14.45	(3.64)%	
Net Asset Value per Share Held by Stockholder A			\$	14.50	:	\$ 14.50		
Dilution/Accretion per Share Held by Stockholder A (Net Asset Value per								
Share Less Investment per Share)			\$	(0.28)	:	0.05	0.40%	
Percentage Dilution/Accretion to Stockholder A (Dilution per Share Divided								
by Investment per Share)					(1.96)%		0.32%	

#### **Impact on New Investors**

Investors who are not currently stockholders and who participate in an offering of shares of our common stock below net asset value, but whose investment per share is greater than the resulting net asset value per share due to selling compensation and expenses paid by the Company, will experience an immediate decrease, although small, in the net asset value of their shares and their net asset value per share compared to the price they pay for their shares. Investors who are not currently

#### **Table of Contents**

stockholders and who participate in an offering of shares of our common stock below net asset value per share and whose investment per share is also less than the resulting net asset value per share due to selling compensation and expenses paid by the Company being significantly less than the discount per share, will experience an immediate increase in the net asset value of their shares and their net asset value per share compared to the price they pay for their shares. These investors will experience a disproportionately greater participation in our earnings and assets and their voting power than our increase in assets, potential earning power and voting interests due to such offering. These investors will, however, be subject to the risk that we may make additional discounted offerings in which such new stockholder does not participate, in which case such new stockholder will experience dilution as described above in such subsequent offerings. These investors may also experience a decline in the market price of their shares, which often reflects to some degree announced or potential increases and decreases in net asset value per share. This decrease could be more pronounced as the size of the offering and level of discounts increases.

The following chart illustrates the level of dilution or accretion for new investors that would be experienced by a new investor in the same hypothetical 5%, 10%, 20% and 25% discounted offerings as described in the first chart above. The illustration is for a new investor who purchases the same percentage (0.10%) of the shares in the offering as Stockholder A in the prior examples held immediately prior to the offering. The prospectus supplement pursuant to which any discounted offering is made will include a chart for these examples based on the actual number of shares in such offering and the actual discount from the most recently determined net asset value per share. It is not possible to predict the level of market price decline that may occur.

				Example 1 5% Offering at 5% Discount			Example 10% Offeri 10% Disco	ng at ount		Example 3 20% Offering at 20% Discount			Example 4 25% Offering at 25% Discount		
		or to Sale low NAV		Following Sale	% Change	]	Following Sale	% Change		Following Sale	% Change	I	Following Sale	% Change	
Offering Price															
Price per Share to Public			\$	15.00		\$	14.21		\$	12.63		\$	11.84		
Net Proceeds per Share to Issuer			\$	14.25		\$	13.50		\$	12.00		\$	11.25		
Decrease/Increase to Net Asset															
Value															
Total Shares Outstanding	3	80,000,000		31,500,000	5%		33,000,000	10	%	36,000,000	20%		37,500,000	25.00%	
Net Asset Value per Share	\$	15.00	\$	14.96	(0.24)%	\$	14.86	(0.91	)%\$	14.50	(3.33)%	\$	14.25	(5.00)%	
Dilution/Accretion to New															
Investor A															
Shares Held by Investor A		0		1,500			3,000			6,000			7,500		
Percentage Held by Investor A		0.009	o	0.00%	ı		0.01%	, b		0.02%	o		0.02%		
Total Net Asset Value Held by															
Investor A	\$	0	\$	22,446		\$	44,591		\$	87,000		\$	106,875		
Total Investment by Investor A (At															
Price to Public)			\$	22,500		\$	42,632		\$	75,789		\$	88,816		
Total Dilution/Accretion to															
Investor A (Total Net Asset Value			_			_			_			_			
Less Total Investment)			\$	(54)		\$	1,959		\$	11,211		\$	18,059		
Investment per Share Held by				45.00		φ.				10.00		Φ.	44.04		
Investor A	\$	0	\$	15.00		\$	14.21		\$	12.63		\$	11.84		
Net Asset Value per Share Held by			ф	1406		ф	1406		ф	14.50		ф	1.4.25		
Investor A			\$	14.96		\$	14.86		\$	14.50		\$	14.25		
Dilution/Accretion per Share Held															
by Investor A (Net Asset Value per			ф	(0.04)		φ	0.65		\$	1.87		\$	2.41		
Share Less Investment per Share)			\$	(0.04)		\$	0.03		Э	1.87		Э	2.41		
Percentage Dilution/Accretion to															
Investor A (Dilution per Share Divided by Investment per Share)					(0.24)%			4.60	0%		14.79%			20.33%	
Divided by investment per Snare)					(0.24)%	6		4.00	7/0		14./9%			20.55%	

#### **Table of Contents**

# ISSUANCE OF WARRANTS OR SECURITIES TO SUBSCRIBE FOR OR CONVERTIBLE INTO SHARES OF OUR COMMON STOCK

At our 2008 annual stockholders meeting, our stockholders approved our ability to sell or otherwise issue warrants or securities to subscribe for or convertible into shares of our common stock, not exceeding 25% of our then outstanding common stock, at an exercise or conversion price that, at the date of issuance, will not be less than the greater of the market value per share of our common stock and the net asset value per share of our common stock. The authorization granted to sell or authorize issue warrants or securities to subscribe for or convertible into shares of our common stock has no expiration. Any exercise of warrants or securities to subscribe for or convertible into shares of our common stock at an exercise or conversion price that is below net asset value at the time of such exercise or conversion would result in an immediate dilution to existing common stockholders. This dilution would include reduction in net asset value as a result of the proportionately greater decrease in the stockholders' interest in our earnings and assets and their voting interest than the increase in our assets resulting from such offering.

As a result of obtaining this authorization, in order to sell or otherwise issue such securities, (a) the exercise, conversion or subscription rights in such securities must expire by their terms within 10 years, (b) with respect to any warrants, options or rights to subscribe or convert to our common stock that are issued along with other securities, such warrants, options or rights must not be separately transferable, (c) the exercise or conversion price of such securities must not be less than the greater of the market value per share of our common stock and the net asset value per share of our common stock at the date of issuance of such securities, (d) the issuance of such securities must be approved by a majority of the board of directors who have no financial interest in the transaction and a majority of the independent directors on the basis that such issuance is in the best interests of the Company and its stockholders and (e) the number of shares of our common stock that would result from the exercise or conversion of such securities and all other securities convertible, exercisable or exchangeable into shares of our common stock outstanding at the time of issuance of such securities must not exceed 25% of our outstanding common stock at such time.

We could also sell shares of common stock below net asset value per share in certain other circumstances, including through subscription rights issued in rights offerings. See "Description of Our Subscription Rights" and "Risk Factors Risks Relating to Offerings Pursuant to this Prospectus Your interest in us may be diluted if you do not fully exercise your subscription rights in any rights offering. In addition, if the subscription price is less than our net asset value per share, then you will experience an immediate dilution of the aggregate net asset value of your shares."

#### **Table of Contents**

#### REGULATION

We have elected to be regulated as a BDC under the Investment Company Act and have elected to be treated as a RIC under the Code. As with other companies regulated by the Investment Company Act, a BDC must adhere to certain substantive regulatory requirements. The Investment Company Act contains prohibitions and restrictions relating to certain transactions between BDCs and certain affiliates (including any investment advisers or sub-advisers), principal underwriters and certain affiliates of those affiliates or underwriters. Among other things, we generally cannot invest in any portfolio company in which a fund managed by Ares or any of its downstream affiliates (other than us and our downstream affiliates) currently has an investment (although we may co-invest with funds managed by Ares or any of its downstream affiliates, subject to compliance with existing regulatory guidance, applicable regulations and our allocation procedures). Certain types of co- investment transactions would only be permitted pursuant to an exemptive order from the SEC, for which we have applied. Any such order will be subject to certain terms and conditions. Further, there is no assurance that the application for exemptive relief will be granted by the SEC.

The Investment Company Act contains certain restrictions on certain types of investments we may make. Specifically, we may only invest up to 30% of our portfolio in entities that are not considered "eligible portfolio companies" (as defined in the Investment Company Act), including companies located outside of the United States, entities that are operating pursuant to certain exceptions under the Investment Company Act, and publicly traded entities whose public equity market capitalization exceeds the levels provided for under the Investment Company Act.

The Investment Company Act also requires that a majority of our directors be persons other than "interested persons," as that term is defined in Section 2(a)(19) of the Investment Company Act, referred to herein as "independent directors." In addition, the Investment Company Act provides that we may not change the nature of our business so as to cease to be, or to withdraw our election as, a BDC unless that change is approved by holders of at least a majority of our outstanding voting securities. Under the Investment Company Act, the vote of holders of at least a "majority of outstanding voting securities" means the vote of the holders of the lesser of: (a) 67% or more of the outstanding shares of our common stock present at a meeting or represented by proxy if holders of more than 50% of the shares of our common stock are present or represented by proxy or (b) more than 50% of the outstanding shares of our common stock.

We may invest up to 100% of our assets in securities acquired directly from issuers in privately negotiated transactions. With respect to such securities, we may, for the purpose of public resale, be deemed an "underwriter" as that term is defined in the Securities Act. Our intention is to not write (sell) or buy put or call options to manage risks associated with the publicly traded securities of our portfolio companies. We may enter into hedging transactions to manage the risks associated with interest rate and currency fluctuations. We may purchase or otherwise receive warrants or options to purchase the common stock of our portfolio companies in connection with acquisition financings or other investments. In connection with such an acquisition, we may acquire rights to require the issuers of acquired securities or their affiliates to repurchase them under certain circumstances. We also do not intend to acquire securities issued by any investment company that exceed the limits imposed by the Investment Company Act. Under these limits, we generally cannot acquire more than 3% of the voting stock of any investment company (as defined in the Investment Company Act), invest more than 5% of the value of our total assets in the securities of one investment company or invest more than 10% of the value of our total assets in the securities of investment companies in the aggregate. With regard to that portion of our portfolio invested in securities issued by investment companies, it should be noted that such investments might subject our stockholders to additional expenses.

#### **Table of Contents**

#### **SBA REGULATION**

In April 2015, our wholly owned subsidiary, AVF LP, received a license from the SBA to operate as a SBIC under the provisions of Section 301(c) of the Small Business Investment Act. The SBA places certain limitations on the financing of investments by SBICs in portfolio companies, including regulating the types of financings, restricting investments to only include small businesses with certain characteristics or in certain industries, and requiring capitalization thresholds that may limit distributions to the Company. AVF LP will invest in small businesses, as such term is defined in the SBA regulations, in accordance with SBA regulations and expects that such investments will primarily be in early-stage and/or venture capital-backed companies.

The license from the SBA allows AVF LP to obtain leverage by issuing SBA-guaranteed debentures, subject to the issuance of a capital commitment by the SBA and other customary procedures. SBA-guaranteed debentures carry long-term fixed rates that are generally lower than rates on comparable bank and other debt. Leverage through SBA-guaranteed debentures is subject to required capitalization thresholds. Current SBA regulations limit the amount that any SBIC may borrow to \$150 million. Debentures guaranteed by the SBA have a maturity of ten years, require semi-annual payments of interest and do not require any principal payments prior to maturity. AVF LP is subject to regulation and oversight by the SBA, including requirements with respect to reporting financial information, such as the extent of capital impairment if applicable, on a regular basis and annual examinations conducted by the SBA. The SBA, as a creditor, will have a superior claim to AVF LP's assets over the Company's stockholders in the event AVF LP is liquidated or the SBA exercises its remedies under the SBA-guaranteed debentures issued by AVF LP upon an event of default.

SBICs are designed to stimulate the flow of private investor capital to eligible small businesses as defined by the SBA. Under SBA regulations, SBICs may make loans to eligible small businesses, invest in the equity securities of such businesses and provide them with consulting and advisory services. Under present SBA regulations, eligible small businesses generally include businesses that (together with their affiliates) have a tangible net worth not exceeding \$19.5 million for the most recent fiscal year and have average annual net income after U.S. federal income taxes not exceeding \$6.5 million (average net income to be computed without benefit of any carryover loss) for the two most recent fiscal years. In addition, an SBIC must invest 25% of its investment capital in "smaller enterprises," as defined by the SBA. The definition of a smaller enterprise generally includes businesses that have a tangible net worth not exceeding \$6.0 million for the most recent fiscal year and have average annual net income after U.S. federal income taxes not exceeding \$2.0 million (average net income to be computed without benefit of any net carryover loss) for the two most recent fiscal years. SBA regulations also provide alternative size standard criteria to determine eligibility for designation as an eligible small business or smaller enterprise, which criteria depend on the primary industry in which the business is engaged and is based on such factors as the number of employees and gross revenue. However, once an SBIC has invested in an eligible small business, it may continue to make follow on investments in the company, regardless of the size of the company at the time of the follow on investment.

The SBA prohibits an SBIC from providing funds to small businesses with certain characteristics, such as businesses with the majority of their employees located outside the U.S., or from investing in project finance, real estate, farmland, financial intermediaries or "passive" (i.e., non-operating) businesses. Without prior SBA approval, an SBIC may not invest an amount equal to more than approximately 30% of the SBIC's regulatory capital in any one company and its affiliates.

The SBA places certain limitations on the financing terms of investments by SBICs in portfolio companies (such as limiting the permissible interest rate on debt securities held by an SBIC in a portfolio company). An SBIC may exercise control over a small business for a period of up to seven

#### **Table of Contents**

years from the date on which the SBIC initially acquires its control position. This control period may be extended for an additional period of time with the SBA's prior written approval.

The SBA restricts the ability of an SBIC to lend money to any of its officers, directors and employees or to invest in associates thereof. The SBA also prohibits, without prior SBA approval, a "change of control" of an SBIC or transfers that would result in any person (or a group of persons acting in concert) owning 10% or more of a class of capital stock of a licensed SBIC. A "change of control" is any event which would result in the transfer of the power, direct or indirect, to direct the management and policies of an SBIC, whether through ownership, contractual arrangements or otherwise.

The SBA regulations require, among other things, an annual periodic examination of a licensed SBIC by an SBA examiner to determine the SBIC's compliance with the relevant SBA regulations, and the performance of a financial audit by an independent auditor.

#### **QUALIFYING ASSETS**

A BDC must have been organized and have its principal place of business in the United States and must be operated for the purpose of making investments in the types of securities described in (1), (2) or (3) below. Thus, under the Investment Company Act, a BDC may not acquire any asset other than assets of the type listed in Section 55(a) of the Investment Company Act, which are referred to as qualifying assets, unless, at the time the acquisition is made, qualifying assets represent at least 70% of the company's total assets. The principal categories of qualifying assets relevant to our business are the following:

- (1)
  Securities purchased in transactions not involving any public offering from the issuer of such securities, which issuer (subject to certain limited exceptions):
  - (a) is an eligible portfolio company, or from any person who is, or has been during the preceding 13 months, an affiliated person of an eligible portfolio company, or from any other person, subject to such rules as may be prescribed by the SEC. An eligible portfolio company is defined in the Investment Company Act as any issuer that:
    - (i) is organized under the laws of, and has its principal place of business in, the United States;
    - is not an investment company (other than a small business investment company wholly owned by the BDC) or a company that would be an investment company but for certain exclusions under the Investment Company Act; and
    - (iii) does not have any class of securities listed on a national securities exchange;
  - (b) is a company that meets the requirements of (a)(i) and (ii) above, but is not an eligible portfolio company because it has issued a class of securities on a national securities exchange, if:
    - (i) at the time of the purchase, we own at least 50% of the (x) greatest number of equity securities of such issuer and securities convertible into or exchangeable for such securities; and (y) the greatest amount of debt securities of such issuer, held by us at any point in time during the period when such issuer was an eligible portfolio company; and

#### **Table of Contents**

- (ii) we are one of the 20 largest holders of record of such issuer's outstanding voting securities; or
- is a company that meets the requirements of (a)(i) and (ii) above, but is not an eligible portfolio company because it has issued a class of securities on a national securities exchange, if the aggregate market value of such company's outstanding voting and non-voting common equity is less than \$250.0 million.
- (2) Securities of any eligible portfolio company that we control.
- Securities purchased in a private transaction from a U.S. issuer that is not an investment company or from an affiliated person of the issuer, or in transactions incident thereto, if the issuer is in bankruptcy and subject to reorganization or if the issuer, immediately prior to the purchase of its securities, was unable to meet its obligations as they came due without material assistance other than conventional lending or financing arrangements.
- (4) Securities of an eligible portfolio company purchased from any person in a private transaction if there is no ready market for such securities and we already own 60% of the outstanding equity of the eligible portfolio company.
- (5) Securities received in exchange for or distributed on or with respect to securities described in (1) through (4) above, or pursuant to the exercise of warrants or rights relating to such securities.
- (6)
  Cash, cash items, U.S. Government securities or high-quality debt securities maturing in one year or less from the time of investment

#### MANAGERIAL ASSISTANCE TO PORTFOLIO COMPANIES

BDCs generally must offer to make available to the issuer of portfolio securities significant managerial assistance, by either offering, and providing if accepted, significant guidance and counsel concerning the management operations or business objectives of the portfolio company or by exercising a controlling influence over the management or policies of a portfolio company, except in circumstances where either (i) the business development company does not treat such issuer of securities as an eligible portfolio company, or (ii) the BDC purchases such securities in conjunction with one or more other persons acting together and one of the other persons in the group makes available such managerial assistance.

#### TEMPORARY INVESTMENTS

Pending investment in other types of "qualifying assets," as described above, our investments may consist of cash, cash items, U.S. Government securities or high-quality debt securities maturing in one year or less from the time of investment, which we refer to, collectively, as "temporary investments," so that 70% of our assets are qualifying assets. Typically, we will invest in U.S. Treasury bills or in repurchase agreements, provided that such agreements are fully collateralized by cash or securities issued by the U.S. Government or its agencies. A repurchase agreement involves the purchase by an investor, such as us, of a specified security and the simultaneous agreement by the seller to repurchase it at an agreed-upon future date and at a price that is greater than the purchase price by an amount that reflects an agreed-upon interest rate. There is no percentage restriction on the proportion of our assets that may be invested in such repurchase agreements. However, if more than 25% of our total assets constitute repurchase agreements from a single counterparty, we may not meet the Diversification Tests in order to qualify as a RIC. Thus, we do not intend to enter into repurchase agreements with a single counterparty in excess of this limit. Our investment adviser will monitor the creditworthiness of the counterparties with which we enter into repurchase agreement transactions.

#### **Table of Contents**

#### INDEBTEDNESS AND SENIOR SECURITIES

We are permitted, under specified conditions, to issue multiple classes of indebtedness and one class of stock senior to our common stock if our asset coverage, calculated pursuant to the Investment Company Act, is at least equal to 200% immediately after each such issuance. In addition, while any indebtedness and senior securities remain outstanding, we must make provisions to prohibit any distribution to our stockholders or the repurchase of such securities or shares unless we meet the applicable asset coverage ratios at the time of the distribution or repurchase. Specifically, we may be precluded from declaring dividends or repurchasing shares of our common stock unless our asset coverage is at least 200%. We may also borrow amounts up to 5% of the value of our total assets for temporary or emergency purposes without regard to asset coverage. For a discussion of the risks associated with leverage, see "Risk Factors Risks Relating to Our Business Regulations governing our operation as a BDC affect our ability to, and the way in which we, raise additional capital."

#### CODE OF ETHICS

We and Ares Capital Management have each adopted a code of ethics pursuant to Rule 17j-1 under the Investment Company Act that establishes procedures for personal investments and restricts certain personal securities transactions. Personnel subject to each code may invest in securities for their personal investment accounts, including securities that may be purchased or held by us, so long as such investments are made in accordance with the code's requirements. Our code of ethics is filed as an exhibit to our registration statement of which this prospectus is a part. For information on how to obtain a copy of the code of ethics, see "Available Information."

#### PROXY VOTING POLICIES AND PROCEDURES

SEC-registered advisers that have the authority to vote (client) proxies (which authority may be implied from a general grant of investment discretion) are required to adopt policies and procedures reasonably designed to ensure that the adviser votes proxies in the best interests of its clients. Registered advisers also must maintain certain records on proxy voting. In most cases, we invest in securities that do not generally entitle us to voting rights in our portfolio companies. When we do have voting rights, we delegate the exercise of such rights to Ares Capital Management. Ares Capital Management's proxy voting policies and procedures are summarized below:

In determining how to vote, officers of our investment adviser consult with each other and other investment professionals of Ares, taking into account our and our investors' interests as well as any potential conflicts of interest. Our investment adviser consults with legal counsel to identify potential conflicts of interest. Where a potential conflict of interest exists, our investment adviser may, if it so elects, resolve it by following the recommendation of a disinterested third party, by seeking the direction of the independent directors of the Company or, in extreme cases, by abstaining from voting. While our investment adviser may retain an outside service to provide voting recommendations and to assist in analyzing votes, our investment adviser will not delegate its voting authority to any third party.

An officer of Ares Capital Management keeps a written record of how all such proxies are voted. Our investment adviser retains records of (a) proxy voting policies and procedures, (b) all proxy statements received (or it may rely on proxy statements filed on the SEC's EDGAR system in lieu thereof), (c) all votes cast, (d) investor requests for voting information and (e) any specific documents prepared or received in connection with a decision on a proxy vote. If it uses an outside service, our investment adviser may rely on such service to maintain copies of proxy statements and records, so long as such service will provide a copy of such documents promptly upon request.

Our investment adviser's proxy voting policies are not exhaustive and are designed to be responsive to the wide range of issues that may be subject to a proxy vote. In general, our investment adviser votes our proxies in accordance with these guidelines unless: (a) it has determined otherwise

#### **Table of Contents**

due to the specific and unusual facts and circumstances with respect to a particular vote, (b) the subject matter of the vote is not covered by these guidelines, (c) a material conflict of interest is present or (d) our investment adviser finds it necessary to vote contrary to its general guidelines to maximize stockholder value or the best interests of Ares Capital. In reviewing proxy issues, our investment adviser generally uses the following guidelines:

**Elections of Directors:** In general, our investment adviser will vote proxies in favor of the management-proposed slate of directors. If there is a proxy fight for seats on a portfolio company's board of directors, or our investment adviser determines that there are other compelling reasons for withholding our vote, it will determine the appropriate vote on the matter. Our investment adviser may withhold votes for directors when it (a) believes a direct conflict of interest exists between the interests of the director and the stockholders, (b) concludes that the actions of the director are unlawful, unethical or negligent or (c) believes the board is entrenched in or dealing inadequately with performance problems, and/or acting with insufficient independence between the board and management. Finally, our investment adviser may withhold votes for directors of non-U.S. issuers where there is insufficient information about the nominees disclosed in the proxy statement.

**Appointment of Auditors:** We believe that a portfolio company remains in the best position to choose its independent auditors and our investment adviser will generally support management's recommendation in this regard.

**Changes in Capital Structure:** Changes in a portfolio company's charter or bylaws may be required by state or federal regulation. In general, our investment adviser will cast our votes in accordance with the management on such proposals. However, our investment adviser will consider carefully any proposal regarding a change in corporate structure that is not required by state or federal regulation.

**Corporate Restructurings, Mergers and Acquisitions:** We believe proxy votes dealing with corporate reorganizations are an extension of the investment decision. Accordingly, our investment adviser will analyze such proposals on a case-by-case basis and vote in accordance with its perception of our interests.

**Proposals Affecting Stockholder Rights:** We will generally vote in favor of proposals that give stockholders a greater voice in the affairs of a portfolio company and oppose any measure that seeks to limit such rights. However, when analyzing such proposals, our investment adviser will balance the financial impact of the proposal against any impairment of stockholder rights as well as of our investment in the portfolio company.

**Corporate Governance:** We recognize the importance of good corporate governance. Accordingly, our investment adviser will generally favor proposals that promote transparency and accountability within a portfolio company.

**Anti-Takeover Measures:** Our investment adviser will evaluate, on a case-by-case basis, any proposals regarding anti-takeover measures to determine the measure's likely effect on stockholder value dilution.

Stock Splits: Our investment adviser will generally vote with management on stock split matters.

**Limited Liability of Directors:** Our investment adviser will generally vote with management on matters that could adversely affect the limited liability of directors.

**Social and Corporate Responsibility:** Our investment adviser will review proposals related to social, political and environmental issues to determine whether they may adversely affect stockholder

#### **Table of Contents**

value. Our investment adviser may abstain from voting on such proposals where they do not have a readily determinable financial impact on stockholder value.

Stockholders may obtain information regarding how we voted proxies with respect to our portfolio securities during the twelve-month period ended March 31, 2016 free of charge by making a written request for proxy voting information to our Investor Relations Department at Ares Capital Corporation, 245 Park Avenue, 44th Floor, New York, New York 10167, by calling us at (888) 818-5298 or on the SEC's website at <a href="https://www.sec.gov">www.sec.gov</a>.

#### PRIVACY PRINCIPLES

We endeavor to maintain the privacy of our recordholders and to safeguard their non-public personal information. The following information is provided to help you understand what personal information we collect, how we protect that information and why, in certain cases, we may share information with select other parties.

Generally, we will not receive any non-public personal information about recordholders of the common stock of the Company, although certain of our recordholders' non-public information may become available to us. The non-public personal information that we may receive falls into the following categories:

information we receive from recordholders, whether we receive it orally, in writing or electronically. This includes recordholders' communications to us concerning their investment;

information about recordholders' transactions and history with us; and

other general information that we may obtain about recordholders, such as demographic and contact information such as address.

We disclose non-public personal information about recordholders:

to our affiliates (such as our investment adviser and administrator) and their employees for everyday business purposes;

to our service providers (such as our accountants, attorneys, custodians, transfer agent, underwriter and proxy solicitors) and their employees as is necessary to service recordholder accounts or otherwise provide the applicable service;

to comply with court orders, subpoenas, lawful discovery requests, or other legal or regulatory requirements; or

as allowed or required by applicable law or regulation.

When the Company shares non-public recordholder personal information referred to above, the information is made available for limited business purposes and under controlled circumstances designed to protect our recordholders' privacy. The Company does not permit use of recordholder information for any non-business or marketing purpose, nor does the Company permit third parties to rent, sell, trade or otherwise release or disclose information to any other party.

The Company's service providers, such as its adviser, administrator, and transfer agent, are required to maintain physical, electronic, and procedural safeguards to protect recordholder non-public personal information; to prevent unauthorized access or use; and to dispose of such information when it is no longer required.

Personnel of affiliates may access recordholder information only for business purposes. The degree of access is based on the sensitivity of the information and on personnel need for the information to service a recordholder's account or comply with legal requirements.

#### **Table of Contents**

If a recordholder ceases to be a recordholder, we will adhere to the privacy policies and practices as described above. We may choose to modify our privacy policies at any time. Before we do so, we will notify recordholders and provide a description of our privacy policy.

In the event of a corporate change in control resulting from, for example, a sale to, or merger with, another entity, or in the event of a sale of assets, we reserve the right to transfer your non-public personal information to the new party in control or the party acquiring assets.

#### **OTHER**

We have designated a chief compliance officer and established a compliance program pursuant to the requirements of the Investment Company Act. We are periodically examined by the SEC for compliance with the Investment Company Act.

We are required to provide and maintain a bond issued by a reputable fidelity insurance company to protect us against larceny and embezzlement. Furthermore, as a BDC, we are prohibited from protecting any director or officer against any liability to the Company or our stockholders arising from willful misfeasance, bad faith, gross negligence or reckless disregard of the duties involved in the conduct of such person's office.

#### Compliance with the Sarbanes-Oxley Act of 2002 and The NASDAQ Global Select Market Corporate Governance Regulations

The Sarbanes-Oxley Act of 2002 (the "Sarbanes-Oxley Act") imposes a wide variety of regulatory requirements on publicly-held companies and their insiders. Many of these requirements affect us. The Sarbanes-Oxley Act has required us to review our policies and procedures to determine whether we comply with the Sarbanes-Oxley Act and the regulations promulgated thereunder. We will continue to monitor our compliance with all future regulations that are adopted under the Sarbanes-Oxley Act and will take actions necessary to ensure that we are in compliance therewith.

In addition, The NASDAQ Global Select Market has adopted various corporate governance requirements as part of its listing standards. We believe we are in compliance with such corporate governance listing standards. We will continue to monitor our compliance with all future listing standards and will take actions necessary to ensure that we are in compliance therewith.

#### Table of Contents

#### CUSTODIAN, TRANSFER AND DIVIDEND PAYING AGENT AND REGISTRAR

Our securities are held under a custody agreement by U.S. Bank National Association. The address of the custodian is Corporate Trust Services, One Federal Street, 3rd Floor, Boston, MA 02110. Computershare acts as the transfer agent, dividend paying agent and registrar for our common stock. The principal business address of Computershare is 250 Royall Street, Canton, MA 02021.

#### BROKERAGE ALLOCATION AND OTHER PRACTICES

Since we generally acquire and dispose of our investments in privately negotiated transactions, we infrequently use brokers in the normal course of business.

Subject to policies established by our board of directors, our investment adviser, Ares Capital Management, is primarily responsible for the execution of the publicly traded securities portion of our portfolio transactions and the allocation of brokerage commissions. Our investment adviser does not expect to execute transactions through any particular broker or dealer, but seeks to obtain the best net results for the Company, taking into account such factors as price (including the applicable brokerage commission or dealer spread), size of order, difficulty of execution, and operational facilities of the firm and the firm's risk and skill in positioning blocks of securities.

While our investment adviser generally seeks reasonably competitive trade execution costs, we will not necessarily pay the lowest spread or commission available. Subject to applicable legal requirements, our investment adviser may select a broker based partly upon brokerage or research services provided to our investment adviser and us and any other clients. In return for such services, we may pay a higher commission than other brokers would charge if our investment adviser determines in good faith that such commission is reasonable in relation to the services provided.

We also pay brokerage commissions incurred in connection with open-market purchases pursuant to our dividend reinvestment plan.

The aggregate amount of brokerage commissions paid by us during the three most recent fiscal years is \$66,003.

236

#### **Table of Contents**

#### PLAN OF DISTRIBUTION

We may offer, from time to time, in one or more offerings or series, up to \$3,000,000,000 of our common stock, preferred stock, debt securities, subscription rights to purchase shares of our common stock or warrants representing rights to purchase shares of our common stock, preferred stock or debt securities, or units comprised of any combination of the foregoing, in one or more underwritten public offerings, at-the-market offerings, negotiated transactions, block trades, best efforts or a combination of these methods. We may sell the securities through underwriters or dealers, directly to one or more purchasers, including existing stockholders in a rights offering, through agents or through a combination of any such methods of sale. In the case of a rights offering, the applicable prospectus supplement will set forth the number of shares of our common stock issuable upon the exercise of each right and the other terms of such rights offering. Any underwriter or agent involved in the offer and sale of the securities will be named in the applicable prospectus supplement. A prospectus supplement or supplements will also describe the terms of the offering of the securities, including: the purchase price of the securities and the proceeds we will receive from the sale; any over-allotment options under which underwriters may purchase additional securities from us; any agency fees or underwriting discounts and other items constituting agents' or underwriters' compensation; the public offering price; any discounts or concessions allowed or re-allowed or paid to dealers; and any securities exchange or market on which the securities may be listed. Only underwriters named in the prospectus supplement will be underwriters of the securities offered by the prospectus supplement.

The distribution of the securities may be effected from time to time in one or more transactions at a fixed price or prices, which may be changed, at prevailing market prices at the time of sale, at prices related to such prevailing market prices, or at negotiated prices, provided, however, that the offering price per share of our common stock, less any underwriting commissions or discounts, must equal or exceed the net asset value per share of our common stock at the time of the offering except (a) in connection with a rights offering to our existing stockholders, (b) with the consent of the majority of our common stockholders or (c) under such circumstances as the SEC may permit. The price at which securities may be distributed may represent a discount from prevailing market prices.

In connection with the sale of the securities, underwriters or agents may receive compensation from us or from purchasers of the securities, for whom they may act as agents, in the form of discounts, concessions or commissions. Underwriters may sell the securities to or through dealers and such dealers may receive compensation in the form of discounts, concessions or commissions from the underwriters and/or commissions from the purchasers for whom they may act as agents. Underwriters, dealers and agents that participate in the distribution of the securities may be deemed to be underwriters under the Securities Act, and any discounts and commissions they receive from us and any profit realized by them on the resale of the securities may be deemed to be underwriting discounts and commissions under the Securities Act. Any such underwriter or agent will be identified and any such compensation received from us will be described in the applicable prospectus supplement. The maximum aggregate commission or discount to be received by any member of FINRA or independent broker-dealer will not be greater than 8% of the gross proceeds of the sale of securities offered pursuant to this prospectus and any applicable prospectus supplement. We may also reimburse the underwriter or agent for certain fees and legal expenses incurred by it.

Any underwriter may engage in over-allotment, stabilizing transactions, short-covering transactions and penalty bids in accordance with Regulation M under the Exchange Act. Over-allotment involves sales in excess of the offering size, which create a short position. Stabilizing transactions permit bids to purchase the underlying security so long as the stabilizing bids do not exceed a specified maximum price. Syndicate-covering or other short-covering transactions involve purchases of the securities, either through exercise of the over-allotment option or in the open market after the distribution is completed, to cover short positions. Penalty bids permit the underwriters to reclaim a selling concession from a dealer when the securities originally sold by the dealer are

#### **Table of Contents**

purchased in a stabilizing or covering transaction to cover short positions. Those activities may cause the price of the securities to be higher than it would otherwise be. If commenced, the underwriters may discontinue any of the activities at any time.

Any underwriters that are qualified market makers on the NASDAQ Global Market may engage in passive market making transactions in our common stock on the NASDAQ Global Market in accordance with Regulation M under the Exchange Act, during the business day prior to the pricing of the offering, before the commencement of offers or sales of our common stock. Passive market makers must comply with applicable volume and price limitations and must be identified as passive market makers. In general, a passive market maker must display its bid at a price not in excess of the highest independent bid for such security; if all independent bids are lowered below the passive market maker's bid, however, the passive market maker's bid must then be lowered when certain purchase limits are exceeded. Passive market making may stabilize the market price of the securities at a level above that which might otherwise prevail in the open market and, if commenced, may be discontinued at any time.

We may sell securities directly or through agents we designate from time to time. We will name any agent involved in the offering and sale of securities and we will describe any commissions we will pay the agent in the prospectus supplement. Unless the prospectus supplement states otherwise, our agent will act on a best-efforts basis for the period of its appointment.

Unless otherwise specified in the applicable prospectus supplement, each class or series of securities will be a new issue with no trading market, other than our common stock, which is traded on The NASDAQ Global Select Market. We may elect to list any other class or series of securities on any exchanges, but we are not obligated to do so. We cannot guarantee the liquidity of the trading markets for any securities.

Under agreements that we may enter, underwriters, dealers and agents who participate in the distribution of shares of our securities may be entitled to indemnification by us against certain liabilities, including liabilities under the Securities Act, or contribution with respect to payments that the agents or underwriters may make with respect to these liabilities. Underwriters, dealers and agents may engage in transactions with, or perform services for, us in the ordinary course of business.

If so indicated in the applicable prospectus supplement, we will authorize underwriters or other persons acting as our agents to solicit offers by certain institutions to purchase our securities from us pursuant to contracts providing for payment and delivery on a future date. Institutions with which such contracts may be made include commercial and savings banks, insurance companies, pension funds, investment companies, educational and charitable institutions and others, but in all cases such institutions must be approved by us. The obligations of any purchaser under any such contract will be subject to the condition that the purchase of our securities shall not at the time of delivery be prohibited under the laws of the jurisdiction to which such purchaser is subject. The underwriters and such other agents will not have any responsibility in respect of the validity or performance of such contracts. Such contracts will be subject only to those conditions set forth in the prospectus supplement, and the prospectus supplement will set forth the commission payable for solicitation of such contracts.

We may enter into derivative transactions with third parties, or sell securities not covered by this prospectus to third parties in privately negotiated transactions. If the applicable prospectus supplement indicates, in connection with those derivatives, the third parties may sell securities covered by this prospectus and the applicable prospectus supplement, including in short sale transactions. If so, the third party may use securities pledged by us or borrowed from us or others to settle those sales or to close out any related open borrowings of stock, and may use securities received from us in settlement of those derivatives to close out any related open borrowings of stock. The third parties in such sale transactions will be underwriters and, if not identified in this prospectus, will be identified in the applicable prospectus supplement.

In order to comply with the securities laws of certain states, if applicable, our securities offered hereby will be sold in such jurisdictions only through registered or licensed brokers or dealers.

#### Table of Contents

#### **LEGAL MATTERS**

The legality of the securities offered hereby will be passed upon for the Company by Proskauer Rose LLP, Los Angeles, California and Venable LLP, Baltimore, Maryland. Certain legal matters in connection with the offering will be passed upon for the underwriters, if any, by the counsel named in the prospectus supplement.

#### INDEPENDENT REGISTERED PUBLIC ACCOUNTING FIRM

KPMG LLP, located at 500 South Hope Street, Los Angeles, California 90071, is the independent registered public accounting firm of the Company.

The audited financial statements of the Company included in this prospectus have been so included in reliance on the report of KPMG LLP, an independent registered public accounting firm whose report thereon is included elsewhere in this prospectus, given on the authority of said firm as experts in auditing and accounting.

The audited financial statements of Senior Secured Loan Fund LLC included as an exhibit to the registration statement of which this prospectus is a part have been so included in reliance on the report of KPMG LLP, an independent registered public accounting firm whose report thereon is included as an exhibit to the Registration Statement of which this prospectus forms a part, given on the authority of said firm as experts in auditing and accounting.

Ernst & Young LLP, located at 8484 Westpark Drive, McLean, Virgina 22102, is the independent registered public accounting firm of American Capital, Ltd.

#### AVAILABLE INFORMATION

We have filed with the SEC a registration statement on Form N-2, together with all amendments and related exhibits, under the Securities Act, with respect to the securities offered by this prospectus. The registration statement contains additional information about us and the securities being offered by this prospectus.

We file with or submit to the SEC annual, quarterly and current periodic reports, proxy statements and other information meeting the informational requirements of the Exchange Act. This information is available free of charge by calling us collect at (310) 201-4200 or on our website at *www.arescapitalcorp.com*. Information contained on our website is not incorporated into this prospectus and you should not consider such information to be part of this document. You also may inspect and copy these reports, proxy statements and other information, as well as the registration statement and related exhibits and schedules, at the Public Reference Room of the SEC at 100 F Street, N.E., Washington, D.C. 20549. Such information is also available from the EDGAR database on the SEC's website at *www.sec.gov*. You also can obtain copies of such information, after paying a duplicating fee, by sending a request by e-mail to publicinfo@sec.gov or by writing the SEC's Public Reference Branch, Office of Consumer Affairs and Information Services, Securities and Exchange Commission, Washington, D.C. 20549. You may obtain information on the operation of the SEC's Public Reference Room by calling the SEC at (202) 551-8090 or (800) SEC-0330.

## Table of Contents

### INDEX TO CONSOLIDATED FINANCIAL STATEMENTS

## ARES CAPITAL CORPORATION

#### **Audited Annual Financial Statements**

Reports of Independent Registered Public Accounting Firm	<u>F-2</u>
Consolidated Balance Sheet as of December 31, 2015 and 2014	<u>F-4</u>
Consolidated Statement of Operations for the years ended December 31, 2015, 2014 and 2013	F-2 F-4 F-5 F-6 F-56
Consolidated Schedules of Investments as of December 31, 2015 and 2014	<u>F-6</u>
Consolidated Statement of Stockholders' Equity for the years ended December 31, 2015, 2014 and 2013	<u>F-56</u>
Consolidated Statement of Cash Flows for the years ended December 31, 2015, 2014 and 2013	<u>F-57</u>
Notes to Consolidated Financial Statements	<u>F-58</u>
Interim Unaudited Financial Statements	
Consolidated Balance Sheet as of March 31, 2016 (unaudited) and December 31, 2015	<u>F-101</u>
Consolidated Statement of Operations for the three months ended March 31, 2016 and 2015 (unaudited)	<u>F-102</u>
Consolidated Schedule of Investments as of March 31, 2016 (unaudited) and December 31, 2015	<u>F-103</u>
Consolidated Statement of Stockholders' Equity for the three months ended March 31, 2016 and 2015 (unaudited)	<u>F-168</u>
Consolidated Statement of Cash Flows for the three months ended March 31, 2016 and 2015 (unaudited)	<u>F-169</u>
Notes to Consolidated Financial Statements (unaudited)	<u>F-170</u>
AMERICAN CAPITAL, LTD.	
Audited Annual Financial Statements	
Reports of Independent Registered Public Accounting Firm	<u>F-209</u>
Consolidated Balance Sheets as of December 31, 2015 and 2014	<u>F-211</u>
Consolidated Statements of Operations for the fiscal years ended December 31, 2015, 2014 and 2013	<u>F-212</u>
Consolidated Statements of Cash Flows for the fiscal years ended December 31, 2015, 2014 and 2013	<u>F-215</u>
Consolidated Schedule of Investments as of December 31, 2015 and 2014	<u>F-217</u>
Notes to Consolidated Financial Statements	<u>F-245</u>
Interim Unaudited Financial Statements	
Consolidated Balance Sheet as of March 31, 2016 (unaudited) and December 31, 2015	<u>F-283</u>
Consolidated Statements of Operations for the three months ended March 31, 2016 and 2015 (unaudited)	<u>F-284</u>
Consolidated Statement of Cash Flows for the three months ended March 31, 2016 and 2015 (unaudited)	<u>F-287</u>
Consolidated Schedule of Investments as of March 31, 2016 (unaudited) and December 31, 2015	<u>F-289</u>
Notes to Consolidated Financial Statements (unaudited)	<u>F-308</u>
F-1	

#### **Table of Contents**

#### Report of Independent Registered Public Accounting Firm

The Board of Directors and Stockholders Ares Capital Corporation:

We have audited the accompanying consolidated balance sheet of Ares Capital Corporation (and subsidiaries) (the Company) as of December 31, 2015 and 2014, including the consolidated schedule of investments as of December 31, 2015 and 2014, and the related consolidated statements of operations, stockholders' equity, and cash flows, and the financial highlights (included in note 14), for each of the years in the three-year period ended December 31, 2015. These consolidated financial statements are the responsibility of the Company's management. Our responsibility is to express an opinion on these consolidated financial statements based on our audits.

We conducted our audits in accordance with the standards of the Public Company Accounting Oversight Board (United States). Those standards require that we plan and perform the audit to obtain reasonable assurance about whether the financial statements are free of material misstatement. An audit includes examining, on a test basis, evidence supporting the amounts and disclosures in the financial statements. Our procedures included confirmation of securities owned as of December 31, 2015 and 2014, by correspondence with custodians, or by other appropriate audit procedures. An audit also includes assessing the accounting principles used and significant estimates made by management, as well as evaluating the overall financial statement presentation. We believe that our audits provide a reasonable basis for our opinion.

In our opinion, the consolidated financial statements referred to above present fairly, in all material respects, the financial position of Ares Capital Corporation (and subsidiaries) as of December 31, 2015 and 2014, and the results of their operations and their cash flows for each of the years in the three-year period ended December 31, 2015, in conformity with U.S. generally accepted accounting principles.

We also have audited, in accordance with the standards of the Public Company Accounting Oversight Board (United States), Ares Capital Corporation's internal control over financial reporting as of December 31, 2015, based on criteria established in *Internal Control Integrated Framework* (2013) issued by the Committee of Sponsoring Organizations of the Treadway Commission (COSO), and our report dated February 24, 2016 expressed as an unqualified opinion on the effectiveness of Ares Capital Corporation's internal control over financial reporting.

As explained in note 8 to the consolidated financial statements, the accompanying consolidated financial statements include investments valued at \$9.1 billion (175% of net assets), whose fair values have been estimated by the Board of Directors and management in the absence of readily determinable fair values. Such estimates are based on financial and other information provided by management of its portfolio companies, pertinent market and industry data, as well as input from independent valuation firms. These investments are valued in accordance with FASB ASC 820, *Fair Value Measurement*, which requires the Company to assume that the portfolio investments are sold in a principal market to market participants. The Company has considered its principal market as the market in which the Company exits its portfolio investments with the greatest volume and level of activity. ASC 820 specifies a hierarchy of valuation techniques based on whether the inputs to these valuation techniques are observable or unobservable. \$9.1 billion of investments at December 31, 2015 are valued based on unobservable inputs. Because such valuations, and particularly valuations of private investments and private companies, are inherently uncertain, they may fluctuate significantly over short periods of time. These determinations of fair value could differ materially from the values that would have been utilized had a ready market for these investments existed.

/S/ KPMG LLP Los Angeles, California February 24, 2016

#### Table of Contents

#### Report of Independent Registered Public Accounting Firm

The Board of Directors and Stockholders Ares Capital Corporation:

We have audited Ares Capital Corporation's (the Company) internal control over financial reporting as of December 31, 2015, based on criteria established in *Internal Control Integrated Framework (2013)* issued by the Committee of Sponsoring Organizations of the Treadway Commission (COSO). Ares Capital Corporation's management is responsible for maintaining effective internal control over financial reporting and for its assessment of the effectiveness of internal control over financial reporting, included in the accompanying Management's Report on Internal Control over Financial Reporting. Our responsibility is to express an opinion on the Company's internal control over financial reporting based on our audit.

We conducted our audit in accordance with the standards of the Public Company Accounting Oversight Board (United States). Those standards require that we plan and perform the audit to obtain reasonable assurance about whether effective internal control over financial reporting was maintained in all material respects. Our audit included obtaining an understanding of internal control over financial reporting, assessing the risk that a material weakness exists, and testing and evaluating the design and operating effectiveness of internal control based on the assessed risk. Our audit also included performing such other procedures as we considered necessary in the circumstances. We believe that our audit provides a reasonable basis for our opinion.

A company's internal control over financial reporting is a process designed to provide reasonable assurance regarding the reliability of financial reporting and the preparation of financial statements for external purposes in accordance with generally accepted accounting principles. A company's internal control over financial reporting includes those policies and procedures that (1) pertain to the maintenance of records that, in reasonable detail, accurately and fairly reflect the transactions and dispositions of the assets of the company; (2) provide reasonable assurance that transactions are recorded as necessary to permit preparation of financial statements in accordance with generally accepted accounting principles, and that receipts and expenditures of the company are being made only in accordance with authorizations of management and directors of the company; and (3) provide reasonable assurance regarding prevention or timely detection of unauthorized acquisition, use, or disposition of the company's assets that could have a material effect on the financial statements.

Because of its inherent limitations, internal control over financial reporting may not prevent or detect misstatements. Also, projections of any evaluation of effectiveness to future periods are subject to the risk that controls may become inadequate because of changes in conditions, or that the degree of compliance with the policies or procedures may deteriorate.

In our opinion, Ares Capital Corporation maintained, in all material respects, effective internal control over financial reporting as of December 31, 2015, based on criteria established in *Internal Control Integrated Framework (2013)* issued by the Committee of Sponsoring Organizations of the Treadway Commission.

We also have audited, in accordance with the standards of the Public Company Accounting Oversight Board (United States), the consolidated balance sheet of Ares Capital Corporation (and subsidiaries) as of December 31, 2015 and 2014, including the consolidated schedule of investments as of December 31, 2015 and 2014, and the related consolidated statements of operations, stockholders' equity, and cash flows, and the financial highlights (included in note 14), for each of the years in the three-year period ended December 31, 2015, and our report dated February 24, 2016 expressed an unqualified opinion on those consolidated financial statements.

/S/ KPMG LLP Los Angeles, California February 24, 2016

### Table of Contents

### ARES CAPITAL CORPORATION AND SUBSIDIARIES

### CONSOLIDATED BALANCE SHEET

(in thousands, except per share data)

		As of Dec	emb	er 31,
		2015		2014
ASSETS				
Investments at fair value				
Non-controlled/non-affiliate company investments	\$	6,481,333	\$	6,270,075
Non-controlled affiliate company investments		195,074		228,716
Controlled affiliate company investments		2,379,089		2,529,588
Total investments at fair value (amortized cost of \$9,147,646 and \$8,875,095, respectively)		9,055,496		9,028,379
Cash and cash equivalents		257,056		194,555
Interest receivable		137,968		160,981
Receivable for open trades				859
Other assets		80,836		112,999
Total assets	\$	9,531,356	\$	9,497,773
		,,,,,,,,,,,,,,,,,,,,,,,,,,,,,,,,,,,,,,,	·	, , , , , , , ,
I IADH ITHEC				
LIABILITIES	ф	4 120 470	Ф	2 024 492
Debt	\$	4,138,479	\$	3,924,482
Base management fees payable		34,125 31,234		34,497 33,070
Income based fees payable Capital gains incentive fees payable		42,265		92,979
Accounts payable and other liabilities		60,587		81,892
Interest and facility fees payable		51,007		46,974
Payable for open trades		31,007		164
i ayable for open trades		321		104
m - 11: 11:2		4.250.024		4.014.050
Total liabilities		4,358,024		4,214,058
Commitments and contingencies (Note 7)				
STOCKHOLDERS' EQUITY  Common stock for yellow \$0.001 non shores 500,000 common shores outborized: 214,247 and 214,108				
Common stock, par value \$0.001 per share, 500,000 common shares authorized; 314,347 and 314,108		314		314
common shares issued and outstanding, respectively		-		5,328,057
Capital in excess of par value Accumulated overdistributed net investment income		5,318,277 (894)		(32,846)
Accumulated overdistributed net investment income  Accumulated net realized loss on investments, foreign currency transactions, extinguishment of debt and		(094)		(32,040)
other assets		(53,013)		(166,668)
Net unrealized gains (losses) on investments, foreign currency and other transactions		(91,352)		154,858
rect unrealized gains (108868) on investments, foreign currency and other transactions		(91,332)		134,030
Total stockholders' equity		5,173,332		5,283,715
Total liabilities and stockholders' equity	\$	9,531,356	\$	9,497,773
NET ASSETS PER SHARE	\$	16.46	\$	16.82

See accompanying notes to consolidated financial statements.

F-4

### Table of Contents

#### ARES CAPITAL CORPORATION AND SUBSIDIARIES

### CONSOLIDATED STATEMENT OF OPERATIONS

#### (in thousands, except per share data)

		For the Years Ended December 31,			
	2015		2014		2013
INVESTMENT INCOME:					
From non-controlled/non-affiliate company investments:	ф <b>5</b> 00	167	Φ 420 405	ф	200.024
Interest income from investments	\$ 508,4		\$ 439,405	\$	388,034
Capital structuring service fees Dividend income	69,9 18,7		72,170 28,017		48,167 17,969
Management and other fees	16,	198	28,017		949
Other income	13,4	155	17,488		17,054
One meone	13,	+33	17,400		17,034
Total investment income from non-controlled/non-affiliate company investments	610,7	703	557,080		472,173
From non-controlled affiliate company investments:					
Interest income from investments	13,9	926	11,814		19,531
Capital structuring service fees	2,0	501	1,940		395
Dividend income		554	5,608		7,994
Other income	2	240	843		213
Total investment income from non-controlled affiliate company investments  From controlled affiliate company investments:	20,4	121	20,205		28,133
Interest income from investments	294,9	959	290,219		240,368
Capital structuring service fees	21,9		39,452		43,119
Dividend income	51,0		50,671		73,681
Management and other fees	23,9		24,596		19,254
Other income	2,3	342	6,736		4,993
Total investment income from controlled affiliate company investments  Total investment income	394,2 1,025,3		411,674 988,959		381,415 881,721
EXPENSES:					
Interest and credit facility fees	226,9	967	216,019		171,495
Base management fees	134,3		127,997		104,857
Income based fees	121,3		118,273		110,511
Capital gain incentive fees	(26,	721)	29,467		11,640
Administrative fees	14,2	244	13,689		12,317
Other general and administrative	29,0	512	27,383		26,390
Total expenses	499,8	338	532,828		437,210
NET INVESTMENT INCOME BEFORE INCOME TAXES	525,	512	456,131		444,511
Income tax expense, including excise tax	17,		18,329		14,105
NET INVESTMENT INCOME	507,	760	437,802		430,406
REALIZED AND UNREALIZED GAINS (LOSSES) ON INVESTMENTS, FOREIGN CURRENCY AND OTHER TRANSACTIONS:	207,		,002		,
Net realized gains (losses):					
Non-controlled/non-affiliate company investments	95,0	)31	59,053		49,763
Non-controlled affiliate company investments	26,2	253	76,442		(1,245)
Controlled affiliate company investments			(43,807)		15,207
Foreign currency transactions	6,2	247	2,167		
Net realized gains	127,	531	93,855		63,725

Net unrealized gains (losses):				
Non-controlled/non-affiliate company investments	(148,899)	(29,770)	2	22,115
Non-controlled affiliate company investments	(8,216)	18,080	(	(1,123)
Controlled affiliate company investments	(91,437)	69,476	(2	26,602)
Foreign currency and other transactions	2,342	1,578		
Net unrealized gains (losses)	(246,210)	59,364	(	(5,610)
Net realized and unrealized gains (losses) from investments, foreign currency and other transactions	(118,679)	153,219	5	8,115
REALIZED LOSSES ON EXTINGUISHMENT OF DEBT	(10,411)	(72)		
NET INCREASE IN STOCKHOLDERS' EQUITY RESULTING FROM OPERATIONS	378,670	\$ 590,949	\$ 48	88,521
BASIC AND DILUTED EARNINGS PER COMMON SHARE (see Note 10)	5 1.20	\$ 1.94	\$	1.83
WEIGHTED AVERAGE SHARES OF COMMON STOCK OUTSTANDING (see Note 10)	314,375	305,287	26	66,939

See accompanying notes to consolidated financial statements.

F-5

### Table of Contents

# ARES CAPITAL CORPORATION AND SUBSIDIARIES CONSOLIDATED SCHEDULE OF INVESTMENTS

As of December 31, 2015 (dollar amounts in thousands)

Company(1) Investment Funds and Vehicles	Business Description	Investment	Interest(6)(12)	Acquisition Date	Amortized Cost	Fair Value	Percentage of Net Assets
CIC Flex, LP(10)	Investment partnership	Limited partnership units (0.94 units)		9/7/2007	\$	\$ 263(2)	
Covestia Capital Partners, LP(10)	Investment partnership	Limited partnership interest (47.00% interest)		6/17/2008	487	1,862(2)	
HCI Equity, LLC(8)(9)(10)	Investment company	Member interest (100.00% interest)		4/1/2010		127	
Imperial Capital Private Opportunities, LP(10)(26)	Investment partnership	Limited partnership interest (80.00% interest)		5/10/2007	4,054	16,906(2)	
Partnership Capital Growth Fund I, L.P.(10)	Investment partnership	Limited partnership interest (25.00% interest)		6/16/2006		692(2)	
Partnership Capital Growth Investors III, L.P.(10)(26)	Investment partnership	Limited partnership interest (2.50% interest)		10/5/2011	2,714	3,510(2)	
PCG-Ares Sidecar Investment II, L.P.(10)(26)	Investment partnership	Limited partnership interest (100.00% interest)		10/31/2014	6,521	9,254(2)	
PCG-Ares Sidecar Investment, L.P.(10)(26)	Investment partnership	Limited partnership interest (100.00% interest)		5/22/2014	2,152	242(2)	
Piper Jaffray Merchant Banking Fund I, L.P.(10)(26)	Investment partnership	Limited partnership interest (2.00% interest)		8/16/2012	1,413	1,512	
Senior Secured Loan Fund LLC(8)(11)(27)	Co-investment vehicle	Subordinated certificates (\$2,000,914 par due 12/2024) Member interest (87.50% interest)	8.61% (Libor + 8.00%/M)(22)	10/30/2009	1,935,401	1,884,861	
					1,935,401	1,884,861	
VSC Investors LLC(10)	Investment company	Membership interest (1.95% interest)		1/24/2008	299	1,158(2)	

1,953,041 1,920,387

37.12%

					1,733,041	1,720,307	37.1270
Healthcare Services							
Alegeus Technologies Holdings Corp.	Benefits administration and transaction processing provider	Preferred stock (2,997 shares)		12/13/2013	3,087	1,980	
	r	Common stock (3 shares)		12/13/2013	3		
					3,090	1,980	
American Academy Holdings, LLC	Provider of education, training, certification, networking, and consulting services to medical coders and other healthcare professionals	First lien senior secured loan (\$8,810 par due 6/2019)	7.00% (Libor + 6.00%/Q)	6/27/2014	8,810	8,810(2)(16)(21)	
		First lien senior secured loan (\$52,039 par due 6/2019)	7.00% (Libor + 6.00%/Q)	6/27/2014	52,039	52,039(3)(16)(21)	
		First lien senior secured loan (\$2,988 par due 6/2019)	4.00% (Libor + 3.00%/Q)	6/27/2014	2,988	2,988(4)(21)	
					63,837	63,837	
Argon Medical Devices, Inc.	Manufacturer and marketer of single-use specialty medical devices	Second lien senior secured loan (\$9,000 par due 6/2022)	10.50% (Libor + 9.50%/Q)	12/23/2015	8,730	9,000(2)(21)	
			F-6				

Company(1)	Business Description	Investment	Interest(6)(12)	Acquisition Date	Amortized Cost	I Fair Value	Percentage of Net Assets
AwarePoint Corporation	Healthcare technology platform developer	First lien senior secured loan (\$10,000 par due 6/2018) Warrant to purchase up to 3,213,367 shares of Series 1 preferred stock	9.50%	9/5/2014	9,934	10,000(2) 609(2)	
					9,934	10,609	
CCS Intermediate Holdings, LLC and CCS Group Holdings, LLC(25)	Correctional facility healthcare operator	First lien senior secured revolving loan (\$5,250 par due 7/2019)	6.50% (Base Rate + 3.00%/Q)	7/23/2014	5,250	4,883(2)(21)	
		First lien senior secured loan (\$6,651 par due 7/2021)	5.00% (Libor + 4.00%/Q)	7/23/2014	6,626	6,186(2)(21)	
		Second lien senior secured loan (\$135,000 par due 7/2022)	9.38% (Libor + 8.38%/Q)	7/23/2014	133,890	121,500(2)(21)	
		Class A units (601,937 units)		8/19/2010		878(2)	
					145,766	133,447	
Correctional Medical Group Companies, Inc.(25)	Correctional facility healthcare operator	First lien senior secured loan (\$3,088 par due 9/2021)	9.60% (Libor + 8.60%/Q)	9/29/2015	3,088	3,088(2)(21)	
		First lien senior secured loan (\$4,093 par due 9/2021)	9.60% (Libor + 8.60%/Q)	9/29/2015	4,093	4,093(2)(21)	
		First lien senior secured loan (\$44,707 par due 9/2021)	9.60% (Libor + 8.60%/Q)	9/29/2015	44,707	44,707(3)(21)	
					51,888	51,888	
DCA Investment Holding, LLC(25)	Multi-branded dental practice management	First lien senior secured revolving loan (\$145 par due 7/2021)	7.75% (Base Rate + 4.25%/Q)	7/2/2015	145	142(2)(21)	
		First lien senior secured loan (\$19,089 par due 7/2021)	6.25% (Libor + 5.25%/Q)	7/2/2015	18,918	18,707(2)(21)	
					19,063	18,849	
DNAnexus, Inc.	Bioinformatics company	First lien senior secured loan (\$10,500	9.25% (Libor + 8.25%/M)	3/21/2014	10,205	10,500(2)(21)	
		par due 10/2018) Warrant to purchase up to 909,092 units of Series C preferred stock		3/21/2014		240(2)	
					10,205	10,740	
Global Healthcare Exchange, LLC and GHX Ultimate Parent Corp.	On-demand supply chain automation solutions provider	Class A common stock (2,991 shares)		3/11/2014	2,991	2,991(2)	
Camaco i arom Corp.	solutions provider	Class B common stock (980 shares)		3/11/2014	30	3,788(2)	

					3,021	6,779	
Greenphire, Inc. and RMCF III CIV XXIX,	Software provider for clinical trial	First lien senior secured loan (\$4,000	9.00% (Libor + 8.00%/M)	12/19/2014	4,000	4,000(2)(21)	
L.P(25)	management	par due 12/2018) Limited partnership interest (99.90% interest)		12/19/2014	999	999(2)	
					4,999	4,999	
INC Research Mezzanine Co-Invest, LLC	Pharmaceutical and biotechnology consulting services	Common units (1,410,000 units)		9/27/2010		3,352(2)	
Intermedix Corporation	Revenue cycle management provider to the emergency healthcare industry	Second lien senior secured loan (\$112,000 par due 6/2020)	9.25% (Libor + 8.25%/Q)	12/27/2012	112,000	108,640(2)(21)	
LM Acquisition Holdings, LLC(9)	Developer and manufacturer of medical equipment	Class A units (426 units)		9/27/2013	660	1,732(2)	
MC Acquisition Holdings I, LLC	Healthcare professional provider	Class A units (1,338,314 shares)		1/17/2014	1,338	1,491(2)	
F-7							

Company(1) MW Dental Holding Corp.(25)	Business Description Dental services provider	Investment First lien senior secured revolving loan (\$3,500 par due 4/2017)	Interest(6)(12) 8.50% (Libor + 7.00%/M)	Acquisition Date 4/12/2011	Cost 3,500	Fair of Net Value Assets 3,500(2)(21)
		First lien senior secured loan (\$22,616 par due 4/2017)	8.50% (Libor + 7.00%/M)	4/12/2011	22,616	22,616(2)(21)
		First lien senior secured loan (\$24,233 par due 4/2017)	8.50% (Libor + 7.00%/M)	4/12/2011	24,233	24,233(2)(21)
		First lien senior secured loan (\$47,743 par due 4/2017)	8.50% (Libor + 7.00%/M)	4/12/2011	47,743	47,743(3)(21)
		First lien senior secured loan (\$19,744 par due 4/2017)	8.50% (Libor + 7.00%/M)	4/12/2011	19,744	19,744(4)(21)
					117,836	117,836
My Health Direct, Inc.(25)	Healthcare scheduling exchange software	First lien senior secured loan (\$2,500	10.75%	9/18/2014	2,450	2,500(2)
	solution provider	par due 1/2018) Warrant to purchase up to 4,548 shares of Series D preferred stock		9/18/2014	39	40(2)
					2,489	2,540
Napa Management Services Corporation	Anesthesia management services	First lien senior secured loan (\$16,000 par due 2/2019)	9.03% (Libor + 8.03%/Q)	4/15/2011	16,000	16,000(2)(21)
	provider	First lien senior secured loan (\$54,000 par due 2/2019)	9.03% (Libor + 8.03%/Q)	4/15/2011	53,961	54,000(3)(21)
		Common units (5,345 units)		4/15/2011	5,764	17,350(2)
					75,725	87,350
Netsmart Technologies, Inc. and NS Holdings, Inc.	Healthcare technology provider	Second lien senior secured loan (\$90,000 par due 8/2019)	10.50% (Libor + 9.50%/Q)	2/27/2015	90,000	90,000(2)(21)
normings, me.		Common stock (2,500,000 shares)		6/21/2010	760	4,450(2)
					90,760	94,450
New Trident Holdcorp, Inc.	Outsourced mobile diagnostic healthcare service provider	Second lien senior secured loan (\$80,000 par due 7/2020)	10.25% (Libor + 9.00%/Q)	8/6/2013	78,906	76,000(2)(21)
Nodality, Inc.	Biotechnology company	First lien senior secured loan (\$700 par due 2/2018)		11/12/2015	700	636(2)(20)
		First lien senior secured loan (\$150 par due 2/2018)		11/12/2015		(2)(20)
		First lien senior secured loan (\$7,019 par due 2/2018)		4/25/2014	6,860	1,053(2)(20)
		First lien senior secured loan (\$2,910		4/25/2014	2,834	437(2)(20)

		par due 8/2018) Warrant to purchase up to 225,746 shares of Series B preferred stock		4/25/2014		(2)
					10,394	2,126
OmniSYS Acquisition Corporation, OmniSYS, LLC, and OSYS Holdings, LLC(25)	Provider of technology-enabled solutions to pharmacies	First lien senior secured loan (\$12,288 par due 11/2018)	8.50% (Libor + 7.50%/Q)	11/21/2013	12,288	12,288(3)(21)
OSTS Holdings, ELC(23)		First lien senior secured loan (\$6,906 par due 11/2018)	8.50% (Libor + 7.50%/Q)	11/21/2013	6,906	6,906(4)(21)
		Limited liability company membership interest (1.57%)		11/21/2013	1,000	1,197(2)
					20,194	20,391
Patterson Medical Supply, Inc.	Distributor of rehabilitation supplies and equipment	Second lien senior secured loan (\$19,000 par due 8/2023)	8.75% (Libor + 7.75%/Q)	9/2/2015	18,816	18,430(2)(21)
PerfectServe, Inc.(25)	Communications software platform provider for hospitals	First lien senior secured loan (\$9,000 par due 3/2020)	9.00% (Libor + 8.00%/M)	9/15/2015	8,661	9,000(2)(21)
	and physician practices	First lien senior secured loan (\$2,000 par due 7/2020)	9.00% (Libor + 8.00%/M)	9/15/2015	1,960	2,000(2)(21)
		Warrant to purchase up to 28,428 units of Series C preferred stock		9/15/2015	180	211(2)
		]	F-8			

Company(1)	Business Description	Investment Warrant to purchase up to 34,113 units of Series C preferred stock	Interest(6)(12)	Acquisition Date 12/26/2013	Amortized Cost	Fair Value 253(2)	Percentage of Net Assets
					10,801	11,464	
PhyMED Management LLC	Provider of anesthesia services	Second lien senior secured loan (\$47,239 par due 5/2021)	9.75% (Libor + 8.75%/Q)	12/18/2015	46,516	46,294(2)(21)	
Physiotherapy Associates Holdings, Inc.	Physical therapy provider	Class A common stock (100,000 shares)		12/13/2013	3,090	8,900	
POS I Corp. (fka Vantage Oncology, Inc.)	Radiation oncology care provider	Common stock (62,157 shares)		2/3/2011	4,670	935(2)	
Reed Group Holdings, LLC	Medical disability management services provider	Equity interests		4/1/2010		(2)	
Respicardia, Inc.	Developer of implantable therapies to improve cardiovascular health	Warrant to purchase up to 99,094 shares of Series C preferred stock		6/28/2012	38	28(2)	
Sage Products Holdings III, LLC	Patient infection control and preventive care solutions provider	Second lien senior secured loan (\$108,679 par due 6/2020)	9.25% (Libor + 8.00%/Q)	12/13/2012	108,513	108,679(2)(21)	
Sarnova HC, LLC, Tri-Anim Health Services, Inc., and BEMS Holdings, LLC	Distributor of emergency medical service and respiratory products	Second lien senior secured loan (\$60,000 par due 9/2018)	8.75% (Libor + 8.00%/M)	6/30/2014	60,000	60,000(2)(21)	
SurgiQuest, Inc.	Medical device manufacturer	Warrant to purchase up to 54,672 shares of Series D-4 convertible preferred stock		9/28/2012		331(2)	
Transaction Data Systems, Inc.	Pharmacy management software provider	Second lien senior secured loan (\$27,500 par due 6/2022)	9.25% (Libor + 8.25%/Q)	6/15/2015	27,500	26,950(2)(21)	
U.S. Anesthesia Partners, Inc.	Anesthesiology service provider	Second lien senior secured loan (\$23,500 par due	10.25% (Libor + 9.25%/Q)	12/14/2015	23,500	23,500(2)(21)	
		9/2020) Second lien senior secured loan (\$50,000 par due 9/2020)	10.25% (Libor + 9.25%/Q)	9/24/2014	50,000	50,000(2)(21)	
					73,500	73,500	
Urgent Cares of America Holdings I, LLC and FastMed Holdings I, LLC(25)	Operator of urgent care clinics	First lien senior secured loan (\$14,000 par due 12/2022)	7.00% (Libor + 6.00%/M)	12/1/2015	14,000	13,860(2)(21)(2	8)

		First lien senior secured loan (\$54,725 par due 12/2022)	7.00% (Libor + 6.00%/M)	12/1/2015	54,725	54,178(2)(21)(28)	
		Preferred units (6,000,000 units)		6/11/2015	6,000	6,412	
		Series A common units (2,000,000 units)		6/11/2015	2,000	1,828	
		Series C common units (800,507 units)		6/11/2015		589	
					76,725	76,867	
VistaPharm, Inc. and Vertice Pharma UK Parent Limited	Manufacturer and distributor of generic pharmaceutical	First lien senior secured loan (\$20,000 par due	8.00% (Base Rate + 4.50%/Q)	12/21/2015	20,000	20,000(21)	
	products	12/2021) Preferred shares (40,662 shares)		12/21/2015	407	407(9)	
					20,407	20,407	
Young Innovations, Inc.	Dental supplies and equipment manufacturer	Second lien senior secured loan (\$45,000 par due 7/2019)	9.00% (Libor + 8.00%/Q)	5/30/2014	45,000	45,000(2)(21)	
					1,326,411	1,325,821	25.63%
			F-9				

Company(1) Other Services	Business Description	Investment	Interest(6)(12)	Acquisition Date	Amortized Cost	Fair Value	Percentage of Net Assets
American Residential Services L.L.C.	Heating, ventilation and air conditioning services provider	Second lien senior secured loan (\$50,000 par due 12/2021)	9.00% (Libor + 8.00%/Q)	6/30/2014	49,600	50,000(2)(21)	
Community Education Centers, Inc. and CEC Parent Holdings LLC(8)	Offender re-entry and in-prison treatment services provider	First lien senior secured loan (\$13,949 par due 12/2017)	6.25% (Libor + 5.25%/Q)	12/10/2010	13,949	13,949(2)(13)(21	)
	•	First lien senior secured loan (\$337 par due 12/2017)	7.75% (Base Rate + 4.25%/Q)	12/10/2010	337	337(2)(13)(21	)
		Second lien senior secured loan (\$21,895 par due 6/2018)	15.42% (Libor + 15.00%/Q)	12/10/2010	21,895	21,895(2)	
		Class A senior preferred units (7,846 units)		3/27/2015	9,384	9,467(2)	
		Class A junior preferred units (26,154 units)		3/27/2015	20,168	12,080(2)	
		Class A common units (134 units)		3/27/2015		(2)	
					65,733	57,728	
Competitor Group, Inc. and Calera XVI, LLC(25)	Endurance sports media and event operator	First lien senior secured revolving loan (\$4,950 par due 11/2018)		11/30/2012	4,950	3,713(2)(20)	
		First lien senior secured loan (\$52,349 par due 11/2018)		11/30/2012	52,216	39,262(2)(20)	
		Membership units (2,522,512 units)		11/30/2012	2,523	(2)	
					59,689	42,975	
Crown Health Care Laundry Services, Inc. and Crown Laundry Holdings, LLC(7)(25)	Provider of outsourced healthcare linen management solutions	First lien senior secured revolving loan (\$500 par due 3/2019)	7.25% (Libor + 6.00%/Q)	3/13/2014	500	500(2)(21)(24	)
		First lien senior secured loan (\$23,371 par due 3/2019)	7.25% (Libor + 6.00%/Q)	3/13/2014	23,371	23,371(3)(21)	
		Class A preferred units (2,475,000 units)		3/13/2014	2,475	3,522(2)	
		Class B common units (275,000 units)		3/13/2014	275	391(2)	
					26,621	27,784	
Dwyer Acquisition Parent, Inc. and TDG Group Holding Company	Operator of multiple franchise concepts primarily related to home maintenance or	Senior subordinated loan (\$31,500 par due 2/2020)	11.00%	6/12/2015	31,500	31,500(2)	
	repairs	Senior subordinated loan (\$52,670 par due 2/2020)	11.00%	8/15/2014	52,670	52,670(2)	
		Common stock (32,843 shares)		8/15/2014	3,378	4,113(2)	

					87,548	88,283
Massage Envy, LLC(25)	Franchisor in the massage industry	First lien senior secured loan (\$8,017	8.50% (Libor + 7.25%/Q)	9/27/2012	8,017	8,017(2)(21)
		par due 9/2018) First lien senior secured loan (\$46,434	8.50% (Libor + 7.25%/Q)	9/27/2012	46,434	46,434(3)(21)
		par due 9/2018) First lien senior secured loan (\$19,469	8.50% (Libor + 7.25%/Q)	9/27/2012	19,469	19,469(4)(21)
		par due 9/2018) Common stock (3,000,000 shares)		9/27/2012	3,000	5,077(2)
					76,920	78,997
McKenzie Sports Products, LLC(25)	Designer, manufacturer and distributor of hunting-related	First lien senior secured loan (\$39,500 par due 9/2020)	6.75% (Libor + 5.75%/M)	9/18/2014	39,500	37,920(2)(14)(21)
	supplies	First lien senior secured loan (\$45,000 par due 9/2020)	6.75% (Libor + 5.75%/M)	9/18/2014	45,000	43,200(3)(14)(21)
					84,500	81,120
OpenSky Project, Inc. and OSP Holdings, Inc.	Social commerce platform operator	First lien senior secured loan (\$2,100	10.00%	6/4/2014	2,083	2,100(2)
		par due 9/2017) Warrant to purchase up to 159,496 shares of Series D preferred stock		6/29/2015	48	(2)
					2,131	2,100
			F-10			

Company(1) Osmose Holdings, Inc.	Business Description Provider of structural integrity management services to transmission and distribution infrastructure	Investment Second lien senior secured loan (\$25,000 par due 8/2023)	Interest(6)(12) 8.75% (Libor + 7.75%/Q)	Acquisition Date 9/3/2015	Amortized Cost 24,521	Fair Value 24,250(2)(21)	Percentage of Net Assets
PODS, LLC	Storage and warehousing	Second lien senior secured loan (\$17,500 par due 2/2023)	9.25% (Libor + 8.25%/Q)	2/2/2015	17,343	17,500(2)(21)	
Spin HoldCo Inc.	Laundry service and equipment provider	Second lien senior secured loan (\$140,000 par due 5/2020)	8.00% (Libor + 7.00%/Q)	5/14/2013	140,000	131,600(2)(21)	
Surface Dive, Inc.	SCUBA diver training and certification provider	Second lien senior secured loan (\$53,686 par due 1/2022)	9.00% (Libor + 8.00%/Q)	7/28/2015	53,686	53,686(2)(21)	
	certification provider	Second lien senior secured loan (\$72,000 par due 1/2022)	10.25% (Libor + 9.25%/Q)	1/29/2015	71,612	72,000(2)(21)	
					125,298	125,686	
TWH Water Treatment Industries, Inc., TWH Filtration Industries, Inc. and TWH Infrastructure	Wastewater infrastructure repair, treatment and filtration holding	First lien senior secured loan (\$2,240 par due 10/2019)	10.25% (Libor + 9.25%/Q)	10/10/2014	2,240	2,218(2)(21)	
Industries, Inc.(25)	company	First lien senior secured loan (\$36,400 par due 10/2019)	10.25% (Libor + 9.25%/Q)	10/10/2014	36,400	36,036(3)(21)	
					38,640	38,254	
U.S. Security Associates Holdings, Inc	Security guard service provider	Senior subordinated loan (\$25,000 par due 7/2018)	11.00%	11/24/2015	25,000	25,000(2)	
WASH Multifamily Acquisition Inc. and Coinamatic Canada Inc.	Laundry service and equipment provider	Second lien senior secured loan (\$3,726	8.00% (Libor + 7.00%/Q)	5/14/2015	3,657	3,540(2)(21)	
Comamatic Canada inc.		par due 5/2023) Second lien senior secured loan (\$21,274 par due 5/2023)	8.00% (Libor + 7.00%/Q)	5/14/2015	20,880	20,210(2)(21)	
					24,537	23,750	
					848,081	815,027	15.75%
<b>Consumer Products</b>							
Feradyne Outdoors, LLC and Bowhunter Holdings, LLC	Provider of branded archery and bowhunting accessories	First lien senior secured loan (\$4,500 par due 3/2019)	4.00% (Libor + 3.00%/Q)	4/24/2014	4,500	4,365(2)(21)	
		First lien senior secured loan (\$9,500 par due 3/2019)	6.55% (Libor + 5.55%/Q)	4/24/2014	9,500	9,120(2)(18)(21)	1
		First lien senior secured loan (\$6,742	4.00% (Libor + 3.00%/Q)	4/24/2014	6,742	6,540(2)(21)	

		par due 3/2019) First lien senior secured loan (\$50,100 par due 3/2019) Common units (373 units)	6.55% (Libor + 5.55%/Q)	4/24/2014 4/24/2014	50,100 3,733	48,096(3)(18)(21) 3,390(2)
					74,575	71,511
Indra Holdings Corp.	Designer, marketer, and distributor of rain and cold weather products	Second lien senior secured loan (\$80,000 par due 11/2021)	8.50% (Libor + 7.50%/Q)	5/1/2014	78,987	72,000(2)(21)
Matrixx Initiatives, Inc. and Wonder Holdings Acquisition Corp.	Developer and marketer of OTC healthcare products	Warrant to purchase up to 1,654,678 shares of common stock Warrant to purchase up to 1,120 shares of preferred stock		7/27/2011 7/27/2011		505(2) 1,342(2)
			F-11			1,847

Company(1)	Business Description	Investment	Interest(6)(12)	Acquisition Date	Amortized Cost	I Fair Value	Percentage of Net Assets
Oak Parent, Inc.	Manufacturer of athletic apparel	First lien senior secured loan (\$2,586 par due 4/2018) First lien senior secured loan (\$8,232 par due 4/2018)	7.61% (Libor + 7.00%/Q) 7.61% (Libor + 7.00%/Q)	4/2/2012 4/2/2012	2,582 8,216	2,586(3)(21) 8,232(4)(21)	
					10,798	10,818	
PG-ACP Co-Invest, LLC	Supplier of medical uniforms, specialized medical footwear and accessories	Class A membership units (1,000,0000 units)		8/29/2012	1,000	1,937(2)	
Plantation Products, LLC, Seed Holdings, Inc. and Flora Parent, Inc.	Provider of branded lawn and garden products	Second lien senior secured loan (\$66,000 par due 6/2021)	9.54% (Libor + 8.54%/Q)	12/23/2014	65,683	66,000(2)(21)	
Piota Faicht, file.	products	Common stock (30,000 shares)		12/23/2014	3,000	4,138(2)	
					68,683	70,138	
SHO Holding I Corporation	Manufacturer and distributor of slip resistant footwear	Second lien senior secured loan (\$100,000 par due 4/2023)	9.50% (Libor + 8.50%/Q)	10/27/2015	97,497	98,000(2)(21)	
Shock Doctor, Inc. and Shock Doctor Holdings, LLC(7)	Developer, marketer and distributor of sports protection equipment and	Second lien senior secured loan (\$89,425 par due 10/2021)	11.50% (Libor + 10.50%/Q)	4/22/2015	89,425	89,425(2)(21)	
	accessories	Class A preferred units		3/14/2014	5,000	5,299(2)	
	(50,000 units) Class C preferred units (50,000 units)	Class C preferred units		4/22/2015	5,000	5,299(2)	
					99,425	100,023	
The Hygenic Corporation	Designer, manufacturer and marketer of branded wellness products	Second lien senior secured loan (\$70,000 par due 4/2021)	9.75% (Libor + 8.75%/Q)	2/27/2015	70,000	68,600(2)(21)	
The Step2 Company, LLC(8)	Toy manufacturer	Second lien senior secured loan (\$27,583	10.00%	4/1/2010	27,484	27,583(2)	
		par due 9/2019) Second lien senior secured loan (\$4,500 par due 9/2019)	10.00%	3/13/2014	4,500	4,500(2)	
		Second lien senior secured loan (\$43,196 par due 9/2019)		4/1/2010	30,802	12,527(2)(20)	
		Common units (1,116,879 units)		4/1/2011	24		
		Class B common units (126,278,000 units)		10/30/2014		(2)	
	Warrant to purch	Warrant to purchase up to 3,157,895 units		4/1/2010			
					62,810	44,610	
				12/11/2014	55,090	55,576(2)(21)	

Varsity Brands Holding Co., Inc., Hercules Achievement, Inc., Hercules Achievement Holdings, Inc. and Hercules VB Holdings, Inc. Leading Second lien senio manufacturer and secured loan (\$55 distributor of textiles, apparel & luxury goods

Second lien senior 9.75% secured loan (\$55,576 (Libor + 8.75%/Q) par due 12/2022)

Second lien senior 9.75% 12/11/2014 90,901 91,697(2)(21) secured loan (\$91,697 (Libor + 8.75%/Q)par due 12/2022) Common stock 12/11/2014 3,353 4,372(2) (3,353,370 shares) Common stock 12/11/2014 4,147 5,406(2) (3,353,371 shares) 153,491 157,051

717,266

696,535

F-12

13.46%

Company(1)	<b>Business Description</b>	Investment	Interest(6)(12)	Acquisition Date	Amortized Cost	Fair Value	Percentage of Net Assets
Power Generation Alphabet Energy, Inc.	Technology developer to convert waste-heat into electricity	First lien senior secured loan (\$3,900 par due 7/2017)	9.62%	12/16/2013	3,773	3,900(2)	
	electricity	Series B preferred stock		2/26/2014	250	400(2)	
		(74,449 shares) Warrant to purchase up to 59,524 units of Series B preferred stock		12/16/2013	146	120(2)	
					4,169	4,420	
Bicent (California) Holdings LLC	Gas turbine power generation facilities operator	Senior subordinated loan (\$49,507 par due 2/2021)	8.25% (Libor + 7.25%/Q)	2/6/2014	49,507	49,507(2)(21)	
Brush Power, LLC	Gas turbine power generation facilities	First lien senior secured loan (\$44,863 par due 8/2020)	6.25% (Libor + 5.25%/Q)	8/1/2013	44,863	44,863(2)(21)	
	operator	First lien senior secured loan (\$500 par due 8/2020)	7.75% (Base Rate + 4.25%/Q)	8/1/2013	500	500(2)(21)	
		First lien senior secured loan (\$2,271 par due 8/2020)	6.25% (Libor + 5.25%/Q)	8/1/2013	2,271	2,271(2)(21)	
		First lien senior secured loan (\$6 par due 8/2020)	7.75% (Base Rate + 4.25%/Q)	8/1/2013	6	6(2)(21)	
		First lien senior secured loan (\$9,720 par due 8/2020)	6.25% (Libor + 5.25%/Q)	8/1/2013	9,720	9,720(4)(21)	
		First lien senior secured loan (\$108 par due 8/2020)	7.75% (Base Rate + 4.25%/Q)	8/1/2013	108	108(4)(21)	
					57,468	57,468	
CPV Maryland Holding Company II, LLC	Gas turbine power generation facilities operator	Senior subordinated loan (\$44,460 par due 12/2020)	5.00% Cash, 5.00% PIK	8/8/2014	44,460	41,348(2)	
	ореганог	Warrant to purchase up to 4 units of common stock		8/8/2014		200(2)	
					44,460	41,548	
DESRI VI Management Holdings, LLC	Wind power generation facility	Senior subordinated loan (\$25,000 par due	9.75%	12/24/2014	25,000	25,000(2)	
	operator	12/2021) Non-Controlling units (10.0 units)		12/24/2014	1,483	1,378(2)	
					26,483	26,378	
Grant Wind Holdings II, LLC	Wind power generation facility	Senior subordinated loan (\$23,400 par due 7/2016)	10.00%	9/8/2015	23,400	23,400(2)	
Green Energy Partners, Stonewall LLC and Panda Stonewall Intermediate Holdings II LLC	Gas turbine power generation facilities operator	First lien senior secured loan (\$25,000 par due 11/2021)	6.50% (Libor + 5.50%/Q)	11/13/2014	24,753	23,000(2)(21)	

		Senior subordinated loan (\$18,508 par due 12/2021)	8.00% Cash, 5.25% PIK	11/13/2014	18,508	17,398(2)
		Senior subordinated loan (\$86,519 par due 12/2021)	8.00% Cash, 5.25% PIK	11/13/2014	86,519	81,328(2)
					129,780	121,726
Joule Unlimited Technologies, Inc. and Stichting Joule Global Foundation(25)	Renewable fuel and chemical production developer	First lien senior secured loan (\$10,000 par due 10/2018)	10.00% (Libor + 9.00%/M)	3/31/2015	9,881	10,000(2)(21)
Toundation(23)		Warrant to purchase up to 32,051 shares of Series C-2 preferred stock		7/25/2013		13(2)(9)
					9,881	10,013
La Paloma Generating Company, LLC	Natural gas fired, combined cycle plant operator	Second lien senior secured loan (\$10,000 par due 2/2020)		2/20/2014	9,469	3,000(2)(20)
Moxie Liberty LLC	Gas turbine power generation facilities operator	First lien senior secured loan (\$35,000 par due 8/2020)	7.50% (Libor + 6.50%/Q)	8/21/2013	34,714	33,250(2)(21)

F-13

Company(1) Moxie Patriot LLC	Business Description Gas turbine power generation facilities operator	Investment First lien senior secured loan (\$35,000 par due 12/2020)	Interest(6)(12) 6.75% (Libor + 5.75%/Q)	Acquisition Date 12/19/2013	Amortized Cost 34,720	Fair Value 32,550(2)(21)	Percentage of Net Assets
Panda Power Annex Fund Hummel Holdings II LLC	Gas turbine power generation facilities operator	Senior subordinated loan (\$73,566 par due 10/2016)	12.00% PIK	10/27/2015	73,068	73,566(2)	
Panda Sherman Power, LLC	Gas turbine power generation facilities operator	First lien senior secured loan (\$32,104 par due 9/2018)	9.00% (Libor + 7.50%/Q)	9/14/2012	32,104	28,893(2)(21)	
Panda Temple Power II, LLC	Gas turbine power generation facilities operator	First lien senior secured loan (\$20,000 par due 4/2019)	7.25% (Libor + 6.00%/Q)	4/3/2013	19,887	17,800(2)(21)	
Panda Temple Power, LLC	Gas turbine power generation facilities operator	First lien senior secured loan (\$24,813 par due 3/2022)	7.25% (Libor + 6.25%/Q)	3/6/2015	23,654	22,083(2)(21)	
PERC Holdings 1 LLC	Operator of recycled energy, combined heat and power, and energy efficiency facilities	Class B common units (21,653,543 units)		10/20/2014	21,654	23,299(2)	
					594,418	568,901	11.00%
Manufacturing							
Cambrios Technologies Corporation	Nanotechnology-based solutions for electronic devices and computers	Warrant to purchase up to 400,000 shares of Series D-4 convertible preferred stock		8/7/2012		13(2)	
Chariot Acquisition, LLC(25)	Distributor and designer of aftermarket golf cart parts and accessories	First lien senior secured loan (\$59,318 par due 9/2021)	7.25% (Libor + 6.25%/Q)	9/30/2015	59,318	59,318(2)(21)(28)	)
Component Hardware Group, Inc.(25)	Commercial equipment	First lien senior secured revolving loan (\$2,241 par due 7/2019)	5.50% (Libor + 4.50%/Q)	7/1/2013	2,241	2,218(2)(21)	
		First lien senior secured loan (\$8,062 par due 7/2019)	5.50% (Libor + 4.50%/Q)	7/1/2013	8,062	7,982(4)(21)	
					10,303	10,200	
Harvey Tool Company, LLC and Harvey Tool Holding, LLC(25)	Cutting tool provider to the metalworking industry	Senior subordinated loan (\$27,925 par due 9/2020)	11.00%	8/13/2015	27,925	27,925(2)	
C( -)		Class A membership units (750 units)		3/28/2014	896	1,444(2)	
					28,821	29,369	

Ioxus, Inc.	Energy storage devices	First lien senior secured loan (\$10,168 par due 11/2017) Warrant to purchase up to 717,751 shares of Series AA preferred stock	10.00% Cash, 2.00% PIK	4/29/2014 4/29/2014	9,957	8,643(2)
					9,957	8,643
KPS Global LLC	Walk-in cooler and freezer systems	First lien senior secured loan (\$50,000 par due 12/2020)	9.63% (Libor + 8.63%/Q)	12/4/2015	50,000	50,000(2)(21)
MacLean-Fogg Company and MacLean-Fogg Holdings, L.L.C.	Manufacturer and supplier for the power utility and automotive markets worldwide	Senior subordinated loan (\$96,992 par due 10/2025)	10.50% Cash, 3.00% PIK	10/31/2013	96,992	96,992(2)
	markets worldwide	Preferred units (70,183 units)	4.50% Cash, 9.25% PIK	10/9/2015	70,782	70,782
					167,774	167,774
			F-14			

Company(1) MWI Holdings, Inc.	Business Description Engineered springs, fasteners, and other precision components	Investment First lien senior secured loan (\$14,164 par due 3/2019)	Interest(6)(12) 7.375% (Libor + 6.125%/Q)	Acquisition Date 10/30/2015	Amortized Cost 14,164	Fair Value 14,164(2)(21)	Percentage of Net Assets
		First lien senior secured loan (\$28,102 par due 3/2019)	9.375% (Libor + 8.125%/Q)	6/15/2011	28,102	28,102(3)(21)	
		First lien senior secured loan (\$19,879 par due 3/2019)	9.375% (Libor + 8.125%/Q)	6/15/2011	19,879	19,879(4)(21)	
					62,145	62,145	
Niagara Fiber Intermediate Corp.(25)	Insoluble fiber filler products	First lien senior secured revolving loan (\$1,881 par due 5/2018)	6.75% (Libor + 5.50%/Q)	5/8/2014	1,870	1,505(2)(21)	
		First lien senior secured loan (\$1,430 par due 5/2018)	6.75% (Libor + 5.50%/Q)	5/8/2014	1,421	1,144(2)(21)	
		First lien senior secured loan (\$13,649 par due 5/2018)	6.75% (Libor + 5.50%/Q)	5/8/2014	13,567	10,919(2)(21)	
					16,858	13,568	
Nordco Inc.(25)	Railroad maintenance-of-way machinery	First lien senior secured revolving loan (\$3,750 par due 8/2020)	8.75% (Base Rate + 5.25%/Q)	8/26/2015	3,750	3,713(2)(21)	
		First lien senior secured loan (\$70,250 par due 8/2020)	7.25% (Libor + 6.25%/Q)	8/26/2015	70,250	69,548(2)(21)(28	)
		First lien senior secured loan (\$188 par due 8/2020)	8.75% (Base Rate + 5.25%/Q)	8/26/2015	188	186(2)(21)(28	)
					74,188	73,447	
Pelican Products, Inc.	Flashlights	Second lien senior secured loan (\$40,000 par due 4/2021)	9.25% (Libor + 8.25%/Q)	4/11/2014	39,955	38,400(2)(21)	
Saw Mill PCG Partners LLC	Metal precision engineered components	Common units (1,000 units)		1/30/2007	1,000	(2)	
SI Holdings, Inc.	Elastomeric parts, mid-sized composite structures, and composite tooling	Common stock (1,500 shares)		5/30/2014	1,500	1,483(2)	
TPTM Merger Corp.(25)	Time temperature indicator products	First lien senior secured revolving loan (\$750 par due 9/2018)	7.25% (Libor + 6.25%/Q)	9/12/2013	750	743(2)(21)	
		First lien senior secured loan	9.42% (Libor + 8.42%/Q)	9/12/2013	22,000	21,780(3)(21)	

	J	(#22.000 I					
		(\$22,000 par due 9/2018) First lien senior secured loan (\$10,000 par due 9/2018)	9.42% (Libor + 8.42%/Q)	9/12/2013	10,000	9,900(4)(21)	
					32,750	32,423	
					554,569	546,783	10.57%
Business Services							
2329497 Ontario Inc.(9)	Outsourced data center infrastructure and related services provider	Second lien senior secured loan (\$42,480 par due 6/2019)	10.50% (Libor + 9.25%/M)	12/13/2013	43,096	26,023(2)(21)	
Brandtone Holdings Limited(9)(25)	Mobile communications and marketing services provider	First lien senior secured loan (\$5,674 par due 11/2018)	9.50% (Libor + 8.50%/M)	5/11/2015	5,532	5,674(2)(21)	
	provider	First lien senior secured loan (\$3,296	9.50% (Libor + 8.50%/M)	5/11/2015	3,209	3,296(2)(21)	
		par due 1/2019) Warrant to purchase up to 115,002 units of Series Three participating convertible preferred ordinary shares		5/11/2015		1(2)	
					8,741	8,971	
			F-15				

Company(1) CallMiner, Inc.	Business Description Provider of cloud-based conversational analytics solutions	Investment First lien senior secured loan (\$3,515 par due 5/2018)	Interest(6)(12) 10.00%	Acquisition Date 7/23/2014	Amortized Cost 3,499	Fair Value 3,515(2)	Percentage of Net Assets
		First lien senior secured loan (\$1,939 par due 9/2018)	10.00%	7/23/2014	1,929	1,939(2)	
		Warrant to purchase up to 2,350,636 shares of Series 1 preferred stock		7/23/2014		(2)	
					5,428	5,454	
CIBT Holdings, Inc. and CIBT Investment Holdings, LLC(25)	Expedited travel document processing services	Class A shares (2,500 shares)		12/15/2011	2,500	4,563(2)	
CMW Parent LLC (fka Black Arrow, Inc.)	Multiplatform media firm	Series A units (32 units)		9/11/2015		(2)	
Command Alkon, Incorporated and CA Note Issuer, LLC	Software solutions provider to the ready-mix concrete industry	Second lien senior secured loan (\$10,000 par due 8/2020)	9.25% (Libor + 8.25%/Q)	9/28/2012	10,000	10,000(2)(21)	
	industry	Second lien senior secured loan (\$11,500 par due 8/2020)	9.25% (Libor + 8.25%/Q)	9/28/2012	11,500	11,500(2)(21)	
		Second lien senior secured loan (\$26,500 par due 8/2020) Senior subordinated loan (\$20,301 par due 8/2021)	9.25% (Libor + 8.25%/Q)	9/28/2012	26,500	26,500(2)(21)	
			14.00% PIK	8/8/2014	20,301	20,301(2)	
					68,301	68,301	
Compuware Parent, LLC	Web and mobile cloud performance testing and monitoring services	Class A-1 common stock (4,132 units)		12/15/2014	2,250	2,038(2)	
	provider	Class B-1 common stock (4,132 units)		12/15/2014	450	408(2)	
		Class C-1 common stock (4,132 units)		12/15/2014	300	272(2)	
		Class A-2 common stock (4,132 units)		12/15/2014		(2)	
		Class B-2 common stock (4,132 units)		12/15/2014		(2)	
		Class C-2 common stock (4,132 units)		12/15/2014		(2)	
					3,000	2,718	
Directworks, Inc. and Co-Exprise Holdings, Inc.(25)	Provider of cloud-based software solutions for direct materials sourcing and supplier management for	First lien senior secured loan (\$2,333 par due 4/2018)	10.25% (Libor + 9.25%/M)	12/19/2014	2,333	2,287(2)(21)	
	manufacturers			12/19/2014		(2)	

		Warrant to purchase up to 1,875,000 shares of Series 1 preferred stock				
					2,333	2,287
DTI Holdco, Inc. and OPE DTI Holdings, Inc.	Provider of legal process outsourcing and managed services	First lien senior secured loan (\$990 par due 8/2020)	5.75% (Libor + 4.75%/Q)	8/19/2014	990	950(2)(21)
	and managed services	Class A common stock (7,500 shares)		8/19/2014	7,500	6,361(2)
		Class B common stock (7,500 shares)		8/19/2014		(2)
					8,490	7,311
EN Engineering, L.L.C.(25)	Engineering and consulting services to natural gas, electric power and other energy & industrial	First lien senior secured loan (\$2,568 par due 6/2021)	8.50% (Base Rate + 5.00%/Q)	6/30/2015	2,568	2,568(2)(21)(28)
	end markets	First lien senior secured loan (\$22,368 par due 6/2021)	7.00% (Libor + 6.00%/Q)	6/30/2015	22,229	22,368(2)(21)(28)
					24,797	24,936
			F-16		•	

Company(1) Faction Holdings, Inc. and The Faction Group LLC (fka PeakColo Holdings, Inc.)(25)	Business Description Wholesaler of cloud-based software applications and services	Investment First lien senior secured revolving loan (\$2,000 par due 11/2017)	Interest(6)(12) 7.75% (Base Rate + 4.25%/Q)	Acquisition Date 11/3/2014	Amortized Cost 2,000	Fair Value 2,000(2)(21)	Percentage of Net Assets
Holdings, Inc.)(23)	Scrvices	First lien senior secured loan (\$4,000	9.75% (Libor + 8.75%/Q)	11/3/2014	3,932	4,000(2)(21)	
		par due 5/2019) First lien senior secured loan (\$3,000	9.75% (Libor + 8.75%/Q)	12/3/2015	3,000	3,000(2)(21)	
		par due 12/2019) Warrant to purchase up to 1,481 shares of Series A preferred stock		12/3/2015		(2)	
		Warrant to purchase up to 2,037 shares of Series A preferred stock		11/3/2014	93	147(2)	
					9,025	9,147	
First Insight, Inc.	Software company providing merchandising and pricing solutions to companies worldwide	Warrant to purchase up to 122,827 units of Series C preferred stock		3/20/2014		13(2)	
HCPro, Inc. and HCP Acquisition	Healthcare compliance advisory services	Senior subordinated loan (\$9,810 par due		3/5/2013	2,691	(2)(20)	
Holdings, LLC(8)		5/2015) Class A units (14,293,110 units)		6/26/2008	12,793	(2)	
					15,484		
iControl Networks, Inc. and uControl Acquisition, LLC	Software and services company for the connected home market	Second lien senior secured loan (\$20,000 par due 3/2019)	9.50% (Libor + 8.50%/Q)	2/19/2015	19,684	20,075(2)(19)(21	)
		Warrant to purchase up to 385,616 shares of Series D preferred stock		2/19/2015		173(2)	
					19,684	20,248	
IfByPhone Inc.	Voice-based marketing automation software provider	Warrant to purchase up to 124,300 shares of Series C preferred stock		10/15/2012	88	71(2)	
Interactions Corporation	Developer of a speech recognition software based customer interaction	Second lien senior secured loan (\$2,500 par due 7/2019)	9.85% (Libor + 8.85%/Q)	6/16/2015	2,196	2,500(2)(21)	
	system	Second lien senior secured loan (\$22,500	9.85% (Libor + 8.85%/Q)	6/16/2015	22,155	22,500(5)(21)	
		par due 7/2019) Warrant to purchase up to 68,187 shares of Series G-3 convertible preferred stock		6/16/2015	303	303(2)	

					24,654	25,303
Investor Group Services, LLC(7)	Business consulting for private equity and corporate clients	Limited liability company membership interest (5.17% interest)		6/22/2006		360
iPipeline, Inc., Internet Pipeline, Inc. and iPipeline Holdings, Inc.(25)	Provider of software solutions to the insurance and financial services industry	First lien senior secured loan (\$11,970 par due 8/2022)	8.25% (Libor + 7.25%/Q)	8/4/2015	11,970	11,970(2)(21)
	,	First lien senior secured loan (\$44,888 par due 8/2022)	8.25% (Libor + 7.25%/Q)	8/4/2015	44,888	44,888(3)(21)
		First lien senior secured loan (\$14,963 par due 8/2022)	8.25% (Libor + 7.25%/Q)	8/4/2015	14,963	14,963(4)(21)
		Preferred stock (1,485 shares)		8/4/2015	1,485	1,912(2)
		Common stock (647,542 shares)		8/4/2015	15	(2)
					73,321	73,733
IronPlanet, Inc.	Online auction platform provider for used heavy equipment	Warrant to purchase to up to 133,333 shares of Series C preferred stock		9/24/2013	214	214(2)
			F-17			

Company(1)	<b>Business Description</b>	Investment	Interest(6)(12)	Acquisition Date	Amortized Cost	Fair Value	Percentage of Net Assets
Itel Laboratories, Inc.(25)	Data services provider for building materials to property insurance industry	Preferred units (1,798,391 units)		6/29/2012	1,000	1,183(2)	
Market Track Holdings, LLC	Business media consulting services company	Preferred stock (1,685 shares)		12/13/2013	2,221	2,362	
	company	Common stock (16,251 shares)		12/13/2013	2,221	2,304	
					4,442	4,666	
Maximus Holdings, LLC	Provider of software simulation tools and related services	Warrant to purchase up to 1,050,013 shares of common stock		12/13/2013			
Ministry Brands, LLC and MB Parent Holdings, LLC(25)	Software and payment services provider to faith-based	First lien senior secured loan (\$1,571 par due 11/2021)	5.25% (Libor + 4.25%/Q)	11/20/2015	1,571	1,571(2)(21)	
	institutions	First lien senior secured loan (\$16,688 par due 11/2021)	10.75% (Libor + 9.75%/Q)	11/20/2015	16,688	16,688(2)(21)	
		First lien senior secured loan (\$34,250 par due 11/2021)	10.75% (Libor + 9.75%/Q)	11/20/2015	33,912	34,250(2)(21)	
		Class A common units (2,000,000 units)		11/20/2015	2,000	2,000	
					54,171	54,509	
Multi-Ad Services, Inc.(7)	Marketing services and software provider	Preferred units (1,725,280 units) Common units		4/1/2010 4/1/2010		404	
		(1,725,280 units)		4/1/2010		404	
MVL Group, Inc.(8)	Marketing research	Senior subordinated		4/1/2010	226	226(2)(20)	
	provider	loan (\$441 par due 7/2012) Common stock (560,716 shares)		4/1/2010		(2)	
		(2 2 3, 1 2 2 2 2 2 2 2 2 2 2 2 2 2 2 2 2 2 2					
					226	226	
NAS, LLC, Nationwide Marketing Group, LLC and Nationwide Administrative Services, Inc.	Buying and marketing services organization for appliance, furniture and consumer electronics dealers	Second lien senior secured loan (\$24,100 par due 12/2021)	9.75% (Libor + 8.75%/Q)	6/1/2015	24,100	23,136(2)(21)	
PHL Investors, Inc., and PHL Holding Co.(8)	Mortgage services	Class A common stock (576 shares)		7/31/2012	3,768	(2)	
Poplicus Incorporated	Business intelligence and market analytics platform provider	First lien senior secured loan (\$5,000 par due 7/2019)	8.50% (Libor + 7.50%/M)	6/25/2015	4,759	4,900(5)(21)	
	platform provider	Warrant to purchase up to 2,402,991 shares of		6/25/2015	125	125(5)	

		Series C preferred stock			4,884	5,025
PowerPlan, Inc. and Project Torque Ultimate Parent Corporation	Fixed asset financial management software provider	Second lien senior secured loan (\$30,000 par due 2/2023)	10.75% (Libor + 9.75%/Q)	2/23/2015	29,742	30,000(2)(21)
Corporation	provider	Second lien senior secured loan (\$50,000 par due 2/2023)	10.75% (Libor + 9.75%/Q)	2/23/2015	49,557	50,000(3)(21)
		Class A common stock		2/23/2015	1,980	2,592(2)
		(1,980 shares) Class B common stock (989,011 shares)		2/23/2015	20	26(2)
					81,299	82,618
Powersport Auctioneer Holdings, LLC	Powersport vehicle auction operator	Common units (1,972 units)		3/2/2012	1,000	1,130(2)
R2 Acquisition Corp.	Marketing services	Common stock (250,000 shares)	F-18	5/29/2007	250	235(2)

Company(1) Rocket Fuel Inc.	Business Description Provider of open and	Investment Common stock	Interest(6)(12)	Acquisition Date 9/9/2014	Amortized Cost	Fair Value 20(2)	Percentage of Net Assets
	integrated software for digital marketing optimization	(11,405 units)				(-/	
Sonian Inc.	Cloud-based email archiving platform	First lien senior secured loan (\$7,500 par due 9/2019)	9.00% (Libor + 8.00%/M)	9/9/2015	7,308	7,350(5)(21)	
		Warrant to purchase up to 169,045 shares of Series C preferred stock		9/9/2015	93	93(5)	
					7,401	7,443	
Talari Networks, Inc.	Networking equipment provider	First lien senior secured loan (\$6,000 par due 12/2018)	9.75% (Libor + 8.75%/M)	8/3/2015	5,901	6,000(5)(21)	
		Warrant to purchase up to 421,052 shares of Series D-1 preferred stock		8/3/2015	50	50(5)	
					5,951	6,050	
TraceLink, Inc.(25)	Supply chain management software provider for the pharmaceutical	First lien senior secured loan (\$4,500 par due 1/2019)	8.50% (Libor + 7.00%/M)	1/2/2015	4,413	4,500(2)(21)	
	industry	Warrant to purchase up to 283,353 shares of Series A-2 preferred stock		1/2/2015	146	1,041(2)	
					4,559	5,541	
Velocity Holdings Corp.	Hosted enterprise resource planning application management services provider	Common units (1,713,546 units)		12/13/2013	4,503	2,966	
WorldPay Group PLC(9)	Payment processing	C2 shares (73,974		10/21/2015	11	44	
	provider	shares) Ordinary shares (1,310,386 shares)		10/21/2015	1,128	5,931	
					1,139	5,975	
					507,889	480,780	9.29%
Financial Services							
AllBridge Financial, LLC(8)	Asset management services	Equity interests		4/1/2010	1,140	8,037	
Callidus Capital Corporation(8)	Asset management services	Common stock (100 shares)		4/1/2010	3,000	1,670	
Ciena Capital LLC(8)(25)	Real estate and small business loan servicer	First lien senior secured revolving loan	6.00%	11/29/2010	14,000	14,000(2)	

		(\$14,000 par due 12/2016) First lien senior secured loan (\$500 par due 12/2016)	12.00%	11/29/2010	500	500(2)	
		First lien senior secured loan (\$5,000 par due 12/2016)	12.00%	11/29/2010	5,000	5,000(2)	
		First lien senior secured loan (\$2,500 par due 12/2016)	12.00%	11/29/2010	2,500	2,500(2)	
		Equity interests		11/29/2010	38,974	20,835(2)	
					60,974	42,835	
Commercial Credit Group, Inc.	Commercial equipment finance and leasing company	Senior subordinated loan (\$28,000 par due 5/2018)	12.75%	5/10/2012	28,000	28,000(2)	
Gordian Acquisition Corp.	Financial services firm	Common stock (526 shares)	F-19	11/30/2012		(2)	

Company(1)	<b>Business Description</b>	Investment	Interest(6)(12)	Acquisition Date	Amortized Cost	Fair Value	Percentage of Net Assets
Imperial Capital Group LLC	Investment services	Class A common units (40,440 units)		5/10/2007	9,832	14,376(2)	
Gloup ELC		2006 Class B common		5/10/2007	2	3(2)	
		units (13,249 units) 2007 Class B common units (1,652 units)		5/10/2007		(2)	
					9,834	14,379	
Ivy Hill Asset Management, L.P.(8)(10)	Asset management services	Member interest (100.00% interest)		6/15/2009	170,961	235,526	
Javlin Three LLC, Javlin Four LLC, and Javlin Five LLC(10)(25)	Asset-backed financial services	First lien senior secured revolving loan (\$50,960 par due 6/2017)	8.48% (Libor + 8.25%/M)	6/24/2014	50,960	50,960(2)	
LSQ Funding Group, L.C. and LM LSQ Investors LLC(10)(25)	Asset based lender	Senior subordinated loan (\$30,000 par due 6/2021)	10.50%	6/25/2015	30,000	30,000(2)	
investors EEC(10)(23)		Membership units (3,000,000 units)		6/25/2015	3,000	2,966	
					33,000	32,966	
					357,869	414,373	8.01%
Education Campus Management Corp. and Campus Management Acquisition Corp.(7)	Education software developer	Preferred stock (485,159 shares)		2/8/2008	10,520	9,315(2)	
Infilaw Holding, LLC(25)	Operator of for-profit	First lien senior		8/25/2011		(23)	
	law schools	secured revolving loan First lien senior secured loan (\$3,626 par due 8/2016) Series A preferred units (124,890 units)	9.50% (Libor + 8.50%/Q)	8/25/2011	3,626	3,626(3)(21)	)
			9.50% (Libor + 8.50%/Q)	8/25/2011	124,890	113,650(2)(21	)
		Series B preferred units (3.91 units)	(	10/19/2012	9,245	9,765(2)	
					137,761	127,041	
Instituto de Banca y Comercio, Inc. & Leeds IV Advisors, Inc.	Private school operator	First lien senior secured loan (\$1,670 par due 12/2018)	10.50% (Libor + 9.00%/Q)	10/31/2015	1,670	1,670(2)(21	)
Advisors, file.		Senior preferred series A-1 shares		10/31/2015	119,422	99,514(2)	
		(163,902 shares) Series B preferred stock (1,750,000		8/5/2010	5,000	(2)	
		shares) Series C preferred stock (2,512,586		6/7/2010	689	(2)	
	s	shares) Common stock (20 shares)		6/7/2010		(2)	
					126,781	101,184	
Lakeland Tours, LLC				6/9/2015	30,750	30,750(2)(21	)

	Educational travel provider	First lien senior secured loan (\$30,750 par due 6/2020) First lien senior secured loan (\$43,967 par due 6/2020) First lien senior secured loan (\$40,362 par due 6/2020) Common stock (5,000 shares)	9.77% (Libor + 8.77%/Q) 9.77% (Libor + 8.77%/Q) 9.77% (Libor + 8.77%/Q)	6/9/2015 6/9/2015 10/4/2011	43,960 40,334 5,000	43,967(2)(21) 40,362(3)(21) 9,742(2)
PIH Corporation(25)	Franchisor of education-based early childhood centers	First lien senior secured revolving loan (\$621 par due 12/2018)	7.00% (Libor + 6.00%/Q)	12/13/2013	621	621(2)(21)
R3 Education, Inc. and EIC Acquisitions Corp.	Medical school operator	Preferred stock (1,977 shares) Common membership interest (15.76% interest) Warrant to purchase up to 27,890 shares		7/30/2008 9/21/2007 12/8/2009	494 15,800	494(2) 25,890(2) (2)
					16,294	26,384

Company(1) Regent Education, Inc.(25)	Business Description Provider of software solutions designed to optimize the financial aid and enrollment processes	Investment First lien senior secured revolving loan (\$1,000 par due 7/2016)	Interest(6)(12) 10.00% (Libor + 8.00%/Q)	Acquisition Date 7/1/2014	Amortized Cost 1,000	Fair Value 960(2)(21)	Percentage of Net Assets
		First lien senior secured loan (\$3,000 par due 1/2018) Warrant to purchase	10.00% (Libor + 8.00%/Q)	7/1/2014 7/1/2014	2,927	2,880(2)(21) 62(2)	
		up to 987,771 shares of Series CC preferred stock					
					3,927	3,902	
Severin Acquisition, LLC(25)	Provider of student information system software solutions to the K-12 education market	Second lien senior secured loan (\$4,154 par due 7/2022)	9.75% (Libor + 8.75%/Q)	10/28/2015	4,073	4,071(2)(21)	
		Second lien senior secured loan (\$15,000 par due 7/2022)	9.25% (Libor + 8.25%/Q)	7/31/2015	14,718	14,550(2)(21)	
					18,791	18,621	
WCI-Quantum Holdings, Inc.	Distributor of instructional products, services and resources	Series A preferred stock (1,272 shares)		10/24/2014	1,000	1,206(2)	
					435,739	413,095	7.99%
Restaurants and Food Services							
ADF Capital, Inc., ADF Restaurant Group, LLC, and ARG Restaurant Holdings, Inc.	Restaurant owner and operator	First lien senior secured loan (\$28,581 par due 12/2018)	9.25% (Libor + 8.25%/Q)	11/27/2006	28,581	25,151(2)(17)(21	)
Holdings, Inc.		First lien senior secured loan (\$10,919 par due	9.25% (Libor + 8.25%/Q)	11/27/2006	10,922	9,609(3)(17)(21	)
		12/2018) Promissory note (\$21,972 par due 12/2023)		11/27/2006	13,770	1,641(2)	
		Warrant to purchase up to 23,750 units of Series D common stock		12/18/2013	24	(2)	
					53,297	36,401	
Benihana, Inc.(25)	Restaurant owner and operator	First lien senior secured revolving loan (\$969 par due 7/2018)	8.25% (Base Rate + 4.75%/Q)	8/21/2012	969	921(2)(21)	
		First lien senior secured loan (\$4,839 par due 1/2019)	7.25% (Libor + 6.00%/Q)	8/21/2012	4,839	4,597(4)(21)	

					5,808	5,518
DineInFresh, Inc.	Meal-delivery provider	First lien senior secured loan (\$7,500 par due 7/2018)	9.75% (Libor + 8.75%/M)	12/19/2014	7,438	7,500(2)(21)
		Warrant to purchase up to 143,079 shares of Series A preferred stock		12/19/2014		4(2)
					7,438	7,504
Garden Fresh Restaurant Corp.(25)	Restaurant owner and operator	First lien senior secured revolving loan (\$1,100 par due 7/2018)	10.50% (Libor + 9.00%/Q)	10/3/2013	1,100	1,100(2)(21)(24)
		First lien senior secured loan (\$40,688 par due 7/2018)	10.50% (Libor + 9.00%/Q)	10/3/2013	40,688	40,688(3)(21)
					41,788	41,788
Global Franchise Group, LLC and GFG Intermediate Holding, Inc.	Worldwide franchisor of quick service restaurants	First lien senior secured loan (\$62,500 par due 12/2019)	10.53% (Libor + 9.53%/Q)	12/18/2014	62,500	62,500(3)(21)
Heritage Food Service Group, Inc. and WCI-HFG Holdings, LLC	Distributor of replacement parts for commercial kitchen	Second lien senior secured loan (\$31,645 par due 10/2022)	9.50% (Libor + 8.50%/Q)	10/20/2015	31,645	31,012(2)(21)
	equipment	Preferred units (3,000,000 units)		10/20/2015	3,000	3,000(2)
					34,645	34,012
			F-21			

Company(1) Orion Foods, LLC(8)	Business Description Convenience food service retailer	Investment First lien senior secured loan (\$7,536 par due 9/2015) Second lien senior secured loan (\$19,420 par due 9/2015) Preferred units (10,000 units) Class A common units (25,001 units) Class B common units (1,122,452 units)	Interest(6)(12)	Acquisition Date 4/1/2010 4/1/2010 10/28/2010 4/1/2010 4/1/2010	Amortized Cost 7,536	(2)(20) (2)(2)(2)	ercentage of Net Assets
					7,536	3,699	
OTG Management, LLC(25)	Airport restaurant operator	First lien senior secured revolving loan (\$2,300 par due 12/2017)	8.75% (Libor + 7.25%/Q)	12/11/2012	2,300	2,300(2)(21)	
		First lien senior secured loan (\$10,756 par due 12/2017)	8.75% (Libor + 7.25%/Q)	12/11/2012	10,756	10,756(2)(21)	
		First lien senior secured loan (\$22,101 par due 12/2017)	8.75% (Libor + 7.25%/Q)	12/11/2012	22,101	22,101(2)(21)	
		First lien senior secured loan (\$24,688	8.75% (Libor + 7.25%/Q)	12/11/2012	24,688	24,688(3)(21)	
		par due 12/2017) Common units		1/5/2011	3,000	11,451(2)	
		(3,000,000 units) Warrant to purchase up to 7.73% of common units		6/19/2008	100	22,843(2)	
					62,945	94,139	
Restaurant Holding Company, LLC	Fast food restaurant operator	First lien senior secured loan (\$36,309 par due 2/2019)	8.75% (Libor + 7.75%/Q)	3/13/2014	36,076	35,219(2)(21)	
					312,033	320,780	6.20%
Oil and Gas Lonestar Prospects, Ltd.	Sand proppant producer and distributor to the oil and natural gas industry	First lien senior secured loan (\$25,286 par due 9/2018)	8.50% (Libor + 6.50% Cash, 1.00% PIK/Q)	9/18/2014	25,286	24,022(2)(21)	
		First lien senior secured loan (\$49,343 par due 9/2018)	8.50% (Libor + 6.50% Cash, 1.00% PIK/Q)	9/18/2014	49,343	46,876(3)(21)	
					74,629	70,898	
Petroflow Energy Corporation	Oil and gas exploration and production company	First lien senior secured loan (\$52,539 par due 7/2017)		7/31/2014	49,269	19,807(2)(20)	
Primexx Energy Corporation	Privately-held oil and gas exploration and production company	Second lien senior secured loan (\$125,000 par due 1/2020)	10.00% (Libor + 9.00%/M)	7/7/2015	124,524	116,250(2)(21)	

UL Holding Co., LLC and Universal Lubricants, LLC(7)	Manufacturer and distributor of re-refined oil products	Second lien senior secured loan (\$12,099 par due 12/2016)	4/30/2012	9	10(2)(20)	
	production	Second lien senior secured loan (\$51,314 par due 12/2016)	4/30/2012	37,043	42,295(2)(20)	
		Second lien senior secured loan (\$5,971 par due 12/2016)	4/30/2012	4,272	4,921(2)(20)	
		Class A common units (533,351 units)	6/17/2011	4,993	(2)	
		Class B-5 common units (272,834 units)	6/17/2011	2,492	(2)	
		Class C common units (758,546 units)	4/25/2008		(2)	
		Warrant to purchase up to 654,045 shares of Class A units	5/2/2014		(2)	
		Warrant to purchase up to 26,072 shares of Class B-1 units	5/2/2014		(2)	
		Warrant to purchase up to 52,143 shares of Class B-2 units	5/2/2014		(2)	
		F-22				

Company(1)	Business Description	Investment	Interest(6)(12)	Acquisition Date	Amortized Cost	Fair Value	ercentage of Net Assets
		Warrant to purchase up to 26,965 shares of Class B-3 units Warrant to purchase up to 73,106 shares of		5/2/2014 5/2/2014		(2)	
		Class B-5 units Warrant to purchase up to 54,263 shares of		5/2/2014		(2)	
		Class B-6 units Warrant to purchase up to 952,095 shares of Class C units		5/2/2014		(2)	
					57,517	57,188	
					305,939	264,143	5.11%
Containers and Packaging							
Charter NEX US Holdings, Inc.	Producer of high-performance specialty films used in flexible packaging	Second lien senior secured loan (\$16,000 par due 2/2023)	9.25% (Libor + 8.25%/Q)	2/5/2015	15,787	15,680(2)(21)	
GS Pretium Holdings, Inc.	Manufacturer and supplier of high performance plastic containers	Common stock (500,000 shares)		6/2/2014	500	479(2)	
ICSH, Inc.(25)	Industrial container manufacturer, reconditioner and servicer	First lien senior secured revolving loan		8/30/2011		(2)(23)	
		Second lien senior secured loan (\$66,000 par due 12/2019)	10.00% (Libor + 9.00%/Q)	12/31/2015	66,000	66,000(2)(21)	
					66,000	66,000	
LBP Intermediate Holdings LLC(25)	Manufacturer of paper and corrugated foodservice packaging	First lien senior secured revolving loan		7/10/2015		(2)(23)	
	166	First lien senior secured loan (\$24,425 par due 7/2020)	6.50% (Libor + 5.50%/Q)	7/10/2015	24,153	24,425(3)(21)	
		First lien senior secured loan (\$193 par due 7/2020)	8.00% (Base Rate + 4.50%/Q)	7/10/2015	191	193(3)(21)	
					24,344	24,618	
Microstar Logistics LLC, Microstar Global Asset Management LLC, and MStar Holding Corporation	Keg management solutions provider	Second lien senior secured loan (\$142,500 par due 12/2018)	8.50% (Libor + 7.50%/Q)	12/14/2012	142,500	142,500(2)(21)	
		Common stock (50,000 shares)		12/14/2012	3,951	7,270(2)	
					146,451	149,770	
					253,082	256,547	4.96%

Food and Beverage						
American Seafoods Group LLC and American Seafoods Partners LLC(25)	Harvester and processor of seafood	First lien senior secured loan (\$19,850 par due 8/2021)	6.00% (Libor + 5.00%/Q)	8/19/2015	19,598	19,652(2)(21)
225(20)		Second lien senior secured loan (\$55,000 par due 2/2022)	10.00% (Libor + 9.00%/Q)	8/19/2015	55,000	53,900(2)(21)
		Class A units (77,922 units)		8/19/2015	78	75(2)
		Warrant to purchase up to 7,422,078 Class A units		8/19/2015	7,422	7,160(2)
					82,098	80,787
Eagle Family Foods Group LLC	Manufacturer and producer of milk products	First lien senior secured loan (\$64,775 par due 12/2021)	10.05% (Libor + 9.05%/Q)	12/31/2015	64,277	64,775(2)(21)
GF Parent LLC	Producer of low-acid, aseptic food and beverage products	Class A preferred units (2,940 units)		5/13/2015	2,940	2,433(2)
	beverage products	Class A common units (59,999.74 units)		5/13/2015	60	(2)
					3,000	2,433
		I	F-23			

Company(1) Kettle Cuisine, LLC	Business Description Manufacturer of fresh refrigerated and frozen food products	Investment Second lien senior secured loan (\$28,500 par due 2/2022)	Interest(6)(12) 10.50% (Libor + 9.50%/Q)	Acquisition Date 8/21/2015	Amortized Cost 28,500	Fair Value 28,500(2)(21)	Percentage of Net Assets
KeyImpact Holdings, Inc. and JWC/KI Holdings, LLC(25)	Foodservice sales and marketing agency	First lien senior secured loan (\$46,250 par due 11/2021)	7.13% (Libor + 6.13%/Q)	11/16/2015	46,250	45,788(2)(21)(28)	
		Membership units (5,000 units)		11/16/2015	5,000	5,000(2)	
					51,250	50,788	
					229,125	227,283	4.39%
Automotive Services AEP Holdings, Inc. and Arrowhead Holdco Company	Distributor of non-discretionary, mission-critical aftermarket	First lien senior secured loan (\$45,346 par due 8/2021)	7.25% (Libor + 6.25%/Q)	8/31/2015	45,346	44,893(2)(21)(28)	
	replacement parts	First lien senior secured loan (\$904 par due 8/2021)	8.75% (Base Rate + 5.25%/Q)	8/31/2015	904	895(2)(21)(28)	
		Common stock (2,500 shares)		8/31/2015	2,500	2,518(2)	
					48,750	48,306	
ChargePoint, Inc.	Developer and operator of electric vehicle charging stations	First lien senior secured loan (\$10,000 par due 7/2019)	9.75% (Libor + 8.75%/M)	12/24/2014	9,821	10,000(2)(21)	
		First lien senior secured loan (\$10,000 par due 1/2019)	9.75% (Libor + 8.75%/M)	12/24/2014	9,567	10,000(2)(21)	
		Warrant to purchase up to 404,563 shares of Series E preferred stock		12/24/2014	327	327(2)	
					19,715	20,327	
Dent Wizard International Corporation and DWH Equity Investors, L.P.	Automotive reconditioning services	Second lien senior secured loan (\$50,000 par due 10/2020)	10.25% (Libor + 9.25%/Q)	4/7/2015	50,000	50,000(3)(21)	
		Class A Common		4/7/2015	333	456(2)	
		Stock (10,000 shares) Class B Common Stock (20,000 shares)		4/7/2015	667	911(2)	
					51,000	51,367	
Eckler Industries, Inc.(25)	Restoration parts and accessories provider for classic automobiles	First lien senior secured revolving loan (\$2,000 par due 7/2017)	8.50% (Base Rate + 5.00%/Q)	7/12/2012	2,000	1,940(2)(21)	
	Zatomobiles	First lien senior secured loan (\$7,054	7.25% (Libor + 6.00%/Q)	7/12/2012	7,054	6,842(2)(21)	

		par due 7/2017) First lien senior secured loan (\$26,581 par due 7/2017)	7.25% (Libor + 6.00%/Q)	7/12/2012	26,581	25,784(3)(21)
		Series A preferred stock (1,800 shares)		7/12/2012	1,800	(2)
		Common stock (20,000 shares)		7/12/2012	200	(2)
					37,635	34,566
EcoMotors, Inc.	Engine developer	First lien senior secured loan (\$11,480 par due 3/2018)	11.00%	9/1/2015	10,855	11,480(2)
		Warrant to purchase up to 321,888 shares of Series C preferred stock		12/28/2012		347(2)
		Warrant to purchase up to 70,000 shares of Series C preferred stock		2/24/2015		(2)
					10,855	11,827
Simpson Performance Products, Inc.	Provider of motorsports safety equipment	First lien senior secured loan (\$5,006 par due 2/2020)	9.80% (Libor + 8.80%/Q)	10/19/2015	5,006	5,006(2)(21)
	equipment	First lien senior secured loan (\$19,500 par due 2/2020)	9.80% (Libor + 8.80%/Q)	2/20/2015	19,500	19,500(3)(21)
					24,506	24,506
			F-24			

Company(1)	Business Description	Investment	Interest(6)(12)	Acquisition Date	Amortized Cost	Fair Value	Percentage of Net Assets
SK SPV IV, LLC	Collision repair site operators	Series A common stock (12,500 units) Series B common		8/18/2014 8/18/2014	571 571	2,679(2) 2,679(2)	
		stock (12,500 units)		0/10/2014	371	2,077(2)	
					1,142	5,358	
TA THI Buyer, Inc. and TA THI Parent, Inc.	Collision repair company	Series A preferred stock (50,000 shares)		7/28/2014	5,000	9,297(2)	
					198,603	205,554	3.97%
Commercial Real Estate Finance							
	U	First lien senior secured loan (\$25,320	7.00% Cash, 1.00% PIK	3/31/2014	25,320	25,320(2)	
		par due 11/2019) Senior subordinated loan (\$27,235 par due 11/2019)	7.00% Cash, 1.00% PIK	4/1/2010	27,235	27,235(2)	
		Member interest (10.00% interest)		4/1/2010	594	44,520	
		Option (25,000 units)		4/1/2010	25	25	
					53,174	97,100	
Commons R-3, LLC	Real estate developer	Real estate equity interests		4/1/2010		135	
Crescent Hotels & Resorts, LLC and affiliates(8)	Hotel operator	Senior subordinated loan (\$2,236 par due 9/2011)	15.00%	4/1/2010		2,670(2)	
annacs(o)		Common equity interest		4/1/2010			
						2,670	
					53,174	99,905	1.93%
Chemicals	Davidananafa	Wannat to mark a		2/20/2012		((2)	
Genomatica, Inc.	Developer of a biotechnology platform for the production of chemical products	Warrant to purchase 322,422 shares of Series D preferred stock		3/28/2013		6(2)	
K2 Pure Solutions Nocal, L.P.(25)	Chemical Producer	First lien senior secured revolving loan (\$5,000 par due	9.125% (Libor + 8.125%/M)	8/19/2013	5,000	4,900(2)(21)	
		8/2019) First lien senior secured loan (\$20,694	8.00% (Libor + 7.00%/M)	8/19/2013	20,694	20,280(2)(21)	
		par due 8/2019) First lien senior secured loan (\$38,500	8.00% (Libor + 7.00%/M)	8/19/2013	38,500	37,730(3)(21)	
		par due 8/2019) First lien senior secured loan (\$19,250 par due 8/2019)	8.00% (Libor + 7.00%/M)	8/19/2013	19,250	18,865(4)(21)	
					83,444	81,775	

Kinestral Technologies, Inc.	Designer of adaptive, dynamic glass for the commercial and residential markets	First lien senior secured loan (\$10,000 par due 10/2018)  Warrant to purchase up to 325,000 shares of Series A preferred stock  Warrant to purchase up to 131,883 shares of Series B preferred stock	8.75% (Libor + 7.75%/M)	4/22/2014 4/22/2014 4/9/2015	9,856	10,000(2)(21) 151(2) (2)	
					9,929	10,151	
Liquid Light, Inc.	Developer and licensor of process technology for the conversion of carbon dioxide into major chemicals	First lien senior secured loan (\$2,556 par due 11/2017)  Warrant to purchase up to 86,009 shares of Series B preferred stock	10.00%	8/13/2014 8/13/2014	2,518 77 2,595	2,556(2) 74(2) 2,630	
					95,968	94,562	1.83%
Hotel Services	***	T) . 1	0.05%	7/15/2015	10.066	10.205(2)(15)(21)	
Aimbridge Hospitality Holdings, LLC(25)	Hotel operator	First lien senior secured loan (\$18,305 par due 10/2018)	8.25% (Libor + 7.00%/Q)	7/15/2015	18,066	18,305(2)(15)(21)	
			F-25				

Company(1) Castle Management Borrower LLC	Business Description Hotel operator	Investment First lien senior secured loan (\$5,940) par due 9/2020) Second lien senior secured loan (\$10,000) par due 3/2021) Second lien senior secured loan (\$55,000) par due 3/2021)	Interest(6)(12) 5.50% (Libor + 4.50%/Q) 11.00% (Libor + 10.00%/Q) 11.00% (Libor + 10.00%/Q)	Acquisition Date 10/17/2014 10/17/2014 10/17/2014	Amortized Cost 5,940 10,000 55,000	Fair Value 5,940(2)(21) 10,000(2)(21) 55,000(2)(21)	Percentage of Net Assets
					70,940 89,006	70,940 89,245	1.73%
					89,000	69,243	1.75%
Aerospace and Defense Cadence Aerospace, LLC	Aerospace precision components	First lien senior secured loan (\$4,074	6.50% (Libor + 5.25%/Q)	5/15/2012	4,057	4,074(4)(21)	
	manufacturer	par due 5/2018) Second lien senior secured loan (\$79,657 par due 5/2019)	10.50% (Libor + 9.25%/Q)	5/10/2012	79,657	77,267(2)(21)	
					83,714	81,341	
Wyle Laboratories, Inc. and Wyle Holdings, Inc.	Provider of specialized engineering, scientific and technical services	Senior preferred stock (775 shares)	8.00% PIK	1/17/2008	131	131(2)	
	and technical services	Common stock (1,885,195 shares)		1/17/2008	2,291	2,504(2)	
					2,422	2,635	
					86,136	83,976	1.62%
Environmental Services RE Community Holdings II, Inc., Pegasus Community Energy, LLC., and MPH Energy	Operator of municipal recycling facilities	Preferred stock (1,000 shares)		3/1/2011	8,839	(2)	
Holdings, LP		Limited partnership interest (3.13% interest)		1/8/2014	0.000	(2)	
					8,839		
Waste Pro USA, Inc	Waste management services	Second lien senior secured loan (\$76,725 par due 10/2020)	8.50% (Libor + 7.50%/Q)	10/15/2014	76,725	76,725(2)(21)	
					85,564	76,725	1.48%
Health Clubs Athletic Club Holdings, Inc.(25)	Premier health club operator	First lien senior secured loan (\$41,000 par due 10/2020)	9.50% (Libor + 8.50%/Q)	10/11/2007	41,000	41,000(2)(21)	
CFW Co-Invest, L.P., NCP Curves, L.P. and	Health club franchisor	Limited partnership interest (4,152,165		7/31/2012	4,152	3,767(2)	

Curves International Holdings, Inc.		common stock (1,680 shares) Limited partnership interest (2,218,235 shares)		11/12/2014 7/31/2012	2,218	(2)(9) 2,012(2)(9)	
					6,370	5,779	
					47,370	46,779	0.90%
Wholesale Distribution							
Flow Solutions Holdings, Inc.	Distributor of high value fluid handling, filtration and flow control products	Second lien senior secured loan (\$6,000 par due 10/2018)	10.00% (Libor + 9.00%/Q)	12/16/2014	6,000	5,820(2)(21)	
	control products	Second lien senior secured loan (\$29,500 par due 10/2018)	10.00% (Libor + 9.00%/Q)	12/16/2014	29,500	28,615(2)(21)	
					35,500	34,435	
					35,500	34,435	0.67%
Retail							
Paper Source, Inc. and Pine Holdings, Inc.(25)	Retailer of fine and artisanal paper products	First lien senior secured loan (\$9,800 par due 9/2018)	7.25% (Libor + 6.25%/Q)	9/23/2013	9,800	9,800(4)(21)	
	products	Class A common stock (36,364 shares)		9/23/2013	6,000	7,056(2)	
					15,800	16,856	
		-	F-26				

Company(1) Things Remembered, Inc. and TRM Holdings Corporation(25)	<b>Business Description</b> Personalized gifts retailer	Investment First lien senior secured revolving loan (\$3,167 par due 5/2017) First lien senior secured loan (\$12,878 par due 5/2018)	Interest(6)(12)	Acquisition Date 5/24/2012 5/24/2012	Amortized Cost 3,126	Fair Value 1,868(2)(20) 7,598(4)(20)	Percentage of Net Assets
					15,732	9,466	
					31,532	26,322	0.51%
<b>Telecommunications</b> Adaptive Mobile Security Limited(9)	Developer of security software for mobile communications	First lien senior secured loan (\$3,039 par due 7/2018)	10.00% (Libor + 9.00%/M)	1/16/2015	3,196	3,189(2)(19)(21	)
	networks	First lien senior secured loan (\$769 par due 10/2018)	10.00% (Libor + 9.00%/M)	1/16/2015	807	807(2)(19)(21	)
					4,003	3,996	
American Broadband Communications, LLC, American Broadband Holding Company, and Cameron Holdings of	Broadband communication services	Warrant to purchase up to 208 shares		11/7/2007		7,249	
NC, Inc.		Warrant to purchase up to 200 shares		9/1/2010		6,970	
						14,219	
Startec Equity, LLC(8)	Communication services	Member interest		4/1/2010			
Wilcon Holdings LLC	Communications infrastructure provider	Class A common stock (2,000,000 shares)		12/13/2013	1,829	2,620	
					5,832	20,835	0.40%
Printing, Publishing and Media							
Batanga, Inc.(25)	Independent digital media company	First lien senior secured revolving loan (\$3,000 par due 6/2016)	10.00%	10/31/2012	3,000	3,000(2)	
		First lien senior secured loan (\$6,590 par due 6/2017)	10.60%	10/31/2012	6,590	6,650(2)(19)	
					9,590	9,650	
Earthcolor Group, LLC	Printing management services	Limited liability company interests (9.30%)		5/18/2012			
				9/29/2006	1,066	3,875(2)	

The Teaching Company, LLC and The Teaching Company Holdings, Inc.	Education publications provider	Preferred stock (10,663 shares) Common stock (15,393 shares)		9/29/2006	3 1,069 10,659	9(2) 3,884 13,534	0.26%
Computers and Electronics							
Everspin Technologies, Inc.(25)	Designer and manufacturer of computer memory solutions	First lien senior secured loan (\$8,000 par due 6/2019)	8.75% (Libor + 7.75%/M)	6/5/2015	7,533	7,840(5)(21)	
	Soldions	Warrant to purchase up to 480,000 shares of Series B preferred stock		6/5/2015	355	355(5)	
					7,888	8,195	
			F-27				

Company(1) Liquid Robotics, Inc.	Business Description Ocean data services provider utilizing long duration, autonomous surface vehicles	Investment First lien senior secured loan (\$5,000 par due 5/2019)	Interest(6)(12) 9.00% (Libor + 8.00%/M)	Acquisition Date 10/29/2015	Amortized Cost 4,876	Fair Value 4,900(5)(21)	Percentage of Net Assets
		Warrant to purchase up to 50,263 shares of Series E preferred stock		10/29/2015	76	74(5)	
					4,952	4,974	
					12,840	13,169	0.26%
					\$ 9,147,646	\$ 9,055,496	175.04%

- Other than the Company's investments listed in footnote 7 below (subject to the limitations set forth therein), the Company does not "Control" any of its portfolio companies, for the purposes of the Investment Company Act of 1940, as amended (together with the rules and regulations promulgated thereunder, the "Investment Company Act"). In general, under the Investment Company Act, the Company would "Control" a portfolio company if the Company owned more than 25% of its outstanding voting securities (i.e., securities with the right to elect directors) and/or had the power to exercise control over the management or policies of such portfolio company. All of the Company's portfolio company investments, which as of December 31, 2015 represented 175% of the Company's net assets or 95% of the Company's total assets, are subject to legal restrictions on sales.
- (2)

  These assets are pledged as collateral for the Revolving Credit Facility and, as a result, are not directly available to the creditors of the Company to satisfy any obligations of the Company other than the Company's obligations under the Revolving Credit Facility (see Note 5 to the consolidated financial statements).
- These assets are owned by the Company's consolidated subsidiary Ares Capital CP Funding LLC ("Ares Capital CP"), are pledged as collateral for the Revolving Funding Facility and, as a result, are not directly available to the creditors of the Company to satisfy any obligations of the Company other than Ares Capital CP's obligations under the Revolving Funding Facility (see Note 5 to the consolidated financial statements).
- (4)

  These assets are owned by the Company's consolidated subsidiary Ares Capital JB Funding LLC ("ACJB"), are pledged as collateral for the SMBC Funding Facility and, as a result, are not directly available to the creditors of the Company to satisfy any obligations of the Company other than ACJB's obligations under the SMBC Funding Facility (see Note 5 to the consolidated financial statements).
- (5)
  These assets are owned by the Company's consolidated subsidiary Ares Venture Finance, L.P. ("AVF LP"), are pledged as collateral for the SBA
  Debentures and, as a result, are not directly available to the creditors of the Company to satisfy any obligations of the Company other than AVF LP's obligations (see Note 5 to the consolidated financial statements). AVF LP operates as a Small Business Investment Company under the provisions of Section 301(c) of the Small Business Investment Act of 1958, as amended.
- (6) Investments without an interest rate are non-income producing.
- As defined in the Investment Company Act, the Company is deemed to be an "Affiliated Person" and "Control" this portfolio company because it owns 5% or more of the portfolio company's outstanding voting securities or it has the power to exercise control over the management or policies of such portfolio company (including through a management agreement). Transactions during the year ended December 31, 2015 in which the issuer was an Affiliated Person (but not a portfolio company that the Company is deemed to Control) are as follows:

Company	Purchases	Redemptions	Sales	Interest	Capital	Dividend	Other	Net realized	Net
	(cost)	(cost)	(cost)	income	structuring	income	income	gains (losses)	unrealized

Campus Management Corp.	
and Campus Management	
Acquisition Corp. \$ \$ \$ \$ \$ \$ \$ (	(846)
Cast & Crew Payroll, LLC and	
Centerstage Co-Investors,	
	,656)
Crown Health Care Laundry	
Services, Inc. and Crown	
Laundry Holdings, LLC \$ 500 \$ 1,645 \$ \$ 1,930 \$ \$ 133 \$	888
Investor Group Services, LLC \$ \$ \$ \$ 107 \$ \$ 333 \$	(265)
Multi-Ad Services, Inc. \$ \$ 788 \$ \$ \$ 2,235 \$ \$ (	(926)
Shock Doctor, Inc. and Shock	
Doctor Holdings, LLC \$ 108,425 \$ \$ 14,000 \$ 6,947 \$ 2,472 \$ \$ 36 \$ \$	(161)
UL Holding Co., LLC \$ \$ 251 \$ \$ \$ \$ \$ \$ 4.	,750

(8)

As defined in the Investment Company Act, the Company is deemed to be both an "Affiliated Person" and "Control" this portfolio company because it owns more than 25% of the portfolio company's outstanding voting securities or it has the power to exercise control over the management or policies of such portfolio company

#### Table of Contents

(including through a management agreement). Transactions during the year ended December 31, 2015 in which the issuer was both an Affiliated Person and a portfolio company that the Company is deemed to Control are as follows:

							Capita	al							Net
	Purchases	Red	emptions	Sales	I	nterest	structur	ing	D	ividend	Other	•	Net realized	un	realized
Company	(cost)	(	(cost)	(cost)	i	ncome	service f	ees	i	ncome	incom	e	gains (losses)	gaiı	ıs (losses)
10th Street, LLC and New															
10th Street, LLC	\$	\$		\$	\$	8,165	\$		\$	950	\$		\$	\$	(6,407)
AllBridge Financial, LLC	\$	\$		\$	\$		\$		\$		\$		\$	\$	2,233
Callidus Capital Corporation	\$	\$		\$	\$		\$		\$		\$		\$	\$	(32)
Ciena Capital LLC	\$	\$	18,400	\$	\$	2,550	\$		\$		\$		\$	\$	11,328
Community Education															
Centers, Inc. and CEC Parent															
Holdings LLC	\$	\$		\$	\$	3,867	\$		\$		\$ 7	72	\$	\$	(693)
Crescent Hotels &															
Resorts, LLC and affiliates	\$	\$		\$	\$	1,036	\$		\$		\$		\$	\$	2,670
HCI Equity, LLC	\$	\$		\$	\$		\$		\$	99	\$		\$	\$	(270)
HCP Acquisition															
Holdings, LLC	\$	\$		\$	\$		\$		\$		\$		\$	\$	
Ivy Hill Asset															
Management, L.P.	\$	\$		\$	\$		\$		\$	50,000	\$		\$	\$	(23,798)
MVL Group, Inc.	\$	\$		\$	\$		\$		\$		\$		\$	\$	
Orion Foods, LLC	\$	\$	533	\$	\$		\$		\$		\$		\$	\$	1,126
PHL Investors, Inc., and PHL															
Holding Co.	\$	\$		\$	\$		\$		\$		\$		\$	\$	
Senior Secured Loan															
Fund LLC*	\$ 228,676	\$	329,693	\$	\$	276,067	\$ 21,	970	\$		\$ 26,17	76	\$	\$	(81,057)
Startec Equity, LLC	\$	\$		\$	\$		\$		\$		\$		\$	\$	
The Step2 Company, LLC	\$	\$		\$	\$	3,274	\$		\$		\$		\$	\$	3,463

Together with GE Global Sponsor Finance LLC and General Electric Capital Corporation (together, "GE"), the Company has co-invested through the Senior Secured Loan Fund LLC d/b/a the "Senior Secured Loan Program" (the "SSLP"). The SSLP has been capitalized as transactions are completed and all portfolio decisions and generally all other decisions in respect of the SSLP must be approved by an investment committee of the SSLP consisting of representatives of the Company and GE (with approval from a representative of each required); therefore, although the Company owns more than 25% of the voting securities of the SSLP, the Company does not believe that it has control over the SSLP (for purposes of the Investment Company Act or otherwise) because, among other things, these "voting securities" do not afford the Company the right to elect directors of the SSLP or any other special rights (see Note 4 to the consolidated financial statements).

- (9)

  Non-U.S. company or principal place of business outside the U.S. and as a result is not a qualifying asset under Section 55(a) of the Investment Company Act. Under the Investment Company Act, the Company may not acquire any non-qualifying asset unless, at the time such acquisition is made, qualifying assets represent at least 70% of the Company's total assets.
- Excepted from the definition of investment company under Section 3(c) of the Investment Company Act and as a result is not a qualifying asset under Section 55(a) of the Investment Company Act. Under the Investment Company Act, the Company may not acquire any non-qualifying asset unless, at the time such acquisition is made, qualifying assets represent at least 70% of the Company's total assets.
- (11)In the first quarter of 2011, the staff of the Securities and Exchange Commission (the "Staff") informally communicated to certain business development companies ("BDCs") the Staff's belief that certain entities, which would be classified as an "investment company" under the Investment Company Act but for the exception from the definition of "investment company" set forth in Rule 3a-7 promulgated under the Investment Company Act, could not be treated as eligible portfolio companies (as defined in Section 2(a)(46) under Investment Company Act) (i.e. not eligible to included in a BDC's 70% "qualifying assets" basket). Subsequently, in August 2011 the Securities and Exchange Commission issued a concept release (the "Concept Release") which stated that "[a]s a general matter, the Commission presently does not believe that Rule 3a-7 issuers are the type of small, developing and financially troubled businesses in which the U.S. Congress intended BDCs primarily to invest" and requested comment on whether or not a 3a-7 issuer should be considered an "eligible portfolio company". The Company provided a comment letter in respect of the Concept Release and continues to believe that the language of Section 2(a)(46) of the Investment Company Act permits a BDC to treat as "eligible portfolio companies" entities that rely on the 3a-7 exception. However, given the current uncertainty in this area (including the language in the Concept Release) and subsequent discussions with the Staff, the Company has, solely for purposes of calculating the composition of its portfolio pursuant to Section 55(a) of the Investment Company Act, identified such entities, which include the SSLP, as "non-qualifying assets" should the Staff ultimately disagree with the Company's position. Pursuant to Section 55(a) of the Investment Company Act (using the Staff's methodology described above solely for this purpose), 25% of the Company's total assets are represented by investments at fair value and other assets that are considered "non-qualifying assets" as of December 31, 2015.

- Variable rate loans to the Company's portfolio companies bear interest at a rate that may be determined by reference to either LIBOR or an alternate base rate (commonly based on the Federal Funds Rate or the Prime Rate), at the borrower's option, which reset annually (A), semi-annually (S), quarterly (Q), bi-monthly (B), monthly (M) or daily (D). For each such loan, the Company has provided the interest rate in effect on the date presented.
- In addition to the interest earned based on the stated interest rate of this security, the Company is entitled to receive an additional interest amount of 1.13% on \$13 million aggregate principal amount of a "first out" tranche of the portfolio company's senior term debt previously syndicated by the Company into "first out" and "last out" tranches, whereby the "first out" tranche will have priority as to the "last out" tranche with respect to payments of principal, interest and any other amounts due thereunder.
- In addition to the interest earned based on the stated interest rate of this security, the Company is entitled to receive an additional interest amount of 2.00% on \$85 million aggregate principal amount of a "first out" tranche of the portfolio company's senior term debt previously syndicated by the Company into "first out" and "last out" tranches, whereby the "first out" tranche will have priority as to the "last out" tranche with respect to payments of principal, interest and any other amounts due thereunder.
- In addition to the interest earned based on the stated interest rate of this security, the Company is entitled to receive an additional interest amount of 2.50% on \$62 million aggregate principal amount of a "first out" tranche of the portfolio company's senior term debt previously syndicated by the Company into "first out" and "last out" tranches, whereby the "first out" tranche will have priority as to the "last out" tranche with respect to payments of principal, interest and any other amounts due thereunder.
- In addition to the interest earned based on the stated interest rate of this security, the Company is entitled to receive an additional interest amount of 3.00% on \$48 million aggregate principal amount of a "first out" tranche of the portfolio company's first lien senior secured loans, whereby the "first out" tranche will have priority as to the "last out" tranche with respect to payments of principal, interest and any other amounts due thereunder.
- In addition to the interest earned based on the stated interest rate of this security, the Company is entitled to receive an additional interest amount of 5.00% on \$19 million aggregate principal amount of a "first out" tranche of the portfolio company's senior term debt previously syndicated by the Company into "first out" and "last out" tranches, whereby the "first out" tranche will have priority as to the "last out" tranche with respect to payments of principal, interest and any other amounts due thereunder.
- In addition to the interest earned based on the stated interest rate of this security, the Company is entitled to receive an additional interest amount of 2.55% on \$42 million aggregate principal amount of a "first out" tranche of the portfolio company's first lien senior secured loans, whereby the "first out" tranche will have priority as to the "last out" tranche with respect to payments of principal, interest and any other amounts due thereunder.
- (19)

  The Company is entitled to receive a fixed fee upon the occurrence of certain events as defined in the credit agreement governing the Company's debt investment in the portfolio company. The fair value of such fee is included in the fair value of the debt investment.

F-29

- (20)
  Loan was on non-accrual status as of December 31, 2015.
- (21) Loan includes interest rate floor feature.
- In addition to the interest earned based on the stated contractual interest rate of this security, the certificates entitle the holders thereof to receive a portion of the excess cash flow from the SSLP's loan portfolio, which may result in a return to the Company greater than the contractual stated interest rate.
- As of December 31, 2015, no amounts were funded by the Company under this first lien senior secured revolving loan; however, there were letters of credit issued and outstanding through a financial intermediary under the loan. See Note 7 to the consolidated financial statements for further information on letters of credit commitments related to certain portfolio companies.
- As of December 31, 2015, in addition to the amounts funded by the Company under this first lien senior secured revolving loan, there were also letters of credit issued and outstanding through a financial intermediary under the loan. See Note 7 to the consolidated financial statements for further information on letters of credit commitments related to certain portfolio companies.
- As of December 31, 2015, the Company had the following commitments to fund various revolving and delayed draw senior secured and subordinated loans, including commitments to issue letters of credit through a financial intermediary on behalf of certain portfolio companies. Such commitments are subject to the satisfaction of certain conditions set forth in the documents governing these loans and letters of credit and there can be no assurance that such conditions will be satisfied. See Note 7 to the consolidated financial statements for further information on revolving and delayed draw loan commitments, including commitments to issue letters of credit, related to certain portfolio companies.

					Less: unavailable	
	Total revolving and delayed draw loan	Less: drawn	Total undrawn	Less: commitments substantially at discretion of the	commitments due to borrowing base or other covenant	Total net adjusted undrawn revolving and delayed draw
Portfolio Company	commitments	commitments	commitments	Company	restrictions	commitments
Aimbridge Hospitality, LLC	\$ 2,466	\$	\$ 2,466	\$	\$	\$ 2,466
American Seafoods Group LLC	22,125	·	22,125	•		22,125
Athletic Club Holdings, Inc.	10,000		10,000			10,000
Batanga, Inc.	4,000	(3,000)	1,000			1,000
Benihana, Inc.	3,231	(969)	2,262			2,262
Brandtone Holdings Limited	4,539		4,539			4,539
CCS Intermediate Holdings, LLC	7,500	(5,250)	2,250			2,250
Chariot Acquisition, LLC	1,000		1,000			1,000
CIBT Holdings, Inc.	26,440		26,440			26,440
Ciena Capital LLC	20,000	(14,000)	6,000	(6,000)		
Competitor Group, Inc.	6,250	(4,950)	1,300			1,300
Component Hardware Group, Inc.	3,734	(2,241)	1,493			1,493
Correctional Medical Group Companies, Inc.	163		163			163
Crown Health Care Laundry Services, Inc.	5,000	(1,272)	3,728			3,728
DCA Investment Holding, LLC	5,800	(145)	5,655			5,655
Directworks, Inc.	1,000		1,000			1,000
Eckler Industries, Inc.	4,000	(2,000)	2,000			2,000
EN Engineering, L.L.C.	4,932		4,932			4,932
Everspin Technologies, Inc.	4,000		4,000			4,000
Faction Holdings, Inc.	2,000	(2,000)				
Garden Fresh Restaurant Corp.	5,000	(3,742)	1,258			1,258
Greenphire, Inc.	8,000		8,000			8,000
Harvey Tool Company, LLC	752		752			752
ICSH, Inc.	5,000	(703)	4,297			4,297
Infilaw Holding, LLC	25,000	(9,670)	15,330			15,330
iPipeline, Inc.	4,000		4,000			4,000
Itel Laboratories, Inc.	2,500		2,500			2,500
Javlin Three LLC	60,000	(50,960)	9,040			9,040
Joule Unlimited Technologies, Inc.	5,000		5,000			5,000
K2 Pure Solutions Nocal, L.P.	5,000	(5,000)				

Edgar Filing: ARES CAPITAL CORP - Form N-2

KeyImpact Holdings, Inc.	12,500		12,500			12,500
LBP Intermediate Holdings LLC	850	(54)	796			796
LSQ Funding Group, L.C.	10,000		10,000			10,000
Massage Envy, LLC	5,000		5,000			5,000
McKenzie Sports Products, LLC	12,000		12,000			12,000
Ministry Brands LLC	4,991		4,991			4,991
MW Dental Holding Corp.	17,250	(3,500)	13,750			13,750
My Health Direct, Inc.	1,000		1,000			1,000
Niagara Fiber Intermediate Corp.	1,881	(1,881)				
Nordco Inc	11,250	(3,750)	7,500			7,500
OmniSYS Acquisition Corporation	2,500		2,500			2,500
OTG Management, LLC	19,369	(2,300)	17,069			17,069
Paper Source, Inc.	2,500		2,500			2,500
PerfectServe, Inc.	5,000		5,000			5,000
PIH Corporation	3,314	(621)	2,693			2,693
Regent Education, Inc.	2,000	(1,000)	1,000			1,000
RuffaloCODY, LLC	7,683		7,683			7,683
Severin Acquisition, LLC	2,900		2,900			2,900
Things Remembered, Inc.	5,000	(3,167)	1,833			1,833
TPTM Merger Corp.	2,500	(750)	1,750			1,750
TraceLink, Inc.	3,000		3,000			3,000
TWH Water Treatment Industries, Inc.	8,960		8,960			8,960
Urgent Cares of America Holdings I, LLC	16,000		16,000			16,000
Zemax, LLC	3,000		3,000			3,000
	\$ 418,880	\$ (122,925)	\$ 295,955	\$ (6,000)	\$ \$	289,955

#### Table of Contents

(26)
As of December 31, 2015, the Company was party to subscription agreements to fund equity investments in private equity investment partnerships as follows:

Portfolio Company	e	l private quity nitments	priva	funded te equity	pri	Total infunded vate equity nmitments	com sub dis	ss: private equity nmitments estantially at the cretion of the company	Total adjus unfun priva equi commit	ted ded ate ty
Imperial Capital Private Opportunities, LP	\$	50,000	\$	(6,794)		43,206		(43,206)		incires
Partnership Capital Growth Investors III, L.P.	Ψ	5,000	Ψ	(4,037)	Ψ	963	Ψ	(10,200)	Ψ	963
PCG Ares Sidecar Investment, L.P. and PCG-Ares Sidecar										
Investment II, L.P.		50,000		(8,652)		41,348		(41,348)		
Piper Jaffray Merchant Banking Fund I, L.P.		2,000		(1,413)		587				587
	\$	107,000	\$	(20,896)	\$	86,104	\$	(84,554)	\$	1,550

As of December 31, 2015, the Company had commitments to co-invest in the SSLP for its portion of the SSLP's commitment to fund delayed draw loans of up to \$32.6 million. See Note 4 to the consolidated financial statements for more information on the SSLP.

(28)

Loan is included as part of a forward sale agreement. See Note 6 to the consolidated financial statements for more information on the forward sale agreement.

F-31

#### Table of Contents

# ARES CAPITAL CORPORATION AND SUBSIDIARIES CONSOLIDATED SCHEDULE OF INVESTMENTS

As of December 31, 2014 (dollar amounts in thousands)

Company(1) Investment Funds and Vehicles	Business Description	Investment	Interest(5)(11)	Acquisition Date	Amortized Cost	Fair Value	Percentage of Net Assets
CIC Flex, LP(9)	Investment partnership	Limited partnership units (0.94 units)		9/7/2007	\$	\$ 248(2)	
Covestia Capital Partners, LP(9)	Investment partnership	Limited partnership interest (47.00% interest)		6/17/2008	487	2,100(2)	
HCI Equity, LLC(7)(8)(9)	Investment company	Member interest (100.00% interest)		4/1/2010		397	
Imperial Capital Private Opportunities, LP(9)(31)	Investment partnership	Limited partnership interest (80.00% interest)		5/10/2007	4,654	19,005(2)	
Partnership Capital Growth Fund I, L.P.(9)	Investment partnership	Limited partnership interest (25.00% interest)		6/16/2006		1,526(2)	
Partnership Capital Growth Investors III, L.P.(9)(31)	Investment partnership	Limited partnership interest (2.50% interest)		10/5/2011	3,030	2,735(2)	
PCG-Ares Sidecar Investment, L.P.(9)(31)	Investment partnership	Limited partnership interest (100.00% interest)		5/22/2014	2,073	1,866(2)	
PCG-Ares Sidecar Investment II, L.P.(9)(31)	Investment partnership	Limited partnership interest (100.00% interest)		10/31/2014	6,500	6,500(2)	
Piper Jaffray Merchant Banking Fund I, L.P.(9)(31)	Investment partnership	Limited partnership interest (2.00% interest)		8/16/2012	1,074	955(2)	
Senior Secured Loan Fund LLC(7)(10)(32)	Co-investment vehicle	Subordinated certificates (\$2,034,498 par due 12/2024) Membership interest (87.50% interest)	8.26% (Libor + 8.00%/M)(26)	10/30/2009	2,034,498	2,065,015	
					2,034,498	2,065,015	
VSC Investors LLC(9)	Investment company	Membership interest (1.95% interest)		1/24/2008	879	1,481(2)	
					2,053,195	2,101,828	39.78%

Healthcare Services						
Alegeus Technologies Holdings Corp.	Benefits administration and transaction processing	Preferred stock (2,997 shares)		12/13/2013	3,087	1,876
	provider	Common stock (3 shares)		12/13/2013	3	
					3,090	1,876
American Academy Holdings, LLC	Provider of education, training, certification, networking, and consulting services to medical coders and other healthcare professionals	First lien senior secured loan (\$14,088 par due 6/2019)	4.00% (Libor + 3.00%/Q)	6/27/2014	14,088	14,088(2)(25)
		First lien senior secured loan (\$23,425 par due 6/2019)	7.00% (Libor + 6.00%/Q)	6/27/2014	23,425	23,425(2)(13)(25)
		First lien senior secured loan (\$52,039 par due 6/2019)	7.00% (Libor + 6.00%/Q)	6/27/2014	52,039	52,039(3)(13)(25)
		First lien senior secured loan (\$4,126 par due 6/2019)	4.00% (Libor + 3.00%/Q)	6/27/2014	4,126	4,126(4)(25)
					93,678	93,678
Athletico Management, LLC and Accelerated Holdings, LLC	Provider of outpatient rehabilitation services	First lien senior secured loan (\$4,000 par due 12/2020)	6.25% (Libor + 5.50%/Q)	12/2/2014	3,968	4,000(2)(25)
AwarePoint Corporation	Healthcare technology platform developer	First lien senior secured loan (\$10,000 par due 6/2018)	9.50%	9/5/2014	9,907	9,900(2)
	астегорог	Warrant to purchase up to 3,213,367 shares of Series 1 preferred stock		11/14/2014		(2)
					9,907	9,900
			F-32			

Company(1) AxelaCare Holdings, Inc. and AxelaCare Investment Holdings, L.P.	Business Description Provider of home infusion services	Investment Preferred units (8,218,160 units)  Common units (83,010 units)	Interest(5)(11)	Acquisition Date 4/12/2013	Amortized Cost 822	Fair Value 693(2)	Percentage of Net Assets
					830	700	
California Forensic Medical Group, Incorporated(30)	Correctional facility healthcare operator	First lien senior secured loan (\$48,630 par due 11/2018)	9.25% (Libor + 8.00%/Q)	11/16/2012	48,630	48,630(3)(25)	
CCS Intermediate Holdings, LLC and CCS Group Holdings, LLC(30)	Correctional facility healthcare operator	First lien senior secured revolving loan (\$1,275 par due 7/2019)	5.00% (Libor + 4.00%/Q)	7/23/2014	1,275	1,249(2)(25)	
		First lien senior secured loan (\$6,719	5.00% (Libor + 4.00%/Q)	7/23/2014	6,688	6,584(2)(25)	
		par due 7/2021) Second lien senior secured loan (\$135,000 par due	9.38% (Libor + 8.38%/Q)	7/23/2014	133,721	133,650(2)(25)	
		7/2022) Class A units (601,937 units)		8/19/2010		1,802(2)	
					141,684	143,285	
DNAnexus, Inc.	Bioinformatics company	First lien senior secured loan (\$5,000	9.25%	3/21/2014	4,802	5,000(2)	
		par due 10/2017) First lien senior secured loan (\$5,000	9.25%	3/21/2014	4,787	5,000(2)	
		par due 2/2018) Warrants to purchase up to 909,092 units of Series C preferred stock		3/21/2014		(2)	
					9,589	10,000	
Genocea Biosciences, Inc.	Vaccine discovery technology company	Common stock (31,500 shares)		2/10/2014		220(2)	
GI Advo Opco, LLC	Behavioral treatment services	First lien senior secured loan (\$13,890	6.00% (Libor + 4.75%/Q)	12/13/2013	14,182	13,890(2)(25)	
	provider	par due 6/2017) First lien senior secured loan (\$69 par due 6/2017)	7.00% (Base Rate + 3.75%/Q)	12/13/2013	70	69(2)(25)	
					14,252	13,959	
Global Healthcare Exchange, LLC and GHX Ultimate Parent Corp.(30)	On-demand supply chain automation solutions provider	First lien senior secured loan (\$231,250 par due 3/2020)	8.50% (Libor + 7.50%/Q)	3/11/2014	229,626	231,250(2)(25)	
		Class A common stock (2,475 shares)		3/11/2014	2,991	2,991(2)	
		Class B common stock (938 shares)		3/11/2014	30	2,417(2)	

					232,647	236,658
Greenphire, Inc. and RMCF III CIV XXIX, L.P(30)	Software provider for clinical trial management	First lien senior secured loan (\$4,000 par due 12/2018)	9.00% (Libor + 8.00%/Q)	12/19/2014	4,000	4,000(2)(25)
L.I (30)	management	Limited partnership interest (99.90% interest)		12/19/2014	999	999(2)
					4,999	4,999
INC Research Mezzanine Co-Invest, LLC	Pharmaceutical and biotechnology consulting services	Common units (1,410,000 units)		9/27/2010	1,512	4,287(2)
Intermedix Corporation	Revenue cycle management provider to the emergency healthcare industry	Second lien senior secured loan (\$112,000 par due 6/2020)	9.25% (Libor + 8.25%/Q)	12/27/2012	112,000	110,880(2)(25)
LM Acquisition Holdings, LLC(8)	Developer and manufacturer of medical equipment	Class A units (426 units)		9/27/2013	1,000	1,721(2)
MC Acquisition Holdings I, LLC	Healthcare professional provider	Class A units (1,338,314 units)		1/17/2014	1,338	1,863(2)
Monte Nido Holdings, LLC	Outpatient eating disorder treatment	First lien senior secured loan (\$44,750	8.00% (Libor + 7.00%/M)	12/20/2013	44,750	42,065(3)(19)(25)
	provider	par due 12/2019)	F-33			

Company(1)	Business Description	Investment	Interest(5)(11)	Acquisition Date	Amortized Cost	Fair Value	Percentage of Net Assets
MW Dental Holding Corp.(30)	Dental services provider	First lien senior secured loan (\$6,485	8.50% (Libor + 7.00%/M)	4/12/2011	6,485	6,485(2)(25)	
		par due 4/2017) First lien senior secured loan (\$24,484 par due 4/2017)	8.50% (Libor + 7.00%/M)	4/12/2011	24,484	24,484(2)(25)	
		First lien senior secured loan (\$48,238 par due 4/2017)	8.50% (Libor + 7.00%/M)	4/12/2011	48,238	48,238(3)(25)	
		First lien senior secured loan (\$19,949 par due 4/2017)	8.50% (Libor + 7.00%/M)	4/12/2011	19,949	19,949(4)(25)	
					99,156	99,156	
My Health Direct, Inc.(30)	0) Healthcare scheduling exchange software solution provider	First lien senior secured loan (\$3,000 par due 1/2018)	10.75%	9/18/2014	2,907	3,000(2)	
	provider	Warrant to purchase up to 4,548 shares of Series D preferred stock		9/18/2014	39	39(2)	
					2,946	3,039	
Napa Management Services Corporation	Anesthesia management services provider	First lien senior secured loan (\$13,000 par due 2/2019)	6.00% (Libor + 5.00%/Q)	4/15/2011	13,000	13,000(2)(25)	
	provider	First lien senior secured loan (\$80,234 par due 2/2019)	6.00% (Libor + 5.00%/Q)	4/15/2011	80,234	80,234(2)(21)(25	()
		First lien senior secured loan (\$33,266 par due 2/2019)	6.00% (Libor + 5.00%/Q)	4/15/2011	33,215	33,266(3)(21)(25	)
		Common units (5,345 units)		4/15/2011	5,764	11,760(2)	
					132,213	138,260	
Netsmart Technologies, Inc. and NS Holdings, Inc.	Healthcare technology provider	First lien senior secured loan (\$2,760 par due 12/2017)	8.75% (Libor + 7.50%/Q)	12/18/2012	2,760	2,760(2)(17)(25	)
Holdings, Inc.		First lien senior secured loan (\$34,912 par due 12/2017)	8.75% (Libor + 7.50%/Q)	12/18/2012	34,912	34,912(2)(17)(25	(i)
		Common stock (2,500,000 shares)		6/21/2010	2,500	5,426(2)	
					40,172	43,098	
New Trident Holdcorp, Inc.	Outsourced mobile diagnostic healthcare service provider	Second lien senior secured loan (\$80,000 par due 7/2020)	10.25% (Libor + 9.00%/Q)	8/6/2013	78,667	78,400(2)(25)	
Nodality, Inc.	Biotechnology company	First lien senior secured loan (\$8,000 par due 2/2018)	8.90%	4/25/2014	7,768	8,000(2)	
		First lien senior secured loan (\$3,000 par due 8/2018)	8.90%	4/25/2014	2,900	3,000(2)	
		Warrant to purchase up to 164,179 shares		4/25/2014		41(2)	

of Series B preferred stock

					10,668	11,041
OmniSYS Acquisition Corporation, OmniSYS, LLC, and	Provider of technology-enabled solutions to pharmacies	First lien senior secured loan (\$20,475 par due 11/2018)	8.50% (Libor + 7.50%/Q)	11/21/2013	20,475	20,475(2)(25)
OSYS Holdings, LLC(30)	pnarmacies	Limited liability company membership interest (1.57%)		11/21/2013	1,000	1,258(2)
					21,475	21,733
PerfectServe, Inc.(30)	Communications software platform provider for hospitals and physician practices	First lien senior secured revolving loan (\$500 par due 6/2015)	7.50%	12/26/2013	500	500(2)
	F-111-11-11	First lien senior secured loan (\$2,500 par due 10/2017)	10.00%	12/26/2013	2,479	2,500(2)
		First lien senior secured loan (\$3,372 par due 4/2017)	10.00%	12/26/2013	3,348	3,372(2)
		Warrants to purchase up to 34,113 units of Series C preferred stock		12/26/2013		84(2)
			F-34		6,327	6,456

Company(1)	Business Description	Investment	Interest(5)(11)	Acquisition Date	Amortized Cost	Fair Value	Percentage of Net Assets
PGA Holdings, Inc.	Provider of patient surveys, management reports and national databases for the integrated healthcare	Preferred stock (333 shares)		3/12/2008	125	21(2)	
	delivery system	Common stock (16,667 shares)		3/12/2008	167	1,051(2)	
					292	1,072	
PhyMED Management LLC	Provider of anesthesia services	First lien senior secured loan (\$10,000 par due 11/2020)	5.25% (Libor + 4.25%/M)	11/18/2014	9,927	10,000(2)(25)	
Physiotherapy Associates Holdings, Inc.	Physical therapy provider	Class A common stock (100,000 shares)		12/13/2013	3,090	2,465	
POS I Corp. (fka Vantage Oncology, Inc.)	Radiation oncology care provider	Common stock (62,157 shares)		2/3/2011	4,670	1,222(2)	
Reed Group Holdings, LLC	Medical disability management services provider	Equity interests		4/1/2010		(2)	
Respicardia, Inc.	Developer of implantable therapies to improve cardiovascular	First lien senior secured loan (\$1,400 par due 7/2015)	11.00%	6/28/2012	1,399	1,400(2)	
	health	Warrants to purchase up to 99,094 shares of Series C preferred stock		6/28/2012	38	28(2)	
					1,437	1,428	
Sage Products Holdings III, LLC	Patient infection control and preventive care solutions provider	Second lien senior secured loan (\$120,000 par due 6/2020)	9.25% (Libor + 8.00%/Q)	12/13/2012	119,775	120,000(2)(25)	
Sarnova HC, LLC, Tri-Anim Health Services, Inc., and BEMS Holdings, LLC	Distributor of emergency medical service and respiratory products	Second lien senior secured loan (\$60,000 par due 9/2018)	8.75% (Libor + 8.00%/M)	6/30/2014	60,000	60,000(2)(25)	
SurgiQuest, Inc.	Medical device manufacturer	Warrants to purchase up to 54,672 shares of Series D-4 convertible preferred stock		9/28/2012		(2)	
U.S. Anesthesia Partners, Inc.	Anesthesiology service provider	First lien senior secured loan (\$49,725	6.00% (Libor + 5.00%/Q)	6/26/2014	49,725	49,725(2)(25)	
		par due 12/2019) Second lien senior secured loan (\$50,000 par due 9/2020)	9.00% (Libor + 8.00%/Q)	9/24/2014	50,000	50,000(2)(25)	
					99,725	99,725	
Young Innovations, Inc.				5/30/2014	45,000	45,000(2)(25)	

	Dental supplies and equipment manufacturer	Second lien senior secured loan (\$45,000 par due 7/2019)	9.00% (Libor + 8.00%/Q)		1,459,414	1,470,816	27.84%
Other Services							
American Residential Services L.L.C.	Heating, ventilation and air conditioning services provider	Second lien senior secured loan (\$50,000 par due 12/2021)	9.00% (Libor + 8.00%/Q)	6/30/2014	49,534	50,000(2)(25)	
Capital Investments and Ventures Corp.(30)	SCUBA diver training and certification provider	First lien senior secured loan (\$60,654 par due 8/2020)	8.00% (Base Rate + 4.75%/Q)	8/9/2012	60,334	60,654(2)(25)	
	1	First lien senior secured loan (\$21,181 par due 8/2020)	8.00% (Base Rate + 4.75%/Q)	8/9/2012	21,181	21,181(3)(25)	
		First lien senior secured loan (\$7,534 par due 8/2020)	8.00% (Base Rate + 4.75%/Q)	8/9/2012	7,534	7,534(4)(25)	
			F-35		89,049	89,369	

Company(1)	Business Description	Investment	Interest(5)(11)	Acquisition Date	Amortized Cost	P Fair Value	ercentage of Net Assets
Community Education Centers, Inc.	Offender re-entry and in-prison treatment services provider	First lien senior secured loan (\$14,130 par due 3/2015)	6.25% (Libor + 5.25%/Q)	12/10/2010	14,130	14,130(2)(18)(25)	
	provider	First lien senior secured loan (\$156 par	7.50% (Base Rate + 4.25%/Q)	12/10/2010	156	156(2)(18)(25)	
		due 3/2015) Second lien senior secured loan (\$48,377		12/10/2010	47,169	39,858(2)(24)	
		par due 12/2015) Warrants to purchase up to 654,618 shares		12/10/2010		(2)	
					61,455	54,144	
Competitor Group, Inc. and Calera XVI, LLC(30)	Endurance sports media and event operator	First lien senior secured revolving loan (\$2,850 par due 11/2018)	10.00% (Base Rate + 6.75%/Q)	11/30/2012	2,850	2,565(2)(25)	
		First lien senior secured revolving loan (\$900 par due 11/2018)	9.00% (Libor + 7.75%/Q)	11/30/2012	900	810(2)(25)	
		First lien senior secured loan (\$24,444 par due 11/2018)	10.50% (Libor + 7.75% Cash, 1.50% PIK /Q)	11/30/2012	24,444	21,999(2)(25)	
		First lien senior secured loan (\$29,931 par due 11/2018)	10.50% (Libor + 7.75% Cash, 1.50% PIK	11/30/2012	29,931	26,938(3)(25)	
		Membership units (2,500,000 units)	/Q)	11/30/2012	2,519	275(2)(9)	
					60,644	52,587	
Crown Health Care Laundry Services, Inc. and Crown Laundry Holdings, LLC(6)(30)	Provider of outsourced linen management solutions to the healthcare industry	First lien senior secured revolving loan (\$700 par due 3/2019)	8.25% (Libor + 7.00%/Q)	3/13/2014	700	700(2)(25)(28)	
	nearthcare moustry	First lien senior secured loan (\$24,316 par due 3/2019)	8.25% (Libor + 7.00%/Q)	3/13/2014	24,316	24,316(2)(25)	
		Class A preferred units (2,475,000 units)		3/13/2014	2,475	2,723(2)	
		Class B common units (275,000 units)		3/13/2014	275	303(2)	
					27,766	28,042	
Dwyer Acquisition Parent, Inc. and TDG Group Holding Company	Operator of multiple franchise concepts primarily related to home maintenance or repairs	Senior subordinated loan (\$52,670 par due 2/2020)	11.00%	8/15/2014	52,670	52,670(2)	
	or repairs	Common stock (30,000 shares)		8/15/2014	3,000	3,439(2)	
					55,670	56,109	
GHS Interactive Security, LLC and LG	Originates residential security	First lien senior secured loan (\$8,578	7.50% (Libor + 6.00%/S)	12/13/2013	8,626	8,578(25)	

Security Holdings, LLC(30)	alarm contracts	par due 5/2018)  Class A membership units (1,560,000 units)		12/13/2013	1,607 10,233	728 9,306
Massage Envy, LLC(30)	Franchisor in the massage industry	First lien senior secured loan (\$28,245	8.50% (Libor + 7.25%/Q)	9/27/2012	28,245	28,245(2)(25)
		par due 9/2018) First lien senior secured loan (\$47,716	8.50% (Libor + 7.25%/Q)	9/27/2012	47,716	47,716(3)(25)
		par due 9/2018) Common stock (3,000,000 shares)		9/27/2012	3,000	4,306(2)
					78,961	80,267
McKenzie Sports Products, LLC(30)	Designer, manufacturer and distributor of hunting-related supplies	First lien senior secured loan (\$84,500 par due 9/2020)	6.75% (Libor + 5.75%/M)	9/18/2014	84,500	83,654(2)(12)(25)
OpenSky Project, Inc.	Social commerce platform operator	First lien senior secured loan (\$3,000	10.00%	6/4/2014	2,960	3,000(2)
		par due 9/2017) Warrant to purchase up to 46,996 shares of Series D preferred stock		6/4/2014	48	48(2)
			F-36		3,008	3,048

Company(1)	Business Description	Investment	Interest(5)(11)	Acquisition Date	Amortized Cost	Fair Value	Percentage of Net Assets
PODS Funding Corp. II	Storage and warehousing	First lien senior secured loan (\$3,899 par due 12/2018) First lien senior secured loan (\$33,989 par due 12/2018)	7.00% (Libor + 6.00%/Q) 7.00% (Libor + 6.00%/Q)	3/12/2014	3,899	3,899(25) 33,989(25)	
					37,888	37,888	
Spin HoldCo Inc.	Laundry service and equipment provider	Second lien senior secured loan (\$140,000 par due 5/2020)	8.00% (Libor + 7.00%/M)	5/14/2013	140,000	137,200(2)(25)	
TWH Water Treatment Industries, Inc., TWH Filtration Industries, Inc. and TWH Infrastructure	Wastewater infrastructure repair, treatment and filtration company	First lien senior secured loan (\$2,240 par due 10/2019)	10.25% (Libor + 9.25%/Q)	10/10/2014	2,240	2,240(2)(25)	
Industries, Inc.(30)		First lien senior secured loan (\$36,400 par due 10/2019)	10.25% (Libor + 9.25%/Q)	10/10/2014	36,400	36,400(2)(25)	
					38,640	38,640	
United Road Towing, Inc.	Towing company	Warrants to purchase up to 607 shares		4/1/2010			
Wash Multifamily Laundry Systems, LLC	Laundry service and equipment provider	Second lien senior secured loan (\$78,000 par due 2/2020)	7.75% (Libor + 6.75%/Q)	6/26/2012	78,000	78,000(2)(25)	
					815,348	798,254	15.11%
<b>Consumer Products</b>							
Feradyne Outdoors, LLC and Bowhunter Holdings, LLC(30)	Provider of branded archery and bowhunting accessories	First lien senior secured loan (\$50,100 par due 3/2019)	6.55% (Libor + 5.55%/Q)	4/24/2014	50,100	50,100(2)(22)(25	)
	accessories	First lien senior secured loan (\$6,953	4.00% (Libor + 3.00%/Q)	4/24/2014	6,953	6,953(2)(25)	
		par due 3/2019) Common units (300 units)		4/24/2014	3,000	2,573(2)	
					60,053	59,626	
Implus Footcare, LLC	Provider of footwear and other	Preferred stock (455 shares)	6.00% PIK	10/31/2011	4,740	4,740(2)	
	accessories	Common stock (455 shares)		10/31/2011		1,414(2)	
					4,740	6,154	
Indra Holdings Corp.	Designer, marketer, and distributor of rain and cold weather products	Second lien senior secured loan (\$80,000 par due 11/2021)	8.50% (Libor + 7.50%/Q)	5/1/2014	78,814	79,199(2)(25)	

Matrixx Initiatives, Inc. and Wonder Holdings Acquisition Corp.	Developer and marketer of OTC healthcare products	Warrants to purchase up to 1,489 shares of preferred stock Warrants to purchase		7/27/2011 7/27/2011		921(2)	
		up to 1,654,678 shares of common stock		7/2//2011		(2)	
						921	
Oak Parent, Inc.	Manufacturer of athletic apparel	First lien senior secured loan (\$30,256 par due 4/2018)	7.50% (Libor + 7.00%/Q)	4/2/2012	30,172	30,256(3)(25)	
		First lien senior secured loan (\$157 par due 4/2018)	9.25% (Base Rate + 6.00%/Q)	4/2/2012	157	157(3)(25)	
		First lien senior secured loan (\$8,551 par due 4/2018)	7.50% (Libor + 7.00%/Q)	4/2/2012	8,527	8,551(4)(25)	
		First lien senior secured loan (\$44 par due 4/2018)	9.25% (Base Rate + 6.00%/Q)	4/2/2012	44	44(4)(25)	
					38,900	39,008	
PG-ACP Co-Invest, LLC	Supplier of medical uniforms, specialized medical footwear and accessories	Class A membership units (1,000,0000 units)		8/29/2012	1,000	1,444(2)	
			F-37				

Company(1)	Business Description	Investment	Interest(5)(11)	Acquisition Date	Amortized Cost	F Fair Value	Percentage of Net Assets
Plantation Products, LLC, Seed Holdings, Inc. and Flora Parent, Inc.(30)	Provider of branded lawn and garden products	First lien senior secured revolving loan (\$9,007 par due 12/2020)	5.00% (Libor + 4.00%/Q)	12/23/2014	9,007	9,007(2)(25)	
		First lien senior secured loan (\$79,000	5.00% (Libor + 4.00%/Q)	12/23/2014	78,545	79,000(2)(25)	
		par due 12/2020) Second lien senior secured loan (\$66,000	9.94% (Libor + 8.94%/Q)	12/23/2014	65,620	66,000(2)(25)	
		par due 6/2021) Common stock (30,000 shares)		12/23/2014	3,000	3,000(2)	
					156,172	157,007	
Shock Doctor, Inc. and BRP Hold 14, LLC(30)	Developer, marketer and distributor of sports protection equipment and accessories.	First lien senior secured loan (\$1,333 par due 3/2020)	8.75% (Libor + 7.75%/Q)	3/14/2014	1,333	1,333(2)(25)	
	accessories.	First lien senior secured loan (\$5,721 par due 3/2020)	8.75% (Libor + 7.75%/Q)	3/14/2014	5,721	5,721(2)(25)	
		First lien senior secured loan (\$53,729 par due 3/2020)	8.75% (Libor + 7.75%/Q)	3/14/2014	53,729	53,729(3)(25)	
		First lien senior secured loan (\$19,950 par due 3/2020)	8.75% (Libor + 7.75%/Q)	3/14/2014	19,950	19,950(4)(25)	
		Class A preferred units (50,000 units)		3/14/2014	5,000	5,529(2)	
					85,733	86,262	
The Step2 Company, LLC(7)	Toy manufacturer	Second lien senior secured loan (\$27,583 par due 9/2019)	10.00% PIK	4/1/2010	27,463	27,583(2)	
		Second lien senior secured loan (\$4,500 par due 9/2019)	10.00%	3/13/2014	4,500	4,500(2)	
		Second lien senior secured loan (\$37,207 par due 9/2019)		4/1/2010	30,802	9,043(2)(24)	
		Common units (1,116,879 units)		4/1/2010	24		
		Class B common units (126,278,000 units)		10/30/2014		(2)	
		Warrants to purchase up to 3,157,895 units		4/1/2010			
					62,789	41,126	
Varsity Brands Holding Co., Inc., Hercules Achievement, Inc., Hercules Achievement Holdings, Inc. and Hercules VB	Leading manufacturer and distributor of textiles, apparel & luxury goods	Second lien senior secured loan (\$180,000 par due 12/2022)	9.75% (Libor + 8.75%/M)	12/11/2014	178,200	180,000(2)(25)	
Holdings, Inc.		Common stock		12/11/2014	4,147	4,147(2)	
		(3,353,371 shares) Common stock (3,353,371 shares)		12/11/2014	3,353	3,353(2)	

					185,700	187,500	
Woodstream Corporation	Pet products manufacturer	First lien senior secured loan (\$12 par due 8/2016)	7.00% (Base Rate + 3.75%/Q)	4/18/2012	12	12(4)(25)	
		First lien senior secured loan (\$4,804 par due 8/2016)	6.00% (Libor + 5.00%/Q)	4/18/2012	4,804	4,804(4)(25)	
		Senior subordinated loan (\$80,000 par due 2/2017)	11.50%	4/18/2012	78,178	80,000(2)	
		Common stock (4,254 shares)		1/22/2010	1,222	2,816(2)	
					84,216	87,632	
					758,117	745,879	14.12%

Company(1) Power Generation	Business Description	Investment	Interest(5)(11)	Acquisition Date	Amortized Cost	Fair Value	Percentage of Net Assets
Alphabet Energy, Inc.	Technology developer to convert waste-heat into electricity	First lien senior secured loan (\$1,960 par due 7/2017)	9.50%	12/16/2013	1,894	1,960(2)	
	electricity	First lien senior secured loan (\$2,880 par due 7/2017)	9.62%	12/16/2013	2,683	2,880(2)	
		Series B preferred stock (74,449 shares)		2/26/2014	250	250(2)	
		Warrant to purchase up to 59,524 shares of Series B preferred stock		12/16/2013	146	125(2)	
					4,973	5,215	
Bicent (California) Holdings LLC	Gas turbine power generation facilities operator	Senior subordinated loan (\$49,706 par due 2/2021)	8.25% (Libor + 7.25%/Q)	2/6/2014	49,706	49,706(2)(25)	
Brush Power, LLC	Gas turbine power generation facilities operator	First lien senior secured loan (\$1,730 par due 8/2020)	7.50% (Base Rate + 4.25%/Q)	8/1/2013	1,730	1,730(2)(25)	
	орстаног	First lien senior secured loan (\$86,384 par due 8/2020)	6.25% (Libor + 5.25%/Q)	8/1/2013	86,384	86,384(2)(25)	
					88,114	88,114	
CPV Maryland Holding Company II, LLC	Gas turbine power generation facilities operator	Senior subordinated loan (\$42,838 par due 12/2020)	5.00% Cash, 5.00% PIK	8/8/2014	42,838	42,838(2)	
	operation	Warrant to purchase up to 4 units of common stock		8/8/2014		200(2)	
					42,838	43,038	
DESRI VI Management Holdings, LLC	Wind and solar power generation facility operator	Senior subordinated loan (\$26,500 par due 12/2021)	9.75%	12/24/2014	26,500	26,500(2)	
	racinty operator	Non-controlling units (10.0 units)		12/24/2014	1,483	1,483(2)	
					27,983	27,983	
DESRI Wind Development Acquisition Holdings, L.L.C.	Wind and solar power generation facility operator	Senior subordinated loan (\$14,750 par due 8/2021)	9.25%	8/26/2014	14,750	14,750(2)	
L.E.C.	racinty operator	Non-controlling units (7.5 units)		8/26/2014	806	806(2)	
					15,556	15,556	
Green Energy Partners, Stonewall LLC and Panda Stonewall Intermediate Holdings II LLC(30)	Gas turbine power generation facilities operator	Senior subordinated loan (\$81,500 par due 12/2021)	13.25%	11/13/2014	81,500	81,500(2)	
Joule Unlimited Technologies, Inc. and Stichting Joule Global Foundation	Renewable fuel and chemical production developer	First lien senior secured loan (\$5,909 par due 2/2017)	10.00%	7/25/2013	5,873	5,909(2)(23)	

Warrant to purchase up

to 32,051 shares of Series C-2 preferred

4/2019)

operator

7/25/2013

39(2)(8)

		stock				
					5,873	5,948
La Paloma Generating Company, LLC	Natural gas fired, combined cycle plant operator	Second lien senior secured loan (\$10,000 par due 2/2020)	9.25% (Libor + 8.25%/Q)	2/20/2014	9,652	9,400(2)(25)
Moxie Liberty LLC	Gas turbine power generation facilities operator	First lien senior secured loan (\$100,000 par due 8/2020)	7.50% (Libor + 6.50%/Q)	8/21/2013	98,900	100,000(2)(25)
Moxie Patriot LLC	Gas turbine power generation facilities operator	First lien senior secured loan (\$100,000 par due 12/2020)	6.75% (Libor + 5.75%/Q)	12/19/2013	99,000	100,000(2)(25)
Panda Sherman Power, LLC	Gas turbine power generation facilities operator	First lien senior secured loan (\$32,429 par due 9/2018)	9.00% (Libor + 7.50%/Q)	9/14/2012	32,429	32,429(2)(25)
Panda Temple Power II, LLC	Gas turbine power generation facilities	First lien senior secured loan (\$20,000 par due	7.25% (Libor + 6.00%/Q)	4/3/2013	19,852	20,000(2)(25)

Company(1) Panda Temple Power, LLC	Business Description Gas turbine power generation facilities operator	Investment First lien senior secured loan (\$60,000 par due 7/2018)	Interest(5)(11) 11.50% (Libor + 10.00%/Q)	Acquisition Date 7/17/2012	Amortized Cost 58,719	Fair Value 60,000(2)(25)	Percentage of Net Assets
PERC Holdings 1 LLC	Operator of recycled energy, combined heat and power, and energy efficiency facilities	Class B common units (21,653,543 units)		10/20/2014	21,654	21,654(2)	
					656,749	660,543	12.50%
Business Services							
2329497 Ontario Inc.(8)	Outsourced data center infrastructure and related services provider	Second lien senior secured loan (\$42,480 par due 6/2019)	10.50% (Libor + 9.25%/M)	12/13/2013	43,323	36,006(2)(25)	
BlackArrow, Inc.	Advertising and data solutions software platform provider	First lien senior secured loan (\$8,000 par due 9/2017)	9.25%	3/13/2014	7,782	8,000(2)	
	promon	Warrant to purchase up to 517,386 units of Series C preferred stock		3/13/2014		76(2)	
					7,782	8,076	
CallMiner, Inc.	Provider of cloud-based conversational analytics solutions	First lien senior secured loan (\$4,000 par due 5/2018)	10.00%	7/23/2014	3,973	4,000(2)	
	anarytics solutions	First lien senior secured loan (\$2,000 par due 9/2018)	10.00%	7/23/2014	1,986	2,000(2)	
		Warrant to purchase up to 2,350,636 shares of Series 1 preferred stock		7/23/2014		(2)	
					5,959	6,000	
Cast & Crew Payroll, LLC and Centerstage Co-Investors, L.L.C.(6)(30)	Payroll and accounting services provider to the entertainment industry	First lien senior secured loan (\$27,930 par due 10/2019)	4.00% (Libor + 3.00%/Q)	12/24/2012	27,930	27,930(2)(25)	
	industry	First lien senior secured loan (\$53,569 par due 10/2019)	7.00% (Libor + 6.00%/Q)	12/24/2012	53,569	53,569(2)(16)(25	j)
		First lien senior secured loan (\$41,813 par due 10/2019)	7.00% (Libor + 6.00%/Q)	12/24/2012	41,813	41,813(3)(16)(25	j)
		Class A membership units (2,500,000 units)		12/24/2012	57	5,885(2)	
		Class B membership units (2,500,000 units)		12/24/2012	57	5,885(2)	

					123,426	135,082
CIBT Investment Holdings, LLC	Expedited travel document processing services	Class A shares (2,500 shares)		12/15/2011	2,500	4,915(2)
Command Alkon, Incorporated and CA Note Issuer, LLC	Software solutions provider to the ready-mix concrete industry	Second lien senior secured loan (\$10,000 par due 8/2020)	9.25% (Libor + 8.25%/Q)	9/28/2012	10,000	10,000(2)(25)
	•	Second lien senior secured loan (\$26,500 par due 8/2020)	9.25% (Libor + 8.25%/Q)	9/28/2012	26,500	26,500(2)(25)
		Second lien senior secured loan (\$11,500 par due 8/2020)	9.25% (Libor + 8.25%/Q)	9/28/2012	11,500	11,500(2)(25)
		Senior subordinated loan (\$17,621 par due 8/2021)	14.00% PIK	8/8/2014	17,621	17,621(2)
			F-40		65,621	65,621

Company(1)	Business Description	Investment	Interest(5)(11)	Acquisition Date	Amortized Cost	Fair Value	Percentage of Net Assets
Compuware Parent, LLC	Web and mobile cloud performance testing and monitoring services provider	Class A-1 common stock (4,132 units)	2002.03(0)(12)	12/15/2014	2,250	2,527(2)	1155000
	provider	Class B-1 common stock (4,132 units)		12/15/2014	450	505(2)	
		Class C-1 common stock (4,132 units)		12/15/2014	300	337(2)	
		Class A-2 common stock (4,132 units)		12/15/2014		(2)	
		Class B-2 common stock (4,132 units)		12/15/2014		(2)	
		Class C-2 common stock (4,132 units)		12/15/2014		(2)	
					3,000	3,369	
Coverall North America, Inc.	Commercial janitorial services provider	Letter of credit facility		1/17/2013		(29)	
Directworks, Inc. and Co-Exprise Holdings, Inc.(30)	Provider of cloud-based software solutions for direct materials sourcing and supplier management for manufacturers	First lien senior secured loan (\$2,500 par due 4/2018)	10.25% (Libor + 9.25%/M)	12/19/2014	2,500	2,500(2)(25	)
	manatectaters	Warrant to purchase up to 1,875,000 shares of Series 1 preferred stock		12/19/2014		(2)	
					2,500	2,500	
DTI Holdco, Inc. and OPE DTI Holdings, Inc.	Provider of legal process outsourcing and managed	First lien senior secured loan (\$1,000 par due 8/2020)	5.75% (Libor + 4.75%/Q)	8/19/2014	1,000	1,000(2)(25	)
	services	Class A common stock (7,500 shares)		8/19/2014	7,500	8,383(2)	
		Class B common stock (7,500 shares)		8/19/2014		(2)	
					8,500	9,383	
First Insight, Inc.	SaaS company providing merchandising and pricing solutions to companies	First lien senior secured loan (\$3,267 par due 4/2017)	9.50%	3/20/2014	3,193	3,267(2)	
	worldwide	Warrants to purchase up to 122,827 units of Series C preferred stock		3/20/2014		6(2)	
					3,193	3,273	
HCPro, Inc. and HCP Acquisition Holdings, LLC(7)	Healthcare compliance advisory services	Senior subordinated loan (\$9,398 par due 5/2015)		3/5/2013	2,691	(2)(2	24)
		Class A units (14,293,110 units)		6/26/2008	12,793	(2)	

				15,484	
IfByPhone Inc.	Voice-based marketing automation software provider	Warrant to purchase up to 124,300 shares of Series C preferred stock	10/15/2012	88	79(2)
Investor Group Services, LLC(6)	Business consulting for private equity and corporate clients	Limited liability company membership interest (7.75% interest)	6/22/2006		625
IronPlanet, Inc.(30)	Online auction platform provider for used heavy equipment	First lien senior secured revolving loan	9/24/2013		(2)(27)
	equipment	Warrant to purchase to up to 133,333 shares of Series C preferred stock	9/24/2013	214	244(2)
				214	244
		F-41			

Company(1) ISS #2, LLC(30)	Business Description Provider of repairs, refurbishments and services to the broader industrial end user markets	Investment First lien senior secured loan (\$54,767 par due 6/2018)	Interest(5)(11) 6.50% (Libor + 5.50%/M)	Acquisition Date 6/5/2013	Amortized Cost 54,767	P Fair Value 54,767(2)(25)	ercentage of Net Assets
		First lien senior secured loan (\$4,900 par due 6/2018)	6.50% (Libor + 5.50%/M)	6/5/2013	4,900	4,900(2)(25)	
		First lien senior secured loan (\$44,325 par due 6/2018)	6.50% (Libor + 5.50%/Q)	6/5/2013	44,325	44,325(3)(25)	
					103,992	103,992	
Itel Laboratories, Inc.(30)	Data services provider for building materials to property insurance industry	Preferred units (1,798,391 units)		6/29/2012	1,000	1,289(2)	
Market Track Holdings, LLC	Business media consulting services	Preferred stock (1,500 shares)		12/13/2013	1,982	1,912	
	company	Common stock (15,000 shares)		12/13/2013	1,982	1,780	
					3,964	3,692	
Maximus Holdings, LLC	Provider of software simulation tools and related services	Warrants to purchase up to 1,050,013 shares of common stock		12/13/2013		610	
Multi-Ad Services, Inc.(6)	Marketing services and software provider	Preferred units (1,725,280 units)		4/1/2010	788	2,118	
	F	Common units (1,725,280 units)		4/1/2010			
					788	2,118	
MVL Group, Inc.(7)	Marketing research provider	Senior subordinated loan (\$430 par due 7/2012)		4/1/2010	226	226(2)(24)	
		Common stock (560,716 shares)		4/1/2010		(2)	
					226	226	
NComputing, Inc.	Desktop virtualization hardware and software technology service provider	Warrant to purchase up to 462,726 shares of Series C preferred stock		3/20/2013		12(2)	
PeakColo Holdings, Inc. and Powered by Peak LLC(30)	Wholesaler of cloud-based software applications and services	First lien senior secured loan (\$4,000 par due 11/2018)	9.75% (Libor + 8.75%/M)	11/3/2014	3,909	3,920(2)(25)	
	SCIVICES	Warrant to purchase up to 2,037 shares of Series A preferred stock		11/3/2014	93	93(2)	

					4,002	4,013
PHL Investors, Inc., and PHL Holding Co.(7)	Mortgage services	Class A common stock (576 shares)		7/31/2012	3,768	(2)
Powersport Auctioneer Holdings, LLC	Powersport vehicle auction operator	Common units (1,972 units)		3/2/2012	1,000	963(2)
R2 Acquisition Corp.	Marketing services	Common stock (250,000 shares)		5/29/2007	250	181(2)
Rocket Fuel Inc.	Provider of open and integrated software for digital marketing optimization	Common stock (11,405 units)	5	9/9/2014	40	92(2)
Ship Investor & Cy S.C.A.(8)	Payment processing provider	Common stock (936,693 shares)	F-42	12/13/2013	1,729	3,135

Company(1)	Business Description	Investment	Interest(5)(11)	Acquisition Date	Amortized Cost	Fair Value	Percentage of Net Assets
Tripwire, Inc.(30)	IT security software provider	First lien senior secured loan (\$65,716 par due 5/2018) First lien senior	7.00% (Libor + 5.75%/Q) 7.00%	5/23/2011 5/23/2011	65,716 38,582	66,373(2)(25) 38,968(3)(25)	
		secured loan (\$38,582 par due 5/2018) First lien senior	(Libor + 5.75%/Q) 7.00%	5/23/2011	7,716	7,794(4)(25)	
		secured loan (\$7,716 par due 5/2018) Class A common	(Libor + 5.75%/Q)	5/23/2011	2,970	4,098(2)	
		stock (2,970 shares) Class B common stock (2,655,638 shares)		5/23/2011	30	11,602(2)	
					115,014	128,835	
Velocity Holdings Corp.	Hosted enterprise resource planning application management services provider	Common units (1,713,546 units)		12/13/2013	4,503	3,270	
Venturehouse-Cibernet Investors, LLC	Financial settlement services for intercarrier wireless roaming	Equity interest		4/1/2010		(2)	
					521,866	527,601	9.99%
Education							
Campus Management Corp. and Campus Management Acquisition Corp.(6)	Education software developer	Preferred stock (485,159 shares)		2/8/2008	10,520	10,161(2)	
Infilaw Holding, LLC(30)	Operator of for-profit law	First lien senior secured revolving		8/25/2011		(2)(27)	
	schools	loan First lien senior secured loan (\$1 par	9.50% (Libor + 8.50%/Q)	8/25/2011	1	1(2)(25)	
		due 8/2016) First lien senior secured loan (\$9,411	9.50% (Libor + 8.50%/Q)	8/25/2011	9,411	9,411(3)(25)	
		par due 8/2016) Series A preferred	9.50%	8/25/2011	124,890	124,890(2)(25)	
		units (124,890 units) Series B preferred units (3.91 units)	(Libor + 8.50%/Q)	10/19/2012	9,245	12,840(2)	
					143,547	147,142	
Instituto de Banca y Comercio, Inc. & Leeds IV Advisors, Inc.	Private school operator	First lien senior secured loan (\$58,798 par due		4/24/2013	52,972	47,039(2)(24)	
,		12/2016) First lien senior secured loan (\$1,996 par due 12/2016)		6/13/2014	1,996	1,597(2)(24)	

		Series B preferred stock (1,750,000 shares)		8/5/2010	5,000	(2)
		Series C preferred stock (2,512,586		6/7/2010	689	(2)
		shares) Common stock (20 shares)		6/7/2010		(2)
					60,657	48,636
Lakeland Tours, LLC(30)	Educational travel provider	First lien senior secured revolving loan		10/4/2011		(2)(27)
		First lien senior secured loan (\$4,181 par due 1/2017)	5.25% (Libor + 4.25%/Q)	10/4/2011	4,180	4,181(2)(25)
		First lien senior secured loan (\$85,688 par due 1/2017)	8.50% (Libor + 7.50%/Q)	10/4/2011	85,664	85,688(2)(15)(25)
		First lien senior secured loan (\$40,362 par due	8.50% (Libor + 7.50%/Q)	10/4/2011	40,305	40,362(3)(15)(25)
		1/2017) Common stock (5,000 shares)		10/4/2011	5,000	5,261(2)
					135,149	135,492
PIH Corporation(30)	Franchisor of education-based early childhood	First lien senior secured revolving loan (\$621 par due	7.25% (Libor + 6.25%/M)	12/13/2013	621	621(2)(25)
	centers	6/2017) First lien senior secured loan (\$35,512 par due 6/2017)	7.25% (Libor + 6.25%/M)	12/13/2013	36,127	35,512(2)(25)
			F-43		36,748	36,133

Company(1)	Business Description	Investment	Interest(5)(11)	Acquisition Date	Amortized Cost	Fair Value	Percentage of Net Assets
R3 Education, Inc. and EIC	Medical school	Preferred stock (1,977		7/30/2008	494	494(2)	
Acquisitions Corp.	operator	shares) Common membership interest (15.76% interest)		9/21/2007	15,800	26,199(2)	
		Warrants to purchase up to 27,890 shares		12/8/2009	0	0(2)	
					16,294	26,693	
Regent Education, Inc.(30) Provider of software solutions designed to optimize the financial aid and enrollment processes	First lien senior secured loan (\$3,000 par due 1/2018)	10.00%	7/1/2014	2,934	2,940(2)		
	enrollment processes	Warrant to purchase up to 987,771 shares of Series CC preferred stock		7/1/2014		76(2)	
					2,934	3,016	
RuffaloCODY, LLC(30)	Provider of student fundraising and enrollment management	First lien senior secured loan (\$12,683 par due 5/2019)	5.57% (Libor + 4.32%/Q)	5/29/2013	12,683	12,620(2)(25)	
	services	First lien senior secured loan (\$18,860 par due 5/2019)	5.57% (Libor + 4.32%/Q)	5/29/2013	18,860	18,765(2)(25)	
		First lien senior secured loan (\$11,709 par due 5/2019)	5.57% (Libor + 4.32%/Q)	5/29/2013	11,709	11,651(4)(25)	
					43,252	43,036	
WCI-Quantum Holdings, Inc.	Distributor of instructional products, services and resources	Series A preferred stock (1,272 shares)		10/24/2014	1,000	1,000(2)	
					450,101	451,309	8.54%
Financial Services							
AllBridge Financial, LLC(7)	Asset management services	Equity interests		4/1/2010	1,140	5,804	
Callidus Capital Corporation(7)	Asset management services	Common stock (100 shares)		4/1/2010	3,000	1,702	
Ciena Capital LLC(7)(30)	Real estate and small business loan servicer	First lien senior secured revolving loan (\$14,000 par due	6.00%	11/29/2010	14,000	14,000(2)	
		12/2014) First lien senior secured loan (\$1,000	12.00%	11/29/2010	1,000	1,000(2)	
		par due 12/2016) First lien senior secured loan (\$10,000 par due 12/2016)	12.00%	11/29/2010	10,000	10,000(2)	
		• • • • • • • • • • • • • • • • • • • •	12.00%	11/29/2010	5,000	5,000(2)	

First lien senior secured loan (\$5,000 par due 12/2016)

		par due 12/2016) Equity interests		11/29/2010	49,374	19,907(2)	
					79,374	49,907	
Commercial Credit Group, Inc.	Commercial equipment finance and leasing company	Senior subordinated loan (\$28,000 par due 5/2018)	12.75%	5/10/2012	28,000	28,000(2)	
Cook Inlet Alternative Risk, LLC	Risk management services	Senior subordinated loan (\$750 par due 9/2015)	9.00%	9/30/2011	750	750(2)	
Gordian Acquisition Corp.	Financial services firm	Common stock (526 shares)		11/30/2012		(2)	
Imperial Capital Group LLC	Investment services	Class A common units (23,130 units)		5/10/2007	11,248	15,633(2)	
		2006 Class B common units (7,578 units)		5/10/2007	2	4(2)	
		2007 Class B common units (945 units)		5/10/2007		(2)	
					11,250	15,637	
Ivy Hill Asset Management, L.P.(7)(9)	Asset management services	Member interest (100.00% interest)		6/15/2009	170,961	259,325	
			F-44				

Company(1) Javlin Three LLC, Javlin Four LLC, and Javlin Five LLC(9)(30)	Business Description Asset-backed financial services	Investment First lien senior secured revolving loan (\$42,400 par due 6/2017)	Interest(5)(11) 8.41% (Libor + 8.25%/M)	Acquisition Date 6/24/2014	Cost 42,400	Fair Value 42,400(2)	Percentage of Net Assets
					336,875	403,525	7.64%
Restaurants and Food Services							
ADF Capital, Inc., ADF Restaurant Group, LLC, and ARG Restaurant Holdings, Inc.	Restaurant owner and operator	First lien senior secured loan (\$28,581 par due 12/2018)	9.25% (Libor + 8.25%/Q)	11/27/2006	28,581	27,152(2)(20)(25	)
		First lien senior secured loan (\$10,919 par due 12/2023)	9.25% (Libor + 8.25%/Q)	11/27/2006	10,922	10,373(3)(20)(25	)
		Promissory note (\$18,817 par due 12/2018)		11/27/2006	13,770	346(2)	
		Warrants to purchase up to 23,750 units of Series D common stock		12/18/2013	24	(2)	
					53,297	37,871	
Benihana, Inc.(30)	Restaurant owner and operator	First lien senior secured loan (\$4,888 par due 1/2019)	6.75% (Libor + 5.50%/Q)	8/21/2012	4,888	4,790(4)(25)	
DineInFresh, Inc.	Meal-delivery provider	First lien senior secured loan (\$7,500	9.75% (Libor + 8.75%/Q)	12/19/2014	7,425	7,500(2)(25)	
		par due 7/2018) Warrant to purchase up to 143,079 shares of Series A preferred stock		12/19/2014		3(2)	
					7,425	7,503	
Garden Fresh Restaurant Corp.(30)	Restaurant owner and operator	First lien senior secured revolving loan (\$1,100 par due	10.00% (Libor + 8.50%/M)	10/3/2013	1,100	1,100(2)(25)(28	)
		7/2018) First lien senior secured loan (\$42,219 par due 7/2018)	10.00% (Libor + 8.50%/M)	10/3/2013	42,219	42,219(3)(25)	
					43,319	43,319	
Global Franchise Group, LLC and GFG Intermediate Holding, Inc.	Worldwide franchisor of quick service restaurants	First lien senior secured loan (\$62,500 par due 12/2019)	10.57% (Libor + 9.57%/Q)	12/18/2014	62,500	62,500(2)(25)	
Hojeij Branded Foods, Inc.(30)	Airport restaurant operator	First lien senior secured revolving loan (\$1,450 par due	9.00% (Libor + 8.00%/Q)	2/15/2012	1,450	1,450(2)(25)(28	)
		2/2017) First lien senior secured loan (\$14,442 par due 2/2017)	9.00% (Libor + 8.00%/Q)	2/15/2012	14,442	14,442(2)(25)	

		First lien senior secured loan (\$9,407 par due 2/2017)	9.00% (Libor + 8.00%/Q)	7/15/2014	9,407	9,407(2)(25)
		First lien senior secured loan (\$14,442 par due 2/2017)	9.00% (Libor + 8.00%/Q)	2/15/2012	14,136	14,442(2)(25)
		Warrants to purchase up to 7.5% of membership interest		2/15/2012		507(2)
		Warrants to purchase up to 324 shares of Class A common stock		2/15/2012	669	7,313(2)
					40,104	47,561
Orion Foods, LLC (fka Hot Stuff Foods, LLC)(7)	Convenience food service retailer	First lien senior secured loan (\$8,069 par due 9/2015)		4/1/2010	8,069	3,106(2)(24)
		Second lien senior secured loan (\$19,420 par due 9/2015)		4/1/2010		(2)(24)
		Preferred units (10,000 units)		10/28/2010		(2)
		Class A common units (25,001 units)		4/1/2010		(2)
		Class B common units (1,122,452 units)		4/1/2010		(2)
			F-45		8,069	3,106

Company(1)	<b>Business Description</b>	Investment	Interest(5)(11)	Acquisition Date	Cost	Fair Value	ercentage of Net Assets
OTG Management, LLC(30)	Airport restaurant operator	First lien senior secured revolving loan (\$2,500 par due 12/2017)	8.75% (Libor + 7.25%/M)	12/11/2012	2,500	2,500(2)(25)	
		First lien senior secured loan (\$6,250 par due 12/2017)	8.75% (Libor + 7.25%/Q)	12/11/2012	6,250	6,250(2)(25)	
		First lien senior secured loan (\$15,700 par due 12/2017)	8.75% (Libor + 7.25%/Q)	12/11/2012	15,700	15,700(2)(25)	
		First lien senior secured loan (\$25,000 par due 12/2017)	8.75% (Libor + 7.25%/Q)	12/11/2012	25,000	25,000(2)(25)	
		Common units (3,000,000 units)		1/5/2011	3,000	2,238(2)	
		Warrants to purchase up to 7.73% of common units		6/19/2008	100	4,464(2)	
					52,550	56,152	
Performance Food Group, Inc. and Wellspring Distribution Corp	Food service distributor	Second lien senior secured loan (\$24,328 par due 11/2019)	6.25% (Libor + 5.25%/M)	5/14/2013	24,234	24,084(2)(25)	
Sisting and Corp		Class A non-voting common stock (1,366,120 shares)		5/3/2008	6,303	8,507(2)	
					30,537	32,591	
Restaurant Holding Company, LLC	Fast food restaurant operator	First lien senior secured loan (\$37,312 par due 2/2019)	8.75% (Libor + 7.75%/M)	3/13/2014	36,998	34,327(2)(25)	
S.B. Restaurant Company	Restaurant owner and	Preferred stock (46,690 shares)		4/1/2010		(2)	
	operator	Warrants to purchase up to 257,429 shares of common stock		4/1/2010		(2)	
					339,687	329,720	6.24%
Manufacturing							
Cambrios Technologies Corporation	Nanotechnology-based solutions for electronic devices and computers	First lien senior secured loan (\$1,212 par due 8/2015)	12.00%	8/7/2012	1,212	1,212(2)	
	сопристо	Warrants to purchase up to 400,000 shares of Series D-4 convertible preferred stock		8/7/2012		13(2)	
					1,212	1,225	
Component Hardware Group, Inc.(30)	Commercial equipment	First lien senior secured revolving loan (\$1,867 par due 7/2019)	5.50% (Libor + 4.50%/M)	7/1/2013	1,867	1,867(2)(25)	

Secured loan (\$4,863 par due 3/2020)   First lien senior secured loan (\$12 par due 3/2020)   Class A membership units (750 units)   Secured loan (\$10,000 par due 11/2017)   Warrant to purchase up to 538,314 shares of Series C preferred stock   Secured loan (\$10,000 par due 11/2017)   Secured loan (\$10,000 par due 11/2017							
First lien senior secured loan (\$1,306 (Libor + 4.50%/M)   1,306 (1,306(4)(25)   1,306(4)(25)   1,306 (1,306(4)(25)   1,306 (1,306(4)(25)   1,306 (1,306(4)(25)   1,306 (1,306(4)(25)   1,306 (1,306(4)(25)   1,306 (1,306(4)(25)   1,306 (1,306(4)(25)   1,306 (1,306(4)(25)   1,306 (1,306(4)(25)   1,306 (1,306(4)(25)   1,306 (1,306(4)(25)   1,306 (1,306(4)(25)   1,306 (1,306(4)(25)   1,306 (1,306(4)(25)   1,306 (1,306(4)(25)   1,306 (1,306(4)(25)   1,306 (1,306(4)(25)   1,306 (1,306 (1,306(4)(25)   1,306 (			secured loan (\$6,838		7/1/2013	6,838	6,838(4)(25)
Harvey Tool Company, LLC and Harvey Tool Company, LLC and Harvey Tool Holding, LLC(30)  First lien senior secured loan (\$4,863 (Libor + 4.75%/Q) par due 3/2020)  First lien senior secured loan (\$12 par due 3/2020)  First lien senior secured loan (\$12 par due 3/2020)  Class A membership units (750 units)  First lien senior secured loan (\$12 par due 3/2020)  Class A membership units (750 units)  First lien senior secured loan (\$12 par due 3/2020)  Class A membership units (750 units)  First lien senior secured loan (\$10,000 par due 11/2017)  Warrant to purchase up to 538,314 shares of Series C preferred stock  9,674  9,300  Mac Lean-Fogg Company  Intelligent transportation systems products in the traffic and rail industries  Senior subordinated loan (\$10,763 par due 10/2023)  Senior subordinated loan (\$10,763 par due 10/2023)			First lien senior secured loan (\$1,306		7/1/2013	1,306	1,306(4)(25)
Company, LLC and Harvey Fool Holding, LLC(30)   First lien senior secured loan (\$12 par due 3/2020)   First lien senior secured loan (\$12 par due 3/2020)   Class A membership units (750 units)   Secured loan (\$10,000 par due 11/2017)   Warrant to purchase up to 538,314 shares of Series C preferred stock   Senior subordinated loan (\$10,763 par due 10/2023)   Senior subordinated loan (\$10,763 par due 10/2023)   Senior subordinated loan (\$10,002 par due 11/2013)   Senior subordinated loan (\$10,000 par due						10,011	10,011
First lien senior secured loan (\$12 par due 3/2020) Class A membership units (750 units)    Secured loan (\$12 par due 3/2020)   Class A membership units (750 units)    Secured loan (\$10,000 par due 11/2017)   Warrant to purchase up to 538,314 shares of Series C preferred stock    Mac Lean-Fogg Company   Intelligent transportation systems products in the traffic and rail industries   Secured loan (\$101,763 par due 10/2023)	Harvey Tool Company, LLC and Harvey Tool Holding, LLC(30)	to the metalworking	secured loan (\$4,863		3/28/2014	4,863	4,863(2)(25)
Class A membership units (750 units)   3/28/2014   750   958(2)	Tool Holding, EEC(50)	industry	First lien senior secured loan (\$12 par		3/28/2014	12	12(2)(25)
Energy storage devices  Secured loan (\$10,000 par due 11/2017)  Warrant to purchase devices  Up to 538,314 shares of Series C preferred stock  9,674  9,300  9,674  9,300  9,674  9,300  PIK  10/31/2013  101,763  101,763(2)  101,763(2)  101,763(2)  101,763(2)			Class A membership		3/28/2014	750	958(2)
devices  secured loan (\$10,000 par due 11/2017) Warrant to purchase up to 538,314 shares of Series C preferred stock  Mac Lean-Fogg Company  Intelligent transportation systems products in the traffic and rail industries  Senior subordinated loan (\$101,000 par due 11/2017) Warrant to purchase 4/29/2014  (2)  9,674  9,300  10/31/2013  101,763  101,763(2)  PIK						5,625	5,833
Warrant to purchase up to 538,314 shares of Series C preferred stock  9,674 9,300  Mac Lean-Fogg Company Intelligent transportation systems products in the traffic and rail industries  Narrant to purchase 4/29/2014 (2)  9,674 9,300  10/31/2013 101,763 101,763(2)  PIK	Ioxus, Inc.		secured loan (\$10,000	9.00%	4/29/2014	9,674	9,300(2)
Mac Lean-Fogg Company Intelligent transportation systems products in the traffic and rail industries  Senior subordinated 9.50% Cash, 1.50% 10/31/2013 101,763 101,763(2) PIK			Warrant to purchase up to 538,314 shares of Series C preferred		4/29/2014		(2)
transportation systems loan (\$101,763 par PIK products in the traffic due 10/2023) and rail industries						9,674	9,300
F-46	Mac Lean-Fogg Company	transportation systems products in the traffic	loan (\$101,763 par	,	10/31/2013	101,763	101,763(2)
			]	F-46			

Company(1)	Business Description	Investment	Interest(5)(11)	Acquisition Date	Cost	Fair Value	ercentage of Net Assets
MWI Holdings, Inc.	Engineered springs, fasteners, and other precision components	First lien senior secured loan (\$28,274 par due 3/2019)	9.38% (Libor + 8.13%/Q)	6/15/2011	28,274	28,274(2)(25)	
	components	First lien senior secured loan (\$20,000 par due 3/2019)	9.38% (Libor + 8.13%/Q)	6/15/2011	20,000	20,000(4)(25)	
					48,274	48,274	
Niagara Fiber Intermediate Corp.(30)	Insoluble fiber filler products	First lien senior secured revolving loan (\$1,881 par due	6.75% (Libor + 5.50%/M)	5/8/2014	1,865	1,806(2)(25)	
		5/2018) First lien senior secured loan (\$15,464 par due 5/2018)	6.75% (Libor + 5.50%/M)	5/8/2014	15,333	14,845(2)(25)	
					17,198	16,651	
Pelican Products, Inc.	Flashlights	Second lien senior secured loan (\$40,000 par due 4/2021)	9.25% (Libor + 8.25%/Q)	4/11/2014	39,947	40,000(2)(25)	
Protective Industries, Inc. dba Caplugs	Plastic protection products	First lien senior secured loan (\$987 par due 10/2019)	6.25% (Libor + 5.25%/M)	11/30/2012	987	987(2)(25)	
		Preferred stock (2,379,361 shares)		5/23/2011	1,298	7,468(2)	
					2,285	8,455	
Saw Mill PCG Partners LLC	Metal precision engineered components	Common units (1,000 units)		1/30/2007	1,000	(2)	
SI Holdings, Inc.	Elastomeric parts, mid-sized composite structures, and composite tooling	Common stock (1,500 shares)		5/30/2014	1,500	1,905(2)	
TPTM Merger Corp.(30)	Time temperature indicator products	First lien senior secured loan (\$40,216 par due 9/2018)	9.42% (Libor + 8.42%/Q)	9/12/2013	40,216	40,216(2)(25)	
		First lien senior secured loan (\$409 par due 9/2018)	4.75% (Libor + 3.75%/Q)	9/12/2013	409	409(2)(25)	
		First lien senior secured loan (\$9,950 par due 9/2018)	4.75% (Libor + 3.75%/Q)	9/12/2013	9,950	9,950(4)(25)	
					50,575	50,575	
					289,064	293,992	5.56%
Containers and Packaging							
GS Pretium Holdings, Inc.	Manufacturer and supplier of high performance plastic containers	Common stock (500,000 shares)		6/2/2014	500	397(2)	

ICSH, Inc.(30)	Industrial container manufacturer, reconditioner and	First lien senior secured revolving loan		8/31/2011		(2)(27)	
	servicer	First lien senior secured loan (\$25,669 par due 8/2016)	6.75% (Libor + 5.75%/Q)	8/31/2011	25,669	25,669(2)(25)	
		First lien senior secured loan (\$23,716 par due 8/2016)	6.75% (Libor + 5.75%/Q)	8/31/2011	23,724	23,716(2)(25)	
		First lien senior secured loan (\$53,515 par due 8/2016)	6.75% (Libor + 5.75%/Q)	8/31/2011	53,515	53,515(3)(25)	
					102,908	102,900	
Microstar Logistics LLC, Microstar Global Asset Management LLC, and MStar Holding	Keg management solutions provider	Second lien senior secured loan (\$142,500 par due 12/2018)	8.50% (Libor + 7.50%/Q)	12/14/2012	142,500	142,500(2)(25)	
Corporation		Common stock (50,000 shares)		12/14/2012	3,951	6,595(2)	
					146,451	149,095	
					249,859	252,392	4.78%
Oil and Gas							
Lonestar Prospects, Ltd.	Sand proppant producer and distributor to the oil and natural gas industry	First lien senior secured loan (\$75,187 par due 9/2018)	8.50% (Libor + 6.50% Cash, 1.00% PIK/Q)	9/18/2014	75,187	72,180(2)(25)	
			F-47				

Company(1) Petroflow Energy Corporation	Business Description Oil and gas exploration and production company	Investment First lien senior secured loan (\$51,147 par due 7/2017)	Interest(5)(11) 12.00% (Libor + 8.00% Cash, 3.00% PIK /Q)	Acquisition Date 7/31/2014	Amortized Cost 50,165	Fair Value 47,055(2)(25)	Percentage of Net Assets
UL Holding Co., LLC and Universal Lubricants, LLC(6)	Manufacturer and distributor of re-refined oil products	Second lien senior secured loan (\$11,136 par due 12/2016)		4/30/2012	8,761	9,187(2)(24)	
	products	Second lien senior secured loan (\$47,233		4/30/2012	37,229	38,967(2)(24)	
		par due 12/2016) Second lien senior secured loan (\$5,496 par due 12/2016)		4/30/2012	4,294	4,534(2)(24)	
		Class A common units (533,351 units)		6/17/2011	4,993	(2)	
		Class B-5 common units (272,834 units)		6/17/2011	2,491	(2)	
		Class C common units (758,546 units)		4/25/2008		(2)	
		Warrant to purchase up to 467,575 shares of Class A units		5/2/2014		(2)	
		Warrant to purchase up to 18,639 shares of Class B-1 units		5/2/2014		(2)	
		Warrant to purchase up to 37,277 shares of Class B-2 units		5/2/2014		(2)	
		Warrant to purchase up to 19,277 shares of Class B-3 units		5/2/2014		(2)	
		Warrant to purchase up to 52,263 shares of Class B-5 units		5/2/2014		(2)	
		Warrant to purchase up to 38,792 shares of Class B-6 units		5/2/2014		(2)	
		Warrant to purchase up to 680,649 shares of Class C units		5/2/2014		(2)	
					57,768	52,688	
					183,120	171,923	3.25%
<b>Retail</b> Fulton Holdings Corp.	Airport restaurant	First lien senior	8.50%	5/10/2013	43,000	43,000(2)(14)	
	operator	secured loan (\$43,000 par due 5/2018) First lien senior	8.50%	5/28/2010	40,000	40,000(3)(14)	
		secured loan (\$40,000 par due 5/2018) Common stock (19,672 shares)		5/28/2010	1,461	3,142(2)	
					84,461	86,142	
Paper Source, Inc. and Pine Holdings, Inc.(30)	Retailer of fine and artisanal paper products	First lien senior secured loan (\$8,863 par due 9/2018)	7.25% (Libor + 6.25%/Q)	9/23/2013	8,863	8,863(2)(25)	

		First lien senior secured loan (\$9,900 par due 9/2018) Class A common stock (36,364 shares)	7.25% (Libor + 6.25%/Q)	9/23/2013 9/23/2013	9,900 6,000	9,900(4)(25) 6,871(2)	
					24,763	25,634	
Things Remembered, Inc. and TRM Holdings Corporation(30)	Personalized gifts retailer	First lien senior secured loan (\$14,443 par due 5/2018)	8.00% (Libor + 6.50%/Q)	5/24/2012	14,443	12,999(4)(25)	
					123,667	124,775	2.36%
Aerospace and Defense							
Cadence Aerospace, LLC (fka PRV Aerospace, LLC)	Aerospace precision components manufacturer	First lien senior secured loan (\$4,414 par due 5/2018)	6.50% (Libor + 5.25%/Q)	5/15/2012	4,387	4,414(4)(25)	
	manufactures	Second lien senior secured loan (\$79,657 par due 5/2019)	10.50% (Libor + 9.25%/Q)	5/10/2012	79,657	76,471(2)(25)	
					84,044	80,885	

F-48

Company(1) ILC Industries, LLC	Business Description Designer and manufacturer of protective cases and technically advanced lighting systems	Investment Second lien senior secured loan (\$40,000 par due 7/2021)	Interest(5)(11) 9.50% (Libor + 8.50%/Q)	Acquisition Date 7/15/2014	Amortized Cost 40,000	Fair Value 40,000(2)(25)	Percentage of Net Assets
Wyle Laboratories, Inc. and Wyle Holdings, Inc.	Provider of specialized engineering, scientific and	Senior preferred stock (775 shares)	8.00% PIK	1/17/2008	121	121(2)	
	technical services	Common stock (1,885,195 shares)		1/17/2008	2,291	2,341(2)	
					2,412	2,462	
					126,456	123,347	2.33%
Commercial Real Estate Finance							
10th Street, LLC and New 10th Street, LLC (7)	Real estate holding company	First lien senior secured loan (\$25,065 par due 11/2019)	7.00% Cash, 1.00% PIK	3/31/2014	25,065	25,065(2)	
		Senior subordinated loan (\$26,964 par due 11/2019)	7.00% Cash, 1.00% PIK	4/1/2010	26,964	26,964(2)	
		Member interest (10.00% interest)		4/1/2010	594	50,926	
		Option (25,000 units)		4/1/2010	25	25	
					52,648	102,980	
Cleveland East Equity, LLC	Hotel operator	Real estate equity interests		4/1/2010		3,544	
Commons R-3, LLC	Real estate developer	Real estate equity interests		4/1/2010			
Crescent Hotels & Resorts, LLC and affiliates(7)	Hotel operator	Senior subordinated loan (\$2,236 par due 9/2011)	15.00%	4/1/2010		(2)	
annates(7)		Common equity interest		4/1/2010			
NPH, Inc.	Hotel property	Real estate equity interests		4/1/2010	2,140	2,450	
					54,788	108,974	2.06%
Automotive Services							
CH Hold Corp.	Collision repair company	First lien senior secured loan (\$17,661 par due 11/2019)	5.50% (Libor + 4.75%/Q)	7/25/2014	17,661	17,661(2)(25)	
ChargePoint, Inc.(30)	Developer and operator of electric vehicle charging stations	First lien senior secured loan (\$10,000 par due 1/2019)	9.75% (Libor + 8.75%/M)	12/24/2014	9,473	9,700(2)(25)	

		Warrant to purchase up to 404,563 shares of Series E preferred stock		12/24/2014	327	327(2)
					9,800	10,027
Driven Brands, Inc. and Driven Holdings, LLC	Automotive aftermarket car care franchisor	First lien senior secured loan (\$984 par due 3/2017)	6.00% (Libor + 5.00%/Q)	1/3/2014	984	984(2)(25)
	Trancinsor	First lien senior secured loan (\$8 par due 3/2017)	7.25% (Base Rate + 4.00%/Q)	1/3/2014	8	8(2)(25)
		Preferred stock (247,500 units)		12/16/2011	2,475	3,088(2)
		Common stock (25,000 units)		12/16/2011	25	1,492(2)
					3,492	5,572
Eckler Industries, Inc. (30)	Restoration parts and accessories provider for classic automobiles	First lien senior secured revolving loan (\$4,800 par due 7/2017)	8.25% (Base Rate + 5.00%/Q)	7/12/2012	4,800	4,560(2)(25)
	automobiles	First lien senior secured loan (\$7,976 par due 7/2017)	7.25% (Libor + 6.00%/Q)	7/12/2012	7,976	7,577(2)(25)
		First lien senior secured loan (\$29,962 par due 7/2017)	7.25% (Libor + 6.00%/Q)	7/12/2012	29,962	28,464(3)(25)
		Series A preferred stock (1,800 shares)		7/12/2012	1,800	261(2)
		Common stock (20,000 shares)		7/12/2012	200	(2)
					44,738	40,862
			F-49			

Company(1)	Business Description	Investment	Interest(5)(11)	Acquisition Date	Amortized Cost	Fair Value	Percentage of Net Assets
EcoMotors, Inc.	Engine developer	First lien senior secured loan (\$3,788 par due 10/2016)	10.83%	12/28/2012	3,726	3,788(2)	
		First lien senior secured loan (\$4,545	10.83%	12/28/2012	4,449	4,545(2)	
		par due 6/2017) First lien senior secured loan (\$3,146	10.13%	12/28/2012	3,103	3,146(2)	
		par due 7/2016) Warrant to purchase up to 321,888 shares of Series C preferred stock		12/28/2012		43(2)	
					11,278	11,522	
SK SPV IV, LLC	Collision repair site	Series A common units		8/18/2014	625	1,987(2)	
	operators	(12,500 units) Series B common units (12,500 units)		8/18/2014	625	1,987(2)	
					1,250	3,974	
TA THI Buyer, Inc. and TA THI Parent, Inc.	Collision repair company	Series A preferred stock (50,000 shares)		7/28/2014	5,000	5,607(2)	
					93,219	95,225	1.80%
Chemicals							
Genomatica, Inc.	Developer of a biotechnology platform for the production of chemical products	Warrant to purchase 322,422 shares of Series D preferred stock		3/28/2013		6(2)	
K2 Pure Solutions Nocal, L.P. (30)	Chemical producer	First lien senior secured revolving loan (\$2,256 par due	8.13% (Libor + 7.13%/M)	8/19/2013	2,256	2,233(2)(25	)
		8/2019) First lien senior secured loan (\$21,231 par due 8/2019)	7.00% (Libor + 6.00%/M)	8/19/2013	21,231	21,019(2)(25	)
		First lien senior secured loan (\$39,500 par due 8/2019)	7.00% (Libor + 6.00%/M)	8/19/2013	39,500	39,105(3)(25	)
		First lien senior secured loan (\$19,750 par due 8/2019)	7.00% (Libor + 6.00%/M)	8/19/2013	19,750	19,552(4)(25	)
					82,737	81,909	
Kinestral Technologies, Inc.	Designer of adaptive, dynamic glass for the commercial and residential markets	First lien senior secured loan (\$6,500 par due 8/2017)	10.00%	4/22/2014	6,390	6,500(2)	
	residentiai markets	Warrant to purchase up to 325,000 shares of Series A preferred stock		4/22/2014	73	73(2)	
					6,463	6,573	

Liquid Light, Inc.	Developer and licensor of process technology for the conversion of carbon dioxide into major	First lien senior secured loan (\$3,000 par due 11/2017)	10.00%	8/13/2014	2,931	2,970(2)	
	chemicals	Warrant to purchase up to 86,009 shares of Series B preferred stock		8/13/2014	77	74(2)	
					3,008	3,044	
					92,208	91,532	1.73%
Environmental Services							
RE Community Holdings II, Inc., Pegasus Community Energy, LLC., and MPH Energy Holdings, LP	Operator of municipal recycling facilities	Preferred stock (1,000 shares)		3/1/2011	8,839	(2)	
Holdings, LF		Limited partnership interest (3.13% interest)		1/8/2014		(2)	
					8,839		
Waste Pro USA, Inc	Waste management services	Second lien senior secured loan (\$77,500 par due 10/2020)	8.50% (Libor + 7.50%/Q)	10/15/2014	77,500	77,500(2)(25)	
					86,339	77,500	1.47%
			F-50				

Company(1) Hotel Services	Business Description	Investment	Interest(5)(11)	Acquisition Date	Amortized Cost	Fair Value	Percentage of Net Assets
Castle Management Borrower LLC (30)	Hotel operator	Second lien senior secured loan (\$55,000 par due 3/2021)	11.00% (Libor + 10.00%/Q)	10/17/2014	55,000	55,000(2)(25)	
					55,000	55,000	1.04%
Health Clubs							
Athletic Club Holdings, Inc.(30)	Premier health club operator	First lien senior secured loan (\$41,000 par due 10/2020)	9.50% (Libor + 8.50%/M)	10/11/2007	41,000	41,000(2)(25)	
CFW Co-Invest, L.P., NCP Curves, L.P. and Curves International Holdings, Inc.	Health club franchisor	Limited partnership interest (4,152,165 shares)		7/31/2012	4,152	3,418(2)	
international rioldings, inc.		Limited partnership interest (2,218,235 shares)		7/31/2012	2,218	1,826(2)(8)	
		Common stock (1,680 shares)		11/12/2014		(2)(8)	
					6,370	5,244	
					47,370	46,244	0.88%
Printing, Publishing and Media							
Batanga, Inc.(30)	Independent digital media company	First lien senior secured revolving loan (\$4,000 par due 12/2015)	10.00%	10/31/2012	4,000	4,000(2)	
		First lien senior secured loan (\$6,590 par due 6/2017)	10.60%	10/31/2012	6,590	6,650(2)	
					10,590	10,650	
Earthcolor Group, LLC	Printing management services	Limited liability company interests (9.30%)		5/18/2012			
Summit Business Media Parent Holding Company LLC	Business media consulting services	Limited liability company membership interest (22.99% interest)		5/20/2011		705(2)	
The Teaching Company, LLC and The Teaching Company	Education publications provider	First lien senior secured loan (\$20,454 par due 3/2017)	9.00% (Libor + 7.50%/Q)	3/6/2011	20,454	20,249(2)(25)	
Holdings, Inc.		First lien senior secured loan (\$9,500 par due 3/2017)	9.00% (Libor + 7.50%/Q)	3/6/2011	9,500	9,405(4)(25)	
		Preferred stock (10,663 shares)		9/29/2006	1,066	2,827(2)	
		Common stock (15,393 shares)		9/29/2006	3	7(2)	
					31,023	32,488	

					41,613	43,843	0.83%
Wholesale Distribution							
Flow Solutions Holdings, Inc.(30)	Distributor of high value fluid handling, filtration and flow control products	Second lien senior secured loan (\$29,500 par due 10/2018)	11.25% (Base Rate + 8.00%/Q)	12/16/2014	29,500	29,500(2)(25)	
					29,500	29,500	0.56%
Telecommunications							
American Broadband Communications, LLC, American Broadband Holding Company, and Cameron Holdings of NC, Inc.	Broadband communication services	Warrants to purchase up to 208 shares		11/7/2007		8,423	
NC, IIIC.		Warrants to purchase up to 200 shares		9/1/2010		4,457	
						12,880	
			F-51				

## Table of Contents

Company(1) Quantance, Inc.	Business Description Designer of semiconductor products to the mobile wireless market	Investment First lien senior secured loan (\$2,831 par due 9/2016)	Interest(5)(11) 10.25%	Acquisition Date 8/23/2013	Amortized Cost 2,782	Fair Value 2,831(2)	Percentage of Net Assets
	market	Warrant to purchase up to 130,432 shares of Series D preferred stock		8/23/2013	74	102(2)	
					2,856	2,933	
Startec Equity, LLC(7)	Communication services	Member interest		4/1/2010			
Wilcon Holdings LLC	Communications infrastructure provider	Class A common stock (2,000,000 shares)		12/13/2013	1,829	2,135	
					4,685	17,948	0.34%
Computers and Electronics							
Powervation Inc. and Powervation Limited(8)	Semiconductor company focused on power control and	First lien senior secured loan (\$3,000 par due 11/2017)	9.04%	11/13/2014	2,883	3,000(2)	
	management	Warrant to purchase up to 11,531 shares of Series D preferred stock		11/13/2014		11(2)	
					2,883	3,011	
Zemax, LLC(30)	Provider of optical illumination design software to design engineers	First lien senior secured loan (\$2,992 par due 10/2019)	6.50% (Libor + 5.50%/Q)	10/23/2014	2,992	2,992(2)(25)	
					5,875	6,003	0.11%
Food and Beverage							
Distant Lands Trading Co.	Coffee manufacturer	Class A common		4/1/2010	980	706(2)	
Trading Co.		stock (1,294 shares) Class A-1 common stock (2,157 shares)		4/1/2010		(2)	
					980	706	
					980	706	0.01%
					\$ 8,875,095	\$ 9,028,379	170.87%

- Other than the Company's investments listed in footnote 7 below (subject to the limitations set forth therein), the Company does not "Control" any of its portfolio companies, for the purposes of the Investment Company Act of 1940, as amended (together with the rules and regulations promulgated thereunder, the "Investment Company Act"). In general, under the Investment Company Act, the Company would "Control" a portfolio company if the Company owned more than 25% of its outstanding voting securities (i.e., securities with the right to elect directors) and/or had the power to exercise control over the management or policies of such portfolio company. All of the Company's portfolio company investments, which as of December 31, 2014 represented 171% of the Company's net assets or 95% of the Company's total assets, are subject to legal restrictions on sales.
- (2)

  These assets are pledged as collateral for the Revolving Credit Facility and, as a result, are not directly available to the creditors of the Company to satisfy any obligations of the Company other than the Company's obligations under the Revolving Credit Facility (see Note 5 to the consolidated financial statements).
- (3)

  These assets are owned by the Company's consolidated subsidiary Ares Capital CP Funding LLC ("Ares Capital CP"), are pledged as collateral for the Revolving Funding Facility and, as a result, are not directly available to the creditors of the Company to satisfy any obligations of the Company other than Ares Capital CP's obligations under the Revolving Funding Facility (see Note 5 to the consolidated financial statements).
- (4)

  These assets are owned by the Company's consolidated subsidiary Ares Capital JB Funding LLC ("ACJB"), are pledged as collateral for the SMBC Funding Facility and, as a result, are not directly available to the creditors of the Company to satisfy any obligations of the Company other than ACJB's obligations under the SMBC Funding Facility (see Note 5 to the consolidated financial statements).
- (5) Investments without an interest rate are non-income producing.
- As defined in the Investment Company Act, the Company is deemed to be an "Affiliated Person" and "Control" this portfolio company because it owns 5% or more of the portfolio company's outstanding voting securities or it has the power to exercise control over the management or policies of such portfolio company (including

## Table of Contents

through a management agreement). Transactions during the year ended December 31, 2014 in which the issuer was an Affiliated Person (but not a portfolio company that the Company is deemed to Control) are as follows:

Company		rchases (cost)		lemptions (cost)		Sales (cost)		nterest ncome	str	Capital ucturing vice fees		vidend icome	-	ther come		Net realized gains (losses)		Net realized is (losses)
Apple & Eve, LLC and US Juice Partners, LLC	\$		\$		\$	5,000	\$		\$		\$		\$		\$	4,344	\$	(205)
Campus Management Corp. and	ф		Ф		ф	3,000	Ф		Ф		Ф		ф		Ф	4,344	ф	(203)
Campus Management																		
Acquisition Corp.	\$		\$		\$		\$		\$		\$		\$		\$		\$	6,824
Cast & Crew Payroll, LLC and																		
Centerstage Co-Investors,																		
L.L.C.	\$	87,089	\$	27,037	\$	5,000	\$	5,590	\$	1,290	\$	1,682	\$	511	\$		\$	8,614
Crown Health Care Laundry																		
Services, Inc. and Crown		20.550	Φ.	<b>7</b> 0.4				4 604		<b>500</b>				420				276
Laundry Holdings, LLC	\$	28,550	\$	784	\$		\$	1,684	\$	590	\$		\$	120	\$		\$	276
CT Technologies Intermediate																		
Holdings, Inc. and CT	\$	702	\$	702	\$	2,543	Ф	3	\$		¢		¢	33	\$	6726	¢.	(2.112)
Technologies Holdings LLC The Dwyer Group	\$	14,418	\$	46,377	\$	2,343	\$ \$	2,772	\$	60	\$ \$	2,279	\$ \$	179	\$	6,736 21,141	\$ \$	(2,113) (11,791)
ELC Acquisition Corp. and ELC	φ	14,410	φ	40,377	φ		φ	2,112	φ	00	φ	2,219	ψ	1/9	φ	21,141	ψ	(11,791)
Holdings Corporation	\$		\$		\$	11,737	\$		\$		\$	1,448	\$		\$	5,938	\$	(1,345)
Insight Pharmaceuticals	Ψ		Ψ		Ψ	11,707	Ψ		Ψ		Ψ	1,	Ψ		Ψ	2,720	Ψ	(1,5 .5)
Corporation	\$		\$	19,187	\$	12,070	\$	1.765	\$		\$		\$		\$	33,076	\$	(2,544)
Investor Group Services, LLC	\$		\$		\$	,	\$	,	\$		\$	199	\$		\$	90	\$	(8)
Multi-Ad Services, Inc.	\$		\$		\$		\$		\$		\$		\$		\$		\$	364
Soteria Imaging Services, LLC	\$		\$		\$		\$		\$		\$		\$		\$	60	\$	
VSS-Tranzact Holdings, LLC	\$		\$		\$	10,204	\$		\$		\$		\$		\$	5,057	\$	4,967
UL Holding Co., LLC	\$		\$	4,000	\$		\$		\$		\$		\$		\$		\$	15,041

(7)

As defined in the Investment Company Act, the Company is deemed to be both an "Affiliated Person" and "Control" this portfolio company because it owns more than 25% of the portfolio company's outstanding voting securities or it has the power to exercise control over the management or policies of such portfolio company (including through a management agreement). Transactions during the year ended December 31, 2014 in which the issuer was both an Affiliated Person and a portfolio company that the Company is deemed to Control are as follows:

Company	Pı	urchases (cost)	lemptions (cost)	Sales (cost)	nterest ncome	str	Capital ructuring service fees	_	ividend ncome	_	Other come	Net realized gains (losses)	Net nrealized gains (losses)
10th Street, LLC and New													
10th Street, LLC	\$	24,895	\$	\$	\$ 4,002	\$	455	\$		\$		\$	\$ 43,669
AllBridge Financial, LLC	\$		\$ 3,937	\$	\$	\$		\$	382	\$		\$	\$ 23
Callidus Capital Corporation	\$		\$	\$	\$	\$		\$		\$		\$	\$ (11)
Ciena Capital LLC	\$		\$ 14,000	\$	\$ 3,769	\$		\$		\$		\$	\$ 12,981
Citipostal Inc.	\$		\$ 70,270	\$	\$ 60	\$		\$		\$	17	\$ (21,047)	\$ 25,270
Crescent Hotels &													
Resorts, LLC and affiliates	\$		\$	\$	\$ 151	\$		\$	42	\$		\$	\$
HCI Equity, LLC	\$		\$ 112	\$	\$	\$		\$	89	\$		\$	\$ 175
HCP Acquisition													
Holdings, LLC	\$		\$	\$	\$	\$		\$		\$		\$	\$
Hot Light Brands, Inc.	\$		\$ 90	\$	\$	\$		\$		\$		\$ 164	\$ (163)
Ivy Hill Asset													
Management, L.P.	\$		\$	\$	\$	\$		\$	50,000	\$		\$	\$ (21,029)
MVL Group, Inc.	\$		\$ 30,040	\$	\$	\$		\$		\$		\$ (27,709)	\$ 27,781
Orion Foods, LLC	\$	3,450	\$ 56,342	\$	\$ 4,143	\$		\$		\$	646	\$ 1,624	\$ (6,743)
Pillar Processing LLC, PHL													
Investors, Inc., and PHL													
Holding Co.	\$		\$ 9,844	\$	\$	\$		\$		\$		\$ (6,592)	\$ 6,522
Senior Secured Loan													
Fund LLC*	\$	463,626	\$ 174,325	\$	\$ 275,036	\$	38,997	\$		\$ .	30,669	\$	\$ 4,340
Startec Equity, LLC	\$		\$	\$	\$	\$		\$		\$		\$	\$
The Step2 Company, LLC	\$	4,500	\$	\$	\$ 3,058	\$		\$		\$		\$	\$ (17,127)
The Thymes, LLC	\$		\$ 840	\$ 4,014	\$	\$		\$	158	\$		\$ 9,753	\$ (6,212)

ж

Together with GE Global Sponsor Finance LLC and General Electric Capital Corporation (together, "GE"), the Company has co-invested through the Senior Secured Loan Fund LLC d/b/a the "Senior Secured Loan Program" (the "SSLP"). The SSLP has been capitalized as transactions are completed and all portfolio decisions and generally all other decisions in respect of the SSLP must be approved by an investment committee of the SSLP consisting of representatives of the Company and GE (with approval from a representative of each required); therefore, although the Company owns more than 25% of the voting securities of the SSLP, the Company does not believe that it has control over the SSLP (for purposes of the Investment Company Act or otherwise) because, among other things, these "voting securities" do not afford the Company the right to elect directors of the SSLP or any other special rights (see Note 4 to the consolidated financial statements).

- Non-U.S. company or principal place of business outside the U.S. and as a result is not a qualifying asset under Section 55(a) of the Investment Company Act. Under the Investment Company Act, the Company may not acquire any non-qualifying asset unless, at the time such acquisition is made, qualifying assets represent at least 70% of the Company's total assets.
- (9)

  Excepted from the definition of investment company under Section 3(c) of the Investment Company Act and as a result is not a qualifying asset under Section 55(a) of the Investment Company Act. Under the Investment Company Act, the Company may not acquire any non-qualifying asset unless, at the time such acquisition is made, qualifying assets represent at least 70% of the Company's total assets.
- (10)In the first quarter of 2011, the staff of the Securities and Exchange Commission (the "Staff") informally communicated to certain business development companies ("BDCs") the Staff's belief that certain entities, which would be classified as an "investment company" under the Investment Company Act but for the exception from the definition of "investment company" set forth in Rule 3a-7 promulgated under the Investment Company Act, could not be treated as eligible portfolio companies (as defined in Section 2(a)(46) under Investment Company Act) (i.e. not eligible to included in a BDC's 70% "qualifying assets" basket). Subsequently, in August 2011 the Securities and Exchange Commission issued a concept release (the "Concept Release") which stated that "[a]s a general matter, the Commission presently does not believe that Rule 3a-7 issuers are the type of small, developing and financially troubled businesses in which the U.S. Congress intended BDCs primarily to invest" and requested comment on whether or not a 3a-7 issuer should be considered an "eligible portfolio company". The Company provided a comment letter in respect of the Concept Release and continues to believe that the language of Section 2(a)(46) of the Investment Company Act permits a BDC to treat as "eligible portfolio companies" entities that rely on the 3a-7 exception. However, given the current uncertainty in this area (including the language in the Concept Release) and subsequent discussions with the Staff, the Company has, solely for purposes of calculating the composition of its portfolio pursuant to Section 55(a) of the Investment Company Act, identified such entities, which include the SSLP, as "non-qualifying assets" should the Staff ultimately disagree with the Company's position. Pursuant to Section 55(a) of the Investment Company Act (using the Staff's methodology described above solely for this purpose), 27% of the Company's total assets are represented by investments at fair value and other assets that are considered "non-qualifying assets" as of December 31, 2014.

#### Table of Contents

- Variable rate loans to the Company's portfolio companies bear interest at a rate that may be determined by reference to either LIBOR or an alternate base rate (commonly based on the Federal Funds Rate or the Prime Rate), at the borrower's option, which reset annually (A), semi-annually (S), quarterly (Q), bi-monthly (B), monthly (M) or daily (D). For each such loan, the Company has provided the interest rate in effect on the date presented.
- In addition to the interest earned based on the stated interest rate of this security, the Company is entitled to receive an additional interest amount of 2.00% on \$87 million aggregate principal amount of a "first out" tranche of the portfolio company's senior term debt previously syndicated by the Company into "first out" and "last out" tranches, whereby the "first out" tranche will have priority as to the "last out" tranche with respect to payments of principal, interest and any other amounts due thereunder.
- In addition to the interest earned based on the stated interest rate of this security, the Company is entitled to receive an additional interest amount of 3.00% on \$68 million aggregate principal amount of a "first out" tranche of the portfolio company's senior term debt previously syndicated by the Company into "first out" and "last out" tranches, whereby the "first out" tranche will have priority as to the "last out" tranche with respect to payments of principal, interest and any other amounts due thereunder.
- In addition to the interest earned based on the stated interest rate of this security, the Company is entitled to receive an additional interest amount of 6.00% on \$11 million aggregate principal amount of a "first out" tranche of the portfolio company's senior term debt previously syndicated by the Company into "first out" and "last out" tranches, whereby the "first out" tranche will have priority as to the "last out" tranche with respect to payments of principal, interest and any other amounts due thereunder.
- In addition to the interest earned based on the stated interest rate of this security, the Company is entitled to receive an additional interest amount of 3.25% on \$53 million aggregate principal amount of a "first out" tranche of the portfolio company's senior term debt previously syndicated by the Company into "first out" and "last out" tranches, whereby the "first out" tranche will have priority as to the "last out" tranche with respect to payments of principal, interest and any other amounts due thereunder.
- In addition to the interest earned based on the stated interest rate of this security, the Company is entitled to receive an additional interest amount of 3.00% on \$48 million aggregate principal amount of a "first out" tranche of the portfolio company's senior term debt previously syndicated by the Company into "first out" and "last out" tranches, whereby the "first out" tranche will have priority as to the "last out" tranche with respect to payments of principal, interest and any other amounts due thereunder.
- In addition to the interest earned based on the stated interest rate of this security, the Company is entitled to receive an additional interest amount of 3.13% on \$54 million aggregate principal amount of a "first out" tranche of the portfolio company's senior term debt previously syndicated by the Company into "first out" and "last out" tranches, whereby the "first out" tranche will have priority as to the "last out" tranche with respect to payments of principal, interest and any other amounts due thereunder.
- In addition to the interest earned based on the stated interest rate of this security, the Company is entitled to receive an additional interest amount of 1.13% on \$16 million aggregate principal amount of a "first out" tranche of the portfolio company's first lien senior secured loans, whereby the "first out" tranche will have priority as to the "last out" tranche with respect to payments of principal, interest and any other amounts due thereunder.
- In addition to the interest earned based on the stated interest rate of this security, the Company is entitled to receive an additional interest amount of 3.75% on \$24 million aggregate principal amount of a "first out" tranche of the portfolio company's first lien senior secured loans, whereby the "first out" tranche will have priority as to the "last out" tranche with respect to payments of principal, interest and any other amounts due thereunder.
- In addition to the interest earned based on the stated interest rate of this security, the Company is entitled to receive an additional interest amount of 5.00% on \$21 million aggregate principal amount of a "first out" tranche of the portfolio company's first lien senior secured loans, whereby the "first out" tranche will have priority as to the "last out" tranche with respect to payments of principal, interest and any other amounts due thereunder.
- In addition to the interest earned based on the stated interest rate of this security, the Company is entitled to receive an additional interest amount of 2.00% on \$87 million aggregate principal amount of a "first out" tranche of the portfolio company's first lien senior secured loans, whereby the "first out" tranche will have priority as to the "last out" tranche with respect to payments of principal, interest and any other amounts due thereunder.
- In addition to the interest earned based on the stated interest rate of this security, the Company is entitled to receive an additional interest amount of 2.55% on \$28 million aggregate principal amount of a "first out" tranche of the portfolio company's first lien senior secured loans, whereby the "first out" tranche will have priority as to the "last out" tranche with respect to payments of principal, interest and any other amounts due thereunder.

(23)

The Company is entitled to receive a fixed fee upon the occurrence of certain events as defined in the credit agreement governing the Company's debt investment in the portfolio company. The fair value of such fee is included in the fair value of the debt investment.

- (24) Loan was on non-accrual status as of December 31, 2014.
- (25) Loan includes interest rate floor feature.
- In addition to the interest earned based on the stated contractual interest rate of this security, the certificates entitle the holders thereof to receive a portion of the excess cash flow from the SSLP's loan portfolio, which may result in a return to the Company greater than the contractual stated interest rate.
- As of December 31, 2014, no amounts were funded by the Company under this first lien senior secured revolving loan; however, there were letters of credit issued and outstanding through a financial intermediary under the loan. See Note 7 to the consolidated financial statements for further information on letters of credit commitments related to certain portfolio companies.
- As of December 31, 2014, in addition to the amounts funded by the Company under this first lien senior secured revolving loan, there were also letters of credit issued and outstanding through a financial intermediary under the loan. See Note 7 to the consolidated financial statements for further information on letters of credit commitments related to certain portfolio companies.
- As of December 31, 2014, no amounts were funded by the Company under this letter of credit facility; however, there were letters of credit issued and outstanding through a financial intermediary under the letter of credit facility. See Note 7 to the consolidated financial statements for further information on letters of credit commitments related to certain portfolio companies.
- As of December 31, 2014, the Company had the following commitments to fund various revolving and delayed draw senior secured and subordinated loans, including commitments to issue letters of credit through a financial intermediary on behalf of certain portfolio companies. Such commitments are subject to the satisfaction of certain conditions set forth in the documents governing these loans and letters of credit and there can be no assurance that such conditions will be satisfied. See Note 7 to the consolidated financial statements for further information on revolving and delayed draw loan commitments, including commitments to issue letters of credit, related to certain portfolio companies.

## Table of Contents

Portfolio Company	Total revolving and delayed draw loan commitments	Less: drawn	Total undrawn commitments	Less: commitments substantially at discretion of the Company	Less: unavailable commitments due to borrowing base or other covenant restrictions	Total net adjusted undrawn revolving and delayed draw commitments
Athletic Club Holdings, Inc.	\$ 10,000	\$	\$ 10,000	\$	\$	\$ 10,000
Batanga, Inc.	4,000	(4,000)	Ψ 10,000	Ψ	Ψ	Ψ 10,000
Benihana, Inc.	3,231	(4,000)	3,231			3,231
California Forensic Medical Group,	0,201		5,251			5,251
Incorporated	5,000		5,000			5,000
Capital Investments and Ventures Corp.	10,000		10,000			10,000
Cast & Crew Payroll, LLC	15,000		15,000			15,000
Castle Management Borrower LLC	16,000		16,000			16,000
CCS Intermediate Holdings, LLC	7,125	(1,275)	5,850			5,850
ChargePoint, Inc.	10,000		10,000			10,000
Ciena Capital LLC	20,000	(14,000)	6,000	(6,000)		
Competitor Group, Inc.	3,750	(3,750)				
Component Hardware Group, Inc.	3,734	(1,867)	1,867			1,867
Crown Health Care Laundry Services, Inc.	5,000	(1,472)	3,528			3,528
Directworks, Inc.	1,000		1,000			1,000
Eckler Industries, Inc.	7,500	(4,800)	2,700		(2,700)	
Feradyne Outdoors, LLC	39,000		39,000			39,000
Flow Solutions Holdings, Inc.	6,000		6,000			6,000
Garden Fresh Restaurant Corp.	5,000	(3,765)	1,235			1,235
GHS Interactive Security, LLC	7,419		7,419			7,419
Global Healthcare Exchange, LLC	15,625		15,625			15,625
Green Energy Partners	43,500		43,500			43,500
Greenphire, Inc.	8,000		8,000			8,000
Harvey Tool Company, LLC	2,500		2,500			2,500
Hojeij Branded Foods, Inc.	3,000	(1,591)	1,409			1,409
ICSH, Inc.	10,000	(2,236)	7,764			7,764
Infilaw Holding, LLC	25,000	(9,670)	15,330			15,330
IronPlanet, Inc.	3,000 10,000	(3,000)	10,000			10,000
ISS #2, LLC Itel Laboratories, Inc.	2,500		2,500			2,500
Javlin Three LLC	60,000	(42,400)	17,600			17,600
K2 Pure Solutions Nocal, L.P.	5,000	(2,256)	2,744			2,744
Lakeland Tours, LLC	22,500	(1,211)	21.289			21,289
Massage Envy, LLC	5,000	(1,211)	5,000			5,000
McKenzie Sports Products, LLC	12,000		12,000			12,000
MW Dental Holding Corp.	33,500		33,500			33,500
My Health Direct, Inc.	1,000		1,000			1,000
Niagara Fiber Intermediate Corp.	1,881	(1,881)	-,			-,
OmniSYS Acquisition Corporation	2,500	, ,	2,500			2,500
OTG Management, LLC	30,550	(2,500)	28,050			28,050
Paper Source, Inc.	2,500		2,500			2,500
PeakColo Holdings, Inc.	2,000		2,000			2,000
PerfectServe, Inc.	2,000	(500)	1,500			1,500
PIH Corporation	3,314	(621)	2,693			2,693
Plantation Products, LLC	35,000	(9,007)	25,993			25,993
Regent Education, Inc.	2,000		2,000			2,000
RuffaloCODY, LLC	7,683		7,683			7,683
Shock Doctor, Inc.	15,000		15,000			15,000
Things Remembered, Inc.	5,000		5,000			5,000
TPTM Merger Corp.	2,500		2,500			2,500
Tripwire, Inc.	10,000		10,000			10,000
TWH Water Treatment Industries, Inc.	8,960		8,960			8,960
Zemax, LLC	3,000		3,000			3,000
	\$ 574,772	\$ (111,802)	\$ 462,970	\$ (6,000)	\$ (2,700)	\$ 454,270

(31)
As of December 31, 2014, the Company was party to subscription agreements to fund equity investments in private equity investment partnerships as follows:

Portfolio Company	•	al private equity mitments	priva	s: funded ate equity mitments	Total unfunded private equity commitments		c su	equity commitments abstantially at the scretion of the Company	•	Total net adjusted unfunded rivate equity ommitments
Imperial Capital Private Opportunities, LP	\$	50,000	\$	(6,794)	\$	43,206	\$	(43,206)	\$	
Partnership Capital Growth Fund III, L.P.		5,000		(4,001)		999				999
PCG Ares Sidecar Investment, L.P. and PCG Ares Sidecar										
Investment II, L.P.		50,000		(8,573)		41,427		(41,427)		
Piper Jaffray Merchant Banking Fund I, L.P.		2,000		(1,074)		926				926
	\$	107,000	\$	(20,442)	\$	86,558	\$	(84,633)	\$	1,925

(32)
As of December 31, 2014, the Company had commitments to co-invest in the SSLP for its portion of the SSLP's commitment to fund delayed draw loans of up to \$92,531. See Note 4 to the consolidated financial statements for more information on the SSLP.

## Table of Contents

## ARES CAPITAL CORPORATION AND SUBSIDIARIES

## CONSOLIDATED STATEMENT OF STOCKHOLDERS' EQUITY

## (in thousands, except per share data)

	Commo	n St	ock				Accumulated Net Realized Loss on Investments, Foreign Currency	Net Unrealized Gains (Losses) on	
Balance at December 31, 2012	<b>Shares</b> 248,653			Capital in Excess of Par Value \$ 4,117,517	Ov	Net Investment Income	Transactions, Extinguishment of Debt and Other Assets \$ (202,614)	Investments, Foreign Currency and Other Transactions \$ 101,104	Total ckholders' Equity 3,988,346
Issuances of common stock in add-on offerings (net of	10.212		40	000 100					000 456
offering and underwriting costs) Shares issued in connection with dividend reinvestment plan	48,242 1,076		48	833,428 18,905					833,476 18,906
Issuances of the Convertible Unsecured Notes (See Note 5)	1,070		1	582					582
Net increase in stockholders' equity resulting from operations Dividends declared and payable (\$1.57 per share)						430,406 (425,387)	63,725	(5,610)	488,521 (425,387)
Tax reclassification of stockholders' equity in accordance									
with generally accepted accounting principles ("GAAP")				12,045		14,106	(26,151)		
Balance at December 31, 2013	297,971	\$	298	\$ 4,982,477	\$	(8,785)	\$ (165,040)	\$ 95,494	\$ 4,904,444
Issuances of common stock in add-on offerings (net of offering and underwriting costs)	15,525		15	257,652					257,667
Shares issued in connection with dividend reinvestment plan	612		1	10,846					10,847
Net increase in stockholders' equity resulting from	012			10,040					10,047
operations Dividends declared and payable (\$1.57 per share)						437,802 (480,192)	93,783	59,364	590,949 (480,192)
Tax reclassification of stockholders' equity in accordance with GAAP				77,082		18,329	(95,411)		
Balance at December 31, 2014	314,108	\$	314	\$ 5,328,057	\$	(32,846)	\$ (166,668)	\$ 154,858	\$ 5,283,715
Shares issued in connection with dividend reinvestment									
plan	361			6,192					6,192
Repurchases of common stock	(122)	1		(1,685	)				(1,685)
Net increase in stockholders' equity resulting from operations						507,760	117,120	(246,210)	378,670
Dividends declared and payable (\$1.57 per share)  Tax reclassification of stockholders' equity in accordance						(493,560)			(493,560)
with GAAP				(14,287	)	17,752	(3,465)		
Balance at December 31, 2015	314,347	\$	314	\$ 5,318,277	\$	(894)	\$ (53,013)	\$ (91,352)	\$ 5,173,332

See accompanying notes to consolidated financial statements.

## Table of Contents

## ARES CAPITAL CORPORATION AND SUBSIDIARIES

## CONSOLIDATED STATEMENT OF CASH FLOWS

## (in thousands)

		For the	nber	ıber 31,		
		2015		2014		2013
OPERATING ACTIVITIES:						
Net increase in stockholders' equity resulting from operations	\$	378,670	\$	590,949	\$	488,521
Adjustments to reconcile net increase in stockholders' equity resulting from operations:						
Realized losses on extinguishment of debt		10,411		72		
Net realized gains on investments and foreign currency transactions		(127,531)		(93,855)		(63,725)
Net unrealized losses (gains) on investments, foreign currency and other transactions		246,210		(59,364)		5,610
Net accretion of discount on investments		(4,362)		(3,153)		(4,692)
Increase in payment-in-kind interest and dividends		(23,710)		(11,916)		(18,894)
Collections of payment-in-kind interest and dividends		1,157		12,054		29,531
Amortization of debt issuance costs		17,064		16,384		13,230
Accretion of net discount on notes payable		16,376		15,107		13,806
Depreciation		734		805		802
Proceeds from sales and repayments of investments		3,692,199		3,411,764		1,722,672
Purchases of investments		(3,815,974)		(4,536,804)		(3,494,767)
Changes in operating assets and liabilities:						
Interest receivable		23,013		(37,000)		(14,983)
Other assets		18,814		(2,317)		(8,333)
Base management fees payable		(372)		5,227		6,155
Income based fees payable		(1,836)		4,069		1,351
Capital gains incentive fees payable		(50,714)		12,042		117
Accounts payable and other liabilities		(23,798)		13,243		13,771
Interest and facility fees payable		4,033		4,146		12,225
Net cash provided by (used in) operating activities		360,384		(658,547)		(1,297,603)
FINANCING ACTIVITIES:						
Net proceeds from issuance of common stock				257,667		833,476
Borrowings on debt		3,895,370		4,878,451		6,431,179
Repayments and repurchases of debt		(3,697,750)		(3,955,423)		(5,654,000)
Debt issuance costs		(6,450)		(12,849)		(21,013)
Dividends paid		(487,368)		(464,373)		(411,453)
Repurchases of common stock		(1,685)				, , ,
Not each provided by (used in) financing activities		(207 892)		703,473		1 170 100
Net cash provided by (used in) financing activities CHANGE IN CASH AND CASH EQUIVALENTS		(297,883) 62,501		44,926		1,178,189 (119,414)
CASH AND CASH EQUIVALENTS, BEGINNING OF PERIOD		194,555		149,629		269,043
CASH AND CASH EQUIVALENTS, BEGINNING OF PERIOD		194,333		149,029		209,043
CASH AND CASH EQUIVALENTS, END OF PERIOD	\$	257,056	\$	194,555	\$	149,629
Supplemental Information:	_		_			
Interest paid during the period	\$	180,678		169,222	\$	124,406
Taxes, including excise tax, paid during the period	\$	16,139		20,809	\$	13,907
Dividends declared and payable during the period	\$	493,560	\$	480,192	\$	425,387

See accompanying notes to consolidated financial statements.

#### **Table of Contents**

# ARES CAPITAL CORPORATION AND SUBSIDIARIES NOTES TO CONSOLIDATED FINANCIAL STATEMENTS

As of December 31, 2015

(in thousands, except per share data, percentages and as otherwise indicated; for example, with the words "million," "billion" or otherwise)

#### 1. ORGANIZATION

Ares Capital Corporation (the "Company" or "ARCC") is a specialty finance company that is a closed-end, non-diversified management investment company incorporated in Maryland. The Company has elected to be regulated as a business development company ("BDC") under the Investment Company Act of 1940, as amended (together with the rules and regulations promulgated thereunder, the "Investment Company Act"). The Company has elected to be treated as a regulated investment company ("RIC") under the Internal Revenue Code of 1986, as amended (the "Code") and operates in a manner so as to qualify for the tax treatment applicable to RICs.

The Company's investment objective is to generate both current income and capital appreciation through debt and equity investments. The Company invests primarily in first lien senior secured loans (including "unitranche" loans, which are loans that combine both senior and mezzanine debt, generally in a first lien position), second lien senior secured loans and mezzanine debt, which in some cases includes an equity component. To a lesser extent, the Company also makes equity investments.

The Company is externally managed by Ares Capital Management LLC ("Ares Capital Management" or the Company's "investment adviser"), a subsidiary of Ares Management, L.P. ("Ares Management" or "Ares"), a publicly traded, leading global alternative asset manager, pursuant to an investment advisory and management agreement. Ares Operations LLC ("Ares Operations" or the Company's "administrator"), a subsidiary of Ares Management, provides certain administrative and other services necessary for the Company to operate.

#### 2. SIGNIFICANT ACCOUNTING POLICIES

#### **Basis of Presentation**

The accompanying consolidated financial statements have been prepared on the accrual basis of accounting in conformity with U.S. generally accepted accounting principles ("GAAP"), and include the accounts of the Company and its consolidated subsidiaries. The Company is an investment company following accounting and reporting guidance in Accounting Standards Codification ("ASC") 946. The consolidated financial statements reflect all adjustments and reclassifications that, in the opinion of management, are necessary for the fair presentation of the results of the operations and financial condition as of and for the periods presented. All significant intercompany balances and transactions have been eliminated.

## Cash and Cash Equivalents

Cash and cash equivalents include funds from time to time deposited with financial institutions and short-term, liquid investments in a money market account. Cash and cash equivalents are carried at cost which approximates fair value.

## Concentration of Credit Risk

The Company places its cash and cash equivalents with financial institutions and, at times, cash held in money market accounts may exceed the Federal Deposit Insurance Corporation insured limit.

#### **Table of Contents**

#### Investments

Investment transactions are recorded on the trade date. Realized gains or losses are measured by the difference between the net proceeds from the repayment or sale and the amortized cost basis of the investment without regard to unrealized gains or losses previously recognized, and include investments charged off during the period, net of recoveries. Unrealized gains or losses primarily reflect the change in investment values, including the reversal of previously recorded unrealized gains or losses when gains or losses are realized.

Investments for which market quotations are readily available are typically valued at such market quotations. In order to validate market quotations, the Company looks at a number of factors to determine if the quotations are representative of fair value, including the source and nature of the quotations. Debt and equity securities that are not publicly traded or whose market prices are not readily available (i.e., substantially all of the Company's investments) are valued at fair value as determined in good faith by the Company's board of directors, based on, among other things, the input of the Company's investment adviser, audit committee and independent third-party valuation firms that have been engaged at the direction of the Company's board of directors to assist in the valuation of each portfolio investment without a readily available market quotation at least once during a trailing 12-month period (with certain de minimis exceptions) and under a valuation policy and a consistently applied valuation process. The valuation process is conducted at the end of each fiscal quarter, and a minimum of 55% of the Company's portfolio at fair value is subject to review by an independent valuation firm each quarter. In addition, the Company's independent registered public accounting firm obtains an understanding of, and performs select procedures relating to, the Company's investment valuation process within the context of performing the integrated audit.

As part of the valuation process, the Company may take into account the following types of factors, if relevant, in determining the fair value of the Company's investments: the enterprise value of a portfolio company (the entire value of the portfolio company to a market participant, including the sum of the values of debt and equity securities used to capitalize the enterprise at a point in time), the nature and realizable value of any collateral, the portfolio company's ability to make payments and its earnings and discounted cash flow, the markets in which the portfolio company does business, a comparison of the portfolio company's securities to any similar publicly traded securities, changes in the interest rate environment and the credit markets, which may affect the price at which similar investments would trade in their principal markets and other relevant factors. When an external event such as a purchase transaction, public offering or subsequent equity sale occurs, the Company considers the pricing indicated by the external event to corroborate its valuation.

Because there is not a readily available market value for most of the investments in its portfolio, the Company values substantially all of its portfolio investments at fair value as determined in good faith by its board of directors, as described herein. Due to the inherent uncertainty of determining the fair value of investments that do not have a readily available market value, the fair value of the Company's investments may fluctuate from period to period. Additionally, the fair value of the Company's investments may differ significantly from the values that would have been used had a ready market existed for such investments and may differ materially from the values that the Company may ultimately realize. Further, such investments are generally subject to legal and other restrictions on resale or otherwise are less liquid than publicly traded securities. If the Company was required to liquidate a portfolio investment in a forced or liquidation sale, the Company could realize significantly less than the value at which the Company has recorded it.

In addition, changes in the market environment and other events that may occur over the life of the investments may cause the gains or losses ultimately realized on these investments to be different than the unrealized gains or losses reflected in the valuations currently assigned.

#### **Table of Contents**

The Company's board of directors undertakes a multi-step valuation process each quarter, as described below:

The Company's quarterly valuation process begins with each portfolio company or investment being initially valued by the investment professionals responsible for the portfolio investment in conjunction with the Company's portfolio management team

Preliminary valuations are reviewed and discussed with the Company's investment adviser's management and investment professionals, and then valuation recommendations are presented to the Company's board of directors.

The audit committee of the Company's board of directors reviews these valuations, as well as the input of third parties, including independent third-party valuation firms, who review a minimum of 55% of the Company's portfolio at fair value.

The Company's board of directors discusses valuations and ultimately determines the fair value of each investment in the Company's portfolio without a readily available market quotation in good faith based on, among other things, the input of the Company's investment adviser, audit committee and, where applicable, independent third-party valuation firms.

See Note 8 for more information on the Company's valuation process.

#### Interest and Dividend Income Recognition

Interest income is recorded on an accrual basis and includes the accretion of discounts and amortization of premiums. Discounts from and premiums to par value on securities purchased are accreted/amortized into interest income over the life of the respective security using the effective yield method. The amortized cost of investments represents the original cost adjusted for the accretion of discounts and amortization of premiums, if any.

Loans are generally placed on non-accrual status when principal or interest payments are past due 30 days or more or when there is reasonable doubt that principal or interest will be collected in full. Accrued and unpaid interest is generally reversed when a loan is placed on non-accrual status. Interest payments received on non-accrual loans may be recognized as income or applied to principal depending upon management's judgment regarding collectability. Non-accrual loans are restored to accrual status when past due principal and interest is paid and, in management's judgment, are likely to remain current. The Company may make exceptions to this policy if the loan has sufficient collateral value and is in the process of collection.

Dividend income on preferred equity securities is recorded as dividend income on an accrual basis to the extent that such amounts are payable by the portfolio company and are expected to be collected. Dividend income on common equity securities is recorded on the record date for private portfolio companies or on the ex-dividend date for publicly traded portfolio companies.

#### Payment-in-Kind Interest

The Company has loans in its portfolio that contain payment-in-kind ("PIK") provisions. The PIK interest, computed at the contractual rate specified in each loan agreement, is added to the principal balance of the loan and recorded as interest income. To maintain the Company's status as a RIC, this non-cash source of income must be paid out to stockholders in the form of dividends, even though the Company has not yet collected the cash.

#### Capital Structuring Service Fees and Other Income

The Company's investment adviser seeks to provide assistance to its portfolio companies and in return the Company may receive fees for capital structuring services. These fees are generally only

#### **Table of Contents**

available to the Company as a result of the Company's underlying investments, are normally paid at the closing of the investments, are generally non-recurring and are recognized as revenue when earned upon closing of the investment. The services that the Company's investment adviser provides vary by investment, but generally include reviewing existing credit facilities, arranging bank financing, arranging equity financing, structuring financing from multiple lenders, structuring financing from multiple equity investors, restructuring existing loans, raising equity and debt capital, and providing general financial advice, which concludes upon closing of the investment. Any services of the above nature subsequent to the closing would generally generate a separate fee payable to the Company. In certain instances where the Company is invited to participate as a co-lender in a transaction and does not provide significant services in connection with the investment, a portion of loan fees paid to the Company in such situations will be deferred and amortized over the estimated life of the loan.

Other income includes fees for management and consulting services, loan guarantees, commitments, amendments and other services rendered by the Company to portfolio companies. Such fees are recognized as income when earned or the services are rendered.

#### Foreign Currency Translation

The Company's books and records are maintained in U.S. dollars. Any foreign currency amounts are translated into U.S. dollars on the following basis:

- (1) Fair value of investment securities, other assets and liabilities at the exchange rates prevailing at the end of the period.
- (2) Purchases and sales of investment securities, income and expenses at the exchange rates prevailing on the respective dates of such transactions, income or expenses.

Results of operations based on changes in foreign exchange rates are separately disclosed in the statement of operations, if any. Foreign security and currency translations may involve certain considerations and risks not typically associated with investing in U.S. companies and U.S. government securities. These risks include, but are not limited to, currency fluctuations and revaluations and future adverse political, social and economic developments, which could cause investments in foreign markets to be less liquid and prices more volatile than those of comparable U.S. companies or U.S. government securities.

### **Derivative Instruments**

The Company does not utilize hedge accounting and as such values its derivatives at fair value with the unrealized gains or losses recorded in "net unrealized gains (losses) from foreign currency and other transactions" in the Company's consolidated statement of operations.

#### **Equity Offering Expenses**

The Company's offering costs, excluding underwriters' fees, are charged against the proceeds from equity offerings when received.

#### **Debt Issuance Costs**

Debt issuance costs are amortized over the life of the related debt instrument using the straight line method or the effective yield method, depending on the type of debt instrument.

#### Income Taxes

The Company has elected to be treated as a RIC under the Code and operates in a manner so as to qualify for the tax treatment applicable to RICs. To qualify as a RIC, the Company must (among

#### **Table of Contents**

other requirements) meet certain source-of- income and asset diversification requirements and timely distribute to its stockholders at least 90% of its investment company taxable income, as defined by the Code, for each year. The Company (among other requirements) has made and intends to continue to make the requisite distributions to its stockholders, which will generally relieve the Company from U.S. federal corporate-level income taxes.

Depending on the level of taxable income earned in a tax year, the Company may choose to carry forward taxable income in excess of current year dividend distributions from such current year taxable income into the next tax year and pay a 4% excise tax on such income, as required. To the extent that the Company determines that its estimated current year taxable income will be in excess of estimated dividend distributions for the current year, the Company accrues excise tax, if any, on estimated excess taxable income as such taxable income is earned.

Certain of the Company's consolidated subsidiaries are subject to U.S. federal and state corporate-level income taxes.

#### Dividends to Common Stockholders

Dividends and distributions to common stockholders are recorded on the ex-dividend date. The amount to be paid out as a dividend is determined by the Company's board of directors each quarter and is generally based upon the earnings estimated by management. Net realized capital gains, if any, are generally distributed, although the Company may decide to retain such capital gains for investment.

The Company has adopted a dividend reinvestment plan that provides for reinvestment of any distributions the Company declares in cash on behalf of its stockholders, unless a stockholder elects to receive cash. As a result, if the Company's board of directors authorizes, and the Company declares, a cash dividend, then the Company's stockholders who have not "opted out" of the Company's dividend reinvestment plan will have their cash dividends automatically reinvested in additional shares of the Company's common stock, rather than receiving the cash dividend. The Company intends to use primarily newly issued shares to implement the dividend reinvestment plan (so long as the Company is trading at a premium to net asset value). If the Company's shares are trading at a discount to net asset value and the Company is otherwise permitted under applicable law to purchase such shares, the Company may purchase shares in the open market in connection with the Company's obligations under the dividend reinvestment plan. However, the Company reserves the right to issue new shares of the Company's common stock in connection with the Company's obligations under the dividend reinvestment plan even if the Company's shares are trading below net asset value.

## Use of Estimates in the Preparation of Financial Statements

The preparation of financial statements in conformity with GAAP requires management to make estimates and assumptions that affect the reported amounts of actual and contingent assets and liabilities at the date of the financial statements and the reported amounts of income or loss and expenses during the reporting period. Actual results could differ from those estimates. Significant estimates include the valuation of investments.

#### Recent Accounting Pronouncements

In May 2014, the Financial Accounting Standards Board (the "FASB") issued Accounting Standards Update ("ASU") No. 2014-09, "Revenue from Contracts with Customers (Topic 606)." The guidance in this ASU supersedes the revenue recognition requirements in Topic 605, "Revenue Recognition." Under the new guidance, an entity should recognize revenue to depict the transfer of promised goods or services to customers in an amount that reflects the consideration to which the entity expects to be entitled in exchange for those goods or services. The amendments in ASU No. 2014-09 are effective for annual reporting periods beginning after December 15, 2017,

#### **Table of Contents**

including interim periods within that reporting period. Earlier application is permitted only as of annual reporting periods beginning after December 15, 2016, including interim reporting periods within that reporting period. The Company is currently evaluating the impact of adopting this ASU on its consolidated financial statements.

In February 2015, the FASB issued ASU No. 2015-02, Consolidation (Topic 810): Amendments to the Consolidation Analysis. The new guidance modifies the consolidation analysis for limited partnerships and similar type entities as well as variable interests in a variable interest entity, particularly those that have fee arrangements and related party relationships. Additionally, it provides a scope exception to the consolidation guidance for certain entities. The amendments in ASU No. 2015-02 are effective for annual reporting periods beginning after December 15, 2015, including interim periods within that reporting period, with early adoption permitted. The Company is currently evaluating the impact of adopting this ASU on its consolidated financial statements.

In April 2015, the FASB issued ASU No. 2015-03, Interest-Imputation of Interest (Subtopic 835-30): Simplifying the Presentation of Debt Issuance Costs. The new guidance modifies the requirements for reporting debt issuance costs. Under the amendments in ASU No. 2015-03, debt issuance costs related to a recognized debt liability will no longer be recorded as a separate asset, but will be presented in the balance sheet as a direct deduction from the carrying amount of that debt liability, consistent with debt discounts. The recognition and measurement guidance for debt issuance costs are not affected by ASU No. 2015-03. In addition, in August 2015, the FASB issued ASU No. 2015-15, Interest-Imputation of Interest (Subtopic 835-30). The additional guidance reiterates that the SEC would not object to an entity deferring and presenting debt issuance costs related to a line of credit arrangement as an asset and subsequently amortizing the deferred debt issuance costs ratably over the term of the line of credit arrangement, regardless of whether there are any outstanding borrowings. ASU No. 2015-03 and ASU No. 2015-15 are required to be applied retrospectively for periods beginning after December 15, 2015, and interim periods within those fiscal years, with early adoption permitted. The application of this guidance is not expected to have a material impact on the Company's consolidated financial statements.

In May 2015, the FASB issued ASU No. 2015-07, Fair Value Measurement (Topic 820): Disclosures for Investments in Certain Entities that Calculate Net Asset Value per Share (or Its Equivalent). The new guidance removes the requirement that investments for which net asset value is determined based on practical expedient reliance be reported utilizing the fair value hierarchy. ASU No. 2015-07 is required to be applied retrospectively for periods beginning after December 15, 2015, and interim periods within those fiscal years, with early adoption permitted. The application of this guidance is not expected to have a material impact on the Company's consolidated financial statements.

## 3. AGREEMENTS

## Investment Advisory and Management Agreement

The Company is party to an investment advisory and management agreement (the "investment advisory and management agreement") with Ares Capital Management. Subject to the overall supervision of the Company's board of directors, Ares Capital Management provides investment advisory and management services to the Company. For providing these services, Ares Capital Management receives fees from the Company consisting of a base management fee, a fee based on the Company's net investment income ("income based fee") and a fee based on the Company's net capital gains ("capital gains incentive fee"). The investment advisory and management agreement may be terminated by either party without penalty upon 60 days' written notice to the other party.

The base management fee is calculated at an annual rate of 1.5% based on the average value of the Company's total assets (other than cash or cash equivalents but including assets purchased with borrowed funds) at the end of the two most recently completed calendar quarters. The base management fee is payable quarterly in arrears.

#### **Table of Contents**

The income based fee is calculated and payable quarterly in arrears based on the Company's net investment income excluding income based fees and capital gains incentive fees ("pre-incentive fee net investment income") for the quarter. Pre-incentive fee net investment income means interest income, dividend income and any other income (including any other fees such as commitment, origination, structuring, diligence and consulting fees or other fees that the Company receives from portfolio companies but excluding fees for providing managerial assistance) accrued during the calendar quarter, minus operating expenses for the quarter (including the base management fee, any expenses payable under the administration agreement, and any interest expense and dividends paid on any outstanding preferred stock, but excluding the income based fee and capital gains incentive fee accrued under GAAP). Pre-incentive fee net investment income includes, in the case of investments with a deferred interest feature such as market discount, debt instruments with PIK interest, preferred stock with PIK dividends and zero coupon securities, accrued income that the Company has not yet received in cash. The Company's investment adviser is not under any obligation to reimburse the Company for any part of the income based fees it received that was based on accrued interest that the Company never actually received.

Pre-incentive fee net investment income does not include any realized capital gains, realized capital losses, unrealized capital appreciation, unrealized capital depreciation or income tax expense related to realized gains and losses. Because of the structure of the income based fee, it is possible that the Company may pay such fees in a quarter where the Company incurs a loss. For example, if the Company receives pre-incentive fee net investment income in excess of the hurdle rate (as defined below) for a quarter, the Company will pay the applicable income based fee even if the Company has incurred a loss in that quarter due to realized and/or unrealized capital losses.

Pre-incentive fee net investment income, expressed as a rate of return on the value of the Company's net assets (defined as total assets less indebtedness and before taking into account any income based fees and capital gains incentive fees payable during the period) at the end of the immediately preceding calendar quarter, is compared to a fixed "hurdle rate" of 1.75% per quarter. If market credit spreads rise, the Company may be able to invest its funds in debt instruments that provide for a higher return, which may increase the Company's pre-incentive fee net investment income and make it easier for the Company's investment adviser to surpass the fixed hurdle rate and receive an income based fee based on such net investment income. To the extent the Company has retained pre-incentive fee net investment income that has been used to calculate the income based fee, it is also included in the amount of the Company's total assets (other than cash and cash equivalents but including assets purchased with borrowed funds) used to calculate the 1.5% base management fee.

The Company pays its investment adviser an income based fee with respect to the Company's pre-incentive fee net investment income in each calendar quarter as follows:

no income based fee in any calendar quarter in which the Company's pre- incentive fee net investment income does not exceed the hurdle rate;

100% of the Company's pre-incentive fee net investment income with respect to that portion of such pre-incentive fee net investment income, if any, that exceeds the hurdle rate but is less than 2.1875% in any calendar quarter. The Company refers to this portion of its pre-incentive fee net investment income (which exceeds the hurdle rate but is less than 2.1875%) as the "catch-up" provision. The "catch-up" is meant to provide the Company's investment adviser with 20% of the pre-incentive fee net investment income as if a hurdle rate did not apply if this net investment income exceeded 2.1875% in any calendar quarter; and

20% of the amount of the Company's pre-incentive fee net investment income, if any, that exceeds 2.1875% in any calendar quarter.

These calculations are adjusted for any share issuances or repurchases during the quarter.

#### **Table of Contents**

The capital gains incentive fee is determined and payable in arrears as of the end of each calendar year (or, upon termination of the investment advisory and management agreement, as of the termination date) and is calculated at the end of each applicable year by subtracting (a) the sum of the Company's cumulative aggregate realized capital losses and aggregate unrealized capital depreciation from (b) the Company's cumulative aggregate realized capital gains, in each case calculated from October 8, 2004 (the date the Company completed its initial public offering). Realized capital gains and losses include gains and losses on investments and foreign currencies, gains and losses on extinguishment of debt and other assets, as well as any income tax expense related to realized gains and losses. If such amount is positive at the end of such year, then the capital gains incentive fee for such year is equal to 20% of such amount, less the aggregate amount of capital gains incentive fees paid in all prior years. If such amount is negative, then there is no capital gains incentive fee for such year.

The cumulative aggregate realized capital gains are calculated as the sum of the differences, if positive, between (a) the net sales price of each investment in the Company's portfolio when sold and (b) the accreted or amortized cost basis of such investment.

The cumulative aggregate realized capital losses are calculated as the sum of the amounts by which (a) the net sales price of each investment in the Company's portfolio when sold is less than (b) the accreted or amortized cost basis of such investment.

The aggregate unrealized capital depreciation is calculated as the sum of the differences, if negative, between (a) the valuation of each investment in the Company's portfolio as of the applicable capital gains incentive fee calculation date and (b) the accreted or amortized cost basis of such investment.

Notwithstanding the foregoing, as a result of an amendment to the capital gains incentive fee under the investment advisory and management agreement that was adopted on June 6, 2011, if the Company is required by GAAP to record an investment at its fair value as of the time of acquisition instead of at the actual amount paid for such investment by the Company (including, for example, as a result of the application of the acquisition method of accounting), then solely for the purposes of calculating the capital gains incentive fee, the "accreted or amortized cost basis" of an investment shall be an amount (the "Contractual Cost Basis") equal to (1) (x) the actual amount paid by the Company for such investment plus (y) any amounts recorded in the Company's financial statements as required by GAAP that are attributable to the accretion of such investment plus (z) any other adjustments made to the cost basis included in the Company's financial statements, including PIK interest or additional amounts funded (net of repayments) minus (2) any amounts recorded in the Company's financial statements as required by GAAP that are attributable to the amortization of such investment, whether such calculated Contractual Cost Basis is higher or lower than the fair value of such investment (as determined in accordance with GAAP) at the time of acquisition.

The Company defers cash payment of any income based fees and capital gains incentive fees otherwise earned by the Company's investment adviser if during the most recent four full calendar quarter period ending on or prior to the date such payment is to be made the sum of (a) the aggregate distributions to the Company's stockholders and (b) the change in net assets (defined as total assets less indebtedness and before taking into account any income based fees and capital gains incentive fees payable during the period) is less than 7.0% of the Company's net assets (defined as total assets less indebtedness) at the beginning of such period. Any deferred income based fees and capital gains incentive fees are carried over for payment in subsequent calculation periods to the extent such payment is payable under the investment advisory and management agreement.

There was no capital gains incentive fee earned by the Company's investment adviser as calculated under the investment advisory and management agreement (as described above) for the year ended December 31, 2015. The capital gains incentive fee earned by the Company's investment adviser as

#### **Table of Contents**

calculated under the investment advisory and management agreement for the years ended December 31, 2014 and 2013 was \$23,993 and \$17,425, respectively. However, in accordance with GAAP, the Company had cumulatively accrued a capital gains incentive fee of \$42,265 as of December 31, 2015, of which \$42,265 is not currently due under the investment advisory and management agreement. GAAP requires that the capital gains incentive fee accrual consider the cumulative aggregate unrealized capital appreciation in the calculation, as a capital gains incentive fee would be payable if such unrealized capital appreciation were realized, even though such unrealized capital appreciation is not permitted to be considered in calculating the fee actually payable under the investment advisory and management agreement. This GAAP accrual is calculated using the aggregate cumulative realized capital gains and losses and aggregate cumulative unrealized capital depreciation included in the calculation of the capital gains incentive fee plus the aggregate cumulative unrealized capital appreciation. If such amount is positive at the end of a period, then GAAP requires the Company to record a capital gains incentive fee equal to 20% of such cumulative amount, less the aggregate amount of actual capital gains incentive fees paid or capital gains incentive fees accrued under GAAP in all prior periods. As of December 31, 2015, the Company has paid capital gains incentive fees since inception totaling \$57,404. The resulting accrual for any capital gains incentive fee under GAAP in a given period may result in an additional expense if such cumulative amount is greater than in the prior period or a reversal of previously recorded expense if such cumulative amount is less than in the prior period. If such cumulative amount is negative, then there is no accrual. There can be no assurance that such unrealized capital appreciation will be realized in the future.

For the year ended December 31, 2015, base management fees were \$134,346, income based fees were \$121,390 and the reduction in capital gains incentive fees calculated in accordance with GAAP was \$26,721. For the year ended December 31, 2014, base management fees were \$127,997, income based fees were \$118,273 and capital gains incentive fees calculated in accordance with GAAP were \$29,467. For the year ended December 31, 2013, base management fees were \$104,857, income based fees were \$110,511 and capital gains incentive fees calculated in accordance with GAAP were \$11,640.

## Administration Agreement

The Company is party to an administration agreement, referred to herein as the "administration agreement", with its administrator, Ares Operations. Pursuant to the administration agreement, Ares Operations furnishes the Company with office equipment and clerical, bookkeeping and record keeping services at the Company's office facilities. Under the administration agreement, Ares Operations also performs, or oversees the performance of, the Company's required administrative services, which include, among other things, providing assistance in accounting, legal, compliance, operations, technology and investor relations, being responsible for the financial records that the Company is required to maintain and preparing reports to its stockholders and reports filed with the SEC. In addition, Ares Operations assists the Company in determining and publishing its net asset value, assists the Company in providing managerial assistance to its portfolio companies, oversees the preparation and filing of the Company's tax returns and the printing and dissemination of reports to its stockholders, and generally oversees the payment of its expenses and the performance of administrative and professional services rendered to the Company by others. Payments under the administration agreement are equal to an amount based upon its allocable portion of Ares Operations' overhead and other expenses (including travel expenses) incurred by Ares Operations in performing its obligations under the administration agreement, including the Company's allocable portion of the compensation of certain of its officers (including the Company's chief compliance officer, chief financial officer, chief accounting officer, general counsel, treasurer and assistant treasurer) and their respective staffs. The administration agreement may be terminated by either party without penalty upon 60 days' written notice to the other party.

## Table of Contents

For the years ended December 31, 2015, 2014 and 2013, the Company incurred \$14,244, \$13,689 and \$12,317, respectively, in administrative fees. As of December 31, 2015, \$3,729 of these fees were unpaid and included in "accounts payable and other liabilities" in the accompanying consolidated balance sheet.

### 4. INVESTMENTS

As of December 31, 2015 and 2014, investments consisted of the following:

				As of Dec	ember :	31,		
		2015				2014		
	Amor	tized Cost(1)	]	Fair Value	Amo	rtized Cost(1)	I	Fair Value
First lien senior secured loans	\$	2,735,232	\$	2,638,784	\$	3,728,872	\$	3,700,602
Second lien senior secured loans		2,944,551		2,861,294		1,938,861		1,900,464
Subordinated certificates of the								
SSLP(2)		1,935,401		1,884,861		2,034,498		2,065,015
Senior subordinated debt		663,003		654,066		524,157		523,288
Preferred equity securities		435,063		375,830		206,475		190,254
Other equity securities		434,396		640,526		440,092		642,762
Commercial real estate				135		2,140		5,994
Total	\$	9,147,646	\$	9,055,496	\$	8,875,095	\$	9,028,379

(2) The proceeds from these certificates were applied to co-investments with General Electric Capital Corporation ("GECC") and GE Global Sponsor Finance LLC (collectively, "GE") to fund first lien senior secured loans to 41 and 50 different borrowers as of December 31, 2015 and 2014, respectively.

<sup>(1)</sup> The amortized cost represents the original cost adjusted for the accretion of discounts and amortization of premiums, if any.

## Table of Contents

The industrial and geographic compositions of the Company's portfolio at fair value as of December 31, 2015 and 2014 were as follows:

A c of

	As of					
	Decembe	r 31,				
	2015	2014				
Industry						
Investment Funds and Vehicles(1)	21.2%	23.3%				
Healthcare Services	14.6	16.3				
Other Services	9.0	8.8				
Consumer Products	7.7	8.3				
Power Generation	6.3	7.3				
Manufacturing	6.0	3.3				
Business Services	5.3	5.8				
Financial Services	4.6	4.5				
Education	4.6	5.0				
Restaurants and Food Services	3.5	3.7				
Oil and Gas	2.9	1.9				
Containers and Packaging	2.8	2.8				
Food and Beverage	2.5					
Automotive Services	2.3	1.1				
Commercial Real Estate Finance	1.1	1.2				
Other	5.6	6.7				
Total	100.0%	100.0%				

Includes the Company's investment in the unconsolidated Delaware limited liability company, the Senior Secured Loan Fund LLC (d/b/a the "Senior Secured Loan Program") or the "SSLP", which had made first lien senior secured loans to 41 and 50 different borrowers as of December 31, 2015 and 2014, respectively. The portfolio companies in the SSLP are in industries similar to the companies in the Company's portfolio.

	As of December	_
	2015	2014
Geographic Region		
West(1)	37.9%	46.2%
Midwest	23.8	18.1
Southeast	20.3	16.6
Mid Atlantic	13.7	15.4
Northeast	2.3	2.3
International	2.0	1.4
Total	100.0%	100.0%

<sup>(1)</sup> Includes the Company's investment in the SSLP, which represented 20.8% and 22.9% of the total investment portfolio at fair value as of December 31, 2015 and 2014, respectively.

#### **Table of Contents**

As of December 31, 2015, 2.6% of total investments at amortized cost (or 1.7% of total investments at fair value) were on non-accrual status. As of December 31, 2014, 2.2% of total investments at amortized cost (or 1.7% of total investments at fair value) were on non-accrual status.

#### Senior Direct Lending Program

In December 2015, the Company established a joint venture with Varagon Capital Partners ("Varagon") to make certain first lien senior secured loans, including certain stretch senior and unitranche loans, to U.S. middle-market companies. Varagon was formed in 2013 as a lending platform by American International Group, Inc. (NYSE:AIG) and other partners. The joint venture is called the Senior Direct Lending Program (the "SDLP"). It is expected that the SDLP will commit and hold individual loans of up to \$300 million. The Company may co-invest directly with the SDLP to accommodate larger transactions. The Company will provide capital to the SDLP in the form of subordinated certificates (the "SDLP Certificates"), and Varagon will provide capital to the SDLP in the form of senior notes, intermediate funding notes and SDLP Certificates. It is expected that the Company and Varagon will own 87.5% and 12.5%, respectively, of any outstanding SDLP Certificates.

As of December 31, 2015, the Company and Varagon had agreed to make capital available to the SDLP of \$2.9 billion in the aggregate, of which no amounts were funded. The SDLP will be capitalized as transactions are completed. All portfolio decisions and generally all other decisions in respect of the SDLP must be approved by an investment committee of the SDLP consisting of representatives of the Company and Varagon (with approval from a representative of each required). As of December 31, 2015, the Company had agreed to make available to the SDLP (subject to the approval of the investment committee of the SDLP as described above) approximately \$591 million, of which no amounts were committed or funded. The SDLP Certificates will pay a coupon of LIBOR plus a stated spread and also entitle the holders thereof to receive a portion of the excess cash flow from the loan portfolio, which may result in a return to the holders of the SDLP Certificates that is greater than the stated coupon. The SDLP Certificates are junior in right of payment to the senior notes and intermediate funding notes.

See Note 6 for more information regarding the forward sale agreement between the Company and the SDLP.

#### Senior Secured Loan Program

The Company has co-invested in first lien senior secured loans of middle market companies with GE through the "SSLP." The SSLP has been capitalized as transactions are completed. All portfolio decisions and generally all other decisions in respect of the SSLP must be approved by an investment committee of the SSLP consisting of representatives of the Company and GE (with approval from a representative of each required). The Company has provided capital to the SSLP in the form of subordinated certificates (the "SSLP Certificates").

In August 2015, GE completed the sale of its U.S. Sponsor Finance business, through which GE had participated with the Company in the SSLP, to Canada Pension Plan Investment Board ("CPPIB"). This sale excluded GE's interest in the SSLP, and GE and the Company continue to operate the SSLP. The Company and GE no longer have an obligation to present senior secured lending investment opportunities to the SSLP and since June 30, 2015, the SSLP has not made any investments related to new portfolio companies; however, the Company and GE may provide capital to support the SSLP's funding of existing commitments (see below) and other amounts to its portfolio companies. On August 24, 2015, the Company was advised that GECC, as the holder of the senior notes of the SSLP (the "Senior Notes"), directed State Street Bank and Trust Company, as trustee of the Senior Notes and the SSLP Certificates, pursuant to the terms of the indenture governing the Senior Notes and the SSLP Certificates, to apply all principal proceeds received by the SSLP from its investments to the

#### **Table of Contents**

repayment of the outstanding principal amount of the Senior Notes until paid in full (prior to the distribution of any such principal proceeds to the holders of the SSLP Certificates, which includes the Company). GECC had previously elected to waive its right to receive priority repayments on the Senior Notes from principal proceeds in most circumstances. Prior to closing the sale to CPPIB, GE had announced its intention to provide the Company and CPPIB the opportunity to work together on the SSLP on a go-forward basis. GECC has also stated that if a mutual agreement between the Company and CPPIB to partner on the SSLP is not reached, it intends to retain its interest in the SSLP and the SSLP would be wound down in an orderly manner. The Company has been in dialogue with GE and CPPIB to determine if there is an opportunity to work together; however, to date there has been no agreement in respect of the SSLP as a result of these discussions and there can be no assurance that such discussions will continue or any such agreement will be reached. In addition to discussions with CPPIB and GECC, the Company is also exploring other options with respect to the SSLP's portfolio, although there can be no assurance that the Company will pursue any of them.

As of December 31, 2015 and 2014, GE and the Company had funded approximately \$8.5 billion and \$9.9 billion in aggregate principal amount, respectively, to the SSLP. As discussed above, the Company anticipates that no new investments will be made by the SSLP and that the Company and GE will only provide additional capital to support the SSLP's funding of existing commitments and other amounts to its portfolio companies. As of December 31, 2015 and 2014, the SSLP had commitments to fund delayed draw loans to certain of its portfolio companies of \$198.6 million and \$484.3 million, respectively, which had been approved by the investment committee of the SSLP as described above.

As of December 31, 2015 and 2014, the Company had funded approximately \$2.0 billion and \$2.3 billion in aggregate principal amount, respectively, to the SSLP. Additionally, as of December 31, 2015 and 2014, the Company had commitments to co-invest in the SSLP for its portion of the SSLP's commitments to fund delayed draw loans to portfolio companies of up to \$32.6 million and \$92.5 million, respectively. As discussed above, it is not anticipated that the Company will make new investments through the SSLP.

As of December 31, 2015 and 2014, the SSLP had total assets of \$8.5 billion and \$10.0 billion, respectively. As of December 31, 2015 and 2014, GE's investment in the SSLP consisted of the Senior Notes of \$6.2 billion and \$7.6 billion, respectively, and SSLP Certificates of \$285.8 million and \$290.6 million, respectively. As of December 31, 2015 and 2014, the Company and GE owned 87.5% and 12.5%, respectively, of the outstanding SSLP Certificates.

The SSLP Certificates pay a weighted average coupon of LIBOR plus approximately 8.0% and also entitle the holders thereof to receive a portion of the excess cash flow from the loan portfolio, which may result in a return to the holders of the SSLP Certificates that is greater than the stated coupon. The SSLP Certificates are junior in right of payment to the Senior Notes held by GE. The Company expects that for so long as principal proceeds from SSLP repayments are directed entirely to repay the Senior Notes as discussed above, the yield on the SSLP Certificates will decline.

The SSLP's portfolio consisted of first lien senior secured loans to 41 and 50 different borrowers as of December 31, 2015 and 2014, respectively. As of December 31, 2015 and 2014, the portfolio was comprised of all first lien senior secured loans to U.S. middle-market companies. As of December 31, 2015, none of these loans were on non-accrual status. As of December 31, 2014, one loan was on non-accrual status, representing 1.0% of the total loans at principal amount in the SSLP. As of December 31, 2015 and 2014, the largest loan to a single borrower in the SSLP's portfolio in aggregate principal amount was \$345.9 million and \$331.5 million, respectively, and the five largest loans to borrowers in the SSLP totaled \$1.6 billion and \$1.6 billion, respectively. The portfolio companies in the SSLP are in industries similar to the companies in the Company's portfolio.

#### **Table of Contents**

The amortized cost and fair value of the SSLP Certificates held by the Company were \$1.9 billion and \$1.9 billion, respectively, as of December 31, 2015, and \$2.0 billion and \$2.1 billion, respectively, as of December 31, 2014. The Company's yield on its investment in the SSLP at fair value was 12.3% and 13.5% as of December 31, 2015 and 2014, respectively. For the years ended December 31, 2015, 2014 and 2013, the Company earned interest income of \$276.1 million, \$275.0 million and \$224.9 million, respectively, from its investment in the SSLP Certificates. The Company is also entitled to certain fees in connection with the SSLP. For the years ended December 31, 2015, 2014 and 2013, in connection with the SSLP, the Company earned capital structuring service, sourcing and other fees totaling \$48.1 million, \$69.7 million and \$66.6 million, respectively.

In October 2015, the SSLP distributed to the Company the SSLP's entire first lien senior secured loan investment in Instituto de Banca y Comercio, Inc. ("EduK") with an estimated fair value at the time of the distribution of \$67.4 million. As a result of the distribution, the SSLP fully exited its investment in EduK. Prior to such distribution, the Company directly held a position in the same first lien senior secured loan investment. As a result of the distribution, the Company reduced the cost basis of its investment in the SSLP by \$67.4 million and increased the Company's cost basis in EduK for the same amount.

## Ivy Hill Asset Management, L.P.

Ivy Hill Asset Management, L.P. ("IHAM") is an asset management services company and an SEC-registered investment adviser. The Company has made investments in IHAM, its wholly owned portfolio company and previously made investments in certain vehicles managed by IHAM. As of December 31, 2015, IHAM had assets under management of approximately \$3.2 billion. As of December 31, 2015, IHAM managed 15 vehicles and served as the sub-manager/sub-servicer for three other vehicles (these vehicles managed or sub-managed/sub-serviced by IHAM are collectively referred to as the "IHAM Vehicles"). IHAM earns fee income from managing the IHAM Vehicles and has also invested in certain of these vehicles as part of its business strategy. As of December 31, 2015 and 2014, IHAM had total investments of \$233.0 million and \$219.0 million, respectively. For the years ended December 31, 2015, 2014 and 2013, IHAM had management and incentive fee income of \$20.0 million, \$19.0 million and \$21.0 million, respectively, and other investment-related income of \$25.0 million, \$34.0 million and \$91.0 million, respectively.

The amortized cost and fair value of the Company's investment in IHAM was \$171.0 million and \$235.5 million, respectively, as of December 31, 2015, and \$171.0 million and \$259.3 million, respectively, as of December 31, 2014. For the years ended December 31, 2015, 2014 and 2013, the Company received distributions consisting entirely of dividend income from IHAM of \$50.0 million, \$50.0 million and \$72.4 million, respectively. The dividend income for the years ended December 31, 2015, 2014 and 2013, included additional dividends of \$10.0 million, \$10.0 million and \$32.4 million, respectively, in addition to the quarterly dividends generally paid by IHAM.

From time to time, IHAM or certain IHAM Vehicles may purchase investments from, or sell investments to, the Company. For any such sales or purchases by the IHAM Vehicles to or from the Company, the IHAM Vehicles must obtain approval from third parties unaffiliated with the Company or IHAM, as applicable. During the years ended December 31, 2015 and 2014, IHAM or certain of the IHAM Vehicles purchased \$538.1 million and \$219.6 million, respectively, of investments from the Company. A net realized gain of \$0.6 million and a net realized loss of \$0.1 million was recorded by the Company on these transactions for the years ended December 31, 2015 and 2014, respectively. During the years ended December 31, 2015 and 2014, the Company purchased \$11.5 million and \$20.2 million of investments, respectively, from certain of the IHAM Vehicles.

IHAM is party to an administration agreement, referred to herein as the "IHAM administration agreement," with Ares Operations. Pursuant to the IHAM administration agreement, Ares Operations

### Table of Contents

provides IHAM with, among other things, office facilities, equipment, clerical, bookkeeping and record keeping services, services relating to the marketing and sale of interests in vehicles managed by IHAM, services of, and oversight of, custodians, depositories, accountants, attorneys, underwriters and such other persons in any other capacity deemed to be necessary. Under the IHAM administration agreement, IHAM reimburses Ares Operations for all of the actual costs associated with such services, including Ares Operations' allocable portion of overhead and the cost of its officers, employees and respective staff in performing its obligations under the IHAM administration agreement.

#### 5. DEBT

In accordance with the Investment Company Act, with certain limited exceptions, the Company is only allowed to borrow amounts such that its asset coverage, calculated pursuant to the Investment Company Act, is at least 200% after such borrowing. As of December 31, 2015 the Company's asset coverage was 222%.

The Company's outstanding debt as of December 31, 2015 and 2014 were as follows:

				As of Decei	mb	er 31,		
	C	Total Aggregate Principal Amount Committed/	2015 Principal Amount utstanding	Carrying Value		Total Aggregate Principal Amount Committed/ Outstanding(1)	2014 Principal Amount Outstanding	Carrying Value
Revolving Credit								
Facility	\$	1,290,000(2)	\$ 515,000	\$ 515,000	\$	1,250,000	\$ 170,000	\$ 170,000
Revolving Funding								
Facility		540,000(3)	250,000	250,000		540,000	324,000	324,000
SMBC Funding		400.000	440.000	440.000		400.000	<b>(2.000</b>	<b>4.</b> 000
Facility		400,000	110,000	110,000		400,000	62,000	62,000
SBA Debentures		75,000	22,000	22,000				
February 2016								
Convertible Notes		575,000	575,000	574,202(4	-)	575,000	575,000	565,001(4)
June 2016 Convertible Notes		230,000	230,000	228,488(4	)	230,000	230,000	225,026(4)
2017 Convertible								
Notes		162,500	162,500	161,195(4	)	162,500	162,500	160,180(4)
2018 Convertible								
Notes		270,000	270,000	266,835(4	)	270,000	270,000	265,431(4)
2019 Convertible								
Notes		300,000	300,000	297,021(4	)	300,000	300,000	296,130(4)
2018 Notes		750,000	750,000	750,537(5	(i)	750,000	750,000	750,704(5)
2020 Notes		600,000	600,000	599,097(6	<u>(</u>	400,000	400,000	398,430(6)
February 2022 Notes				(	(7)	143,750	143,750	143,750(7)
October 2022 Notes		182,500	182,500	182,500		182,500	182,500	182,500
2040 Notes				(	(7)	200,000	200,000	200,000(7)
2047 Notes		229,557	229,557	181,604(8	3)	229,557	229,557	181,330(8)
Total	\$	5,604,557	\$ 4,196,557	\$ 4,138,479	\$	5,633,307	\$ 3,999,307	\$ 3,924,482

<sup>(1)</sup> Subject to borrowing base, leverage and other restrictions. Represents the total aggregate amount committed or outstanding, as applicable, under such instrument.

#### **Table of Contents**

- (2) Provides for a feature that allows the Company, under certain circumstances, to increase the size of the Revolving Credit Facility to a maximum of \$1,935,000.
- Provides for a feature that allows the Company and Ares Capital CP, under certain circumstances, to increase the size of the Revolving Funding Facility to a maximum of \$865,000.
- Represents the aggregate principal amount outstanding of the Convertible Unsecured Notes (as defined below) less the unaccreted discount recorded upon issuance of the Convertible Unsecured Notes. As of December 31, 2015, the total unaccreted discount for the February 2016 Convertible Notes, the June 2016 Convertible Notes, the 2017 Convertible Notes, the 2018 Convertible Notes and the 2019 Convertible Notes was \$798, \$1,512, \$1,305, \$3,165 and \$2,979, respectively. As of December 31, 2014, the total unaccreted discount for the February 2016 Convertible Notes, the June 2016 Convertible Notes, the 2017 Convertible Notes, the 2018 Convertible Notes and the 2019 Convertible Notes was \$9,999, \$4,974, \$2,320, \$4,569 and \$3,870, respectively. See Note 17 for a subsequent event relating to the maturity and repayment of the February 2016 Convertible Notes.
- (5) Represents the aggregate principal amount outstanding of the 2018 Notes plus the net unamortized premium that was recorded upon the issuances of the 2018 Notes. As of December 31, 2015 and 2014, the total net unamortized premium for the 2018 Notes was \$537 and \$704, respectively.
- As of December 31, 2015, represents the aggregate principal amount outstanding of the 2020 Notes less the net unaccreted discount of \$903 recorded upon the issuances of the 2020 Notes. As of December 31, 2014, represents the aggregate principal amount outstanding of the 2020 Notes less the unaccreted discount of \$1,570 recorded on the first issuance of the 2020 Notes.
- (7) See below for more information on the early redemption of the February 2022 Notes and the 2040 Notes.
- (8)

  Represents the aggregate principal amount outstanding of the 2047 Notes less the unaccreted purchased discount recorded as a part of the Allied Acquisition (as defined below). As of December 31, 2015 and 2014, the total unaccreted purchased discount for the 2047 Notes was \$47,953 and \$48,227, respectively.

The weighted average stated interest rate and weighted average maturity, both on aggregate principal amount, of all the Company's outstanding debt as of December 31, 2015 were 4.4% and 4.5 years, respectively, and as of December 31, 2014 were 4.9% and 6.5 years, respectively.

#### Revolving Credit Facility

The Company is party to a senior secured revolving credit facility (as amended and restated, the "Revolving Credit Facility"), which allows the Company to borrow up to \$1,290,000 at any one time outstanding. The end of the revolving period and the stated maturity date for the Revolving Credit Facility are May 4, 2019 and May 4, 2020, respectively. The Revolving Credit Facility also includes a feature that allows, under certain circumstances, for an increase in the size of the facility to a maximum of \$1,935,000. The Revolving Credit Facility generally requires payments of interest at the end of each LIBOR interest period, but no less frequently than quarterly, on LIBOR based loans, and monthly payments of interest on other loans. From the end of the revolving period to the stated maturity date, the Company is required to repay outstanding principal amounts under the Revolving Credit Facility on a monthly basis in an amount equal to 1/12th of the outstanding principal amount at the end of the revolving period.

Under the Revolving Credit Facility, the Company is required to comply with various covenants, reporting requirements and other customary requirements for similar revolving credit facilities, including, without limitation, covenants related to: (a) limitations on the incurrence of additional

#### **Table of Contents**

indebtedness and liens, (b) limitations on certain investments, (c) limitations on certain restricted payments, (d) maintaining a certain minimum stockholders' equity, (e) maintaining a ratio of total assets (less total liabilities other than indebtedness) to total indebtedness of the Company and its consolidated subsidiaries (subject to certain exceptions) of not less than 2.0:1.0, (f) limitations on pledging certain unencumbered assets, and (g) limitations on the creation or existence of agreements that prohibit liens on certain properties of the Company and certain of its subsidiaries. These covenants are subject to important limitations and exceptions that are described in the documents governing the Revolving Credit Facility. Amounts available to borrow under the Revolving Credit Facility (and the incurrence of certain other permitted debt) are also subject to compliance with a borrowing base that applies different advance rates to different types of assets in the Company's portfolio that are pledged as collateral. As of December 31, 2015, the Company was in compliance in all material respects with the terms of the Revolving Credit Facility.

As of December 31, 2015 and 2014, there were \$515,000 and \$170,000 outstanding, respectively, under the Revolving Credit Facility. As of December 31, 2015, the Revolving Credit Facility also provides for a sub-limit for the issuance of letters of credit for up to an aggregate amount of \$150,000. As of December 31, 2015 and 2014, the Company had \$24,111 and \$29,648, respectively, in letters of credit issued through the Revolving Credit Facility. The amount available for borrowing under the Revolving Credit Facility is reduced by any letters of credit issued. As of December 31, 2015, there was \$750,889 available for borrowing (net of letters of credit issued) under the Revolving Credit Facility.

Since March 26, 2015, the interest rate charged on the Revolving Credit Facility is based on an applicable spread of either 1.75% or 2.00% over LIBOR or 0.75% or 1.00% over an "alternate base rate" (as defined in the agreements governing the Revolving Credit Facility), in each case, determined monthly based on the total amount of the borrowing base relative to the total commitments of the Revolving Credit Facility and other debt, if any, secured by the same collateral as the Revolving Credit Facility. As of December 31, 2015, the interest rate in effect was LIBOR plus 1.75%. From May 2, 2013 to March 25, 2015, the interest rate charged on the Revolving Credit Facility was based on an applicable spread of 2.00% over LIBOR or an applicable spread of 1.00% over an "alternate base rate." Prior to and including May 1, 2013, the interest rate charged on the Revolving Credit Facility was based on LIBOR plus an applicable spread of 2.25% or a "base rate" plus an applicable spread of 1.25%. As of December 31, 2015, the one, two, three and six month LIBOR was 0.43%, 0.51%, 0.61% and 0.85%, respectively. As of December 31, 2014, the one, two, three and six month LIBOR was 0.17%, 0.21%, 0.26% and 0.36%, respectively. In addition to the stated interest expense on the Revolving Credit Facility, the Company is required to pay a commitment fee of 0.375% per annum on any unused portion of the Revolving Credit Facility. Since March 26, 2015, the Company is also required to pay a letter of credit fee of either 2.00% or 2.25% per annum on letters of credit facility and other debt, if any, secured by the same collateral as the Revolving Credit Facility. From May 2, 2013 to March 25, 2015, the Company paid a letter of credit fee of 2.25% per annum on letters of credit fee was 2.50%.

The Revolving Credit Facility is secured by certain assets in the Company's portfolio and excludes investments held by Ares Capital CP under the Revolving Funding Facility, those held by ACJB under the SMBC Funding Facility and those held by Ares Venture Finance, L.P. ("AVF LP") under the SBA-guaranteed debentures (the "SBA Debentures"), each as described below, and certain other investments.

#### **Table of Contents**

For the years ended December 31, 2015, 2014 and 2013, the components of interest and credit facility fees expense, cash paid for interest expense, average stated interest rates (i.e., rate in effect plus the spread) and average outstanding balances for the Revolving Credit Facility were as follows:

	For the Years Ended December 31,											
		2015		2013								
Stated interest expense	\$	1,380	\$	737	\$	3,250						
Facility fees		5,137		5,028		4,044						
Amortization of debt issuance costs		2,507		2,556		2,746						
Total interest and credit facility fees expense	\$	9,024	\$	8,321	\$	10,040						
Cash paid for interest expense	\$	1,153	\$	640	\$	3,250						
Average stated interest rate		2.03%	o o	2.20%	o o	2.24%						
Average outstanding balance	\$	67,000	\$	33,110	\$	144,995						

## Revolving Funding Facility

The Company's consolidated subsidiary, Ares Capital CP Funding LLC ("Ares Capital CP"), is party to a revolving funding facility (as amended, the "Revolving Funding Facility"), which allows Ares Capital CP to borrow up to \$540,000 at any one time outstanding. The Revolving Funding Facility is secured by all of the assets held by, and the membership interest in, Ares Capital CP. The end of the reinvestment period and the stated maturity date for the Revolving Funding Facility are May 14, 2017 and May 14, 2019, respectively. The Revolving Funding Facility also includes a feature that allows, under certain circumstances, for an increase in the Revolving Funding Facility to a maximum of \$865,000.

Amounts available to borrow under the Revolving Funding Facility are subject to a borrowing base that applies different advance rates to different types of assets held by Ares Capital CP. Ares Capital CP is also subject to limitations with respect to the loans securing the Revolving Funding Facility, including restrictions on sector concentrations, loan size, payment frequency and status, collateral interests, loans with fixed rates and loans with certain investment ratings, as well as restrictions on portfolio company leverage, which may also affect the borrowing base and therefore amounts available to borrow. The Company and Ares Capital CP are also required to comply with various covenants, reporting requirements and other customary requirements for similar facilities. These covenants are subject to important limitations and exceptions that are described in the agreements governing the Revolving Funding Facility. As of December 31, 2015, the Company and Ares Capital CP were in compliance in all material respects with the terms of the Revolving Funding Facility.

As of December 31, 2015 and 2014, there was \$250,000 and \$324,000 outstanding, respectively, under the Revolving Funding Facility. Since January 25, 2013, the interest rate charged on the Revolving Funding Facility is based on an applicable spread ranging from 2.25% to 2.50% over LIBOR or ranging from 1.25% to 1.50% over a "base rate" (as defined in the agreements governing the Revolving Funding Facility) in each case, determined monthly based on the composition of the borrowing base relative to outstanding borrowings under the Revolving Funding Facility. As of December 31, 2015, the interest rate in effect was LIBOR plus 2.25%. Prior to and including January 24, 2013, the interest rate charged on the Revolving Funding Facility was based on LIBOR plus an applicable spread of 2.50% or on a "base rate" plus an applicable spread of 1.50%. Since May 14, 2014, Ares Capital CP is required to pay a commitment fee between 0.50% and 1.50% per annum depending on the size of the unused portion of the Revolving Funding Facility. Prior to and including May 13, 2014, Ares Capital CP was required to pay a commitment fee between 0.50% and 1.75% per annum depending on the size of the unused portion of the Revolving Funding Facility.

#### **Table of Contents**

For the years ended December 31, 2015, 2014 and 2013, the components of interest and credit facility fees expense, cash paid for interest expense, average stated interest rates (i.e., rate in effect plus the spread) and average outstanding balances for the Revolving Funding Facility were as follows:

	For the Years Ended December 31,							
		2015		2014		2013		
Stated interest expense	\$	1,601	\$	3,997	\$	5,968		
Facility fees		3,661		4,271		3,702		
Amortization of debt issuance costs		2,311		2,215		2,015		
Total interest and credit facility fees expense	\$	7,573	\$	10,483	\$	11,685		
Cash paid for interest expense	\$	2,576	\$	3,877	\$	6,475		
Average stated interest rate		2.479	6	2.419	6	2.47%		
Average outstanding balance	\$	63,912	\$	163,838	\$	241,247		

#### SMBC Funding Facility

The Company's consolidated subsidiary, Ares Capital JB Funding LLC ("ACJB"), is party to a revolving funding facility (as amended, the "SMBC Funding Facility") with ACJB, as the borrower, and Sumitomo Mitsui Banking Corporation ("SMBC"), as the administrative agent, collateral agent, and lender, which allows ACJB to borrow up to \$400,000 at any one time outstanding. The SMBC Funding Facility is secured by all of the assets held by ACJB. The end of the reinvestment period and the stated maturity date for the SMBC Funding Facility are September 14, 2017 and September 14, 2022, respectively. The reinvestment period and the stated maturity date are both subject to two one-year extensions by mutual agreement.

Amounts available to borrow under the SMBC Funding Facility are subject to a borrowing base that applies an advance rate to assets held by ACJB. The Company and ACJB are also required to comply with various covenants, reporting requirements and other customary requirements for similar facilities. These covenants are subject to important limitations and exceptions that are described in the documents governing the SMBC Funding Facility. As of December 31, 2015, the Company and ACJB were in compliance in all material respects with the terms of the SMBC Funding Facility.

As of December 31, 2015 and 2014, there was \$110,000 and \$62,000 outstanding, respectively, under the SMBC Funding Facility. Since June 30, 2015, the interest rate charged on the SMBC Funding Facility is based on an applicable spread of either 1.75% or 2.00% over LIBOR or 0.75% or 1.00% over a "base rate" (as defined in the agreements governing the SMBC Funding Facility), in each case, determined monthly based on the amount of the average borrowings outstanding under the SMBC Funding Facility. As of December 31, 2015, the interest rate in effect was LIBOR plus 1.75%. From December 20, 2013 to June 30, 2015, the interest rate charged on the SMBC Funding Facility was based on an applicable spread of 2.00% over LIBOR or 1.00% over a "base rate." Prior to and including December 19, 2013, subject to certain exceptions, the interest rate charged on the SMBC Funding Facility was based on one month LIBOR plus an applicable spread of 2.125% or a "base rate" (as defined in the agreements governing the SMBC Funding Facility) plus an applicable spread of 1.125%. As of December 31, 2015 and 2014, the interest rate in effect was based on one month LIBOR, which was 0.43% and 0.17%, respectively. Since March 15, 2014, ACJB is required to pay a commitment fee of between 0.35% and 0.875% per annum depending on the size of the unused portion of the SMBC Funding Facility. From December 20, 2013 through March 14, 2014, ACJB was required to pay a commitment fee of up to 0.75% per annum depending on the size of the unused portion of the SMBC Funding Facility. Prior to and including December 19, 2013, ACJB was required to pay a commitment fee of up to 0.50% per annum depending on the size of the unused portion of the SMBC Funding Facility.

#### **Table of Contents**

For the years ended December 31, 2015, 2014 and 2013, the components of interest and credit facility fees expense, cash paid for interest expense, average stated interest rates (i.e., rate in effect plus the spread) and average outstanding balances for the SMBC Funding Facility were as follows:

	For the Years Ended December 31,							
		2015		2014		2013		
Stated interest expense	\$	654	\$	486	\$			
Facility fees		1,510		1,483		446		
Amortization of debt issuance costs		1,140		1,125		1,047		
Total interest and credit facility fees expense	\$	3,304	\$	3,094	\$	1,493		
Cash paid for interest expense	\$	548	\$	421	\$	16		
Average stated interest rate		2.09%	o o	2.16%	o o	$_{\%}$		
Average outstanding balance	\$	30,929	\$	22,208	\$			

## SBA Debentures

In April 2015, the Company's wholly owned subsidiary, AVF LP, received a license from the Small Business Administration ("SBA") to operate as a Small Business Investment Company ("SBIC") under the provisions of Section 301(c) of the Small Business Investment Act of 1958, as amended. The SBA places certain limitations on the financing of investments by SBICs in portfolio companies, including regulating the types of financings, restricting investments to only include small businesses with certain characteristics or in certain industries, and requiring capitalization thresholds that may limit distributions to the Company.

The license from the SBA allows AVF LP to obtain leverage by issuing the SBA Debentures, subject to issuance of a capital commitment by the SBA and other customary procedures. Leverage through the SBA Debentures is subject to required capitalization thresholds. Current SBA regulations limit the amount that any SBIC may borrow to \$150,000 and as of December 31, 2015, the amount of the SBA Debentures committed to AVF LP by the SBA was \$75,000. The SBA Debentures are non-recourse to the Company, have interest payable semi-annually, have a 10-year maturity and may be prepaid at any time without penalty. As of December 31, 2015, AVF LP had \$22,000 of the SBA Debentures issued and outstanding, which mature between September 2025 and March 2026. AVF LP is subject to an annual periodic examination by an SBA examiner to determine AVF LP's compliance with the relevant SBA regulations and an annual financial audit of its financial statements that are prepared on a basis of accounting other than GAAP (such as ASC 820) by an independent auditor. As of December 31, 2015, AVF LP was materially in compliance with SBA regulatory requirements.

The interest rate for the SBA Debentures is fixed at the time the SBA Debentures and other applicable SBA-guaranteed debentures can be pooled and sold to the public and is based on a spread over U.S. treasury notes with 10-year maturities. The pooling of newly issued SBA-guaranteed debentures occurs twice per year. The spread includes an annual charge as determined by the SBA (the "Annual Charge") as well as a market-driven component. Prior to the 10-year fixed interest rate being determined, the interim interest rate charged for the SBA-guarantee debentures is based on LIBOR plus an applicable spread of 0.30% and the Annual Charge. Prior to September 23, 2015, the interim interest rate in effect for the SBA Debentures outstanding was 1.34%. As of December 31, 2015, the weighted average interest rate in effect for the SBA Debentures was 3.19%.

#### **Table of Contents**

For the year ended December 31, 2015, the components of interest expense, cash paid for interest expense, average stated interest rate and average outstanding balances for the SBA Debentures were as follows:

	ne Year Ended mber 31, 2015		
Stated interest expense	\$ 243		
Facility fees			
Amortization of debt issuance costs	\$ 167		
Total interest and credit facility fees expense	\$ 410		
Cash paid for interest expense	\$ 58		
Average stated interest rate	2.42%		
Average outstanding balance	\$ 18,201		

#### Convertible Unsecured Notes

In January 2011, the Company issued \$575,000 aggregate principal amount of unsecured convertible notes that mature on February 1, 2016 (the "February 2016 Convertible Notes"), unless previously converted or repurchased in accordance with their terms. In March 2011, the Company issued \$230,000 aggregate principal amount of unsecured convertible notes that mature on June 1, 2016 (the "June 2016 Convertible Notes"), unless previously converted or repurchased in accordance with their terms. In March 2012, the Company issued \$162,500 aggregate principal amount of unsecured convertible notes that mature on March 15, 2017 (the "2017 Convertible Notes"), unless previously converted or repurchased in accordance with their terms. In the fourth quarter of 2012, the Company issued \$270,000 aggregate principal amount of unsecured convertible notes that mature on January 15, 2018 (the "2018 Convertible Notes"), unless previously converted or repurchased in accordance with their terms. In July 2013, the Company issued \$300,000 aggregate principal amount of unsecured convertible notes that mature on January 15, 2019 (the "2019 Convertible Notes" and together with the February 2016 Convertible Notes, the June 2016 Convertible Notes, the "Convertible Unsecured Notes"), unless previously converted or repurchased in accordance with their terms. The Company does not have the right to redeem the Convertible Unsecured Notes prior to maturity. The February 2016 Convertible Notes, the June 2016 Convertible Notes, the 2017 Convertible Notes, the 2018 Convertible Notes and the 2019 Convertible Notes and the 2019 Convertible Notes and the 2019 Convertible Notes that a rate of 5.750%, 5.125%, 4.875%, 4.750% and 4.375%, respectively, per year, payable semi-annually.

In certain circumstances, the Convertible Unsecured Notes will be convertible into cash, shares of the Company's common stock or a combination of cash and shares of its common stock, at the Company's election, at their respective conversion rates (listed below as of December 31, 2015) subject to customary anti-dilution adjustments and the requirements of their respective indenture (the "Convertible Unsecured Notes Indentures"). Prior to the close of business on the business day immediately preceding their respective conversion date (listed below), holders may convert their Convertible Unsecured Notes only under certain circumstances set forth in the Convertible Unsecured Notes Indentures. On or after their respective conversion dates until the close of business on the scheduled trading day immediately preceding their respective maturity date, holders may convert their Convertible Unsecured Notes at any time. In addition, if the Company engages in certain corporate events as described in their respective Convertible Unsecured Notes Indenture, holders of the Convertible Unsecured Notes may require the Company to repurchase for cash all or part of the Convertible Unsecured Notes at a repurchase price equal to 100% of the principal amount of the Convertible Unsecured Notes to be repurchased, plus accrued and unpaid interest through, but excluding, the required repurchase date.

#### **Table of Contents**

Certain key terms related to the convertible features for each of the Convertible Unsecured Notes as of December 31, 2015 are listed below.

	February 2016 Convertible Notes	June 2016 Convertible Notes	2017 Convertible Notes	2018 Convertible Notes	2019 Convertible Notes
Conversion premium	17.5%	17.5%	17.5%	17.5%	15.0%
Closing stock price at issuance	\$16.28	\$16.20	\$16.46	\$16.91	\$17.53
	January 19,			October 3,	July 15,
Closing stock price date	2011	March 22, 2011	March 8, 2012	2012	2013
Conversion price(1)	\$18.33	\$18.24	\$18.91	\$19.64	\$19.99
Conversion rate (shares per one					
thousand dollar principal amount)(1)	54.5647	54.8342	52.8915	50.9054	50.0292
Conversion dates	August 15, 2015	December 15, 2015	September 15, 2016	July 15, 2017	July 15, 2018

(1)

Represents conversion price and conversion rate, as applicable, as of December 31, 2015, taking into account certain de minimis adjustments that will be made on the conversion date.

See Note 17 for a subsequent event relating to the maturity and repayment of the February 2016 Convertible Notes.

As of December 31, 2015, the principal amounts of each series of the Convertible Unsecured Notes exceeded the value of the underlying shares multiplied by the per share closing price of the Company's common stock.

The Convertible Unsecured Notes Indentures contain certain covenants, including covenants requiring the Company to comply with Section 18(a)(1)(A) as modified by Section 61(a)(1) of the Investment Company Act and to provide financial information to the holders of the Convertible Unsecured Notes under certain circumstances. These covenants are subject to important limitations and exceptions that are described in the Convertible Unsecured Notes Indentures. As of December 31, 2015, the Company was in compliance in all material respects with the terms of the Convertible Unsecured Notes Indentures.

The Convertible Unsecured Notes are accounted for in accordance with ASC 470-20. To the extent the June 2016 Convertible Unsecured Notes are converted, the Company has selected to settle with a combination of cash and shares of its common stock. Upon conversion of any of the other Convertible Unsecured Notes, the Company intends to pay the outstanding principal amount in cash and to the extent that the conversion value exceeds the principal amount, the Company has the option to pay in cash or shares of the Company's common stock (or a combination of cash and shares) in respect of the excess amount, subject to the requirements of the Convertible Unsecured Notes Indentures. The Company has determined that the embedded conversion options in the Convertible Unsecured Notes are not required to be separately accounted for as a derivative under GAAP. In accounting for the Convertible Unsecured Notes, the Company estimated at the time of issuance separate debt and equity components for each of the Convertible Unsecured Notes. An original issue discount equal to the equity components of the Convertible Unsecured Notes was recorded in "capital in excess of par value" in the accompanying consolidated balance sheet. Additionally, the issuance costs associated with the Convertible Unsecured Notes were allocated to the debt and equity components in proportion to the allocation of the proceeds and accounted for as debt issuance costs and equity issuance costs, respectively.

### Table of Contents

The debt and equity component percentages, the issuance costs and the equity component amounts for each of the Convertible Unsecured Notes are listed below.

		February 2016 Convertible Notes		June 2016 Convertible Notes		2017 Convertible Notes		2018 e Convertible Notes		2019 Convertible Notes
Debt and equity component	9	93.0% and		93.0% and		97.0% and		98.0% and		99.8% and
percentages, respectively(1)		7.0%	o o	7.0%	,	3.0%		2.0%	)	0.2%
Debt issuance costs(1)	\$	15,778	\$	5,913	\$	4,813	\$	5,712	\$	4,475
Equity issuance costs(1)	\$	1,188	\$	445	\$	149	\$	116	\$	9
Equity component, net of issuance costs(2)	\$	39,062	\$	15,654	\$	4,724	\$	5,243	\$	582

(1) At time of issuance.

(2) At time of issuance and as of December 31, 2015.

In addition to the original issue discount equal to the equity components of the Convertible Unsecured Notes, the 2018 Convertible Notes and the 2019 Convertible Notes were each issued at a discount. The Company records interest expense comprised of both stated interest expense as well as accretion of any original issue discount.

As of December 31, 2015, the components of the carrying value of the Convertible Unsecured Notes, the stated interest rate and the effective interest rate were as follows:

	Co	ruary 2016 nvertible Notes		June 2016 Convertible Notes		2017 Convertible Notes		2018 Convertible Notes	(	2019 Convertible Notes
Principal amount of debt	\$	575,000	\$	230,000	\$	162,500	\$	270,000	\$	300,000
Original issue discount, net of accretion		(798)		(1,512)		(1,305)		(3,165)		(2,979)
Carrying value of debt	\$	574,202	\$	228,488	\$	161,195	\$	266,835	\$	297,021
Stated interest rate		5.750%	,	5.125%	,	4.875%	,	4.750%	,	4.375%
Effective interest rate(1)		7.4%	)	6.7%	,	5.5%	,	5.3%	)	4.7%

(1)

The effective interest rate of the debt component of the Convertible Unsecured Notes is equal to the stated interest rate plus the accretion of original issue discount.

For the years ended December 31, 2015, 2014 and 2013, the components of interest expense and cash paid for interest expense for the Convertible Unsecured Notes were as follows:

	For the Years Ended December 31,							
	2015		2014		2013			
Stated interest expense	\$ 78,722	\$	78,722	\$	71,540			
Amortization of debt issuance costs	6,863		7,292		6,293			
Accretion of original issue discount	15,973		14,927		13,508			
Total interest expense	\$ 101,558	\$	100,941	\$	91,341			

Cash paid for interest expense	\$ 78,722 \$	78,612 \$	62,568
		F-80	

#### **Table of Contents**

#### **Unsecured Notes**

2018 Notes

In November 2013, the Company issued \$600,000 aggregate principal amount of unsecured notes that mature on November 30, 2018 (the "2018 Notes"). The 2018 Notes bear interest at a rate of 4.875% per year, payable semi-annually and all principal is due upon maturity. The 2018 Notes may be redeemed in whole or in part at any time at the Company's option at a redemption price equal to par plus a "make whole" premium, as determined pursuant to the indenture governing the 2018 Notes, and any accrued and unpaid interest. The 2018 Notes were issued at a discount at the time of issuance totaling \$3,312. The Company records interest expense comprised of both stated interest expense as well as any accretion of any original issue discount. Total proceeds from the issuance of the 2018 Notes, net of the original issue discount, underwriting discounts and offering costs, were \$586,014. In January 2014, the Company issued an additional \$150,000 aggregate principal amount of the 2018 Notes at a premium of 102.7% of their principal amount (the "Additional 2018 Notes"). The original issue premium recognized upon issuance of the Additional 2018 Notes, net of underwriting discounts and offering costs, were approximately \$151,900.

2020 Notes

In November 2014, the Company issued \$400,000 aggregate principal amount of unsecured notes that mature on January 15, 2020 (the "2020 Notes"). The 2020 Notes bear interest at a rate of 3.875% per year, payable semi-annually and all principal is due upon maturity. The 2020 Notes may be redeemed in whole or in part at any time at the Company's option at a redemption price equal to par plus a "make whole" premium, if applicable, as determined pursuant to the indenture governing the 2020 Notes, and any accrued and unpaid interest. The 2020 Notes were issued at a discount at the time of issuance totaling \$1,600. The Company records interest expense comprised of both stated interest expense as well as any accretion of any original issue discount. Total proceeds from the issuance of the 2020 Notes, net of the original issue discount, underwriting discounts and offering costs, were \$394,308.

In January 2015, the Company issued an additional \$200,000 aggregate principal amount of the 2020 Notes at a premium of 100.2% of their principal amount (the "Additional 2020 Notes"). The original issue premium recognized upon issuance of the Additional 2020 Notes totaled \$370. Total proceeds from the issuance of the Additional 2020 Notes, net of underwriting discounts and offering costs, were approximately \$198,359.

February 2022 Notes

In February 2012, the Company issued \$143,750 aggregate principal amount of unsecured notes that were scheduled to mature on February 15, 2022 (the "February 2022 Notes"). The February 2022 Notes bore interest at a rate of 7.00% per year, payable quarterly. Total proceeds from the issuance of the February 2022 Notes, net of underwriting discounts and offering costs, were \$138,338. In March 2015, the Company redeemed the entire aggregate principal amount outstanding of its February 2022 Notes in accordance with the terms of the indenture governing the February 2022 Notes. The February 2022 Notes were redeemed at par plus accrued and unpaid interest for a total redemption price of approximately \$144,616, which resulted in a realized loss on the extinguishment of debt of \$3,839.

#### **Table of Contents**

#### October 2022 Notes

In September 2012 and October 2012, the Company issued \$182,500 aggregate principal amount of unsecured notes that mature on October 1, 2022 (the "October 2022 Notes"). The October 2022 Notes bear interest at a rate of 5.875% per year, payable quarterly and all principal is due upon maturity. The October 2022 Notes may be redeemed in whole or in part at any time or from time to time at the Company's option on or after October 1, 2015, at a par redemption price of \$25.00 per security plus accrued and unpaid interest. Total proceeds from the issuance of the October 2022 Notes, net of underwriting discounts and offering costs, were \$176,054.

#### 2040 Notes

In October 2010, the Company issued \$200,000 aggregate principal amount of unsecured notes that mature on October 15, 2040 (the "2040 Notes"). The 2040 Notes bore interest at a rate of 7.75% per year, payable quarterly. Total proceeds from the issuance of the 2040 Notes, net of underwriting discounts and offering costs, were \$192,664. In October 2015, the Company redeemed the entire aggregate principal amount outstanding of the 2040 Notes in accordance with the terms of the indenture governing the 2040 Notes. The 2040 Notes were redeemed at par plus accrued and unpaid interest for a total redemption price of approximately \$200,560, which resulted in a realized loss on the extinguishment of debt of \$6,572.

#### 2047 Notes

As part of the acquisition of Allied Capital Corporation ("Allied Capital") in April 2010 (the "Allied Acquisition"), the Company assumed \$230,000 aggregate principal amount of unsecured notes due on April 15, 2047 (the "2047 Notes" and together with the 2018 Notes, the 2020 Notes and the October 2022 Notes, the "Unsecured Notes"). The 2047 Notes bear interest at a rate of 6.875%, payable quarterly and all principal is due upon maturity. The 2047 Notes may be redeemed in whole or in part at any time or from time to time at the Company's option, at a par redemption price of \$25.00 per security plus accrued and unpaid interest. As of December 31, 2015 and 2014, the outstanding principal was \$229,557 and \$229,557 respectively, and the carrying value was \$181,604 and \$181,330, respectively. The carrying value represents the outstanding principal amount of the 2047 Notes less the unaccreted purchased discount recorded as a part of the Allied Acquisition.

For the years ended December 31, 2015, 2014 and 2013, the components of interest expense and cash paid for interest expense for the Unsecured Notes, the February 2022 Notes and the 2040 Notes were as follows:

	For the Years Ended December 31,						
	2015		2014		2013		
Stated interest expense	\$ 100,619	\$	89,804	\$	55,509		
Amortization of debt issuance costs	4,076		3,196		298		
Accretion of purchase discount	403		180		1,129		
Total interest expense	\$ 105,098	\$	93,180	\$	56,936		

## Cash paid for interest expense \$ 97,621 \$ 85,672 \$ 52,097

The Unsecured Notes contain certain covenants, including covenants requiring the Company to comply with Section 18(a)(1)(A) as modified by Section 61(a)(1) of the Investment Company Act and to provide financial information to the holders of such notes under certain circumstances. These covenants are subject to important limitations and exceptions set forth in the indentures governing such notes. As of December 31, 2015, the Company was in compliance in all material respects with the terms of the respective indentures governing each of the Unsecured Notes.

#### **Table of Contents**

The Convertible Unsecured Notes and the Unsecured Notes are the Company's unsecured senior obligations and rank senior in right of payment to any future indebtedness that is expressly subordinated in right of payment to the Convertible Unsecured Notes and the Unsecured Notes; equal in right of payment to the Company's existing and future unsecured indebtedness that is not expressly subordinated; effectively junior in right of payment to any of its secured indebtedness (including existing unsecured indebtedness that the Company later secures) to the extent of the value of the assets securing such indebtedness; and structurally junior to all existing and future indebtedness (including trade payables) incurred by the Company's subsidiaries, financing vehicles or similar facilities.

### 6. DERIVATIVE INSTRUMENTS

The Company enters into forward currency contracts from time to time to help mitigate the impact that an adverse change in foreign exchange rates would have on the value of the Company's investments denominated in foreign currencies. Net unrealized gains or losses on foreign currency contracts are included in "net unrealized gains (losses) from foreign currency and other transactions" and net realized gains or losses on forward currency contracts are included in "net realized gains (losses) from foreign currency transactions" in the accompanying consolidated statement of operations.

During the year ended December 31, 2015, the Company entered into an agreement with the SDLP to sell certain of the Company's investments to the SDLP at a mutually agreed upon price on a future date. The value of the agreement with the SDLP will change as the fair value of the identified loans changes. As of December 31, 2015, the unrealized gain related to this agreement was included in the "net unrealized gains (losses) from foreign currency and other transactions" in the accompanying consolidated statement of operations and in "other assets" in the accompanying consolidated balance sheet.

Forward currency contracts and the forward sale agreement are considered undesignated derivative instruments.

Certain information related to the Company's derivative financial instruments is presented below as of December 31, 2015 and 2014.

#### As of December 31, 2015

Description		Notional Amount	Maturity Date	-	Gross Amount of Recognized Assets	Gross Amount Offset in the Balance Sheet	Balance Sheet Location of Net Amounts
Foreign currency forward							
contract		CAD45,000	1/6/2016	\$	1,112	\$	Other Assets
Foreign currency forward							
contract	€	3,820	1/6/2016		143		Other Assets
Forward sale agreement	\$	316,201			2,602		Other Assets